APPENDIX B BEST MANAGEMENT PRACTICES

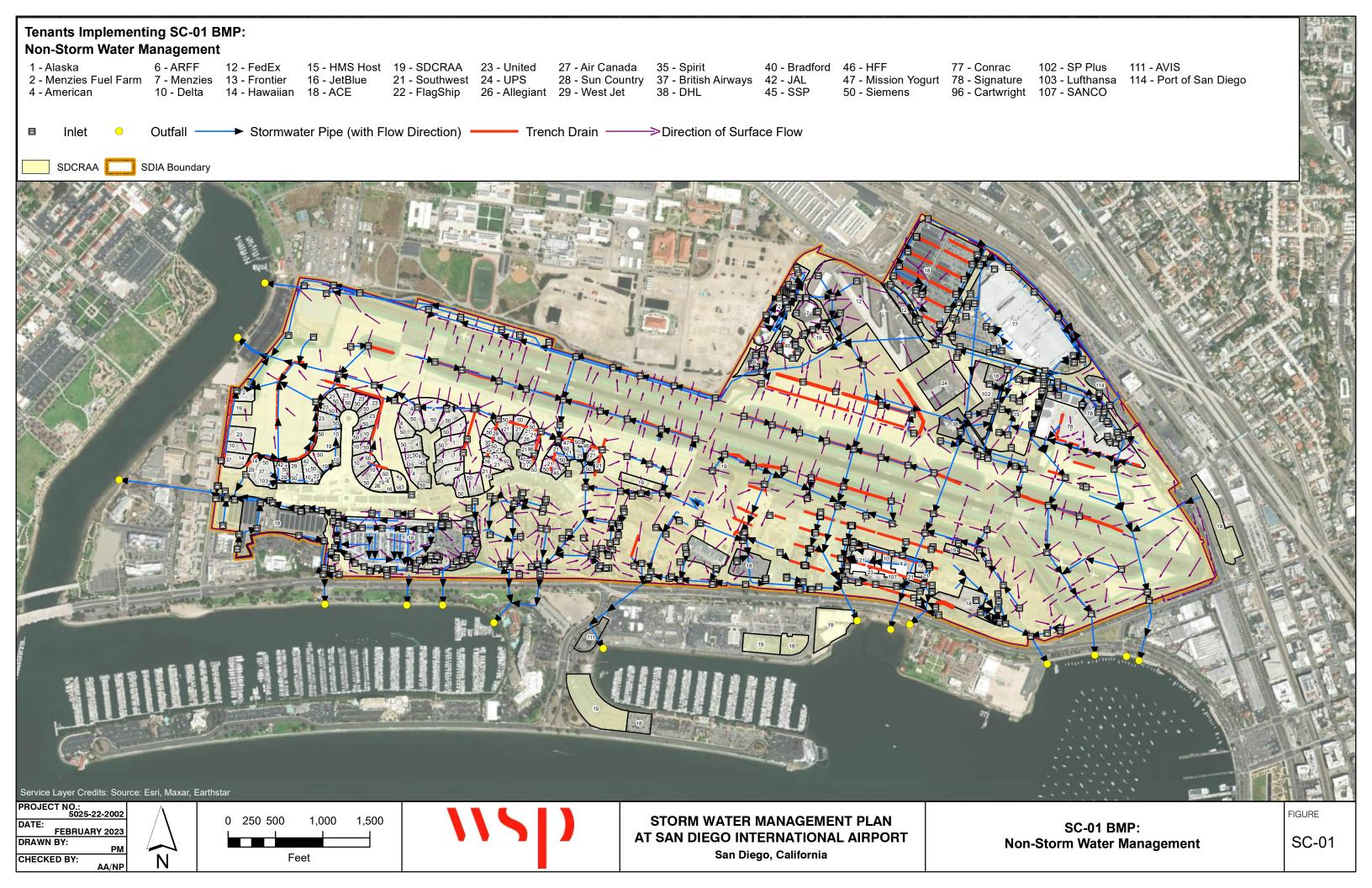
Due to the overlap of labels on maps in Appendix B, all legend numbers may not be fully visible. However, a full list of tenants who implement each BMP category is displayed in the map legend, and tenant operating areas can be seen on Appendix E maps.



BMP SC01	NON-STORM WATER MANAGEMENT	
PURPOSE: Eliminate non-s	storm water discharges to the storm water collection system.	TARGETED ACTIVITIES: Aircraft Deicing/Anti-Icing Aircraft Lavatory Service All Cleaning All Fueling All Maintenance All Storage All Washing Cargo Handling Fire Fighting Equipment Testing Floor Washdowns Garbage Collection Landscape Irrigation Painting/Stripping Potable Water System Flush Runway Rubber Removal
POLLUTION	PREVENTION:	POLLUTANTS of CONCERN:
	Implement the following pollution prevention practices and BMPs to prevent non-storm water discharges to the storm water collection system (also see Section 3 for authorized and unauthorized non-storm water discharges, and BMPs to control them): Perform visual inspections of discharge points to the storm drain system – observe uncharacteristic volumes, any staining, colors, turbidity, odors, deposition, floatables, and foaming characteristics of any flow. Locate illicit connections to the storm drain system by visual inspections, CCTV survey, smoke testing, dye testing, and electromagnetic radio frequency testing. Isolate problem areas and plug illicit discharge points. Post "No Dumping" signs with a phone number for reporting dumping and disposal. Use "dry" cleaning and surface preparation techniques where	→ Aircraft Fire Fighting Foam → Bacteria → Battery Acid → Deicing/Anti-Icing Fluid → Dumpster Wastes → Floatables → Oil and Grease → Fuel → Landscape Waste → Lavatory Chemical Wastes → Metals → Nutrients → Paint → Pesticides/Herbicides/Fertilizers → Potable Water System Chemicals → Rubber Particles → Sediment → Solvents/Cleaning Solutions
	feasible. Inspect waste and material containers frequently for leaks and proper	→ Vehicle Fluids
	closure seal. Maintain adequate supplies of spill response equipment and materials in accessible locations near areas where spills may occur. Investigate the use of automatic rain shutoff devices or smart controllers, micro irrigation systems, or low water use landscaping to minimize irrigation runoff. Experiment in new technologies and practices to conserve water. Implement mandatory water conservation measures.	

BMP SC01	NON-STORM WATER MANAGE	EMENT
	Use recycled or non-potable water for construction purposes when available.	
	Authorized non-stormwater discharges include the following (provided that BMPs are in place to control them): fire-hydrant and fire prevention or response system flushing; potable water sources and system flushing; drinking water fountains; air conditioning, refrigerator or compressor condensation; landscape irrigation watering provided that Integrated Pest Management practices have been used, seawater infiltration, incidental windblown cooling tower mist, and uncontaminated natural springs, groundwater, foundation drainage, and footing drainage. All other non-stormwater discharges are prohibited. NEVER HOSE DOWN OR BURY MATERIAL SPILLS	
OPED A FROM		
OPERATIONS	S:	APPLICABLE TENANTS/
Sub-BMPs		DEPARTMENTS:
- 01	Notify Airport Operations (619-400-2710) and the Airport Authority Planning & Environmental Affairs Department (619-400-2784) if there is any evidence of illicit connections or illegal discharges.	→ ACE → Air Canada
- 02 🗌	Provide the appropriate level of employee, tenant and public training or education in non-storm water discharge management, i.e., spill response and prevention, non-storm water pollution prevention, and	 → Alaska → Allegiant → American Airlines → ARFF
02 🗆	hazardous materials management.	→ Avis → Bradford → British Airways
- 03	Limit the availability of outdoor water supplies (e.g. hose bibs, faucets) and post with appropriate use signs to discourage uses that may pollute the storm drain system/receiving water.	→ Cartwright → Conrac → Delta
- 04 🗌	Ensure the site is free of illicit connections and illegal discharges.	→ DHL → FedEx
- 05 🗌	Do not irrigate during forecasted rain events and 48 hours following a rain event.	→ Flagship→ Frontier→ Hawaiian
- 06 🗌	Periodically inspect and maintain irrigation systems and landscaped areas to prevent prohibited over-irrigation and to repair any leaks.	→ HFF → HMS Host → JAL
- 07 🗌	Direct air conditioning or refrigerator condensation to landscaping, porous surface, into the sanitary sewer, or for reuse.	→ JetBlue → Lufthansa → Menzies
- 08 🗌	Irrigate using the satellite water-tracking system to reach proper levels of soil moisture applicable for landscaping and follow City water restriction guidelines.	 → Menzies Fuel Farm → Mission Yogurt → Port of San Diego → SANCO
- 09 🗌	Use a hand-held hose equipped with positive shut-off nozzle, handheld water container, or timed sprinkler system to irrigate landscaped areas.	→ SDCRAA → Siemens → Signature → Southwest
- 10 🗆	Prohibit over-irrigation of landscaped areas	→ SP Plus → Spirit → SSP

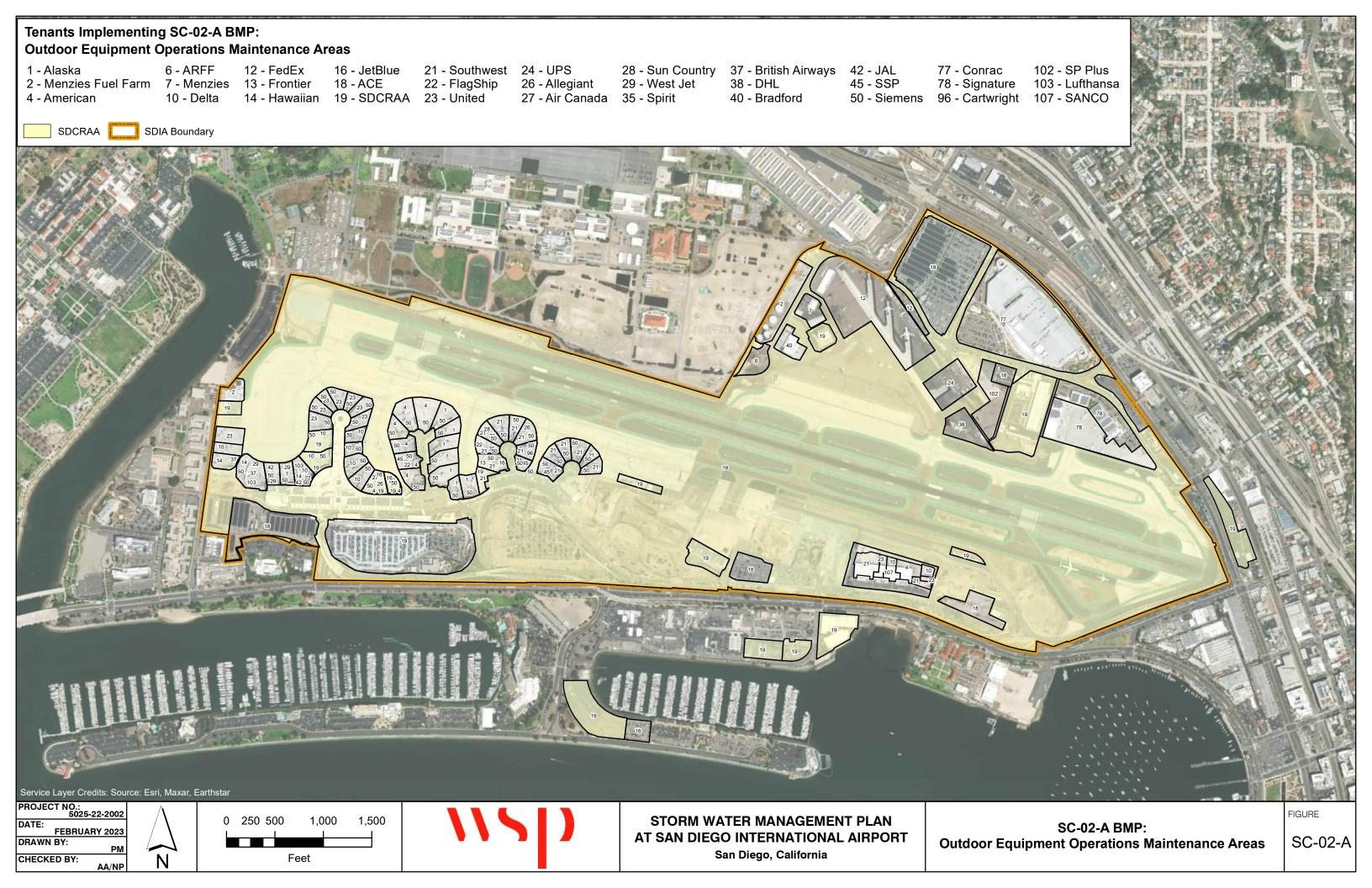
BMP SC01	NON-STORM WATER MANAGEMENT	
		→ United
		→ UPS → WestJet
		7 Westjet
	L TREATMENT BMPs: Refer to BMP TC01 for information on	
structural treatn	nent BMPs.	
RMP FREOUI	ENCIES/EQUIPMENT/TOOLS: Observations of illicit discharges	
and connections are on a continual, ad hoc basis, during normal operations, and		
reported when observed. Formal inspections are conducted as described in Section 3.0		
	0-2. Training frequencies and tools are described in Sections 7.0 and	
9.0. Irrigation fi	requencies and tools are described in Section 3.0.	
AUTHORIZE	D LOCATIONS TO IMPLEMENT BMPs TO PREVENT NON-	
	ER DISCHARGES:	
	Implement BMPs for the prevention of non-storm water discharges	
	within the entire airport boundary. In particular, do not discharge non-storm water to the designated areas (storm drains) as shown on	
	the attached map.	
	•	
Date:		Version: 2.0



${\bf Appendix}\;{\bf B}-{\bf Best}\;{\bf Management}\;{\bf Practices}$

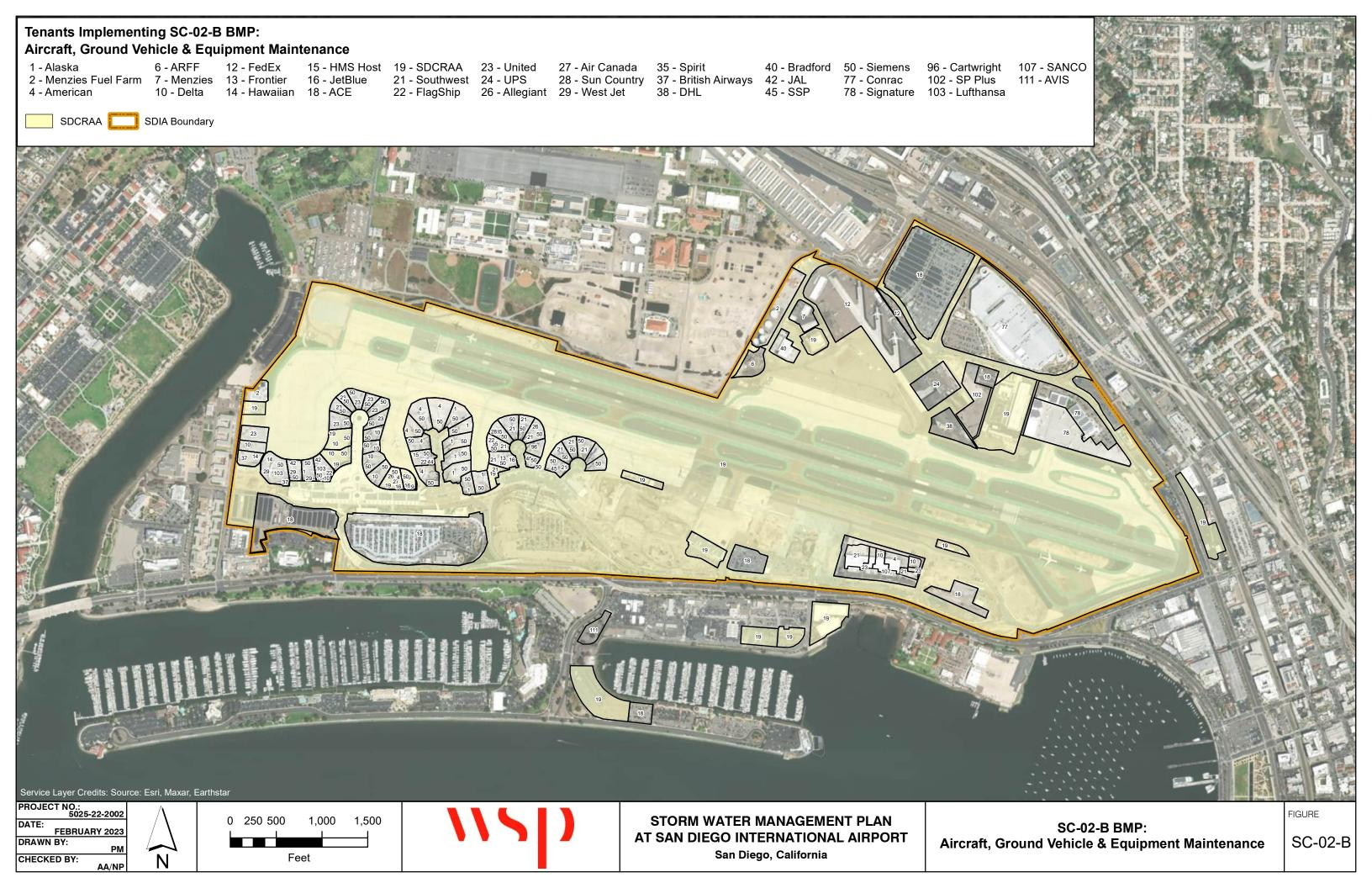
BMP SC02A	OUTDOOR EQUIPMENT OPERATIONS AND I	MAINTENANCE AREAS
	scharge of pollutants to storm water from outdoor equipment neral maintenance facilities.	TARGETED ACTIVITIES: → All Outdoor Equipment Operations → All Maintenance
POLLUTION PR	REVENTION:	POLLUTANTS of CONCERN:
	Implement the following pollution prevention practices and BMPs to prevent discharges of pollutants from outdoor equipment operations and maintenance activities to the storm water collection system: Provide covered maintenance areas when designing new facilities or upgrading existing facilities. If possible, utilize indoor areas, lean-tos, or portable covers. Perform the activity during dry periods.	→ Bacteria → Battery Acid → Fuel → Metals → Nutrients → Oil and Grease → Organics → Paint → Sediments
	Use non-toxic, biodegradable chemicals or products for maintenance, minimize or eliminate the use of solvents and substitute materials with less hazardous properties where feasible.	→ Sediments → Solvents/Cleaning Solutions → Trash → Vehicle Fluids
	Use absorbent materials at potential problem areas. Adequately collect/remove absorbent materials from area after use and dispose of them in an appropriate manner.	
	DO NOT HOSE DOWN WORK AREAS TO THE STORM DRAIN SYSTEM. Notify Airport Operations (619-400-2710) and the Airport Authority Planning & Environmental Affairs Department (619-400-2784) if any evidence of the disposal of solvents or cleaning solutions to the storm drain has occurred.	
OPERATIONS:		APPLICABLE TENANTS/
Sub-BMPs - 01 ☐ - 02 ☐	Equipment operations and maintenance areas should not be located directly in the path of storm drains. Perform equipment operations and maintenance in designated areas with overhead cover for pollutant sources and/or activity areas. SEE ALSO BMP SC02B	DEPARTMENTS: ACE Air Canada Alaska Allegiant American Airlines ARFF Bradford British Airways Cartwright Conrac Delta DHL FedEx Flagship Frontier Hawaiian

BMP SC02A	OUTDOOR EQUIPMENT OPERATIONS AND	MAINTENANCE AREAS
BMP FREQUEN needed using eith available and feas	NCIES/EQUIPMENT/TOOLS: Maintenance is conducted as er indoor shops, or under temporary or permanent cover when	→ JAL → JetBlue → Lufthansa → Menzies → Menzies Fuel Farm → SANCO → SDCRAA → Siemens → Signature → Southwest → SP Plus → Spirit → SSP → Sun Country → United → UPS → WestJet
Date:		Version: 2.0



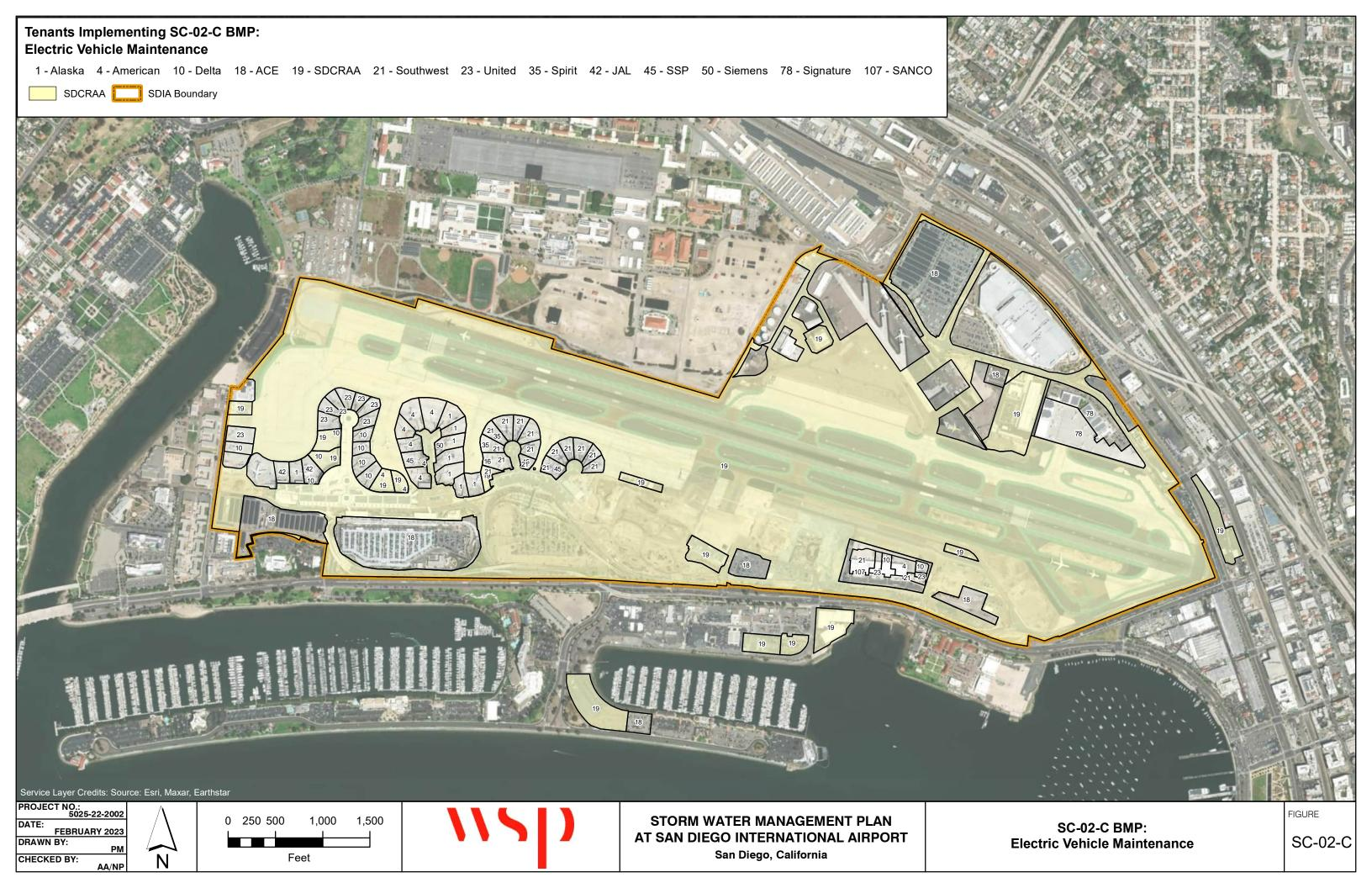
BMP SC02B	AIRCRAFT, GROUND VEHICLE, AND EQUIP	MENT MAINTENANCE
aircraft, vehicle, o	ace the discharge of pollutants to storm water from any type of or equipment maintenance and repair, including ground vehicle and g/stripping and floor washdowns.	TARGETED ACTIVITIES: → Aircraft Maintenance → Vehicle Maintenance → Equipment Maintenance
POLLUTION PI	REVENTION:	POLLUTANTS of CONCERN:
	Implement the following pollution prevention practices and BMPs to prevent discharges of pollutants to the storm water collection system: Provide covered maintenance areas when designing new facilities or upgrading existing facilities. Utilize indoor areas, lean-tos, or portable covers. Perform the activity during dry periods. Use non-toxic, biodegradable chemicals or products for maintenance, minimize or eliminate the use of solvents and substitute materials with less hazardous properties where feasible (e.g. non-chlorinated solvents or water-based solvents instead of chlorinated solvents, non-caustic detergents instead of caustic cleaners, or cleaning without liquid cleaners like a wire brush). Recycle or properly dispose of the following: greases, oils, antifreeze, brake fluid, cleaning solutions, hydraulic fluid, batteries, and transmission fluid. Drain and crush oil filters and oil containers before recycling or disposal. Store crushed oil filters, empty lubricant containers, and cracked batteries in a covered, acid-proof container (for batteries), and leak-proof covered secondary containment (for all waste).	→ Battery Acid → Fuel → Metals → Nutrients → Oil and Grease → Organics → Paint → Sediments → Solvents/Cleaning Solutions → Vehicle Fluids
	DO NOT HOSE DOWN WORK AREAS TO THE STORM DRAIN SYSTEM. Notify Airport Operations (619-400-2710) and the Airport Authority Planning & Environmental Affairs Department (619-400-2784) if there is any evidence of the disposal of solvents, cleaning solutions or other materials to the storm drain, or hosing down of work areas.	
OPERATIONS:		APPLICABLE TENANTS/ DEPARTMENTS:
Sub-BMPs - 01 ☐ - 02 ☐	Employees are trained in safe vehicle and equipment operations and maintenance. Aircraft vehicle and equipment maintenance areas should not be	→ ACE → Air Canada → Alaska
- 03 🗆	Aircraft, vehicle, and equipment maintenance areas should not be located directly in the path of storm drains. Perform maintenance of aircraft, ground vehicles and equipment in designated areas that are either indoors or are covered, bermed, enclosed, or sloped/positioned away from the MS4.	 → Allegiant → American Airlines → ARFF → Avis → Bradford → British Airways
- 04 🔲	Perform regular equipment inspection and testing.	Cartwright

BMP SC02B	AIRCRAFT, GROUND VEHICLE, AND EQUIP	MENT MAINTENANCE
- 05 🗌	Inspect aircraft, vehicles, and equipment on a regular basis for fluid leaks. Place drip pans under leaks as needed.	→ Delta → DHL → FedEx → Flagship
- 06	Maintain aircraft, vehicles, and equipment in good condition to prevent or correct any leakage of oil or other fluids.	→ Frontier → Hawaiian
- 07 🔲	Use drip pans during maintenance.	→ HMS Host → JAL
- 08	Do not leave drip pans containing fluids or other open containers lying around. Regularly transfer fluids for recycling or proper disposal.	 → JetBlue → Lufthansa → Menzies → Menzies Fuel Farm
- 09 🗌	Minimize the use of solvents or use less toxic solvents whenever possible. If solvents cannot be avoided, clean or drain parts in self-contained sinks or drum units and check those units regularly for leaks.	→ SANCO → SDCRAA → Siemens → Signature → Southwest
- 10 🗌	Store mechanical parts, equipment and vehicles awaiting repair/removal under cover and away from storm drains.	→ SP Plus → Spirit → SSP
- 11 🗌	Store spill response materials in maintenance areas and on maintenance vehicles. Adequately collect/remove absorbent materials from area after use and dispose of them in an appropriate manner.	→ Sun Country → United → UPS → WestJet
- 12 🗌	Remove fluids and batteries from salvage vehicles and equipment and dispose of properly.	
- 13 🗌	Properly dispose of obsolete and inoperable vehicles and equipment.	
STRUCTURAL structural treatme	TREATMENT BMPs: Refer to BMP TC01 for information on nt BMPs.	
needed using either available and feas	ICIES/EQUIPMENT/TOOLS: Maintenance is conducted as er indoor shops, or under temporary or permanent cover when ible. Equipment/tools to implement BMPs include drip pans, orage containers, tarps, secondary containment devices, spill kits and	
AUTHORIZED MAINTENANC	AIRCRAFT, GROUND VEHICLE AND EQUIPMENT E LOCATIONS:	
	Use only the designated areas for aircraft, ground vehicle and equipment maintenance as shown in the attached map.	
Date:		Version: 2.0



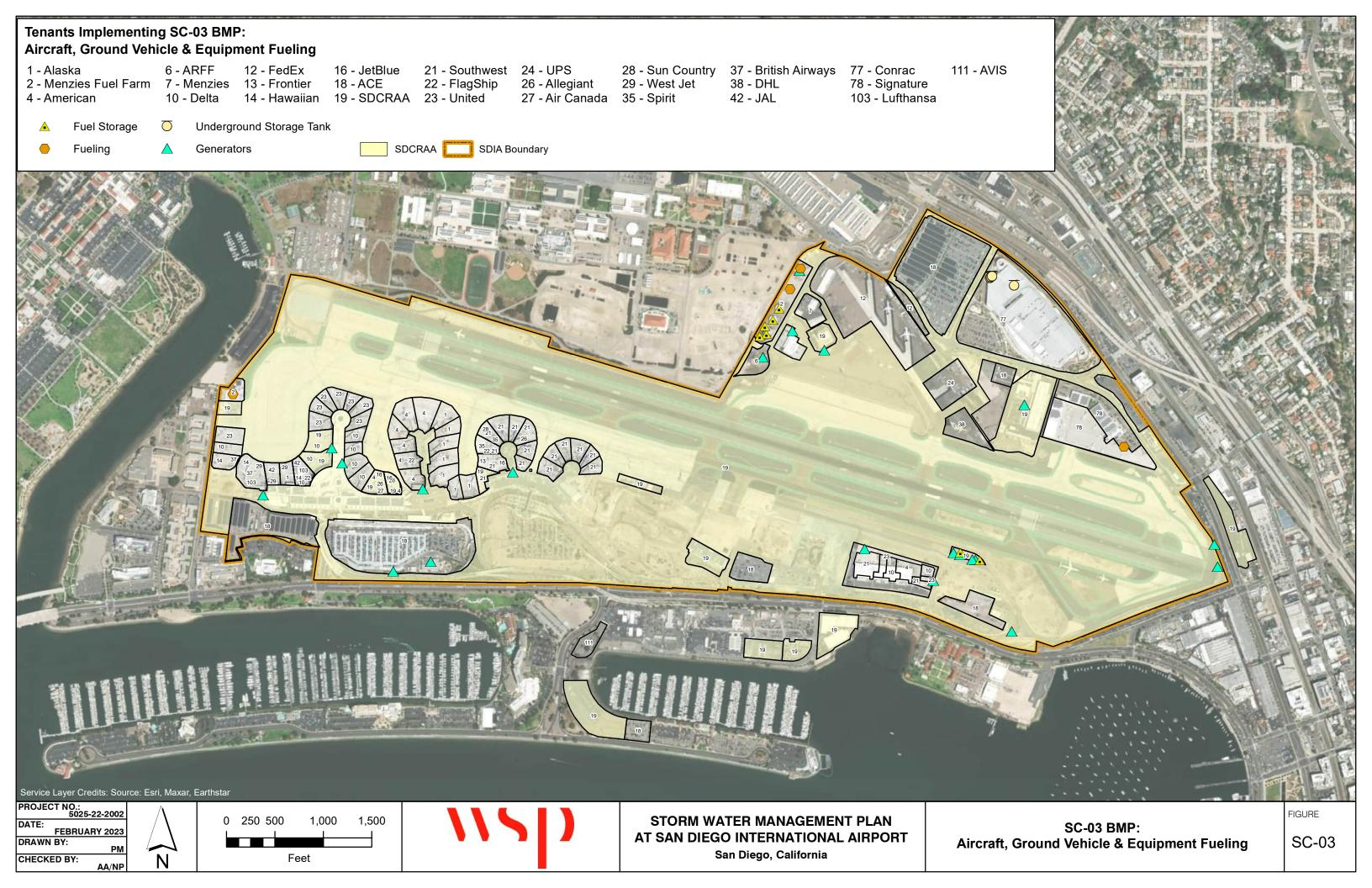
BMP SC02C	ELECTRIC VEHICLE MAINTENANCE	
	uce the discharge of pollutants to storm water from electric ground maintenance, and repair.	TARGETED ACTIVITIES: → Vehicle Maintenance → Battery Charging
POLLUTION PI	REVENTION:	POLLUTANTS of CONCERN:
	Implement the following pollution prevention practices and BMPs to prevent discharges of pollutants to the storm water collection system:	→ Battery Acid → Battery Acid Neutralizing Agents → Metals → Vehicle Fluids
	Develop a battery maintenance plan to provide procedures for cleaning and maintenance, develop a schedule for service, and to correct any issues that can potentially arise.	7 Venicie Fluids
	Investigate use of smart chargers with multi-stage charging capability.	
OPERATIONS:		APPLICABLE TENANTS/ DEPARTMENTS:
Sub-BMPs - 01	De met enemberer hetterier in electric mehiden	→ ACE
_	Do not overcharge batteries in electric vehicles.	→ Alaska
- 02 🗌	Park electric vehicles in cool and dry areas (e.g. shade under building) when not in use.	→ American Airlines→ Delta→ JAL
- 03 🗌	Use acid resistant drip pans sprinkled with battery acid neutralizing agent (e.g. lime or baking soda) when filling or cleaning electric vehicle batteries and dispose of waste properly.	→ SANCO → SDCRAA → Siemens
- 04 🗌	Maintain battery acid neutralizing kits adjacent to charging stations. Adequately recover spill response material from area after use and dispose of them in an appropriate manner.	→ Southwest → Spirit → SSP
-05 🗌	Avoid overfilling electric vehicle batteries.	→ United
-06	Do not fill batteries or perform electric vehicle maintenance during rain events.	
-07 🗌	Store batteries inside in a cool and dry place if possible. If batteries are stored outside, store in a non-reactive container with a cover.	
-08	Clean battery case and terminals regularly or when there is a buildup of corrosion with a rag dampened with a solution of water and battery acid neutralizing agent. Capture any wastewater to be treated as hazardous waste.	
-09 🗌	Apply petroleum jelly or grease on battery terminals to slow down corrosion process. SEE ALSO BMP SC02B	
STRUCTURAL structural treatme	TREATMENT BMPs: Refer to BMP TC01 for information on BMPs	
Su ucturar treatille	III DIVII 0.	

BMP SC02C	ELECTRIC VEHICLE MAINTE	NANCE
BMPs include dri	CIES/EQUIPMENT/TOOLS: Equipment/tools to implement p pans, neutralizing kits, outdoor sheds, storage containers, dary containment devices, spill kits and drums.	
	ELECTRIC VEHICLE MAINTENANCE LOCATIONS:	
	Use only the designated areas for electrical vehicle maintenance as shown in the attached map.	
Date:		Version: 1.0



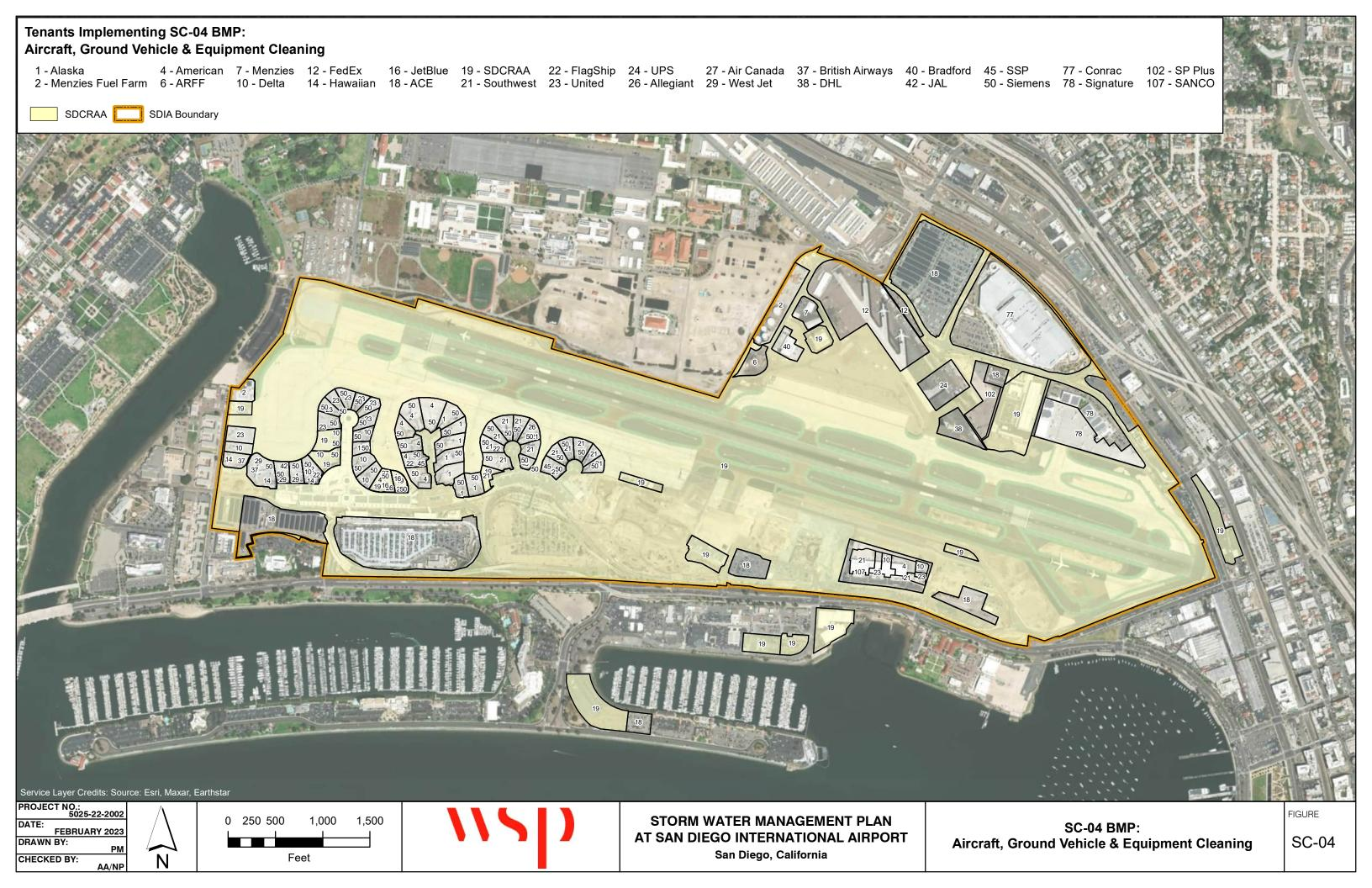
BMP SC03	AIRCRAFT, GROUND VEHICLE, AND EQU	UIPMENT FUELING
PURPOSE: To prevent fuel sp	oills and leaks and reduce their impacts to storm water.	TARGETED ACTIVITIES: → Aircraft Fueling → Vehicle Fueling → Equipment Fueling
POLLUTION PI	REVENTION:	
	Implement the following pollution prevention practices and BMPs to prevent fuel discharges to the storm water collection system: Use pigs/mats over storm drains during fueling activities.	POLLUTANTS of CONCERN: → Fuel → Metals → Oil and Grease
	Fuel pumps should be posted with signs stating "No Topping Off" to prevent overflow.	→ Organics
	Use absorbent materials and spot cleaning for small spills, and properly dispose of the spill response materials.	
	Properly dispose of any fuel spills and leaks. If feasible, collect any fuel spills through vacuum equipment / trucks.	
	Report leaking vehicles to fleet maintenance.	
	Develop and implement a Spill Prevention, Control and Countermeasure (SPCC) Plan if required under guidelines set forth in 40 CFR, Section 112.	
	DO NOT DISCHARGE FUEL TO A CATCH BASIN OR STORM DRAIN. Notify Airport Operations (619-400-2710) and the Airport Authority Planning & Environmental Affairs Department (619-400-2784) if any fuel spill or leak is observed.	
OPERATIONS:		APPLICABLE TENANTS/
Sub-BMPs - 01	Perform aircraft, ground vehicle and equipment fueling in the designated areas that are covered, bermed, enclosed, or sloped/positioned away from the MS4.	DEPARTMENTS: → ACE → Air Canada → Alaska
- 02 🗌	Fueling areas should not be located directly in the path of storm drains.	→ Allegiant→ American Airlines→ ARFF
- 03 🗌	Label, regularly inspect and keep in good condition all tanks, piping and valves.	→ Avis→ British Airways→ Conrac
- 04 🗌	Store absorbent booms, spill kits, or vacuum equipment in fueling areas or on fueling vehicles.	→ Delta→ DHL→ FedEx
- 05 🗌	Regularly inspect fueling areas.	→ Flagship → Frontier
- 06	Monitor major fueling operations.	→ Hawaiian → JAL → JetBlue

BMP SC03	AIRCRAFT, GROUND VEHICLE, AND EQU	JIPMENT FUELING
- 07	Use secondary containment or cover when transferring fuel from a tanker truck to a fuel tank.	→ Lufthansa→ Menzies→ Menzies Fuel Farm
- 08	Use leak detection, overfill protection, and spill prevention devices for tanks and piping.	→ SDCRAA → Signature → Southwest
- 09	Use automatic shut-off mechanisms for fuel tankers and hose connections.	→ Spirit→ Sun Country→ United
- 10 -11	Do not top off fuel tanks. Restrict access to fuel tanks and fueling vehicles.	→ UPS → WestJet
STRUCTURAL structural treatmen	TREATMENT BMPs: Refer to BMP TC01 for information on the BMPs	
	CIES/EQUIPMENT/TOOLS: Fueling is conducted as needed	
implement BMPs	ped areas or under cover if and where possible. Equipment/tools to include drip pans, pigs/mats, secondary containment devices, spill hanisms and drums.	
AUTHORIZED FUELING LOCA	AIRCRAFT, GROUND VEHICLE AND EQUIPMENT ATIONS:	
	Use only the designated areas for aircraft, ground vehicle and equipment fueling as shown in the attached map.	
Date:		Version: 2.0



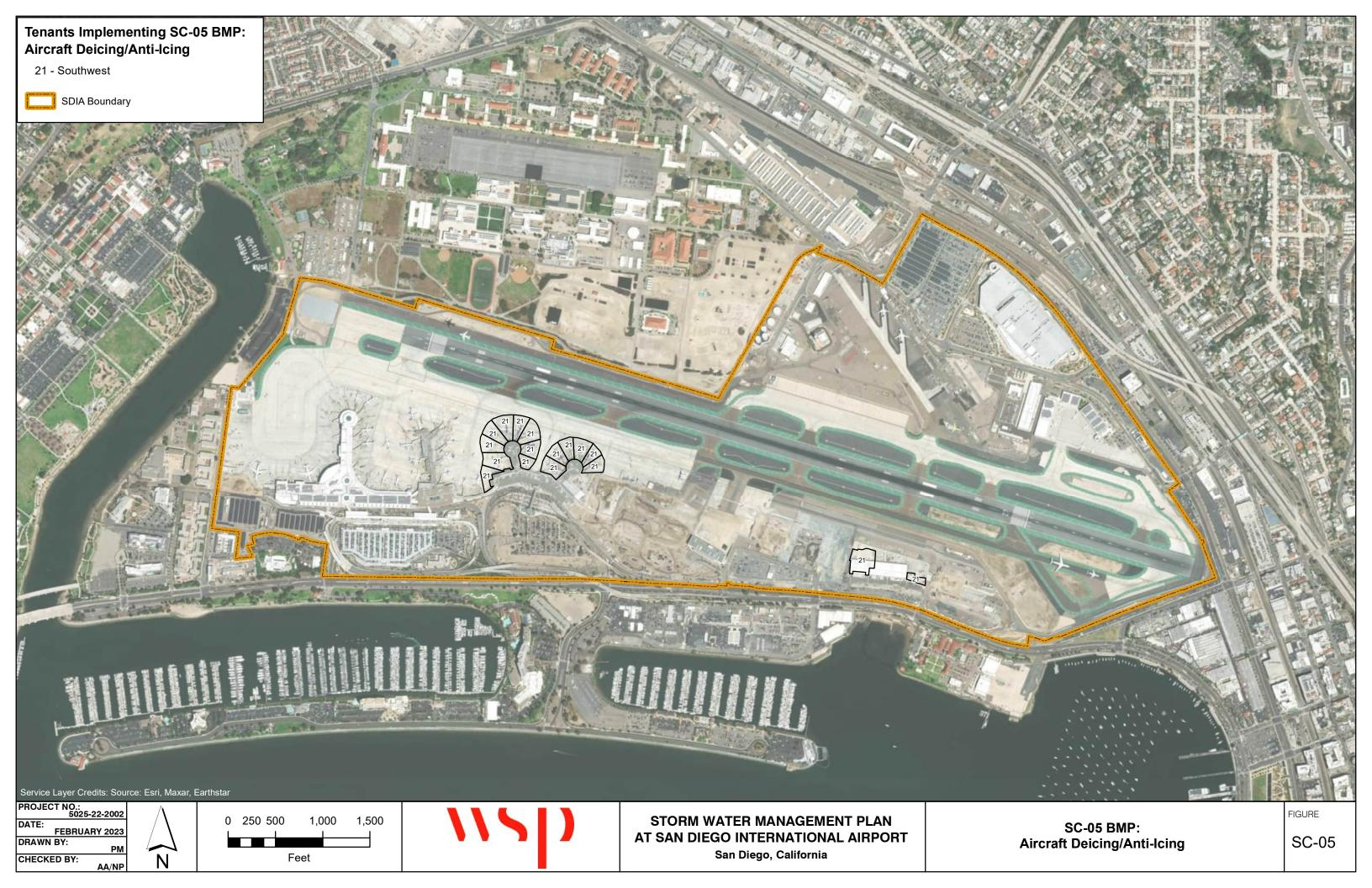
BMP SC04	AIRCRAFT, GROUND VEHICLE, AND EQU	IPMENT CLEANING
PURPOSE:		TARGETED ACTIVITIES:
	the discharge of pollutants to storm drains from aircraft, vehicle, ashing, and equipment degreasing.	 → Aircraft Washing → Vehicle Washing → Equipment Washing → Equipment Degreasing
POLLUTION PI	REVENTION:	POLLUTANTS of CONCERN:
	Implement the following pollution prevention practices and BMPs to prevent discharges from the cleaning of aircraft, ground vehicles and equipment to the storm water collection system:	→ Cleaning Solutions → Oil and Grease → Solvents
	Store significant cleaning materials in leak-free containers and within areas of secondary containment.	→ Vehicle Fluids→ Metals
	Use biodegradable, phosphate-free, non-toxic cleaning solutions.	
	Follow water conservation practices when performing cleaning.	
	Wash vehicles at a commercial car wash when possible.	
	DO NOT DISCHARGE WASTE WASH WATER OR CLEANING AGENTS TO A CATCH BASIN OR STORM DRAIN. Notify Airport Operations (619-400-2710) and the Airport Authority Planning & Environmental Affairs Department (619-400-2784) if any non-storm water discharges from cleaning activities to the storm drain system are observed.	
OPERATIONS:	detivities to the storm drain system are observed.	APPLICABLE TENANTS/ DEPARTMENTS:
Sub-BMPs		
- 01	Keep vehicles, equipment, and washing areas clean and free of waste.	→ ACE→ Air Canada→ Alaska
- 02 🗌	Use dry washing and surface preparation techniques where feasible or submit a Wash Water Management Plan to P&EAD for review and approval if wet washing techniques will be used.	 → Allegiant → American Airlines → ARFF → Bradford
- 03 🗌	Wash areas should not be located directly in the path of storm drains.	→ British Airways→ Conrac→ Delta
- 04	Use pigs and cover mats to cover all catch basins in the surrounding area to contain the wash water during washing activities.	→ DHL → FedEx → Flagship → Hawaiian
- 05 🗌	Perform all washing activities in designated areas that capture, filter and recycle water (e.g. at new Wash Bay Facility), or use reclaimed water and divert wash water to a structural treatment control BMP, sanitary sewer or dead end sump with pump.	 → JAL → JetBlue → Menzies → Menzies Fuel Farm → SANCO
- 06 🗌	Perform routine visual observations of washing activities and inspect nearby storm drains to detect and prevent discharges from cleaning activities.	 → SDCRAA → Siemens → Signature → Southwest

BMP SC04	AIRCRAFT, GROUND VEHICLE, AND EQU	JIPMENT CLEANING
- 07 🗌	Remove all excess materials such as drippings and residue by using vacuum methods. Properly dispose of all waste materials.	→ SP Plus → SSP → United → UPS → WestJet
- 08	Use a hand-held hose with positive shut-off nozzle to wash vehicles.	
- 09 🗌	Wash vehicles, aircraft, and equipment between 4pm to 10am from November 1 to May 31 and between 6pm and 10am from June 1 to October 31.	
STRUCTURAL structural treatment	TREATMENT BMPs: Refer to BMP TC01 for information on nt BMPs.	
BMP FREQUEN	CIES/EQUIPMENT/TOOLS: Cleaning is conducted as needed.	1
* *	o implement BMPs include rags, the closed loop system wash rack	
or the aircraft was	h rack, pigs and cover mats, and shop vacuums.	
AUTHORIZED CLEANING:	AIRCRAFT, GROUND VEHICLE AND EQUIPMENT	
	Use only the designated areas for aircraft, ground vehicle and equipment cleaning as shown in the attached map.	
Date:		Version: 2.0



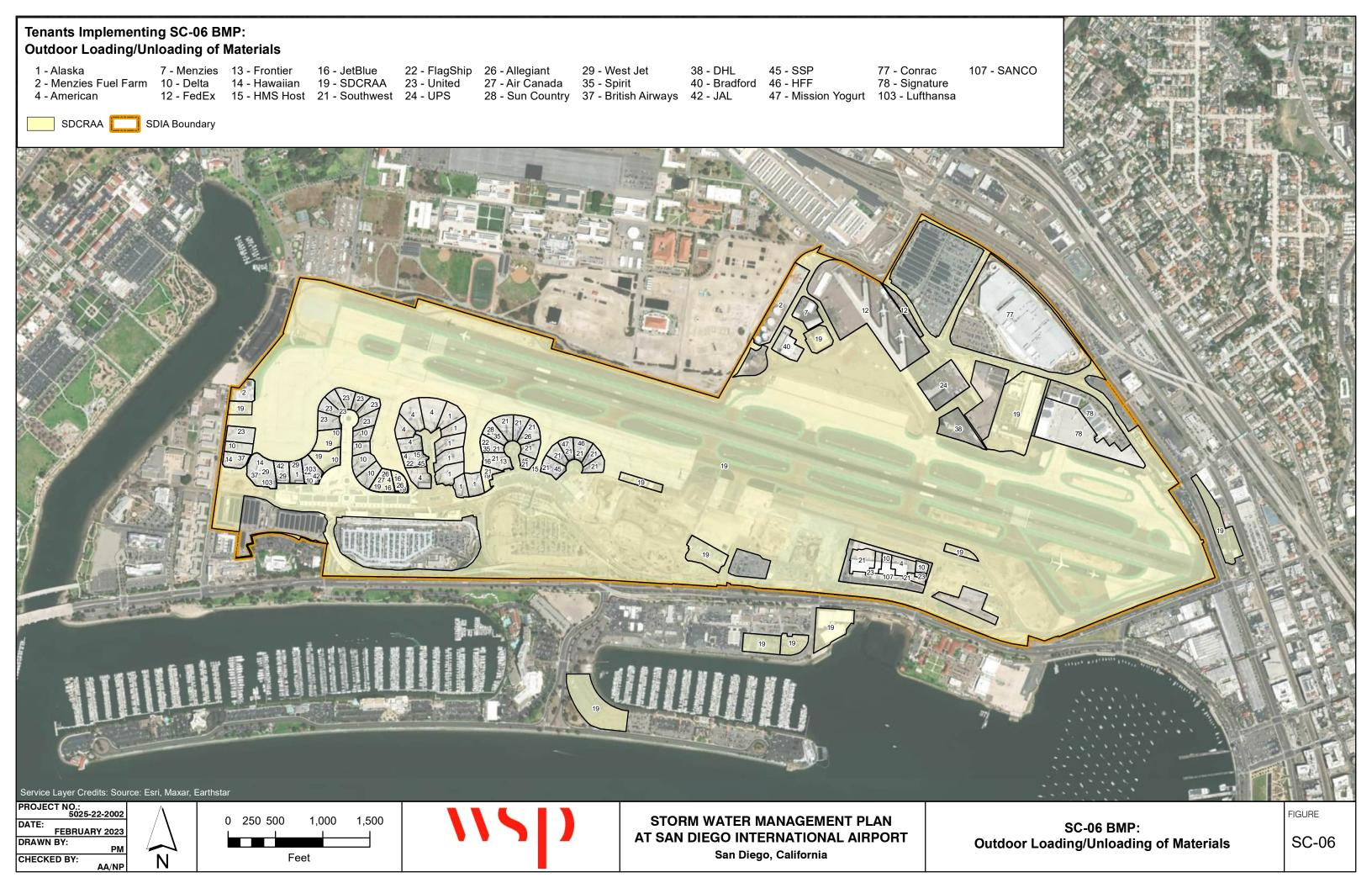
BMP SC05	AIRCRAFT DEICING/ANTI-ICING	
PURPOSE: Prevent or reduce the discharge of pollutants to storm water from aircraft deicing and anti-icing procedures.		TARGETED ACTIVITIES: → Aircraft Deicing → Aircraft Anti-Icing
POLLUTION PREVENTION:		POLLUTANTS of CONCERN:
	Implement the following pollution prevention practices and BMPs to prevent discharges to the storm water collection system from aircraft deicing and anti-icing activities:	→ Ethylene Glycol→ Propylene Glycol
	Depending on conditions, apply only enough fluid to surfaces to ensure the safe operation of the aircraft. Excess fluid dripped to the ground contaminates soil and water if not properly contained.	
	Maintain adequate supplies of spill response equipment and materials in accessible locations near areas where spills may occur.	
	Recycle or dispose of the fluids in accordance with local, state, and federal regulations.	
	Implement forthcoming recommendations of the FAA technical committee on deicing.	
	Provide the appropriate level of employee training in the following areas: spill response and prevention, storm water pollution prevention education, right-to-know awareness training, and hazardous materials management.	
	DO NOT OVERSPRAY OR ALLOW ANY DISCHARGE OF DEICING/ANTI-ICING AGENTS TO A CATCH BASIN OR STORM DRAIN. Notify Airport Operations (619-400-2710) and the Airport Authority Planning & Environmental Affairs Department (619-400-2784) if any discharges of aircraft deicing or anti-icing fluids have occurred.	
OPERATIONS:		APPLICABLE TENANTS/
Sub-BMPs - 01	Perform all anti-icing and deicing operations only in designated areas that are covered, bermed, enclosed or sloped/positioned away from the MS4.	DEPARTMENTS: → Southwest
- 02 🗌	Monitor deicing and anti-icing operations regularly to ensure quantities of fluids used are at a minimum while not jeopardizing aircraft safety and operation.	
- 03 🗌	All fluids are captured or diverted to a structural treatment control BMP, recycling system, sanitary sewer or dead-end sump with pump.	
- 04 🗌	Clean the designated anti-icing and deicing ramp areas following	

BMP SC05	AIRCRAFT DEICING/ANTI-ICING	
	deicing fluids from the paved areas.	
STRUCTURA structural treatm	L TREATMENT BMPs: Refer to BMP TC01 for information on ment BMPs.	
BMP FREQUENCIES/EQUIPMENT/TOOLS: Aircraft deicing is conducted as needed away from storm drains. Equipment/tools to implement BMPs include capture devices, spill kits, ramp scrubbers, and drums.		
AUTHORIZED DEICING ACT	D LOCATIONS TO PERFORM AIRCRAFT ANTI-ICING AND ITVITIES:	
	Use only the designated areas for aircraft anti-icing and deicing activities as shown in the attached map.	
Date:		Version: 2.0



BMP SC06	OUTDOOR LOADING/UNLOADING OF MATERIALS	
	ce the discharge of pollutants to storm water from loading and aterial and cargo.	TARGETED ACTIVITIES: → Cargo Handling → Fuel Storage → Chemical Storage → Equipment Storage
POLLUTION	PREVENTION:	POLLUTANTS of CONCERN:
	Implement the following pollution prevention practices and BMPs to prevent non-storm water discharges of pollutants from outdoor loading and unloading of materials to the storm water collection system:	 → Fuel → Pesticides/Herbicides/Fertilizers → Oil and Grease → Solvents/Cleaning Solutions
	Transfer materials in paved areas, away from storm drain inlets.	→ Battery Acid
	Contain and absorb leaks during transfers and spillage from hose disconnections; dispose of residue properly.	
	Notify Airport Operations (619-400-2710) and the Airport Authority Planning & Environmental Affairs Department (619-400-2784) if any evidence of illegal discharges from outdoor material loading and unloading is observed.	
OPERATIONS	5:	APPLICABLE TENANTS/
Sub-BMPs		DEPARTMENTS:
- 01	Contractors and haulers should be made aware of and adhere to BMPs specifications that are relevant to the loading and unloading of materials.	→ Air Canada→ Alaska→ Allegiant
- 02 🗌	Loading and unloading areas should not be located directly in the path of storm drains.	→ American Airlines→ Bradford→ British Airways
- 03 🗌	Loading and unloading areas should be graded, bermed, covered or otherwise protected to prevent contact with rainfall and storm water run-on and runoff.	→ Conrac → Delta → DHL → FedEx → Flagship → Frontier → Hawaiian
- 04 🗌	Equipment used for loading and unloading should be checked on a regular basis for leaks.	
- 05 🗌	Use drip pans or other containment measures under hoses.	→ HFF → HMS Host
- 06	Keep loading and unloading areas free of spills and debris by containing and absorbing leaks during transfers and spillage from hose disconnections or cargo pallets; dispose of residue or debris properly.	→ JAL → JetBlue → Lufthansa → Menzies → Menzies Fuel Farm
- 07 🗌	Spill kits or other measures are available in accessible locations near areas where spills may be likely to occur to contain spills and/or prevent tracking off-site.	 → Mission Yogurt → SANCO → SDCRAA → Signature → Southwest → Spirit

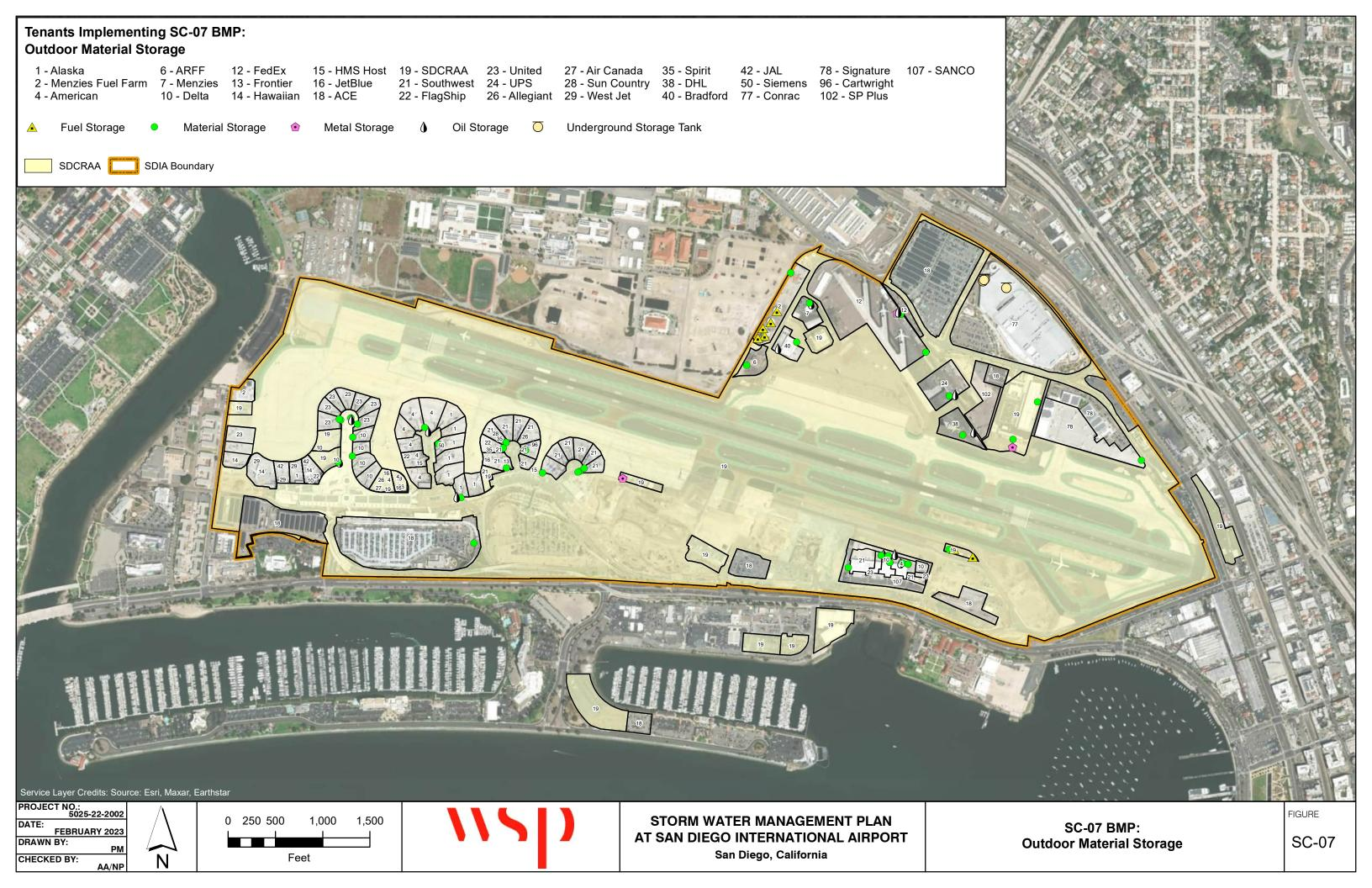
BMP SC06	OUTDOOR LOADING/UNLOADING OF MATERIALS	
		→ SSP → Sun Country → United → UPS → WestJet
STRUCTURAI structural treatm	TREATMENT BMPs: Refer to BMP TC01 for information on ent BMPs.	
BMP FREQUENCIES/EQUIPMENT/TOOLS: Loading/unloading is conducted as on a daily basis. Equipment/tools to implement BMPs include capture devices, drip pans, spill kits, brooms, and drums.		
	D LOCATIONS FOR THE OUTDOOR LOADING AND OF SIGNIFICANT MATERIALS:	
	Use only the designated areas for outdoor loading and unloading of significant materials as shown in the attached map.	
Date:		Version: 2.0



BMP SC07	OUTDOOR MATERIAL STORAGE	
areas for signific	e the discharge of pollutants to storm water from outdoor storage ant material (e.g., fuels, chemicals, bagged material on pallets, soils als bulk storage, deicing, compounds, etc.)	TARGETED ACTIVITIES: → Aircraft/Vehicle/Equipment Maintenance → Aircraft/Vehicle Fueling → Fuel/Chemical/Equipment Storage → Cargo Handling
POLLUTION F	PREVENTION:	POLITITANTS of CONCERN
	Implement the following pollution prevention practices and BMPs to prevent discharges of pollutants from outdoor storage areas to the storm water collection system:	POLLUTANTS of CONCERN: → Fuel → Solvents/Cleaning Solutions → Deicing/Anti-Icing Fluids
	Store all significant materials indoors or under cover areas with secondary containment (e.g. dog house design).	
	Develop and implement a Spill Prevention Control and Countermeasure (SPCC) Plan if required.	
	Install overflow protection devices on ASTs to warn the operator or install automatic shut-off transfer pumps.	
	Restrict access to AST, piping, valves.	
	Properly label all storage containers	
	Train personnel in the handling and management of hazardous materials.	
	Store hazardous materials away from high-traffic areas to prevent accidental spills or damage to storage containers. Make storage containers highly visible to traffic with traffic cones or posts.	
	Use tarpaulins, plastic sheeting (e.g. storm-resistant polyethylene, polypropylene, or hypalon covering), roofs, buildings, and other enclosures for temporary or permanent coverings that are effective in preventing storm water contamination.	
	Stack storage containers in accordance with the manufacturers' directions.	
	In hazardous materials storage areas ensure sufficient aisle space to provide access for inspections and to improve the ease of material transport.	
	Place adequate spill kits in appropriate locations.	

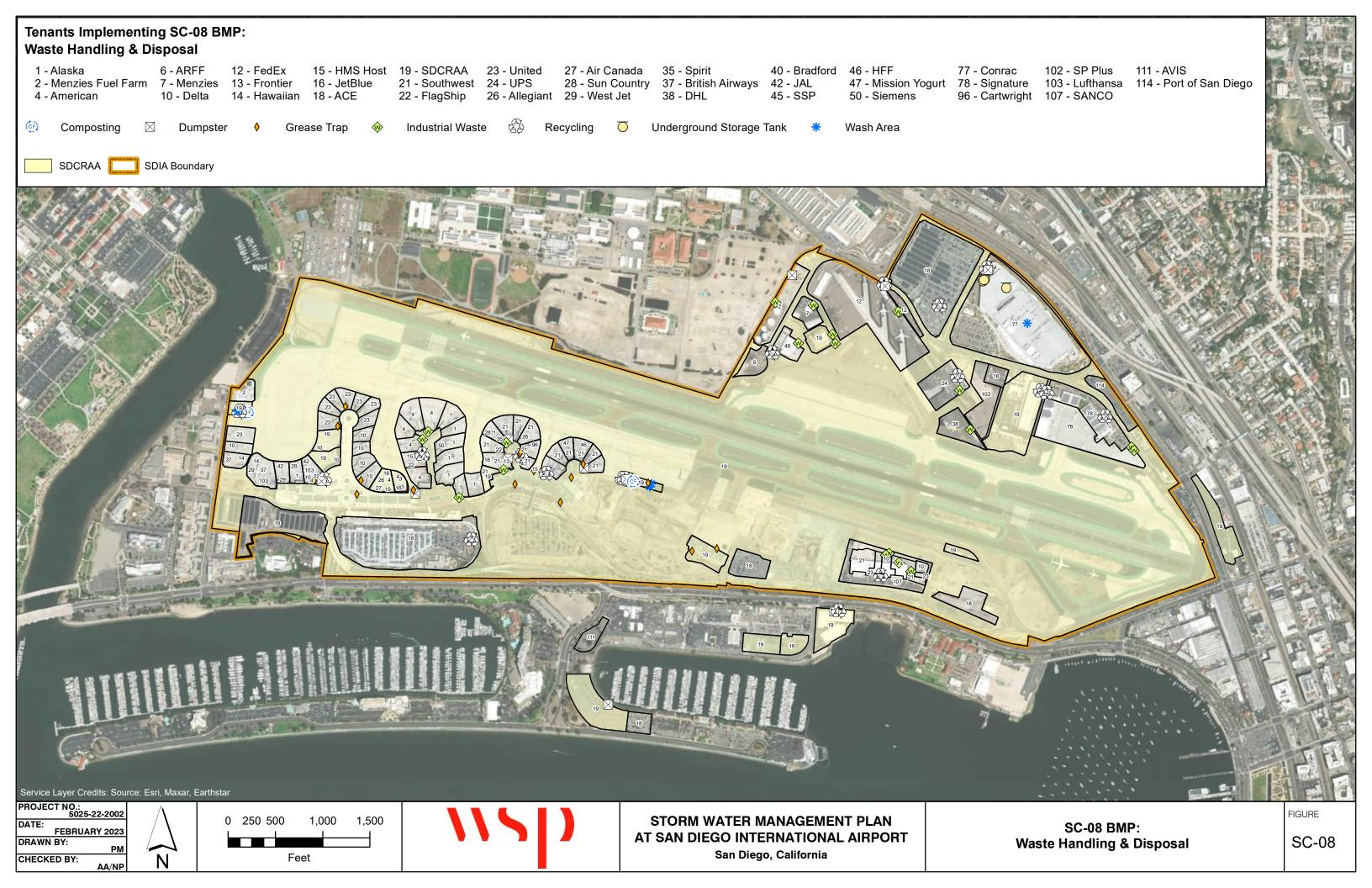
BMP SC07	OUTDOOR MATERIAL STORAGE			
OPERATIONS	:	APPLICABLE TENANTS/ DEPARTMENTS:		
Sub-BMPs				
- 01	Outdoor material storage areas and equipment should not be located directly in the path of storm drains.	→ ACE → Air Canada → Alaska		
- 02 🔲	Outdoor material storage areas have areas with overhead cover and secondary containment.	→ Allegiant → American Airlines		
- 03 🗌	Outdoor material storage areas are prevented from contacting stormwater run-on and run-off (e.g., by the use of berms, wood pallets etc).	→ ARFF → Bradford → Cartwright → Conrac		
- 04 🗌	Cover and contain material stockpiles or implement erosion control practices at the perimeter of the site and at any inlets or catch basins to prevent the off-site transport of eroded material.	→ Delta→ DHL→ FedEx→ Flagship		
- 05	Cover wood products treated with preservative chemicals with tarps or store them indoors.	→ Frontier → Hawaiian → HMS Host		
- 06 🗌	Install protection guards (bollards, posts, or guardrails) around ASTs and piping to prevent damage from vehicles or forklifts and any subsequent release.	→ JAL → JetBlue → Menzies → Menzies Fuel Farm		
- 07 🗌	Regular inspections are performed on tanks, storage containers, and berms to check for corrosion, structural failure, loose fittings, poor welds, leaks etc. Repairs or replacements are performed as needed.	→ SANCO → SDCRAA → Siemens		
- 08	Liquid materials in ASTs should be stored in double-walled, valved storage tanks or within concrete bermed secondary containment areas to provide the capacity to contain the entire volume of the single largest container, with sufficient freeboard to contain precipitation. The area inside the curb should slope to a locked or valved drain.	→ Signature → Southwest → Spirit → SP Plus → Sun Country → United		
- 09 🗌	Precipitation from bermed areas should be drained to the sanitary sewer if available, or inspected and tested according to applicable regulations prior to its release to a storm drain. The drain must have a positive control, such as a lock, valve, or plug, below the product level in the tank to prevent release of contaminated liquids.	→ UPS → WestJet		
- 10 🗌	Properly dispose of ponded storm water removed from bermed or containment areas.			
- 11 🗌	The facility/operation has and displays a County hazardous materials permit for hazardous materials storage.			
- 12 🔲	Maintain an accurate, up-to-date inventory of the materials delivered and stored on site.			
- 13 🗌	Do not permanently store equipment and materials in the bed of a pickup truck. If storing temporarily, provide cover and containment.			

BMP SC07	OUTDOOR MATERIAL STORAGE			
STRUCTURAI	TREATMENT BMPs: Refer to BMP TC01 for information on			
structural treatm	ent BMPs.			
_	NCIES/EQUIPMENT/TOOLS: Outdoor material storage occurs on			
	uipment/tools to implement BMPs include spill pallets, outdoor			
	containers, tarps, flammable materials storage lockers, bermed or			
containment areas, indoor or covered storage areas, fiber rolls, wooden pallets, spill				
kits, brooms, and	i druins.			
AUTHORIZED	LOCATIONS FOR THE OUTDOOR STORAGE OF			
SIGNIFICANT	MATERIALS:			
	To implement BMPs for the prevention of discharges of pollutants			
	from outdoor storage areas, store significant materials at the			
	designated storage areas as shown in the attached map.			
Date:		Version: 2.0		



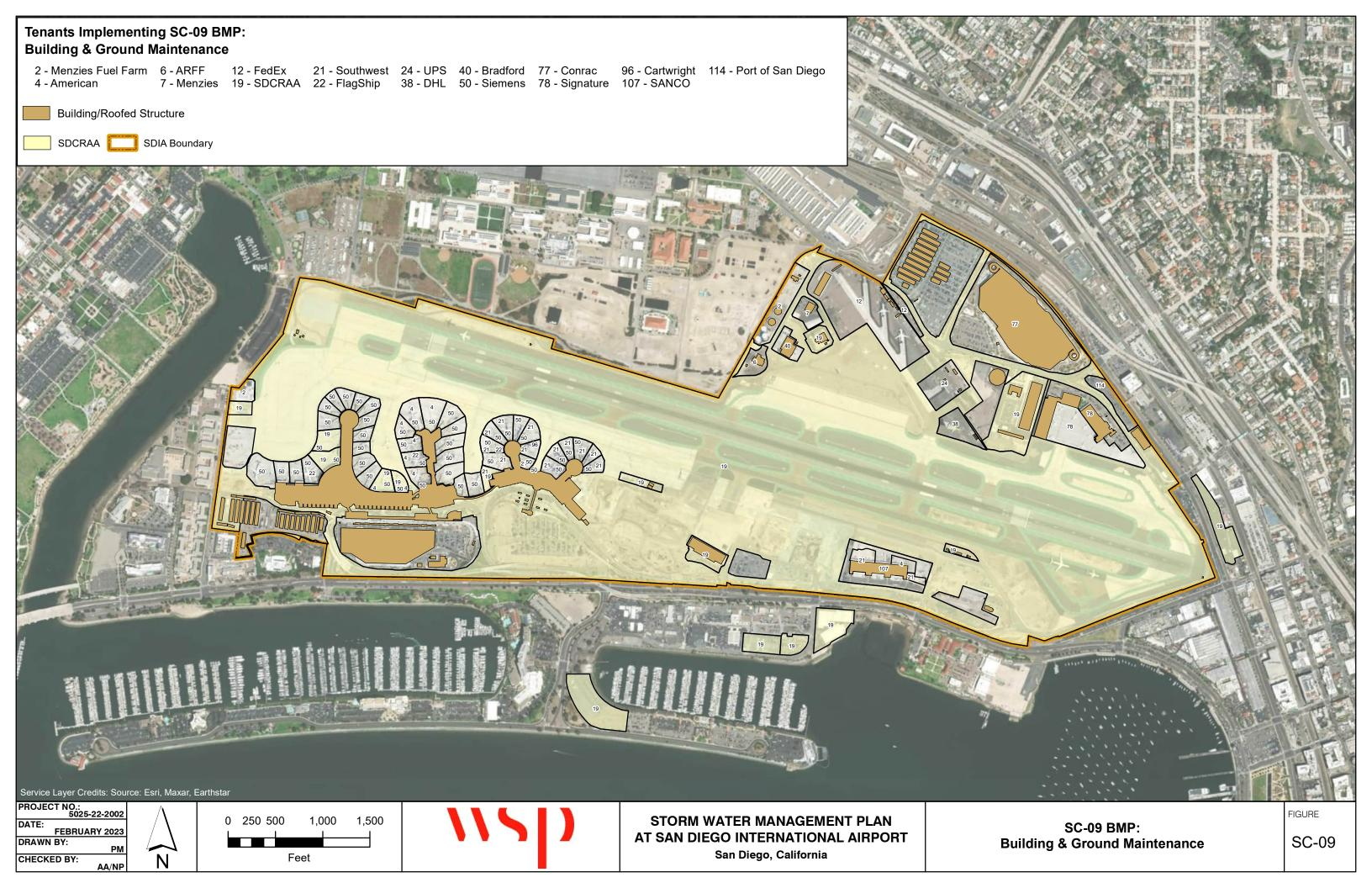
BMP SC08	WASTE HANDLING AND DISPOSAL		
storage and disp	the discharge of pollutants to storm water from waste handling, sosal by through source reduction, re-use, and recycling; and on and runoff from waste management areas, including waste/garbage	TAI → → →	RGETED ACTIVITIES: Fuel/Chemical/Oil Waste Storage Painting/Stripping Waste/Garbage Collection
POLLUTION	PREVENTION:		
_	Implement the following pollution prevention practices and BMPs to prevent discharges of pollutants from waste handling, storage and disposal to the storm water collection system:	POI	Oil and Grease Paints Solvents/Cleaning Solutions
	Inspect on a regular basis waste/garbage collection area for spills and waste/garbage management containers for leaks.	+	Trash and Debris Vehicle Fluids
	Enclose or berm waste/garbage storage areas, if possible, to prevent contact with storm water run-on and run-off.		
	Place adequate spill kits in appropriate locations.		
	Engage in waste reduction programs (e.g. recycling and food waste composting). Investigate new processes and techniques to turn waste into a resource for others in order to reduce the impact people have on the environment.		
OPERATIONS	S:		PLICABLE TENANTS/ PARTMENTS:
Sub-BMPs - 01	Reduce the amount of waste generated (e.g., use only amount needed, use solvents more than once, practice good inventory	+ +	ACE Air Canada
	control, do not over-buying, purchase long-lasting products, etc.).	→	Allogiant
- 02 🗆	control, do not over-buying, purchase long-lasting products, etc.). Recycle materials whenever possible.	+	Allegiant American Airlines
- 02		+ + + +	Allegiant American Airlines ARFF Avis
	Recycle materials whenever possible.	+++++	Allegiant American Airlines ARFF Avis Bradford British Airways Cartwright
- 03 🗌	Recycle materials whenever possible. Designate waste/recycling areas with restrict access. Do not locate waste/recycling areas directly in the path of storm	+++++++	Allegiant American Airlines ARFF Avis Bradford British Airways Cartwright Conrac Delta
- 03 - 04	Recycle materials whenever possible. Designate waste/recycling areas with restrict access. Do not locate waste/recycling areas directly in the path of storm drains.	+++++	Allegiant American Airlines ARFF Avis Bradford British Airways Cartwright Conrac
- 03	Recycle materials whenever possible. Designate waste/recycling areas with restrict access. Do not locate waste/recycling areas directly in the path of storm drains. Provide secondary containment and cover for wastes. Wastes that are not contained or covered are prevented from	++++++++++++	Allegiant American Airlines ARFF Avis Bradford British Airways Cartwright Conrac Delta DHL FedEx Flagship Frontier Hawaiian
- 03	Recycle materials whenever possible. Designate waste/recycling areas with restrict access. Do not locate waste/recycling areas directly in the path of storm drains. Provide secondary containment and cover for wastes. Wastes that are not contained or covered are prevented from contacting storm water and run-on and run-off by the use of berms. All dumpsters are covered and kept closed and any drain holes	++++++++++	Allegiant American Airlines ARFF Avis Bradford British Airways Cartwright Conrac Delta DHL FedEx Flagship Frontier

BMP SC08	WASTE HANDLING AND DISPOSAL		
- 10 🗌	Store wastes and recyclable materials in appropriate containers and segregate and properly labeled them.	 → Mission Yogurt → Port of San Diego → SANCO → SDCRAA 	
- 11 🗌	Wastes are properly characterized and disposed.	→ Siemens	
- 12 🗌	Prevent overflow of waste containers by timely pickup/service and removal.	→ Signature→ Southwest→ SP Plus	
- 13 🗌	Perform dumpster cleaning in designated areas that are bermed to contain wash water. Properly dispose of all fluids collected or discharge to the sanitary sewer.	→ Spirit → SSP → Sun Country	
- 14 🗌	Track waste generated, stored, and disposed.	→ United → UPS → WestJet	
STRUCTURA structural treatm	L TREATMENT BMPs: Refer to BMP TC01 for information on nent BMPs.		
occurs on a dail outdoor sheds, o	ENCIES/EQUIPMENT/TOOLS: Waste handling and disposal y basis. Equipment/tools to implement BMPs include spill pallets, overpack containers, tarps, bermed or containment areas, sumps and asks, wooden pallets, covered dumpsters, covered storage areas, spill d drums.		
AUTHORIZE	D LOCATIONS FOR WASTE HANDLING AND DISPOSAL:		
	Conduct waste handling and disposal activities in the designated areas as shown in the attached map.		
Date:		Version: 2.0	



BMP SC09	BUILDING AND GROUNDS MAINTENANCE		
grounds mainten preventing and	ce the discharge of pollutants to storm water from building and nance by washing and cleaning up with as little water as possible, cleaning up spills immediately, keeping debris from entering storm nationing the storm water collection system.	TARGETED ACTIVITIES: → Building Maintenance → Grounds Maintenance	
POLLUTION	PREVENTION:	POLLUTANTS of CONCERN:	
	Implement the following pollution prevention practices and BMPs to prevent discharges of pollutants from building and grounds maintenance to the storm water collection system:	 → Pesticides/Herbicides/ Fertilizers → Oil and Grease → Sediment 	
	Regularly clean paved surfaces that are exposed to industrial activity. Use "dry" cleaning techniques, such as sweeping, whenever possible.	 → Landscape Waste → Metals → Cleaning Solutions → Bacteria 	
	Clean any catch basins that receive runoff from maintenance areas on a regular basis. Use a vacuum truck to remove accumulated materials. Do not flush wastes into the storm drain system.		
	Minimize use of pesticides, herbicides, and fertilizers and use according to directions. Seek less harmful/toxic products to replace ones currently used.		
	Reduce the exposure of galvanized metal structures to rainfall. Possible actions to reduce exposure include application of a coating of inert paint to the metal surface, replace uncoated galvanized metal fence with vinyl coated galvanized steel or polyester coated galvanized steel.		
	Investigate the use of downspout filters on roof downspouts to minimize pollutants in roof runoff.		
	Use safer non-toxic products for the outside painting of buildings and grounds maintenance. Recycle residual paints, solvents, lumber, and other materials (such as landscape waste) as much as possible.		
	Reduce the exposure of galvanized metal structures to rainfall, by using coated galvanized structures or coating or painting existing structures with non-toxic paints or coatings.		
	Encourage proper xeriscaping management and landscaping, including the use of native vegetation, to reduce irrigation needs.		
	When applying pesticides, use the following practices: Do not use pesticides if rain is expected or is occurring, do not mix or prepare pesticides for application near storm drains, and apply pesticides only when wind speed is low.		
	Prohibit over-irrigation of landscaped areas		

BMP SC09	BUILDING AND GROUNDS MAIN	ΓΕΝΑΝCΕ
OPERATIONS	S:	APPLICABLE TENANTS/ DEPARTMENTS:
Sub-BMPs		
- 01	Landscape, re-vegetate, or install erosion and sediment controls in areas of exposed soil.	→ American→ ARFF→ Bradford
- 02 🗌	Use hand weeding when practical.	→ Cartwright → Conrac
- 03 🗌	Implement integrated pest management methods, minimize the use of pesticides, herbicides, and fertilizers, and use according to directions.	→ DHL→ FedEx→ Flagship→ Menzies
- 04	Use temporary BMPs such as portable booms and vacuum trucks to contain water from outdoor building or structure washdown activities. Use reclaimed water, where possible, and collect and properly dispose of all wastewater through a permitted connection to the sanitary sewer.	 → Menzies Fuel Farm → Port of San Diego → SANCO → SDCRAA → Siemens → Signature
- 05 🗌	Compost or recycle grass trimmings, leaves, sticks, or other collected vegetation, where possible, or dispose of appropriately.	→ Southwest → UPS
- 06 🗌	Remove temporary stockpiled materials at the end of the day or place away from watercourses and drainage inlets, and berm and cover stockpiles to prevent material releases to the storm drain.	
- 07 🗀	Clean pavement or sidewalk (using dry methods or reclaimed water) of any residual materials or spills before applying irrigation water, and capture and properly dispose of any wash water.	
- 08 🗌	Repair damaged asphalt when degradation is observed.	
- 09 🗌	Reduce the exposure of galvanized or rusty metal structures to rainfall, where possible.	
- 10 🗌	Regularly inspect roof top conditions for deteriorated roof coating/sealant and accumulated dust.	
	SEE ALSO BMP SC12	
STRUCTURA structural treatn	L TREATMENT BMPs: Refer to BMP TC01 for information on	
occurs on a dail	ENCIES/EQUIPMENT/TOOLS: Building and grounds maintenance y basis. Equipment/tools to implement BMPs include portable booms, tarps, and fiber rolls.	
AUTHORIZE	D BUILDING AND GROUNDS MAINTENANCE LOCATIONS:	
	To implement BMPs for the prevention of discharges or pollutants from buildings and grounds maintenance, perform maintenance activities within the designated areas as shown in the attached map.	
Date:		Version: 2.0



BMP SC10	EMPLOYEE TRAINING		
	e the discharge of pollutants to storm water from activities through education program targeting employees, tenants, vendors, the public.	TARGETED ACTIVITIES: All Maintenance All Fueling All Washing Equipment Cleaning Cargo Handling All Storage Painting/Stripping Floor Washdowns Aircraft Deicing/Anti-Icing Garbage Collection Aircraft Lavatory Service Fire Fighting Equipment Testing Potable Water System Flush Runway Rubber Removal	
POLLUTION P	PREVENTION:	POLLUTANTS of CONCERN:	
	Implement the following pollution prevention practices and BMPs to prevent non-storm water discharges to the storm water collection system: Implement an annual storm water pollution prevention education program for employees, tenants, contractors, and the public that cover storm water issues, BMPs, spill cleanup, hazardous materials management, right-to-know awareness, and SWPPP implementation. Provide adequate implementation training for facilities with a Spill Prevention Control and Countermeasure (SPCC) Plan. Adequately train employees in the use of spill response equipment and materials. Train construction contractors on the regulations prohibiting cross connections between sanitary sewers and storm drains.	→ Oil and Grease → Vehicle Fluids → Fuel → Solvents/Cleaning Solutions → Deicing/Anti-Icing → Battery Acid → Pesticides/Herbicides/ Fertilizers → Paint → Aircraft Fire Fighting Foam → Metals → Dumpster Wastes → Sediment → Landscape Waste\ → Floatables → Lavatory Chemical Wastes → Potable Water System Chemicals → Rubber Particles	
OPERATIONS	:	APPLICABLE TENANTS/ DEPARTMENTS:	
Sub-BMPs - 01 □ - 02 □	Update the Authority SWMP and tenant SWPPPs covering the facility or operation on a periodic basis and complete and insert the amendment pages for the SWMP or SWPPP, as needed. Train Authority and tenant employees and contractors in storm water pollution prevention education covering all storm water issues, implementation and effectiveness of BMPs, spill prevention and cleanup, hazardous materials management, right-to-know awareness, and SWMP or SWPPP implementation.	→ ACE → Air Canada → Alaska → Allegiant → American Airlines → ARFF → Avis → Bradford → British Airways → Cartwright	

	Appendix B – Best Management Practices		
BMP SC10	EMPLOYEE TRAINING		
- 03	Implement additional training programs for relevant Authority and tenant employees and contractors covering any Spill Plan implementation, the prohibition on cross-connections between sanitary sewers and storm drains, and contractor responsibility to comply with adopted BMPs.	 → Conrac → Delta → DHL → FedEx → Flagship 	
- 04	Maintain training records for 5 years of current employees that have participated in the storm water pollution prevention education program and other related training programs.	 → Frontier → Hawaiian → HFF → HMS Host → JAL → JetBlue → Lufthansa → Menzies → Menzies Fuel Farm → Mission Yogurt → Port of San Diego → SANCO → SDCRAA → Siemens → Signature → Southwest → SP Plus → Spirit → SSP → Sun Country → UPS → WestJet 	
STRUCTURAL structural treatme	TREATMENT BMPs: Refer to BMP TC01 for information on ent BMPs.		
BMP FREQUE described in Sect	NCIES/EQUIPMENT/TOOLS: Training frequencies and tools are tions 7.0 and 9.0.		
	LOCATIONS TO IMPLEMENT BMPs TO PREVENT NON- ER DISCHARGES:		
	To implement BMPs for the prevention of non-storm water discharges, put into practice all lessons learnt from training in the designated areas as shown in the attached map.		
Date:		Version: 2.0	

Tenants Implementing SC-10 BMP: Employee Training 46 - HFF77 - Conrac102 - SP Plus111 - AVIS47 - Mission Yogurt78 - Signature103 - Lufthansa114 - Port of San Diego 1 - Alaska 6 - ARFF 12 - FedEx 15 - HMS Hos 2 - Menzies Fuel Farm 7 - Menzies 13 - Frontier 16 - JetBlue 15 - HMS Host 19 - SDCRAA 23 - United 27 - Air Canada 35 - Spirit 40 - Bradford 46 - HFF 28 - Sun Country 37 - British Airways 21 - Southwest 24 - UPS 42 - JAL 14 - Hawaiian 18 - ACE 26 - Allegiant 29 - West Jet 38 - DHL 45 - SSP 50 - Siemens 96 - Cartwright 107 - SANCO 4 - American 10 - Delta 22 - FlagShip SDCRAA SDIA Boundary



PROJECT NO.: 5025-22-2002 **FEBRUARY 2023** DRAWN BY: CHECKED BY:





1,500



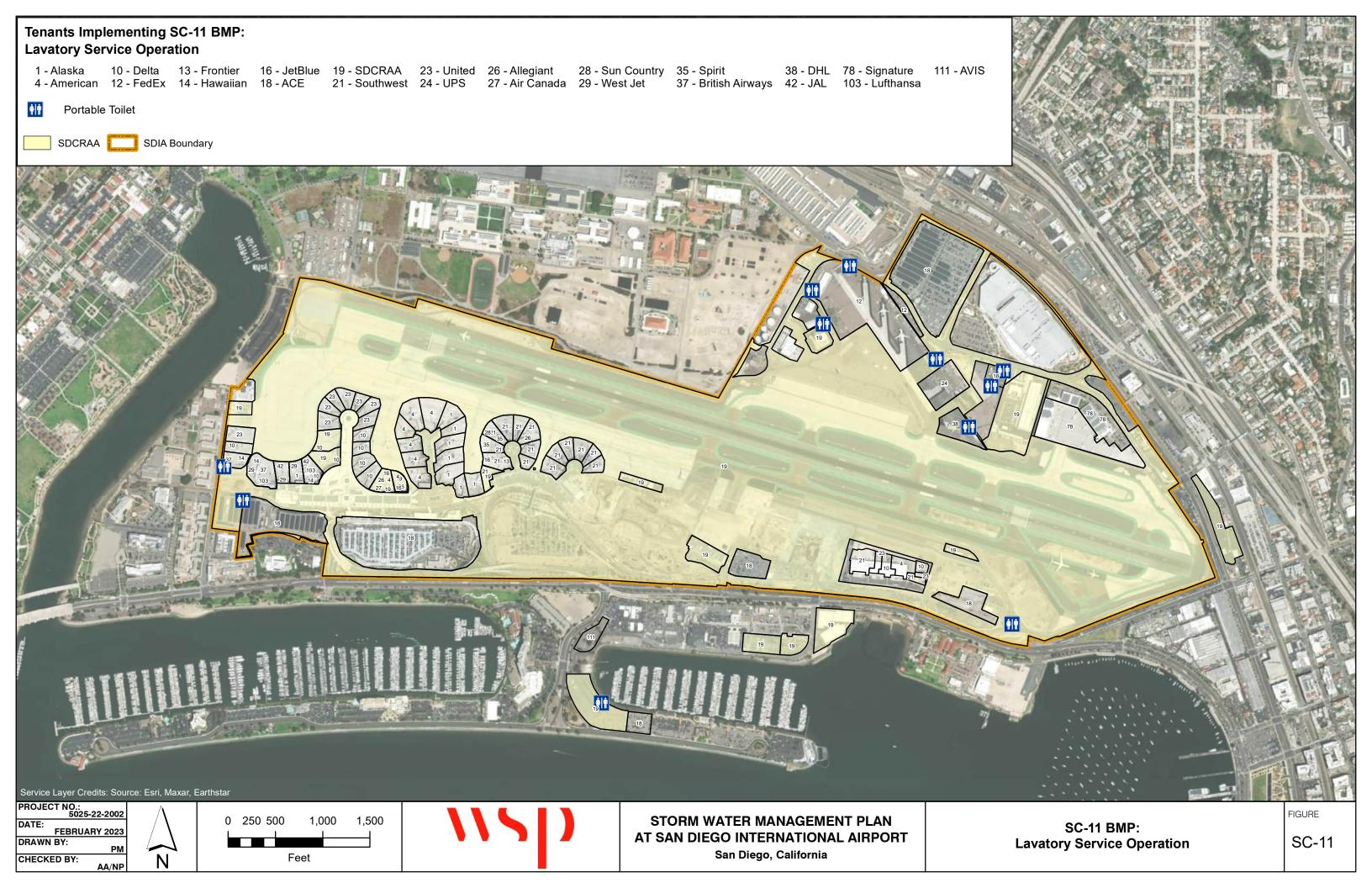
STORM WATER MANAGEMENT PLAN AT SAN DIEGO INTERNATIONAL AIRPORT San Diego, California

SC-10 BMP: **Employee Training** FIGURE

SC-10

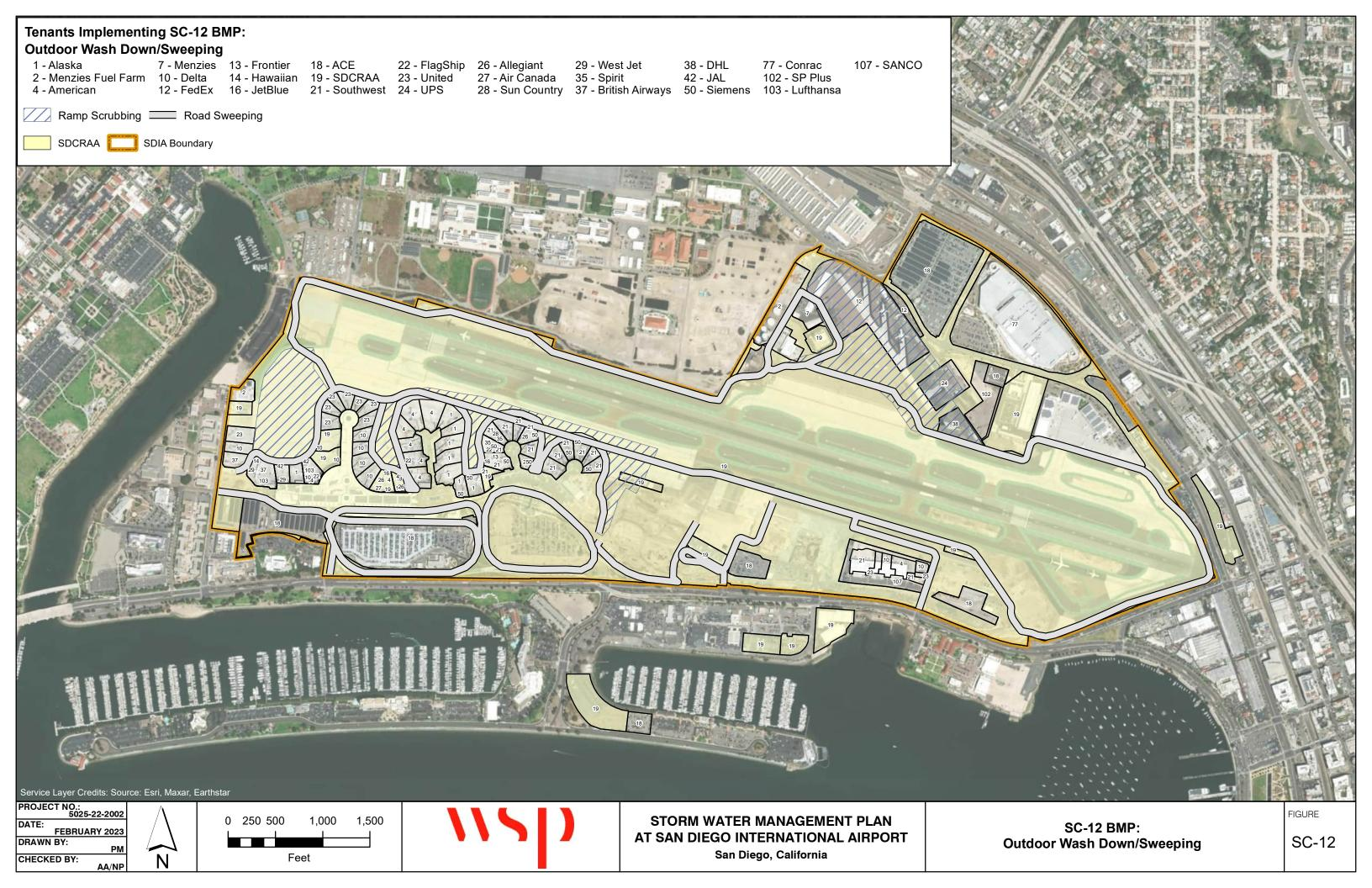
BMP SC11	LAVATORY SERVICE OPERATION		
PURPOSE: Eliminate discha aircraft lavatory	arges to the storm drain system associated with ground servicing of facilities.	TARGETED ACTIVITIES: → Aircraft Lavatory Service → Lavatory Truck/Cleanout Backflushing	
POLLUTION	PREVENTION:	POLLUTANTS of CONCERN:	
	Implement the following pollution prevention practices and BMPs to prevent discharges to the storm drain system associated with ground servicing of aircraft lavatory facilities: Use only surfactants and disinfectants approved for discharge to the sanitary sewer system.	 → Lavatory Chemicals → Lavatory Waste → Lavatory Truck Wash Water 	
OPERATIONS	: :	APPLICABLE TENANTS/ DEPARTMENTS:	
Sub-BMPs - 01	Triturator facilities are covered and have low roll-over type berming.	→ ACE	
- 02 🔲	Triturator facilities should not be located directly in the path of storm drains.	→ Air Canada→ Alaska→ Allegiant	
- 03 🔲	Perform regular inspections of all hoses and fittings used for transferring lavatory waste and keep the equipment in good condition.	 → American Airlines → Avis → British Airways → Delta 	
- 04 🔲	Absorbent booms, spill kits and other containment equipment are present on lavatory service equipment and at the triturator facility.	→ DHL → FedEx → Frontier	
- 05 🗌	Perform all mixing and transfers of surfactants and disinfectants within the covered and bermed triturator area or under a cover.	→ Hawaiian→ JAL→ JetBlue	
- 06 🗌	Use drip pans when draining aircraft lavatory systems. Immediately dump the collected drippage into the bulk storage tank on the lavatory service cart or lavatory service truck.	→ Lufthansa → SDCRAA → Signature → Southwest	
- 07 🗌	Immediately clean and properly dispose of all spills of lavatory wastes and lavatory chemicals at the triturator facility.	→ Spirit → Sun Country	
- 08 🗌	Secure all hoses, valves, and equipment when transporting lavatory waste.	→ United → UPS → WestJet	
- 09 🔲	Perform lavatory truck cleanouts/backflushing and lavatory waste discharging to sanitary sewer connections ONLY at triturator facilities.		
- 10 🗌	Completely drain all hoses.		
- 11 🗌	Use lavatory service cart or truck with spill prevention equipment installed, where possible.		

BMP SC11	LAVATORY SERVICE OPERA	TION
- 12 🗌	Temporary sanitary facilities must have secondary containment and be located away from watercourses, drainage facilities, traffic circulation and high wind areas.	
- 13 🗌	Regularly inspect temporary sanitary facilities for leaks and spills and clean or replace when necessary.	
STRUCTURA structural treatm	L TREATMENT BMPs: Refer to BMP TC01 for information on ment BMPs.	
on a daily basis.	ENCIES/EQUIPMENT/TOOLS: Lavatory service operations occur Equipment/tools to implement BMPs include secondary containment, verhead cover at triturator, drip pans, spill kits, and drums.	
AUTHORIZE	D LOCATIONS FOR LAVATORY SERVICE OPERATIONS:	
	Use only the designated areas for ground servicing of aircraft lavatory facilities as shown in the attached map.	
Date:		Version: 2.0

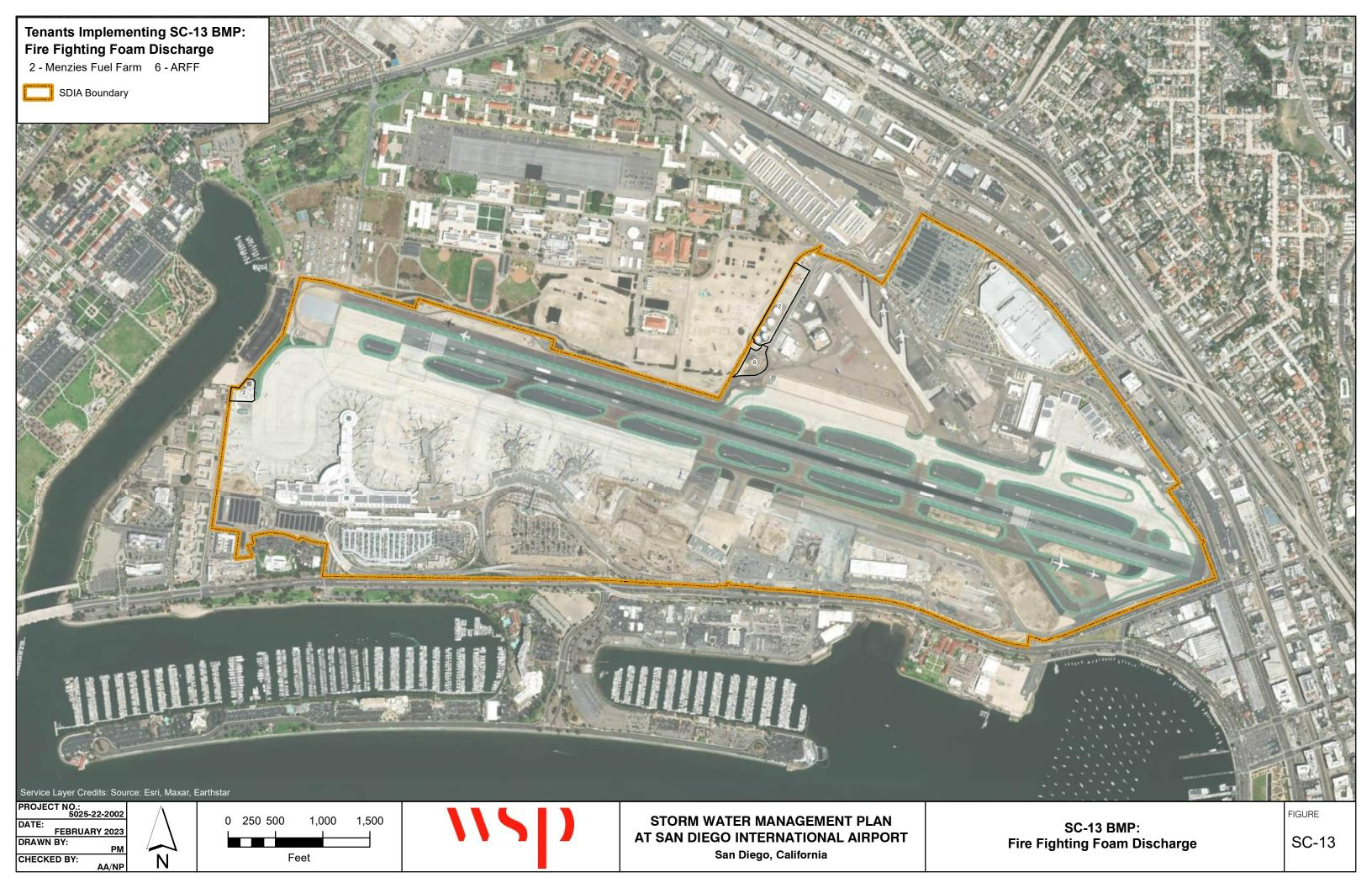


BMP SC12	OUTDOOR WASHDOWN/SWEEPING (APRON WASHING, RAMP SCRUBBING)		
PURPOSE: Prevent or reduce and sweeping of	ce the discharge of pollutants to storm water from outdoor washdown perations.	+ +	Apron Washing Ramp Scrubbing Outdoor Washdown Road Sweeping Ramp Sweeping
POLLUTION	PREVENTION:		
		POL	LLUTANTS of CONCERN:
	Implement the following pollution prevention practices and BMPs to prevent non-storm water discharges of pollutants from outdoor washdown and sweeping operations to the storm water collection system:	+ + + .	Oil and Grease Solvents/Cleaning Solutions Fuel
	Use biodegradable or non-toxic cleaning products for outdoor washdown activities.	+ + +	Aircraft Fire Fighting Foam Deicing/Anti-Icing Fluids Sediment
	Investigate newer sweeping technologies such as high-efficiency sweepers or the CASQA-recommended regenerative air and vacuum-assisted dry sweepers.	→	Floatables
	Investigate non-potable or alternative sources of water when performing outdoor washdowns. Reuse water as much as possible before disposing it.		
	Follow water conservation practices when performing washdowns.		
	DO NOT DISCHARGE WASH WATER TO A STORM DRAIN. Notify Airport Operations (619-400-2710) and the Airport Authority Planning & Environmental Affairs Department (619-400-2784) if any discharges associated with outdoor washdowns have occurred.		
OPERATIONS	S:		PLICABLE TENANTS/
0.1.575		DEP	PARTMENTS:
Sub-BMPs - 01	Inspect and maintain sweeping and scrubbing equipment regularly to ensure effectiveness at removing pollutants and to avoid leaks.	<u></u> ታ ታ	ACE Air Canada Alaska
- 02 🔲	Roads, ramp areas, apron areas, and, if feasible, runway/taxiway areas are swept on a regular basis.	+ +	Allegiant American Airlines
- 03 🗌	Perform sweeping during dry weather using dry sweeping techniques where feasible.	ナナナ	British Airways Conrac Delta
- 04 🗌	Operate sweepers at manufacturer-recommended optimal speeds.	+ + +	DHL FedEx
- 05 🗌	Properly dispose of debris and sediment from sweeping.	→	Flagship Frontier
- 06 🗌	Berm outdoor washdown areas to contain the wash water and to prevent run-on to adjacent areas.	+ + +	Hawaiian JAL JetBlue

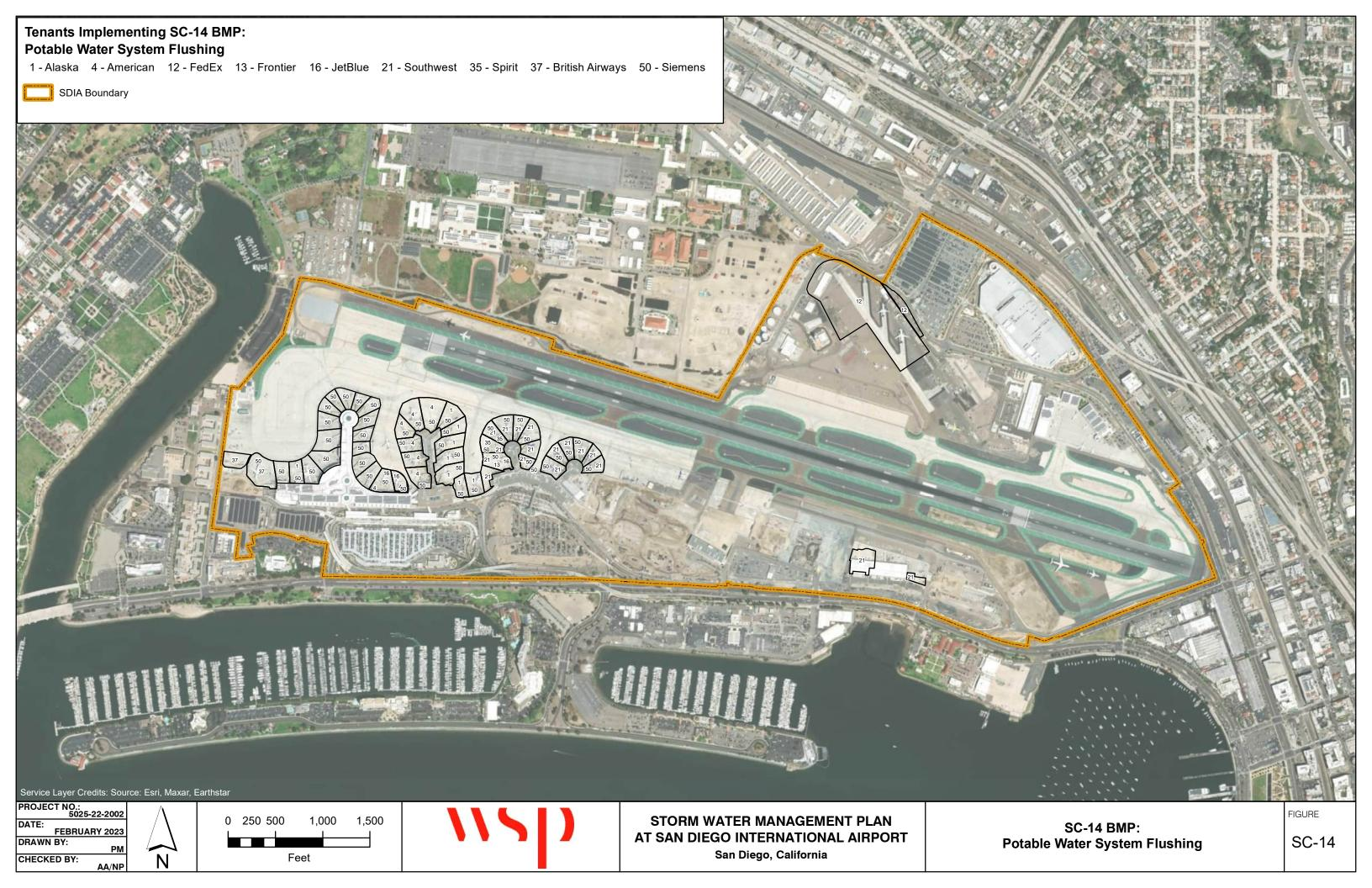
	Tippenam D Dest Hanagement I factices	
BMP SC12	OUTDOOR WASHDOWN/SWEEPING (APRON WAS	HING, RAMP SCRUBBING)
- 07	Minimize the amount of water used during outdoor washdown	→ Lufthansa
	activities.	→ Menzies
		→ Menzies Fuel Farm
- 08 🔲	Wash water is collected and filtered and reused, or discharged to the	→ SANCO
	sanitary sewer system through a permitted connection at designated	→ SDCRAA
	and approved discharge facilities (i.e., dewatering bin).	→ Siemens
		→ Southwest
- 09 🗌	Maintain records of the sweeping or scrubbing activities including	→ SP Plus
	the miles swept or scrubbed and the amount of waste collected.	→ Spirit
		→ Sun Country
- 10 🗌	Do not use a running hose to wash down sidewalks, or other hard	→ United
	surface areas. A water-efficient, filtering and recycling device must	+ UPS
	be used and all wash water must be prevented from entering the	→ WestJet
	storm drain system (curb gutters, streets, alleys, and inlets).	7 11056500
- 11 🗌	Use reclaimed or recycled/filtered water.	
- 12 🗌	Roads, ramp areas, and apron areas are scrubbed on an as-needed basis.	
	L TREATMENT BMPs: Refer to BMP TC01 for information on	
structural treatn		
	ENCIES/EQUIPMENT/TOOLS: Outdoor washdown/sweeping	
	y basis. Equipment/tools to implement BMPs include	
	ng power washers, ramp scrubbers, mechanical and regenerative air	
sweepers, boom and drums.	as, containment devices, spill kits, brooms, dumpsters, dewatering bins	
	D LOCATIONS FOR OUTDOOR WASHDOWN AND	
SWEEPING A		
	To implement BMPs for the prevention of non-storm water	
	discharges, perform outdoor washdown and sweeping activities in	
	the designated areas as shown on the attached map.	
	-	
		** ** ** ** ** ** ** ** ** ** ** ** **
Date:		Version: 2.0



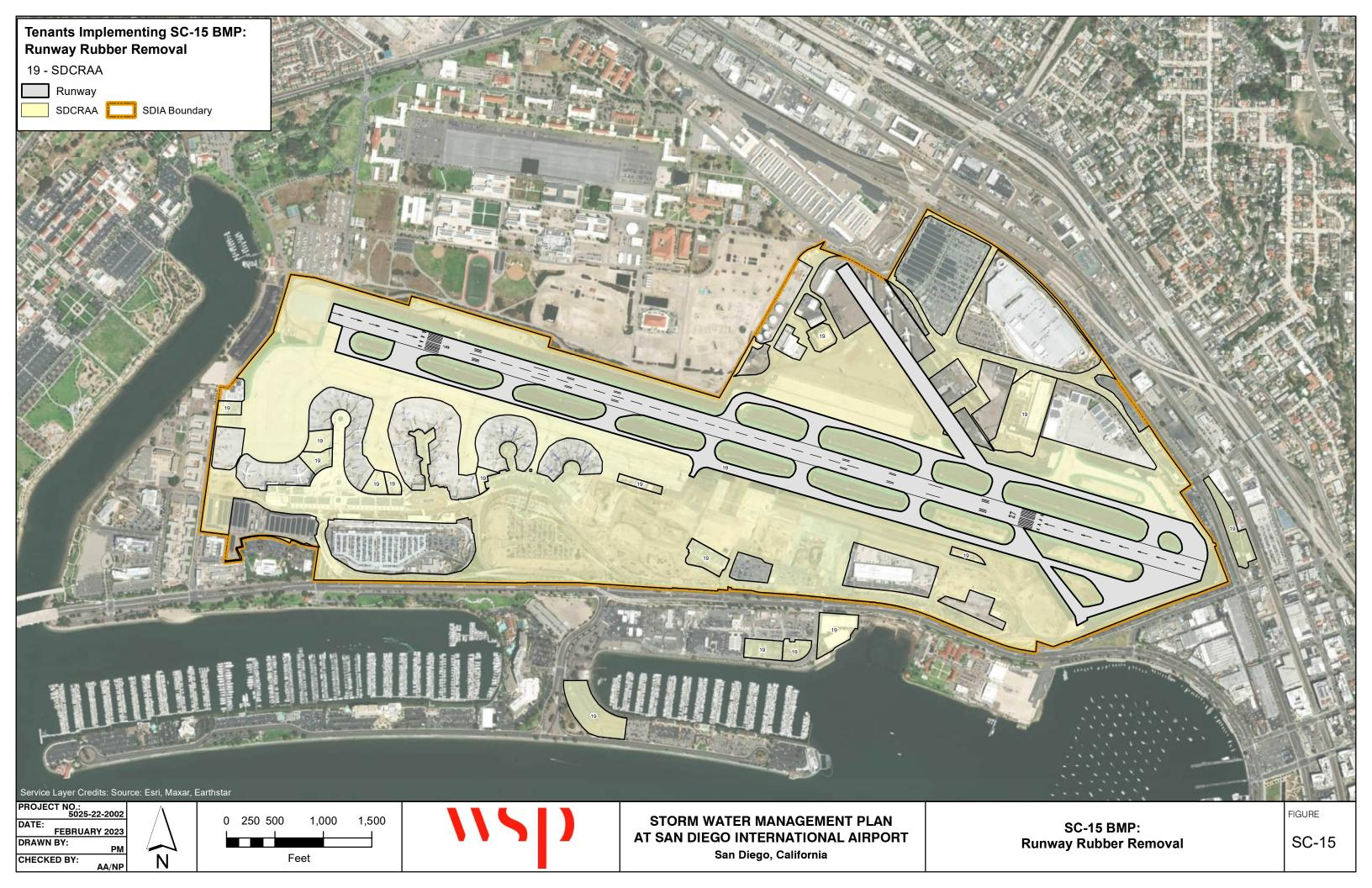
BMP SC13	FIRE FIGHTING FOAM DISCHARGE		
PURPOSE: To prevent the distesting of firefight	scharge of pollutants to storm water associated with flushing or ting foam.	TARGETED ACTIVITIES: → Fire Fighting Foam Testing	
POLLUTION PI	REVENTION:	POLLUTANTS of CONCERN:	
	Implement the following pollution prevention practices and BMPs to prevent discharges of pollutants from firefighting foam testing entering the storm water collection system:	→ Aircraft Fire Fighting Foam (AFFF)	
	Preform firefighting foam testing during dry weather and in designated areas only.		
	Before performing firefighting foam testing, block off all storm drain inlets within the designated testing area.		
	All discharges should be collected and disposed of properly.		
	DO NOT DISCHARGE AFFF OR WASTEWATER TO A CATCH BASIN OR STORM DRAIN. Notify Airport Operations (619-400-2710) and the Airport Authority Planning & Environmental Affairs Department (619-400-2784) if any discharges of AFFF have occurred.		
OPERATIONS:		APPLICABLE TENANTS/	
Sub-BMPs - 01	Do not perform firefighting foam testing directly in the path of storm drains.	DEPARTMENTS: → ARFF → Menzies Fuel Farm	
- 02 🗌	Inspect and test firefighting equipment on a regular basis.	vicinzies i uci i ami	
- 03 🗌	Perform firefighting foam testing ONLY in a designated area that captures or divers all foam waste to a structural treatment control, sanitary sewer, or dead end sump with pump.		
- 04 🗌	Service sump(s) and/or oil/water separators on a regular basis.		
- 05 🗌	Prevent all designated testing areas from contacting storm water run on and run-off or from reaching storm drains (e.g. by the use of berms and sandbags).		
STRUCTURAL structural treatme	TREATMENT BMPs: Refer to BMP TC01 for information on nt BMPs.		
BMP FREQUENCIES/EQUIPMENT/TOOLS: Firefighting operation frequencies and tools are described in Section 3.0.			
AUTHORIZED LOCATIONS FOR FIRE FIGHTING FOAM TESTING:			
	Use only the designated areas for firefighting foam testing as shown in the attached map.		
Date:		Version: 2.0	



BMP SC14	POTABLE WATER SYSTEM FLUSHING	
	scharge of pollutants to storm water drains associated with flushing rcraft potable water systems.	TARGETED ACTIVITIES: → Aircraft potable water system cleaning and flushing → Water truck cleaning and flushing
POLLUTION PI		POLLUTANTS of CONCERN:
	Implement the following pollution prevention practices and BMPs to prevent discharges from potable water system flushing:	→ Chlorine Bleach→ Purine
	Perform flushing activities within designated areas that divert the flushed water away from the storm drain system whenever possible.	7 Purme
	DO NOT DISCHARGE WASTE WATER OR CLEANING AGENTS TO A CATCH BASIN OR STORM DRAIN. Notify Airport Operations (619-400-2710) and the Airport Authority Planning & Environmental Affairs Department (619-400-2784) if any discharges associated with flushing and cleaning of aircraft potable water systems have occurred.	
OPERATIONS:		APPLICABLE TENANTS/
Sub-BMPs - 01 □ - 02 □	The aircraft potable water system and water truck flushing/cleaning areas should not be located directly in the path of storm drains. Perform potable water system flushing only in designated flushing/cleaning areas that capture or divert all wastewater away from storm drains, or to a structural treatment control, sanitary sewer, or dead-end sump with pump. Prevent flushing/cleaning areas from contacting storm water runon and run-off.	DEPARTMENTS: → Alaska → American Airlines → British Airways → FedEx → Frontier → JetBlue → Siemens → Southwest → Spirit
STRUCTURAL TREATMENT BMPs: Refer to BMP TC01 for information on structural treatment BMPs.		
BMP FREQUENCIES/EQUIPMENT/TOOLS: Potable water system flushing frequencies and tools are described in Section 3.0.		
AUTHORIZED LOCATIONS FOR POTABLE WATER SYSTEM FLUSHING/CLEANING:		
	Use only the designated areas for aircraft potable water system flushing/cleaning as shown in the attached map.	
Date:		Version: 2.0

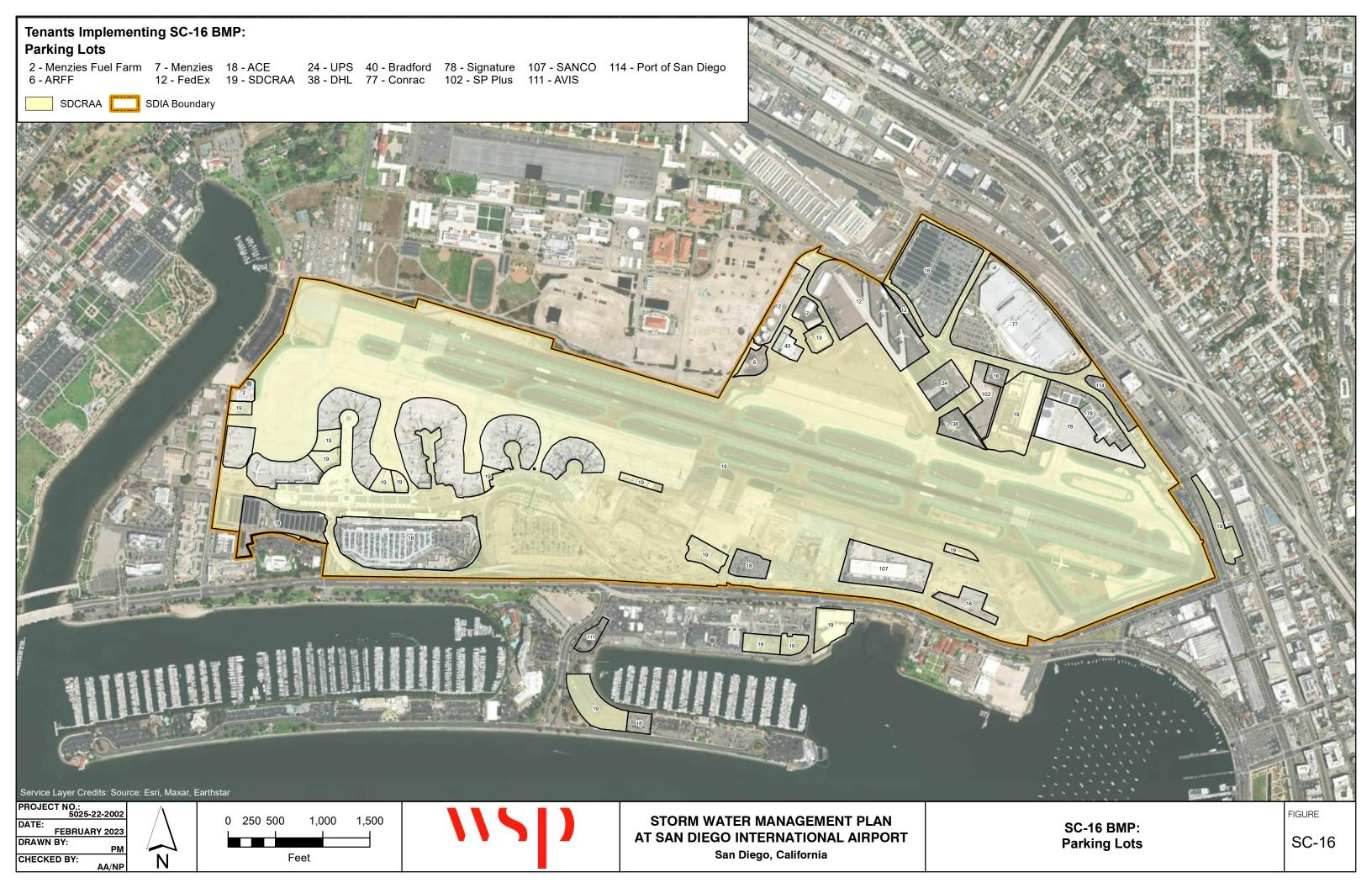


BMP SC15	RUNWAY RUBBER REMOVAL		
PURPOSE: Eliminate discharges to the storm drain of particulate rubber and other pollutants generated by runway rubber removal activities.		TAR	RGETED ACTIVITIES: Runway Rubber Removal
POLLUTION	Implement the following pollution prevention practices and BMPs to prevent non-storm water discharges of particulate rubber and other pollutants generated by runway rubber removal activities to the storm water collection system: Use biodegradable or non-toxic cleaning products for runway rubber removal activities.	→	LUTANTS of CONCERN: Rubber particles Dirt particles Metals
OPERATIONS	S:		LICABLE TENANTS/ PARTMENTS:
Sub-BMPs - 01	Minimize the amount of water used during runway rubber removal activities.	→	SDCRAA
- 02 🗌	Prevent waste water produced from runway rubber removal activities from entering the storm drainage system by immediately collecting and properly disposing of it.		
- 03 🗌	Use manual or mechanical cleaning methods such as mechanical street sweepers to remove rubber particulates from the runway and adjacent paved areas following runway rubber removal activities.		
- 04 🗌	Inspect storm drain inlets, catch basins, and runway drainage areas following runway rubber removal activities for any resulting debris, and remove and properly dispose of debris.		
- 05 🗌	Use reclaimed water, where possible.		
STRUCTURAL TREATMENT BMPs: Refer to BMP TC01 for information on structural treatment BMPs.			
BMP FREQUENCIES/EQUIPMENT/TOOLS: Runway rubber removal frequencies and tools are described in Section 7.0.			
AUTHORIZED LOCATIONS FOR RUNWAY RUBBER REMOVAL ACTIVITIES:			
Date:	Perform all runway rubber removal activities in the designated areas as shown in the attached map.	Vara	ion: 1.0
Date.	,	vers	1011. 1.U



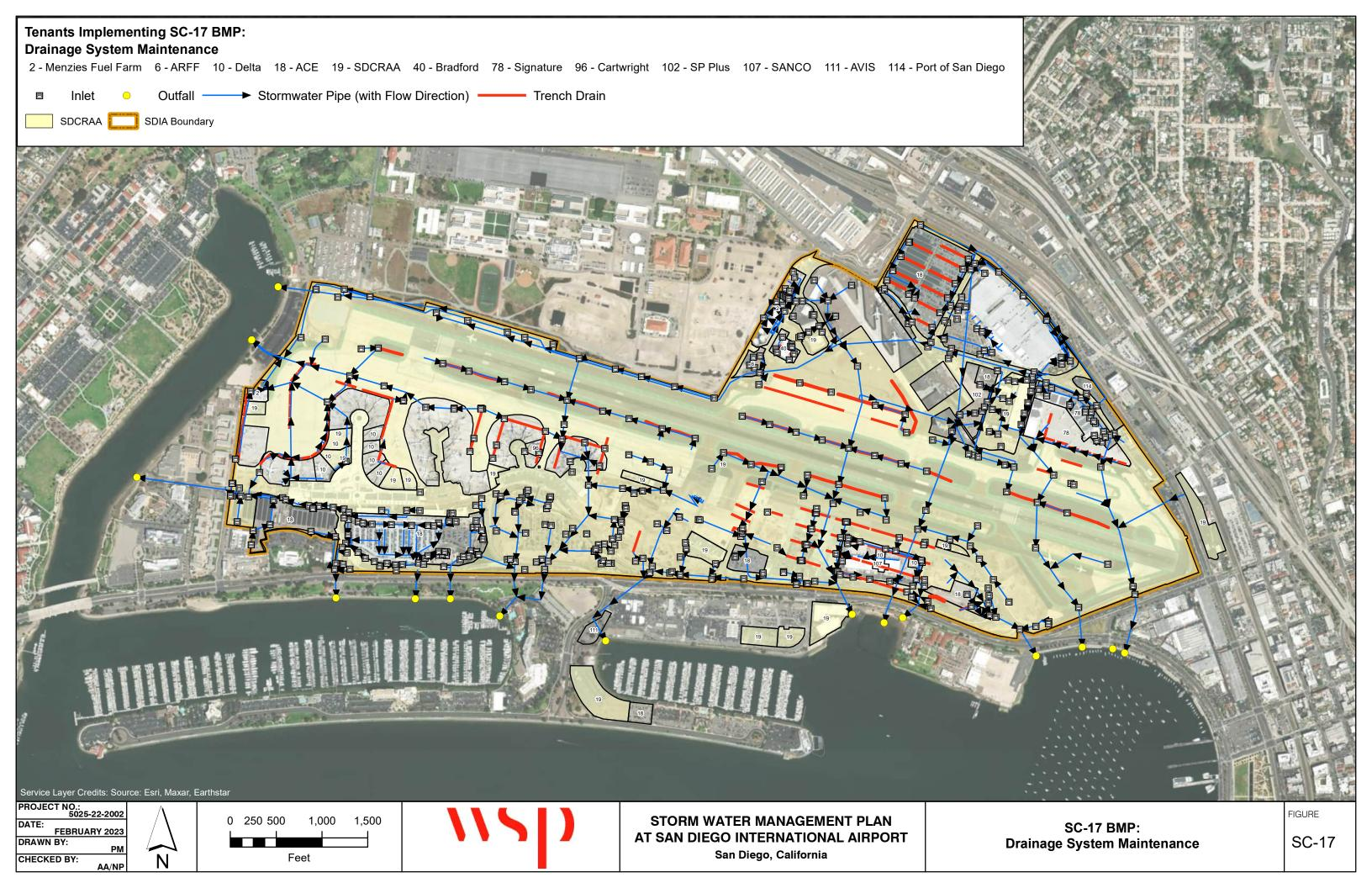
BMP SC16	PARKING LOTS	
PURPOSE: Prevent and redu	ace the discharge of pollutants from parking areas.	TARGETED ACTIVITIES: → Vehicle parking → Surface cleaning and maintenance → Litter control
POLLUTION F	PREVENTION:	
	Implement the following pollution prevention practices and BMPs to prevent non-storm water discharges from parking areas to the storm water collection system:	POLLUTANTS of CONCERN: → Trash → Suspended solids → Hydrocarbons
	Install treatment control BMPs, where practicable, in parking lot areas to treat parking lot runoff.	→ Oil and grease → Heavy Metals
	Design parking lot areas to include semi-permeable hardscape and Low Impact Development practices.	→ Bacteria → Sediment → Pesticides
	Inspect and maintain sweeping equipment regularly to ensure effectiveness at removing pollutants and to avoid leaks.	
	Sweep parking lots regularly and before onset of wet season.	
	Prohibit over-irrigation of landscaped areas	
OPERATIONS	:	APPLICABLE TENANTS/ DEPARTMENTS:
Sub-BMPs - 01	Post "No Littering" signs around parking lots and regularly empty trash receptacles. Trash receptacles must be covered.	 → ACE → ARFF → Avis
- 02 🔲	Sweep all parking lot areas on a regular basis to remove accumulated debris and sediment.	→ Bradford → Conrac
- 03 🗌	Operate sweepers at manufacturer-recommended optimal speeds.	 → DHL → FedEx → Menzies
- 04	Perform sweeping in parking lot areas when the number of parked vehicles is lowest to maximize areas swept.	→ Menzies Fuel Farm → Port of San Diego
- 05 🗌	Maintain records of the sweeping activities including the miles swept and the amount of waste collected.	→ SANCO→ SDCRAA→ Signature
- 06 🗌	Clean oily spots from parking lot surfaces with absorbent materials.	→ SP Plus → UPS
- 07 🗌	Perform all repairs to parking lot surfaces during periods of dry weather.	, 615
- 08	Cover and seal nearby storm drain inlets, catch basins, and manholes during parking lot repairs.	
- 09 🗌	Use drip pans and absorbent materials to catch and collect drips and leaks from paving equipment that are not in use.	

BMP SC16	PARKING LOTS	
- 10	Hot bituminous materials used for parking lot repairs are to be preheated and transferred or loaded away from storm drain inlets.	
- 11 🗌	Properly dispose of used absorbent materials, debris, and collected drips.	
- 12 🗌	Avoid draining rooftop downspout drains onto paved parking lot surfaces.	
- 13 🗌	Sweep, vacuum, or use other dry methods to remove waste materials generated from repairs.	
- 14 🗌	Temporarily store waste materials and debris generated from parking lot repairs in containers or in stockpiles with cover and berm around them and away from storm drain inlets.	
	SEE ALSO BMP SC21	
structural treatm	TREATMENT BMPs: Refer to BMP TC01 for information on ent BMPs.	
BMP FREQUENCIES/EQUIPMENT/TOOLS: Sweeping of parking lots occurs		
five days a week or as described in Section 6.0. Equipment/tools to implement BMPs include mechanical and regenerative air sweepers, drip pans, spill kits, brooms, and		
drums.	car and regenerative air sweepers, unp pans, spir kits, brooms, and	
AUTHORIZED LOCATIONS TO IMPLEMENT BMPs FOR PARKING LOTS:		
	To reduce pollutants in parking lot storm water discharges,	
	implement BMPs in areas as shown in the attached map.	
Date:	1	Version: 2.0



BMP SC17	STORM DRAIN MAINTENANCE			
structures on a r concentrations of conveyance sys	basins, storm water inlets, and other storm water conveyance regular basis to remove pollutants, reduce high pollutant during the first flush of storms, prevent clogging of the downstream tem, restore catch basins' sediment trapping capacity, and ensure the s properly hydraulically to avoid flooding.	TARGETED ACTIVITIES: → Storm water conveyance system		
POLLUTION	PREVENTION:	POLLUTANTS of CONCERN:		
	Implement the following pollution prevention practices and BMPs to remove pollutants, sediment, and debris from the storm water collection system: Look for evidence of illegal dumping, illegal discharges or illicit connections during routine inspection, cleaning, and maintenance of the storm drainage system and drainage structures.	 → Trash → Suspended solids → Hydrocarbons → Oil and grease → Heavy Metals → Bacteria → Organics 		
OPERATIONS	S:	APPLICABLE TENANTS/		
Sub-BMPs - 01	Stencil storm drains with "No Dumping" messages. Conduct routine self-inspections of the storm drainage system. The Authority should inspect the entire MS4 at least annually, between the dates of May 1 and September 30. Use appropriate measures to prevent discharges during MS4 cleaning and maintenance. Clean and maintain storm drain inlets, catch basins, pipes, and other conveyance structures before the wet season and as needed. Clear open channels of accumulated litter in a timely manner. Properly dispose of all accumulated sediments, contaminants, debris and wastewater from cleaning and maintenance activities. Maintain records for all inspections, cleaning, and maintenance, including the quantity of waste removed.	DEPARTMENTS: → ACE → ARFF → Avis → Bradford → Cartwright → Delta → Menzies Fuel Farm → Port of San Diego → SANCO → SDCRAA → Signature → SP Plus		
STRUCTURA structural treatm	L TREATMENT BMPs: Refer to BMP TC01 for information on nent BMPs.			
frequencies are	ENCIES/EQUIPMENT/TOOLS: Storm drain maintenance described in Section 6.0. Equipment/tools to implement BMPs include ment, measuring devices, flashlights, vactor trucks, spill kits, brooms,			

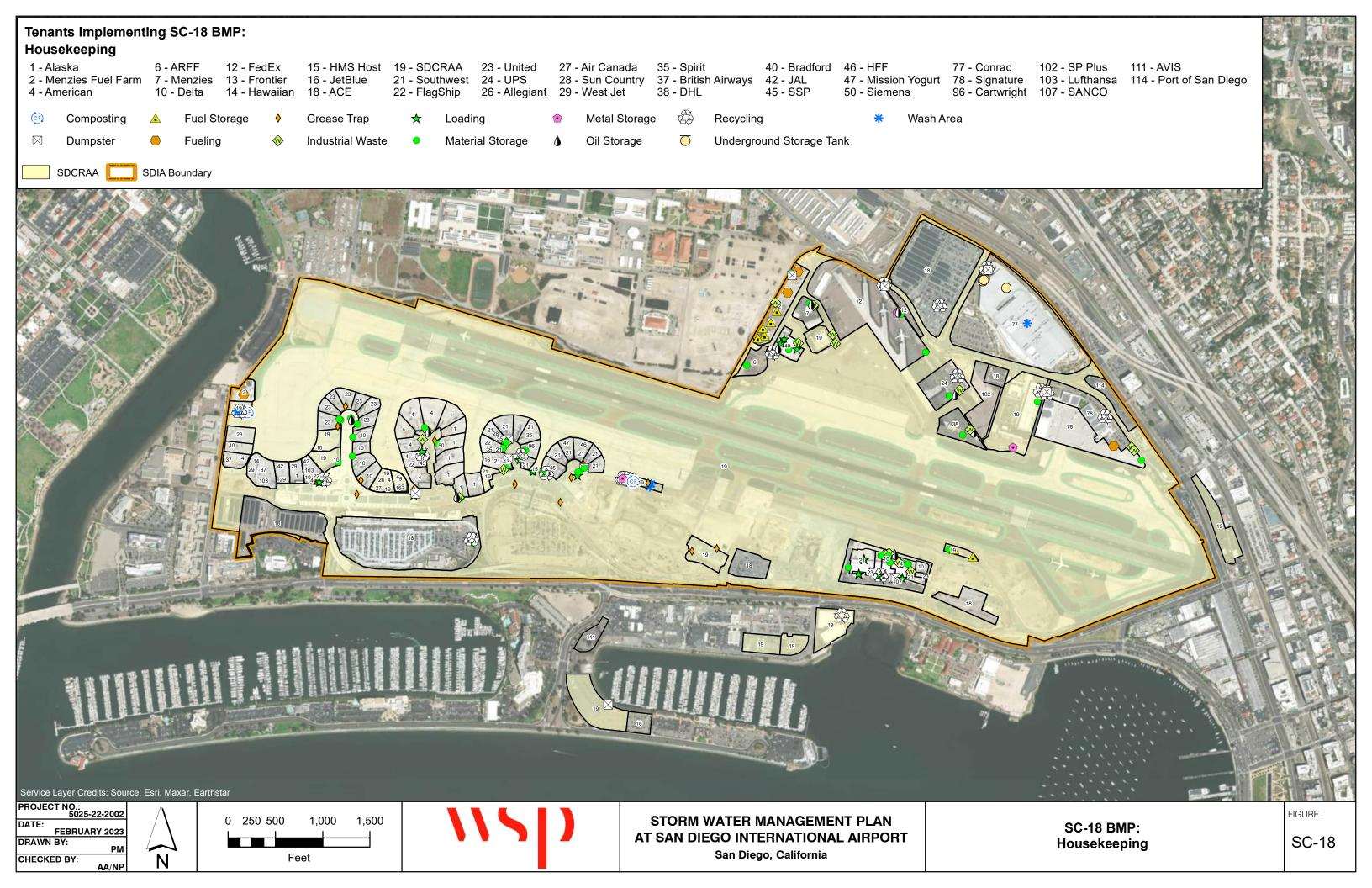
BMP SC17	STORM DRAIN MAINTENANCE		
AUTHORIZE	D LOCATIONS FOR STORM DRAIN MAINTENANCE:		
	To implement BMPs for the removal of pollutants, sediment, and debris from the storm drain system, maintenance of the storm drain system will be performed at the designated areas as shown on the attached map.		
Date:		Version: 2.0	



BMP SC18	HOUSEKEEPING			
	housekeeping measures to eliminate non-storm water discharges and trial for pollutants to enter the storm water collection system.	TARGETED ACTIVITIES: → Aircraft Deicing/Anti-Icing → Aircraft Lavatory Service → All Fueling → All Maintenance → All Storage → All Washing → Cargo Handling → Equipment Cleaning → Fire Fighting Equipment Testing → Floor Washdowns → Garbage Collection → Painting/Stripping → Potable Water System Flushing		
POLLUTION I	PREVENTION:	→ Runway Rubber Removal		
	Implement the following pollution prevention practices and BMPs to eliminate non-storm water discharges and reduce the potential for pollutants to enter the storm water collection system: Clean operation areas and facilities using dry methods. Maintain adequate supplies of spill response equipment and	POLLUTANTS of CONCERN: → Aircraft Fire Fighting Foam → Battery Acid → Cleaning Solution → Deicing/Anti-Icing Fluid → Dirt particles → Dumpster Wastes		
	absorbent materials in accessible locations where significant materials are stored and used. Apply integrated pest management mechanical and cultural controls to control for pests and reduce the need of pesticides. Cultural controls target pest attractants using sanitation practices, education, and communication. Mechanical controls create physical barriers as a means of prevention. Create partnerships with other organizations for better implementation of an integrated pest management program.	 → Floatables → Fuel → Heavy Metals → Hydrocarbons → Landscape Waste → Lavatory Chemicals → Lavatory Chemical Waste → Lavatory Truck Wash Water → Lavatory Waste 		
	NEVER HOSE DOWN PAVED AREAS TO THE STORM DRAINS.	 → Metals → Oil and Grease → Paint → Pesticides/Herbicides/ Fertilizers → Potable Water System Chemicals → Rubber Particles → Sediment → Solvents → Suspended solids → Trash → Vehicle Fluids 		

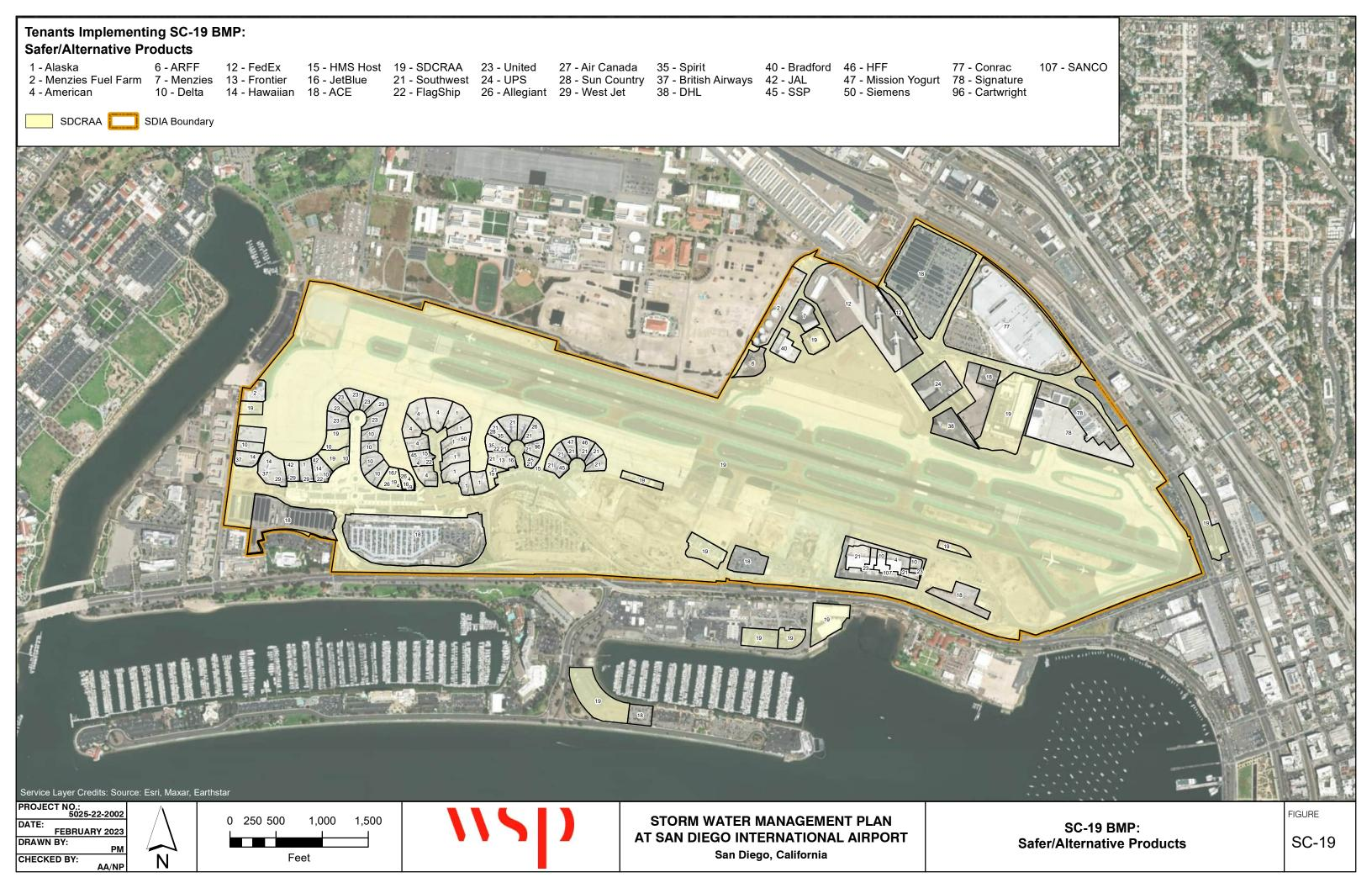
BMP SC18	HOUSEKEEPING		
OPERATIONS	S:	APPLICABLE TENANTS/ DEPARTMENTS:	
Sub-BMPs - 01	Perform and document on a regular basis self-inspections and evaluations of the implemented BMPs.	→ ACE → Air Canada	
- 02 🗌	Keep all facility and operation areas clean and orderly.	→ Alaska → Allegiant	
- 03 🗌	Place trash receptacles that have covers in appropriate locations.	→ American Airlines → ARFF	
- 04	Sweep all facility and operation areas at least once per week to prevent the accumulation of sediments, debris, and contaminants.	→ Avis→ Bradford→ British Airways	
- 05 🗌	Properly dispose of all debris and sediment from sweeping.	→ Cartwright → Conrac	
- 06 🗌	Store significant materials in the appropriate containers that are properly sealed and labeled.	→ Delta → DHL → FedEx	
- 07 🗌	Store significant materials within secondary containment.	→ Flagship → Frontier	
- 08	Store significant materials in a restricted access area.	→ Hawaiian → HFF	
- 09 T	Material Safety Data Sheets (MSDSs) are readily available for all significant materials. L TREATMENT BMPs: Refer to BMP TC01 for information on	 → HFF → HMS Host → JAL → JetBlue → Lufthansa → Menzies → Menzies Fuel Farm → Mission Yogurt → Port of San Diego → SANCO → SDCRAA → Siemens → Signature → Southwest → SP Plus → Spirit → SSP → Sun Country → UPS → WestJet 	
BMP FREQUI daily basis. Equ pallets, outdoor lockers, bermed wooden pallets,			

BMP SC18	HOUSEKEEPING	
	Prevent non-storm water discharges and contact of pollutants with storm water discharges by implementing good housekeeping BMPs in the designated areas as shown in the attached map.	
Date:		Version: 2.0

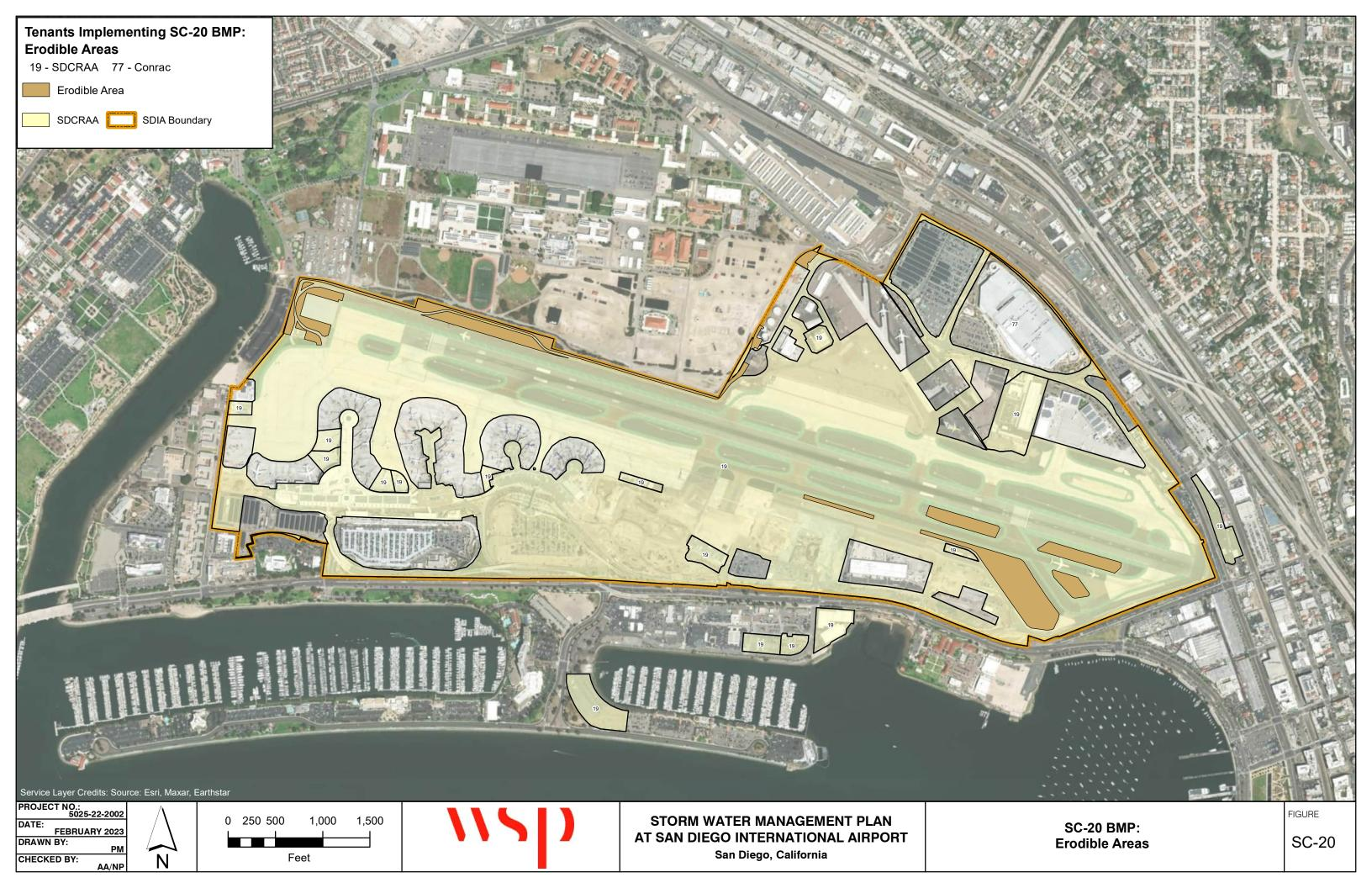


BMP SC19	SAFER/ALTERNATIVE PRODUCTS			
PURPOSE: Reduce the use storm water run	of harmful, toxic, and non-biodegradable products that could pollute noff.	TARGETED ACTIVITIES: Aircraft Deicing/Anti-Icing Aircraft Lavatory Service All Fueling All Maintenance All Storage All Washing Cargo Handling Fire Fighting Equip. Testing Floor Washdowns Garbage Collection Outdoor Washdown Painting/Stripping Potable Water System Flush Runway Rubber Removal		
POLLUTION	PREVENTION:	POLLUTANTS of CONCERN:		
	Implement the following pollution prevention practices and BMPs to prevent toxic, non-biodegradable materials from entering the storm water collection system: Develop an Environmentally Preferable Purchasing Program to (1) minimize the purchase of products containing hazardous ingredients, (2) maximize the purchase of alternative products that pose less risk to employees and to the environment, and (3) maximize the purchase of products containing recycled materials.	→ Aircraft Fire Fighting Foam → Battery Acid → Cleaning Solution → Deicing/Anti-Icing Fluid → Fuel → Heavy Metals → Hydrocarbons → Lavatory Chemicals → Metals → Oil and Grease → Paint → Pesticides/Herbicides/ Fertilizers → Potable Water System Chemicals → Solvents → Vehicle Fluids		
OPERATION	S:	APPLICABLE TENANTS/		
- 02	Whenever possible, use alternative products that are "Regionally Accepted" and are identified as being non-toxic, less toxic, or biodegradable. Whenever possible, maximize the purchase and use of products containing recycled materials.	DEPARTMENTS: → ACE → Air Canada → Alaska → Allegiant → American Airlines		
		 → ARFF → Bradford → British Airways → Cartwright → Conrac 		

Appendix B – Best Management Practices			
	 → Delta → DHL → FedEx → Flagship → Frontier → Hawaiian → HFF → HMS Host → JAL → JetBlue → Menzies → Menzies Fuel Farm → Mission Yogurt → SANCO → SDCRAA → Siemens → Signature → Southwest → Spirit → SSP → Sun Country → UPS → WestJet 		
STRUCTURAL TREATMENT BMPs: Refer to BMP TC01 for information o structural treatment BMPs. BMP FREQUENCIES/EQUIPMENT/TOOLS: Safer/alternative products are whenever possible and according to the Authority's and tenant's policies. AUTHORIZED LOCATIONS TO USE SAFER/ALTERNATIVE PRODUCTIONS TO USE SAFER/ALTERN	cused CTS:		
Date:	Version: 2.0		

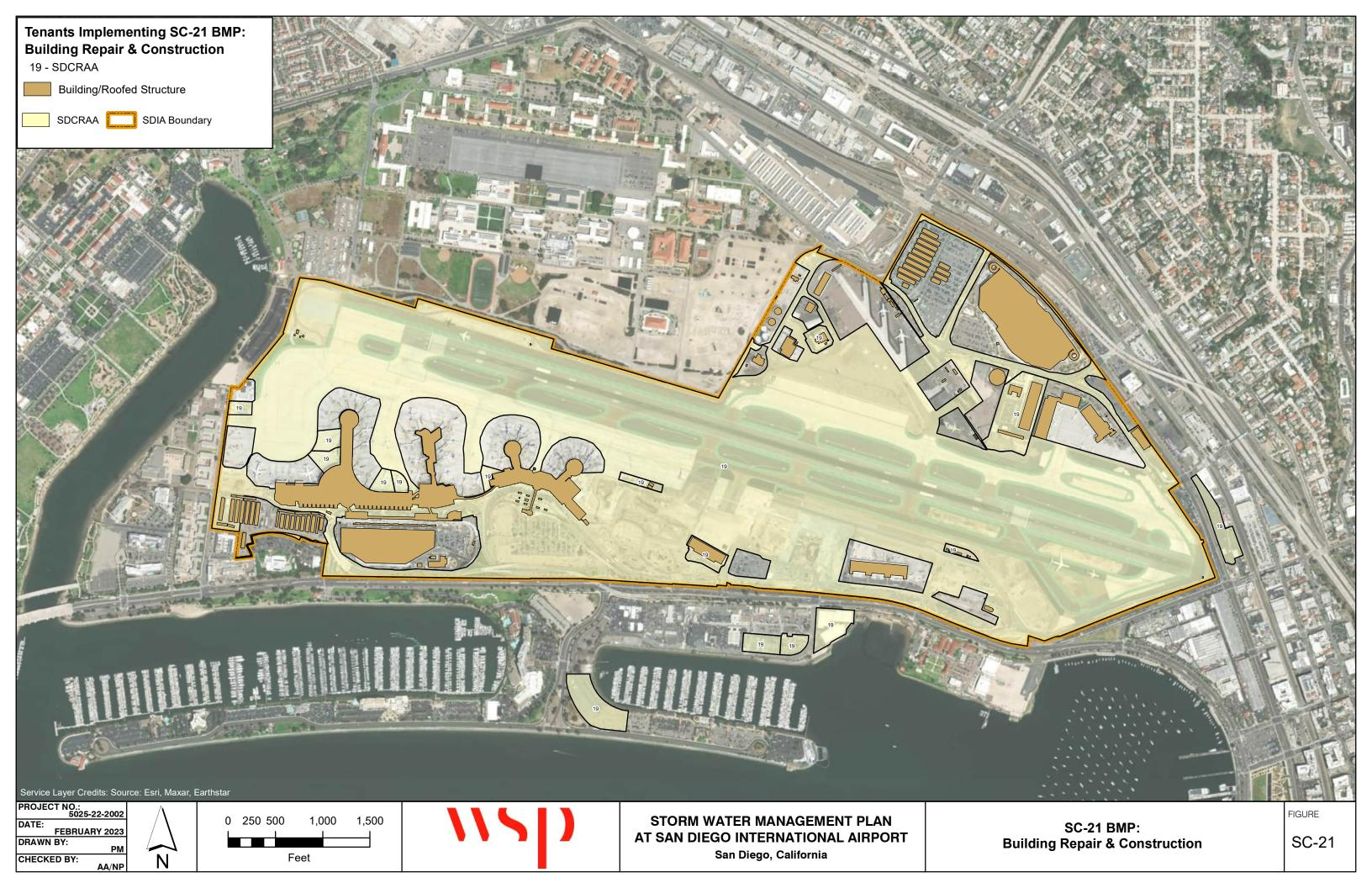


BMP SC20	ERODIBLE AREAS	
implementation discharges. This is occurring as a	ce the discharge of pollutants to storm water from erodible areas by of erosion control BMPs to stabilize soils and reduce pollutant is does not apply to natural, undeveloped areas, except where erosion a direct result of onsite human activity, such as paving, land vegetation removal.	TARGETED ACTIVITIES: → Erodible Areas → Grounds Maintenance → Construction Activities
POLLUTION	PREVENTION:	
	Implement the following pollution prevention practices and BMPs to prevent discharges of pollutants from building and grounds maintenance to the storm water collection system:	POLLUTANTS of CONCERN: → Sediment
	Minimize site operations on erodible areas.	
OPERATIONS	S:	APPLICABLE TENANTS/
Sub-BMPs - 01 □ - 02 □	Implement erosion control BMPs to stabilize soils.	DEPARTMENTS: → Conrac → SDCRAA
- 02 🗀	Implement wind erosion control BMPs to control dust. Maintain effective perimeter controls.	/ SDCMM
- 04 🔲	Stabilize loose soils and slopes prior to a forecasted storm event.	
- 05 🔲	Prevent material tracking offsite.	
- 06 🗌	Divert all storm water away from erodible materials.	
STRUCTURA	L TREATMENT BMPs: Refer to BMP TC01 for information on	
structural treatn		
BMP FREQUENCIES/EQUIPMENT/TOOLS: Erosion and sediment controls, and diversionary measures are used as needed. Equipment/tools to implement BMPs include various erosion and sediment controls, as applicable for the area, such as fiber rolls.		
AUTHORIZE	D BUILDING AND GROUNDS MAINTENANCE LOCATIONS:	
	To implement BMPs for the prevention of discharges or pollutants from grounds maintenance, erodible areas, and construction activities, perform maintenance activities within the designated areas as shown in the attached map.	West's and O
Date:		Version: 1.0



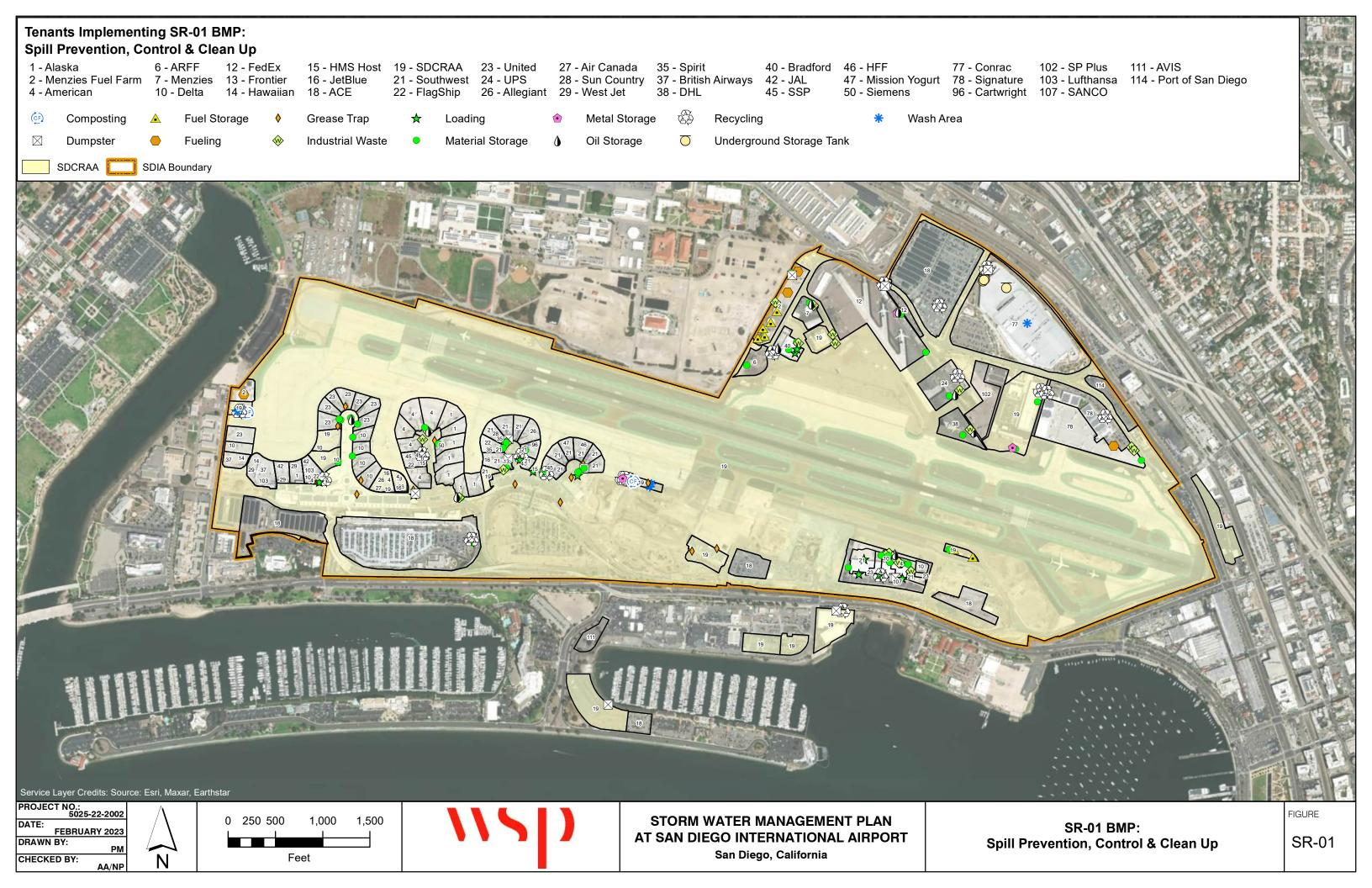
BMP SC21	BUILDING REPAIR AND CONSTRUCTION			
such as minor a facilities by using	ce the discharge of pollutants to storm water from site modifications and normal building repair and remodeling to construction of new a soil erosion controls, enclosing or covering building materials sing good housekeeping practices, using safer alternative products, ployees.	TARGETED ACTIVITIES: → Building Remodeling/Repair → Construction Activities		
POLLUTION	PREVENTION:			
	Implement the following pollution prevention practices and BMPs to eliminate non-storm water discharges and reduce the potential for pollutants to enter the storm water collection system:	POLLUTANTS of CONCERN: → Asphalt → Basic Materials		
	Implementation of erosion control BMPs for temporary stabilization of inactive areas.	→ Concrete→ Construction Materials		
	Implementation of sediment control BMPs for perimeter control, run-on/runoff control, and inlet protection.	→ Construction Debris→ Floatables→ Fuel		
	Implementation of tracking control BMPs to prevent offsite tracking.	→ Metals → Oil and Grease		
	Implementation of wind erosion control BMPs to control dust that can contribute to air pollution.	→ Paint→ Sediment→ Sealants		
	Implementation of materials and waste management BMPs to properly manage materials and waste on site.	→ Septic Wastes→ Solvents→ Suspended solids		
	Implementation of non-stormwater BMPs to prevent discharge of pollutants and properly manage wastewater or wash water generated from the construction activities such as equipment or vehicle maintenance and fueling; saw cutting and grinding from pavement removal; pavement paving and sealing; concrete curing etc.	 → Synthetic Organics → Trash → Vehicle Fluids 		
	Use recycled or non-potable water for construction purposes when available.			
OPERATIONS	<u>S:</u>	APPLICABLE TENANTS/		
Sub-BMPs - 01 ☐	Avoid outdoor repairs and construction during rain events or during any period for which the National Weather Service is forecasting a 50% chance of precipitation.	DEPARTMENTS: → SDCRAA → Any tenant conducting targeted activities		
- 02 🔲	Stabilize inactive areas (where there will be no construction for 14 days) or finished slopes or erodible areas with erosion control.	activities		
- 03 🗌	Implement wind erosion control BMPs to control dust, and limit traffic to stabilized roadways within the site, where possible.			
- 04 🔲	Maintain effective perimeter and run-on controls.			
- 05 🔲	Maintain effective inlet protection.			

	<u> </u>	
- 06 🗌	Install a stabilized construction entrance to prevent offsite tracking.	
- 07 🗌	Sweep streets of any loose dirt or materials.	
- 08 🗌	Cover and contain all chemicals, liquids, erodible landscape materials, and fertilizers when not in use.	
- 09 🗌	Discontinue use of erodible landscape material within 2 days prior to forecasted rain event or when it's raining.	
- 10 🗌	Cover and berm material and waste stockpiles when inactive and before the onset of a rain event. Use plastic under-sheets when appropriate.	
- 11 🗌	Cover waste containers at the end of each work day and prior to a rain event, and have waste recycled or collected and properly disposed of frequently.	
- 12 🗌	Perform concrete washout in designated areas away from inlets and drainage courses, and in appropriately sized and designed pits or containers. Empty regularly.	
- 13 🗌	Temporary sanitary facilities must have secondary containment and be located away from storm drains and traffic circulation.	
- 14 🗌	Minimize water usage and use reclaimed water where possible.	
- 15 🗌	Contain any particulate generating activities.	
- 16 🗌	Designate areas for fueling equipment and vehicles away from inlets and drainage courses or perform offsite.	
	SEE ALSO BMP SC20 AND INDIVIDUAL CONSTRUCTION SWPPPs OR WPCPs	
	L TREATMENT BMPs: Refer to BMP TC01 for information on	
structural treatr		
	ENCIES/EQUIPMENT/TOOLS: Building repair and construction as needed and as outlined in the SWPPPs or WPCPs. Equipment/tools	
to implement B	MPs include fiber rolls, gravel bags, straw waddles, silt fences, mulch,	
	h, water trucks, rumble plates, sweepers, brooms, spill kits, drums,	
	ainment devices, tarps, cover, covered dumpsters etc.	
AUTHORIZE	D LOCATIONS TO IMPLEMENT HOUSEKEEPING BMPs:	
	Prevent non-storm water discharges and contact of pollutants with	
	storm water discharges by implementing remodeling/repair, and construction BMPs in the designated areas as shown in the attached	
	map.	
Date:		Version: 1.0



BMP SR01	SPILL PREVENTION, CONTROL, AND CLEAN-UP			
	ce the discharge of pollutants to storm water resulting from spills, oper cleanup of significant and other materials.	TARGETED ACTIVITIES: → Aircraft Deicing/Anti-Icing → Aircraft Lavatory Service → All Fueling → All Maintenance → All Storage → All Washing → Cargo Handling → Equipment Cleaning → Fire Fighting Equip. Testing → Floor Washdowns → Garbage Collection → Outdoor Washdown → Painting/Stripping → Runway Rubber Removal		
POLLUTION	PREVENTION:	POLLUTANTS of CONCERN:		
	Implement the following pollution prevention practices and BMPs to prevent spills and leaks of significant and other materials to the storm water collection system: Provide formal training in execution of the Spill Plan(s) to key personnel, with additional training for first responder level personnel. All employees should have basic knowledge of spill control procedures and potential dangers of spills on human health and the environment. Incorporate spill control procedures in regular safety meetings to reinforce practices. Maintain an inventory of appropriate cleanup materials and equipment on-site and strategically deploy cleanup materials and equipment based on the type and quantities of chemicals present.	→ Aircraft Fire Fighting Foam → Battery Acid → Cleaning Solution → Deicing/Anti-Icing Fluid → Fuel → Heavy Metals → Hydrocarbons → Lavatory Chemicals → Metals → Oil and Grease → Paint → Pesticides/Herbicides/ Fertilizers → Potable Water System Chemicals → Solvents → Vehicle Fluids		
OPERATION	S:	APPLICABLE TENANTS/		
- 03	Develop, implement, and keep current Spill Plan, and develop facility spill prevention and response procedures. Post a summary of the Spill Plan and spill response procedures, at key locations, identifying the spill cleanup coordinators, location of cleanup equipment, and phone numbers of regulatory agencies to be contacted in the event of a spill. Train relevant employees and contractors in the implementation of the Spill Plan, if applicable, or spill control procedures.	DEPARTMENTS: → ACE → Air Canada → Alaska → Allegiant → American Airlines → ARFF → Avis → Bradford		
- 04 🗌	Use leak and spill prevention devices.	→ British Airways→ Cartwright→ Conrac		

		→	Delta
- 05 🗌	Place adequate spill kits in appropriate locations.	+	DHL
		+	FedEx
- 06 🗌	Notify Airport Operations (619-400-2710), the Airport Authority	+	Flagship
	Planning & Environmental Affairs Department (619-400-2784), and	+	Frontier
	any agencies or companies identified in the Spill Plan or facility spill	+	Hawaiian
	prevention and response procedures in the event of a spill.	+	HFF
07.	To the control of the	+	HMS Host
- 07	In the event of a spill or release, immediately follow procedures	+	JAL
	identified in the Spill Plan or facility spill prevention and response	+	JetBlue
	procedures.	+	Lufthansa
- 08	Use only dry-cleaning methods.	+	Menzies
- 00	ose omy dry-creaming methods.	+	Menzies Fuel Farm
- 09 🗌	Properly dispose of all used spill control and clean-up materials.	+	Mission Yogurt
	Transfer of the state of the st	+	Port of San Diego
- 10	Waste water from washing activities is captured by vacuum and	+	SANCO
	properly disposed of, or is diverted to a structural treatment control,	+	SDCRAA
	sanitary sewer, or dead end sump with pump.	+	Siemens
		+	Signature
		+	Southwest
		+	SP Plus
		+	Spirit
		+	SSP
		+	Sun Country
		+	United
		+	UPS
		+	WestJet
	L TREATMENT BMPs: Refer to BMP TC01 for information on		
structural treati		1	
	ENCIES/EQUIPMENT/TOOLS: Spill prevention and control occurs		
	s. Clean up is as needed. Equipment/tools to implement BMPs include		
	tdoor sheds, overpack containers, tarps, flammable materials storage		
	d or containment areas, fiber rolls, shop vacuums, spill kits, brooms,		
and drums.	DIOCATIONS TO IMBI EMENT SDILL DDEVENTION	1	
	D LOCATIONS TO IMPLEMENT SPILL PREVENTION, ND CLEANUP BMPs:		
	Implement BMPs for the prevention of non-storm water discharges	1	
	from spills, leaks or improper cleanups at the designated areas as		
	shown in the attached map.		
	_		
Date:		Ver	sion: 2.0



BMP TC01	TREATMENT CONTROLS	
remove petrolei	torm water discharges to the storm water collection system and am compounds, grease, sediments, trash and debris, metals, and other om storm water through the use of structural treatment control BMPs.	TARGETED ACTIVITIES: → Aircraft Deicing/Anti-Icing → Aircraft Lavatory Service → All Fueling → All Maintenance → All Storage → All Washing → Cargo Handling → Equipment Cleaning → Fire Fighting Equip. Testing → Floor Washdowns → Garbage Collection → Outdoor Washdown → Painting/Stripping → Potable Water System Flush → Runway Rubber Removal
POLLUTION	PREVENTION:	DOLL LIFE ANTEG & CONCERN
	Implement the following pollution prevention practices and BMPs to reduce pollutants in storm water and non-storm water discharges and to maintain the proper functioning of structural treatment control BMPs: Properly dispose of any standing water and accumulated waste removed during cleaning operations in accordance with federal, state, and local requirements. CASQA recommends cleaning of water quality inlets (which includes oil water separators (OWS)) at least twice during the wet season. However, the schedule depends on the operating conditions of the SDIA OWS. Inspect and maintain OWS as follows: 1. Inspect OWS regularly to establish trends in operating conditions of the SDIA OWS.	POLLUTANTS of CONCERN: → Aircraft Fire Fighting Foam → Battery Acid → Cleaning Solution → Deicing/Anti-Icing Fluid → Fuel → Heavy Metals → Hydrocarbons → Lavatory Chemicals → Metals → Oil and Grease → Paint → Pesticides/Herbicides/ Fertilizers → Potable Water System Chemicals → Solvents → Vehicle Fluids
	 Prior to the wet season, inspect for sediment accumulation in the pre-separator and/or separator chambers, and if it is greater than 12 inches deep, remove the accumulated material (for example, with a vactor truck), characterize it, and properly dispose of it. Prior to the wet season, inspect for oil accumulation in the oil chamber, and if it is more than 50 percent of the chamber volume, remove the oil and grease, characterize it, and properly dispose of it. Inspect coalescer for debris and gummy deposits. If these are present, wash the coalescer in an appropriate area with high pressure hot water. Inspect for general mechanical integrity per manufacturer's guidelines at least annually and operate each mechanical component to ensure proper operation. Repair as needed. 	venicle Fluids

Inspect and maintain drain inserts as follows: Inspect inserts every 3 months in the dry season and prior to every storm event in the wet season. Remove any trash and debris that could interfere with the proper functioning of the insert. Replace inserts if sediment reaches a depth of greater than 6 inches, or if rips or tears are observed. Properly characterize and dispose of the insert and sediment. Inspect monthly for saturation of any oil absorbent material. Upon saturation, replace absorbent material. Inspect and maintain Contech CDS units as follows: Inspect CDS unit every 6 months. Check for blockages or obstructions in inlet and separation 3. Clean CDS unit during dry weather conditions when level of sediments reach 75% of capacity in isolated sump or when a sufficient level of hydrocarbon and trash has accumulated. Using a vactor truck is recommended. Properly characterize and dispose of accumulated wastes. Inspect and maintain Contech StormFilter units as follows: Inspect and maintain StormFilter unit annually during the dry season or more frequently depending on high sediment accumulation after major storms. Maintenance will be done every 3 years as minimum. 2. Check level of sediment accumulation on vault floor and top of cartridge. Use vactor truck to remove sediments if sediment loading is >4" on vault floor or >1/4" on top of cartridge. 3. Check if cartridges are submerged 24 hours after rain event, and for plugged media, extended bypass condition, or pronounced scum line present above top cap; replace cartridges. 4. Properly characterize and dispose of accumulated wastes. Inspect and maintain Clearwater BMP unit as follows: Inspect and maintain BMP unit every 2 months during the rainy season and at the end of the rainy season. Check hydrocarbon sock for full absorption. Replace if hard when squeezed. Remove trash and debris in trash collection baskets. Clean primary settling chamber of floatables and sediments when it is 50% full. Recommend using vactor truck to remove sediment area thoroughly. 5. Replace filter canister and filter media bag when media is spent. Replace filter matt if condition is poor. 6. Properly characterize and dispose of accumulated wastes and spent parts. Inspect and maintain Bioclean trench drain filters as follows: Inspect and maintain trench drain filters every 3 months for cleaning and debris removal. Remove all trash, debris, organics, and sediments collected and dispose of properly. Inspect and replace hydrocarbon booms in trench drain filters every 6 months. Properly dispose hydrocarbon boom as hazardous waste.

Appendix B – Best Management Practices Inspect and clean Bioclean inlet skimmers at least once during the dry season. Clean catch basin filters that are at least 50% full of trash and debris and dispose of properly. Vactor truck is recommended for cleanout. Inspect permeable surfaces and swales at least every 6 months and maintain permeable surfaces and swales by removing accumulations of sediments and debris, replacement of mulch, removal of dead plants, pruning or mowing, temporary watering, sweeping, or filling potholes or fill material. Contact vector control agency if mosquito breeding is observed or suspected. **OPERATIONS:** APPLICABLE TENANTS/ **DEPARTMENTS:** Sub-BMPs - 01 Regularly inspect, clean, and maintain all structural treatment control **+** Bradford BMPs to prevent the accumulation or resuspension of oil, grease, **+** Conrac floating debris, and sediments. **+** FedEx - 02 During cleaning operations, close any effluent valves at the treatment \rightarrow Menzies control device and properly dispose of any standing water and **+** Menzies Fuel Farm accumulated waste that are removed. Replace oil absorbent pads in **+ SANCO** the treatment control device prior to the start of the wet season and as **SDCRAA** needed. Signature - 03 Document and maintain records for all inspections, cleaning, and maintenance of structural treatment control BMPs. - 04 Perform an annual inventory of all structural treatment control BMPs. BMP FREQUENCIES/EQUIPMENT/TOOLS: Treatment control BMP inspections and maintenance frequencies are described in Section 6.0. Equipment/tools to implement BMPs include measuring devices, flashlights, gloves, vactor trucks, sweepers, new parts for proprietary BMPs (e.g., cartridges), spill kits, brooms, and drums. AUTHORIZED LOCATIONS TO IMPLEMENT TREATMENT CONTROL BMPs AND TO MAINTAIN TREATMENT CONTROL BMPs: To implement BMPs for the prevention of non-storm water discharges, and to reduce pollutants in storm water discharges, inspect and maintain water structural treatment control BMPs located within the designated areas as shown in the attached map. Version: 2.0 Date:

