SAN DIEGO COUNTY REGIONAL AIRPORT AUTHORITY

Board Members

C. April Boling Chairman

Greg Cox Jim Desmond Robert H. Gleason Lloyd B. Hubbs Jim Janney Mark Kersey Paul Robinson Mary Sessom

and SPECIAL BOARD MEETING

AGENDA

Monday, November 7, 2016 9:00 A.M.

San Diego International Airport
SDCRAA Administration Building -- Third Floor
Board Room
3225 N. Harbor Drive
San Diego, CA 92101

Ex-Officio Board Members

Laurie Berman Eraina Ortega Col. Jason Woodworth

President / CEO
Thella F. Bowens

This Agenda contains a brief general description of each item to be considered. The indication of a recommended action does not indicate what action (if any) may be taken. If comments are made to the Committee without prior notice or are not listed on the Agenda, no specific answers or responses should be expected at this meeting pursuant to State law. *Please note that agenda items may be taken out of order.*

Staff Reports and documentation relating to each item of business on the Agenda are on file in Corporate & Information Governance and are available for public inspection.

*NOTE: This Committee Meeting also is noticed as a Special Meeting of the Board to (1) foster communication among Board members in compliance with the Brown Act; and (2) preserve the advisory function of the Committee.

Board members who are not members of this Committee may attend and participate in Committee discussions. Since sometimes more than a quorum of the Board may be in attendance, to comply with the Brown Act, this Committee meeting also is noticed as a Special Meeting of the Board.

To preserve the proper function of the Committee, only members officially assigned to this Committee are entitled to vote on any item before the Committee. This Committee only has the power to review items and make recommendations to the Board. Accordingly, this Committee cannot, and will not, take any final action that is binding on the Board or the Authority, even if a quorum of the Board is present.

PLEASE COMPLETE A "REQUEST TO SPEAK" FORM PRIOR TO THE COMMENCEMENT OF THE MEETING AND SUBMIT IT TO THE AUTHORITY CLERK. PLEASE REVIEW THE POLICY FOR PUBLIC PARTICIPATION IN BOARD AND BOARD COMMITTEE MEETINGS (PUBLIC COMMENT) LOCATED AT THE END OF THE AGENDA.



Executive/Finance Committee Agenda Monday, November 7, 2016 Page 2 of 4

CALL TO ORDER:

PLEDGE OF ALLEGIANCE:

ROLL CALL:

Executive Committee

Committee Members: Boling (Chairman), Janney, Robinson

Finance Committee

Committee Members: Boling (Chairman), Cox, Janney, Sessom

NON-AGENDA PUBLIC COMMENT

Non-Agenda Public Comment is reserved for members of the public wishing to address the Committee on matters for which another opportunity to speak **is not provided on the Agenda**, and which is within the jurisdiction of the Committee. Please submit a completed speaker slip to the Authority Clerk. **Each individual speaker is limited to three (3) minutes. Applicants, groups and jurisdictions referring items to the Board for action are limited to five (5) minutes.**

Note: Persons wishing to speak on specific items should reserve their comments until the specific item is taken up by the Board.

NEW BUSINESS:

1. APPROVAL OF MINUTES:

RECOMMENDATION: Approve the minutes of the October 10, 2016 regular meeting.

FINANCE COMMITTEE NEW BUSINESS:

2. REVIEW OF THE UNAUDITED FINANCIAL STATEMENTS FOR THE THREE MONTHS ENDED SEPTEMBER 30, 2016:

Presented by: Kathy Kiefer, Senior Director, Finance and Asset Management

3. REVIEW OF THE AUTHORITY'S INVESTMENT REPORT AS OF SEPTEMBER 30, 2016:

Presented by: Geoff Bryant, Manager, Airport Finance

EXECUTIVE COMMITTEE NEW BUSINESS:

4. PRE-APPROVAL OF TRAVEL REQUESTS AND APPROVAL OF BUSINESS AND TRAVEL EXPENSE REIMBURSEMENT REQUESTS FOR BOARD MEMBERS, THE PRESIDENT/CEO, THE CHIEF AUDITOR AND GENERAL COUNSEL:

RECOMMENDATION: Pre-approve travel requests and approve business and travel expense reimbursement requests.

Presented by Tony R. Russell, Director, Corporate & Information Governance/Authority Clerk

5. REVIEW OF THE PROPOSED 2017 MASTER CALENDAR OF BOARD AND COMMITTEE MEETINGS:

RECOMMENDATION: Forward to the Board for acceptance. Presented by Tony R. Russell, Director, Corporate & Information Governance /Authority Clerk

REVIEW OF FUTURE AGENDAS:

6. REVIEW OF THE DRAFT AGENDA FOR THE NOVEMBER 17, 2016 BOARD MEETING:

Presented by: Thella F. Bowens, President/CEO

7. REVIEW OF THE DRAFT AGENDA FOR THE NOVEMBER 17, 2016 AIRPORT LAND USE COMMISSION MEETING:

Presented by: Thella F. Bowens, President/CEO

COMMITTEE MEMBER COMMENTS:

ADJOURNMENT:

Policy for Public Participation in Board, Airport Land Use Commission (ALUC), and Committee Meetings (Public Comment)

- 1) Persons wishing to address the Board, ALUC, and Committees shall complete a "Request to Speak" form prior to the announcement of that portion of the agenda containing the item to be addressed (e.g., Public Comment and General Items). Failure to complete a form shall not preclude testimony, if permission to address the Board is granted by the Chair.
- 2) The Public Comment period at the beginning of the agenda is limited to eighteen (18) minutes and is reserved for persons wishing to address the Board, ALUC, or Committee on any matter for which another opportunity to speak is not provided on the Agenda, and on matters that are within the jurisdiction of the Board. A second Public Comment period is reserved for general public comment later in the meeting for those who were not heard during the first Public Comment period.
- 3) Persons wishing to speak on a specific item listed on the agenda will be afforded an opportunity to speak during the presentation of that individual item. Persons wishing to speak on a specific item should reserve their comments until the item is taken up by the Board, ALUC or Committee. Public comment on a specific item is limited to twenty (20) minutes ten (10) minutes for those in favor and ten (10) minutes for those in opposition of an item. Each individual speaker will be allowed three (3) minutes, and applicants and groups will be allowed five (5) minutes.
- 4) If many persons have indicated a desire to address the Board, ALUC or Committees on the same issue, then the Chair may suggest that these persons consolidate their respective testimonies. Testimony by members of the public on any item shall be limited to three (3) minutes per individual speaker and five (5) minutes for applicants, groups and referring jurisdictions.
- 5) Pursuant to Authority Policy 1.33 (8), recognized groups must register with the Authority Clerk prior to the meeting.
- 6) After a public hearing or the Public Comment portion of the meeting has been closed, no person shall address the Board, ALUC, and Committees without first obtaining permission to do so.

Additional Meeting Information

NOTE: This information is available in alternative formats upon request. To request an Agenda in an alternative format, or to request a sign language or oral interpreter, or an Assistive Listening Device (ALD) for the meeting, please telephone the Authority Clerk's Office at (619) 400-2400 at least three (3) working days prior to the meeting to ensure availability.

For your convenience, the agenda is also available to you on our website at www.san.org.

For those planning to attend the Board meeting, parking is available in the public parking lot located directly in front of the SDCRAA Administration Building. Bring your ticket to the third floor receptionist for validation.

You may also reach the SDCRAA Administration Building by using public transit via the San Diego MTS system, Route 992. For route and fare information, please call the San Diego MTS at (619) 233-3004 or 511.

	UPCOM	ING MEETING S	SCHEDULE										
Date	Date Day Time Meeting Type Location												
December 5 th	Monday	9:00 A.M.	Regular	Board Room									

DRAFT SAN DIEGO COUNTY REGIONAL AIRPORT AUTHORITY EXECUTIVE AND FINANCE COMMITTEE MEETING MINUTES MONDAY, OCTOBER 10, 2016 BOARD ROOM

<u>CALL TO ORDER:</u> Chairman Boling called the Executive and Finance Committee Meeting to order at 9:02 a.m., on Monday, October 10, 2016, in the Board Room of the San Diego International Airport, Administration Building, 3225 N. Harbor Drive, San Diego, CA 92101.

PLEDGE OF ALLEGIANCE: Board Member Janney led the pledge of allegiance.

ROLL CALL:

Executive Committee

PRESENT: Committee Members: Boling (Chairman), Janney, Robinson

Board Members: Desmond, Hubbs

ABSENT: Committee Members: None.

Finance Committee

PRESENT: Committee Members: Boling (Chairman), Cox, Janney, Sessom

ABSENT: Committee Members: None.

ALSO PRESENT: Thella F. Bowens, President/CEO; Amy Gonzalez, General Counsel;

Tony Russell, Director, Corporate and Information Governance/ Authority Clerk; Martha Morales, Corporate Information Assistant

Board Member Cox arrived during the course of the meeting.

NON-AGENDA PUBLIC COMMENT

KAMRAN HAMIDI, SAN DIEGO, provided a handout and expressed concern regarding the taxicab trip fee.

EXECUTIVE/FINANCE BUSINESS

NEW BUSINESS:

1. APPROVAL OF MINUTES:

RECOMMENDATION: Approve the minutes of the September 6, 2016 regular meeting.

ACTION: Moved by Board Member Robinson and seconded by Board Member Janney to approve staff's recommendation. Motion carried unanimously.

FINANCE COMMITTEE

NEW BUSINESS:

2. REVIEW OF THE UNAUDITED FINANCIAL STATEMENTS FOR THE TWO MONTHS ENDED AUGUST 31, 2016:

Kathy Kiefer, Senior Director, Finance and Asset Management, provided a presentation on the Review of the Unaudited Financial Statements for the Two Months Ended August 31, 2016, which included Gross Landing Weight Units, Enplanements, Car Rental License Fees, Food and Beverage Concessions Revenue, Retail Concessions Revenue, Parking Revenue, Operating Revenues, Operating Expenses, Financial Summary, Nonoperating Revenues & Expenses, Monthly Operating Revenue, Operating Revenues for the Two Months Ended August 31, 2016, Monthly Operating Expenses, Operating Expenses for the Two Months Ended August 31, 2016, Nonoperating Revenues & Expenses for the Two Months Ended August 31, 2016, and Statements of Net Position as of August 31, 2016.

3. REVIEW OF THE AUTHORITY'S INVESTMENT REPORT AS OF AUGUST 31, 2016:

Geoff Bryant, Manager, Airport Finance, provided a presentation on the Authority's Investment Report as of August 31, 2016, which included Total Portfolio Summary, Portfolio Composition by Security Type, Portfolio Composition by Credit Rating, Portfolio Composition by Maturity, Benchmark Comparison, Detail of Security Holdings, Portfolio Investment Transactions, Bond Proceeds Summary, and Bond Proceeds Investment Transactions.

4. CAPITAL FINANCING STRATEGY:

John Dillon, Director, Financial Management provided a presentation on the Capital Financing Strategy, which included Parking Plaza Financing Strategy, Revolving Credit Facility Status, Revolving Credit Facility Strategy, and Proposed Financing Calendar.

EXECUTIVE COMMITTEE

NEW BUSINESS:

5. PRE-APPROVAL OF TRAVEL REQUESTS AND APPROVAL OF BUSINESS AND TRAVEL EXPENSE REIMBURSEMENT REQUESTS FOR BOARD MEMBERS, THE PRESIDENT/CEO, THE CHIEF AUDITOR AND GENERAL COUNSEL:

RECOMMENDATION: Pre-approve travel requests and approve business and travel expense reimbursement requests.

ACTION: Moved by Board Member Robinson and seconded by Board Member Janney to approve staff's recommendation. Motion carried unanimously.

REVIEW OF FUTURE AGENDAS:

6. REVIEW OF THE DRAFT AGENDA FOR THE OCTOBER 20, 2016 BOARD MEETING:

Thella F. Bowens, President/CEO, provided an overview of the draft agenda for the October 20, 2016 Board Meeting.

Board Member Sessom suggested that all Board and Committee meetings be held on Thursdays.

Board Member Cox requested to add an item to the October Board agenda to review the art policy. He requested that the policy have a provision allowing art proposals to be forwarded to the Board for review if at least three members express interest.

Chairman Boling suggested that the item be added to the December Board meeting. She stated that it is not necessarily the time to change the policy in the middle of handling a controversial item and that she would like to see whether something can be worked out under the existing policy before discussing potential amendments.

Tony Russell, Director, Corporate and Information Governance/ Authority Clerk stated that staff requested an item be added to the agenda to Amend Policy 9.20 - San Diego International Airport Noise Advisory Committee.

Amy Gonzalez, General Counsel clarified that the language regarding the creation of the subcommittee that invokes Brown Act requirements will be changed.

KAMRAN HAMIDI, SAN DIEGO, encouraged the committee members to settle the claim of V.I.P Taxi Co. at the October Board meeting.

DRAFT Executive/Finance Committee Minutes Monday, October 10, 2016 Page 4 of 4

7. REVIEW OF THE DRAFT AGENDA FOR THE OCTOBER 20, 2016 AIRPORT LAND USE COMMISSION MEETING:

Thella F. Bowens, President/CEO, provided an overview of the draft agenda for the October 20, 2016 ALUC Meeting.

NON-AGENDA PUBLIC COMMENT: None.

COMMITTEE MEMBER COMMENTS: None.

ADJOURNMENT: The meeting was adjourned at 9:50 a.m.

APPROVED BY A MOTION OF THE SAN DIEGO COUNTY REGIONAL AIRPORT AUTHORITY EXECUTIVE COMMITTEE THIS 7th DAY OF NOVEMBER, 2016.

TONY R. RUSSELL
DIRECTOR, CORPORATE &
INFORMATION GOVERNANCE/
AUTHORITY CLERK
APPROVED AS TO FORM:

AMY GONZALEZ GENERAL COUNSEL

SAN DIEGO COUNTY REGIONAL AIRPORT AUTHORITY Statements of Net Position as of September 30, 2016 (Unaudited) Revised

ASSETS

	Sept	ember
	2016	2015
Current assets:		
Cash and investments ⁽¹⁾	\$ 63,340,998	\$ 86,449,570
Tenant lease receivable, net of allowance		•
of 2016: (\$224,210) and 2015: (\$60,720)	7,470,216	7,982,539
Grants receivable	5,611,125	10,381,186
Notes receivable-current portion	1,705,491	1,608,986
Prepaid expenses and other current assets Total current assets	8,841,750	8,713,450
rotal current assets	86,969,580	115,135,731
Cash designated for capital projects and other ⁽¹⁾	22,411,195	26,210,492
Restricted assets:		
Cash and investments:		
Bonds reserve (1)	57,872,255	68,621,590
Passenger facility charges and interest unapplied (1)	75,007,218	52,594,581
Customer facility charges and interest unapplied (1)	32,862,928	41,867,457
Commercial paper reserve (1)	32,002,820	41,007,457
	-	
SBD Bond Guarantee (1)	4,000,000	4,000,000
Bond proceeds held by trustee (1)	149,094,826	250,006,815
Commercial paper interest field by trustee	4 000 470	
Passenger facility charges receivable	4,268,472	4,257,726
Customer facility charges receivable OCIP insurance reserve	3,158,641 3,119,481	2,879,598
Total restricted assets	329,383,820	4,273,585 428,501,352
	-	120,001,002
Noncurrent assets:		
Capital assets:	100.071.001	
Land and land improvements	109,974,224	72,563,518
Runways, roads and parking lots	590,772,032	590,461,113
Buildings and structures Machinery and equipment	1,406,154,218	1,116,136,769
Vehicles	48,393,196 14,810,338	15,944,662
Office furniture and equipment	32,336,187	5,797,672
Works of art	9,579,436	32,173,426 3,423,910
Construction-in-progress	165,539,403	435,858,503
oonda addon in progrado	2,377,559,034	2,272,359,573
Less accumulated depreciation	(835,531,973)	(752,041,918)
Total capital assets, net	1,542,027,061	1,520,317,655
Other assets:		
Notes receivable - long-term portion	34,630,244	36,358,144
Investments-long-term portion (1)	161,700,141	
Security deposit	349,943	78,878,894 349,943
Total other assets	196,680,328	115,586,981
	.00,000,020	110,000,301
Deferred outflows of resources:		
Deferred pension contributions	6,136,733	5,852,753
Total assets and deferred outflows of resources	\$ 2,183,608,717	\$ 2,211,604,964

⁽¹⁾ Total cash and investments, \$566,289,561 for 2016 and \$608,629,399 for 2015

SAN DIEGO COUNTY REGIONAL AIRPORT AUTHORITY

Statements of Net Position as of September 30, 2016 (Unaudited) Revised

LIABILITIES AND NET POSITION

		Sept	ember	
		2016		2015
Current liabilities:				
Accounts payable and accrued liabilities	\$	36,405,827	\$	66,583,399
Deposits and other current liabilities		8,227,201		5,747,473
Total current liabilities		44,633,028		72,330,872
Current liabilities - payable from restricted assets:				
Current portion of long-term debt		11,585,000		11,090,000
Accrued interest on bonds and variable debt		16,351,853		16,476,903
Total liabilities payable from restricted assets		27,936,853		27,566,903
Long-term liabilities:				
Variable debt		32,581,000		38,705,000
Other long-term liabilities		10,425,747		6,068,768
Long term debt - bonds net of amortized premium		1,279,124,169		1,294,930,227
Total long-term liabilities		1,322,130,916		1,339,703,995
Total liabilities		1,394,700,797		1,439,601,770
Deferred inflows of resources:				
Deferred pension investment gains		1,807,420		8,167,978
Total liabilities and deferred inflows of resources	\$	1,396,508,217	\$	1,447,769,748
Net Position:				
Invested in capital assets, net of related debt		360,163,494		417,672,446
Other restricted		180,087,379		178,151,322
Unrestricted:		150,501,010		110,101,022
Designated		22,411,195		26,210,492
Undesignated		224,438,432		141,800,956
Total Net Position	\$	787,100,500	\$	763,835,216
	<u> </u>			

SAN DIEGO COUNTY REGIONAL AIRPORT AUTHORITY Statements of Revenues, Expenses, and Changes in Net Position For the Month Ended September 30, 2016 (Unaudited) Revised

		Dividual	Antivel	Variance Favorable	%	Prior
Availabre Section Se	Onerating revenues:	Budget	Actual	(Unfavorable)	Change	Year
Landing fees 9 \$ 2,196.721 \$ 2,240,354 \$ 103,633 5 % \$ 2,047,028 Alrorat parking fees 92,394 242,299 (5) (0)% 225,877 Building rentals 4,570,088 4,570,088 4,520,183 (49,916) (1)% 4,467,852 Securly surcharge 2,486,129 2,485,239 (4,937) (6,931) (0)% 2,306,129 CUPPS Support Charges 103,761 103,334 (427) (0)% 100,542 (20,916) (1)% 1	· · · · · · · · · · · · · · · · · · ·					
Alcraft parking Fees		¢ 2.136.721	¢ 22403E4	\$ 103,633	E9/	e 0.047.000
Building rentales	<u> </u>					
Security surcharges						
CUPPS Support Changes 103,761 103,334 (427) (0)% 100,524 Other avaitation viewuse 133,675 131,562 (21,13) (2% 132,633 Terminal rent non-airline 104,747 110,834 5,087 6% 111,776 Terminal corosasions 1,881,602 2,118,239 226,727 12% 1,898,661 Rental car center cost recovery 182,887 187,377 4,490 2% 1,933,671 Rental car center cost recovery 182,887 187,377 4,490 2% 3,609,339 Rental car center cost recovery 182,887 187,377 4,490 2% 4,162,811 Closurd transportation permits and dilations 3,475,662 3,533,894 61,232 2% 3,609,339 Ground transportation permits and dilations 1,548,570 1,524,737 (23,833) (23% 3,909,888 Grant embrusements 1,267,44 21,000 5,926 33% 24,000 Oriet poperating revenue 262,690 66,122 3,432 5% 86,320						
Other avalation revenue 133,675 131,562 (2,113) (2)% 132,833 Terminal rent non-aitine 194,747 110,834 6,087 6% 111,775 Terminal concessions 1,881,602 2,183,392 226,727 12% 1,889,891 Pertila car locense fees 1,926,276 2,414,061 216,775 11% 1,938,9371 Rentila car content cost recovery 182,887 187,377 4,400 2% 4-12,883,938 Loanse fees other 346,830 402,657 650,27 16% 415,281 Parking revenue 3,478,662 3,539,893 61,232 2% 3,093,393 Cround rentals 1,648,570 1,547,737 (23,333) (2%) 99,7465 Crant reimbursements 1,648,570 1,547,737 (23,333) 24,000 5,966 33% 24,000 Charl reimbursements 1,648,570 1,548,757 1,548,757 1,348,737 2,343,23 5% 88,330 Charl reimbursements 1,648,570 1,548,757 1,548,737 </td <td></td> <td></td> <td></td> <td></td> <td></td> <td></td>						
Terminal cent non-aidine	• •	·				
Terminal concessions		•				
Rental car Geners fees						
Rental car center cost recovery 182,887 187,377 4,490 2% 415,261 Lioanse fees other 346,530 402,657 56,027 16% 415,261 Parking revenue 3,478,662 3,539,894 61,232 2% 3,609,339 Ground transportation permits and citations 450,444 615,519 165,075 37% 314,531 Ground rentals 15,648,707 1,524,737 (23,633) (2)% 997,485 Grant relimbursements 18,074 24,000 5,926 33% 24,000 Cither operating revenue 62,680 66,122 3,432 5% 63,390 Total operating revenue 19,685,270 20,452,990 767,720 4% 18,674,196 Contactual services 3,865,640 3,869,846 (213,306) (6)% 2,794,774 5,869,360 3,869,846 (213,306) (6)% 2,794,774 5,869,360 3,869,846 (213,306) (6)% 2,794,774 5,869,360 3,869,846 (213,306) (6)% 2,794,774 5,869,360 3,869,846 (213,306) (6)% 2,794,774 5,869,360 3,869,846 (213,306) (6)% 2,794,774 5,869,360 3,869,846 (213,306) (6)% 2,794,774 5,869,360 3,869,846 (213,306) (6)% 2,794,774 5,869,360 3,869,846 (213,306) (6)% 2,794,774 5,869,360 3,869,846 (213,306) (6)% 2,794,774 5,869,360 3,869,846 (213,306) (6)% 2,794,774 5,869,360 3,869,846 (213,306) (6)% 2,794,774 5,869,360 3,869,846 (213,306) (6)% 2,794,774 5,869,360 (213,306) (30,3						
Loanse fees other						1,933,671
Parking revenue 3,478,662 3,539,894 61,232 2% 3,609,333 Ground transportation permits and citations 450,444 615,519 165,075 37% 314,531 Ground rentals 1,548,570 1,524,737 (23,833) (2)% 997,485 Grant reimbursements 18,074 24,000 5,966 33% 24,000 Other operating revenue 62,690 66,122 3,432 5% 68,380 Total operating revenues 19,855,270 20,452,990 767,720 4% 18,674,196 Operating expenses: Salaries and benefits 4,928,154 4,569,450 358,704 7% 3,113,957 Saleicy and security 3,049,868 2,801,06 199,782 7% 1,909,000 Space rental 849,288 2,861,06 199,782 7% 1,909,000 Space rental 849,288 2,841,67 1,395,163 (110,396) 9% 1,161,139 Equipment and systems 49,364 2,2,266 27,098 55%		•				-
Ground transportation permits and citations		· ·				
Ground rentales 1,648,570 1,524,737 (23,833) (2)% 997,485 Grant reimbursements 18,074 24,000 5,926 33% 24,000 Other operating revenue 62,690 66,122 3,432 5% 63,380 Total operating revenues 19,885,270 20,452,990 767,720 4% 18,674,196 Operating revenues Salaires and benefits 4,928,154 4,569,450 358,704 7% 3,113,365 Confractual services 3,656,540 3,869,846 (213,306) (6)% 2,794,774 Saleicy and security 3,049,868 2,850,106 199,782 7% 1,909,000 Space rental 849,288 48,997 291 0% 867,915 Utilities 1,267,674 484,898 418,716 33% 1,053,451 Mairchenanco 1,224,767 1,395,163 (110,386) (9)% 1,161,139 Equipment and systems 49,364 22,266 27,088 55% 42,885						
Grant reimbursements 18,074 24,000 5,926 33% 24,000 Other operating revenue 62,690 68,122 3,432 5% 68,380 Total operating revenues 19,685,270 20,452,990 767,720 4% 18,674,196 Operating expenses: Salaries and benefits 4,928,154 4,569,450 358,704 7% 3,113,865 Contractual services 3,865,540 3,889,946 (213,305) (6)% 2,794,774 Safety and security 3,049,888 2,850,106 199,782 7% 1,909,000 Space rental 849,288 2,850,106 199,782 7% 1,909,000 Space rental 849,288 2,850,106 199,782 7% 1,909,000 Utilities 1,267,674 484,898 418,716 33% 1,053,451 Maintenance 1,287,677 1,395,163 (110,398) (9)% 1,181,139 Equipment and supports 49,364 2,2,266 27,098 55% 42,885 Materials a						
Char operating revenue		·				
Total operating revenues						
Salaries and benefits	•					
Salaries and benefits 4,928,154 4,669,450 358,704 7% 3,113,365 Contractual services 3,656,540 3,869,846 (213,306) (6)% 2,744,774 Safety and security 3,049,868 2,850,106 199,782 7% 1,909,000 Space rental 849,288 848,997 291 0% 867,915 Utilities 1,267,674 848,585 418,776 33% 1,053,451 Maintenance 1,224,767 1,395,163 (110,396) (9)% 1,161,139 Equipment and systems 49,364 22,266 27,098 55% 42,285 Materials and supplies 36,087 54,391 (18,304) (61)% 43,037 Insurance 77,388 78,606 (1,218) (2)% 62,845 Employee development and support 141,318 81,064 60,254 43% 13,607 Business development 280,219 284,550 (4,331) (2)% 62,845 Employee development and support 141,518	lotal operating revenues	19,685,270	20,452,990	767,720	4%	18,674,196
Salaries and benefits 4,928,154 4,669,450 358,704 7% 3,113,365 Contractual services 3,656,540 3,869,846 (213,306) (6)% 2,744,774 Safety and security 3,049,868 2,850,106 199,782 7% 1,909,000 Space rental 849,288 848,997 291 0% 867,915 Utilities 1,267,674 848,585 418,776 33% 1,053,451 Maintenance 1,224,767 1,395,163 (110,396) (9)% 1,161,139 Equipment and systems 49,364 22,266 27,098 55% 42,285 Materials and supplies 36,087 54,391 (18,304) (61)% 43,037 Insurance 77,388 78,606 (1,218) (2)% 62,845 Employee development and support 141,318 81,064 60,254 43% 13,607 Business development 280,219 284,550 (4,331) (2)% 62,845 Employee development and support 141,518	Operating expenses:					
Contractual services 3,656,540 3,869,846 (213,306) (6)% 2,794,774 Safety and security 3,049,888 2,860,106 199,782 7% 1,909,000 Space rental 849,288 848,957 291 0% 867,915 Utilities 1,267,674 848,956 418,716 33% 1,053,4671 Maintenance 1,284,767 1,395,163 (110,396) (9)% 1,161,139 Equipment and systems 49,364 22,266 27,098 55% 42,885 Materials and supplies 36,087 54,391 (18,304) (61)% 42,037 Insurance 77,388 76,606 (1,218) (2)% 62,845 Employee development and support 141,318 81,064 60,264 43% 134,607 Business development and support 260,219 264,550 (4,331) (2)% 86,834 Equipment rentals and repairs 277,191 255,448 21,743 8% 264,456 Total operating expenses 15,877,878 15,138,845 739,033 5% 11,534,308 Depreciation 7,686,665 7,685,688 977 - 6,637,342 Operating income (loss) 3,324,662 3,560,595 235,933 7% 3,238,342 Customer facility charges (Rental Car Center) 2,947,210 3,115,796 188,586 6% 2,902,238 Quieter Home Program (239,607) (12,852) 226,755 95% (307,101) Interest income 551,475 695,473 143,998 26% 474,213 BAB interest rebate 385,935 385,851 (84) (0)% 365,851 Interest expense (5,537,360) (5,111,725) 425,635 8% (4,851,464) Bond amortization costs 348,328 348,328 - 0% 355,750 Other nonoperating revenue, net 1,779,810 3,101,014 1,230,504 69% 2,114,566 Change in net position before capital grant contribution (2,094,642) (16)% (4,243) (116)% 1,823,514 Capital grant contributions		4.928.154	4 569 450	358 704	7%	3 113 365
Safety and security 3,049,888 2,850,106 199,782 7% 1,909,000 Space rental 849,288 848,997 291 0% 867,915 Utilities 1,267,674 848,958 418,716 33% 1,053,451 Maintenance 1,284,767 1,395,163 (110,398) (9)% 1,161,139 Equipment and systems 49,364 22,266 27,098 55% 42,885 Malarials and supplies 36,087 54,991 (18,304) (51)% 43,037 Insurance 77,388 78,606 (1,218) (2)% 62,845 Employee development and support 141,318 81,064 60,254 43% 134,607 Business development 260,219 264,550 (4,331) (2)% 66,834 Equipment rentals and repairs 277,191 255,448 21,743 8% 264,456 Total operating expenses 15,877,878 15,138,845 739,033 5% 11,534,308 Depreciation 7,686,665 7,686,665	Contractual services					
Space rental 849,288 849,997 291 0% 857,915 Utilities 1,267,674 848,958 418,716 33% 1,053,451 Maintenance 1,284,767 1,395,163 (110,396) (9)% 1,161,139 Equipment and systems 49,364 22,266 27,098 55% 42,885 Materials and supplies 36,087 54,391 (18,304) (51)% 43,037 Insurance 77,388 78,606 (1,218) (2)% 62,845 Employee development and support 141,318 81,064 60,254 43% 134,607 Susiness development 260,219 264,550 (4,331) (2)% 86,834 Equipment rentals and repairs 277,191 255,448 21,743 8% 264,456 Total operating expenses 15,877,878 15,138,845 739,033 5% 11,534,308 Total operating income (loss) (3,879,273) (2,371,543) 1,507,730 39% 502,548 So2,548 S						· ·
Utilities 1,267,674 848,958 418,716 33% 1,053,451 Maintenance 1,284,767 1,395,163 (110,396) (9)% 1,161,139 Equipment and systems 49,364 22,266 27,098 55% 42,865 Materials and supplies 36,087 54,391 (18,304) (61)% 43,037 Insurance 77,388 76,606 (1,218) (2)% 62,845 Employee development and support 141,318 81,064 60,254 43% 134,607 Business development 260,219 264,550 (4,331) (2)% 68,834 Equipment rentals and repairs 277,191 255,448 21,743 8% 264,458 Total operating expenses 15,877,878 15,138,845 739,033 5% 11,534,308 Depreciation 7,686,665 7,685,688 977 - 6,637,342 Operating income (loss) 3,324,662 3,560,595 235,933 7% 3,238,342 Customer facility charges (Rental Car Center)						
Maintenance 1,284,767 1,395,163 (110,396) (9)% 1,151,139 Equipment and systems 49,364 22,266 27,098 55% 42,885 Materials and supplies 36,087 54,391 (18,304) (61)% 43,097 Insurance 77,388 78,606 (1,218) (2)% 62,845 Employee development and support 141,318 81,064 60,254 43% 134,607 Business development 260,219 264,550 (4,331) (2)% 86,834 Equipment rentals and repairs 277,191 255,448 21,743 8% 264,456 Total operating expenses 15,877,878 15,138,845 739,033 5% 11,534,308 Depreciation 7,686,665 7,685,688 977 - 6,637,342 Operating income (loss) (3,879,273) (2,371,543) 1,507,730 39% 502,546 Nonoperating revenue (expenses): 2,947,210 3,115,796 168,586 6% 2,902,238 Quieter Home Program						
Equipment and systems 49,364 22,266 27,098 55% 42,885 Materials and supplies 36,087 54,391 (18,304) (61)% 43,097 Insurance 77,388 78,606 (1,218) (2)% 62,845 Employee development and support 141,318 81,064 60,254 43% 134,607 Business development 260,219 264,550 (4,331) (2)% 86,834 Equipment rentals and repairs 277,191 255,448 21,743 8% 264,456 Total operating expenses 15,877,878 15,138,845 739,033 5% 11,534,308 Depreciation 7,686,665 7,685,688 977 - 6,637,342 Operating income (loss) (3,879,273) (2,371,543) 1,507,730 39% 502,546 Nonoperating revenue (expenses): 2 2,947,210 3,115,796 168,586 6% 2,902,238 Quieter Home Program (239,607) (12,852) 226,755 95% (307,101) Inte			·			
Materials and supplies 36,087 54,391 (18,304) (51)% 43,037 Insurance 77,388 78,606 (1,218) (2)% 62,845 Employee development and support 141,318 81,064 60,254 43% 134,607 Business development 260,219 264,550 (4,331) (2)% 86,834 Equipment rentals and repairs 277,191 255,448 21,743 8% 264,456 Total operating expenses 15,877,878 15,138,845 739,033 5% 11,534,308 Depreciation 7,686,665 7,685,688 977 - 6,637,342 Operating income (loss) (3,879,273) (2,371,543) 1,507,730 39% 502,548 Nonoperating revenue (expenses): 2 23,560,595 235,933 7% 3,238,342 Customer facility charges (Rental Car Center) 2,947,210 3,115,796 168,586 6% 2,902,238 Quieter Home Program (239,607) (12,852) 226,755 95% (307,101) <						
Insurance 77,388 78,606 (1,218) (2)% 62,845		•	·			
Employee development and support 141,318 81,064 60,254 43% 134,607 Business development 260,219 264,550 (4,331) (2)% 86,834 Equipment rentals and repairs 277,191 255,448 21,743 8% 264,456 Total operating expenses 15,677,878 15,138,645 739,033 5% 11,534,308 Depreciation Operating income (loss) 7,686,665 7,685,688 977 - 6,637,342 Operating revenue (expenses): 3,324,662 3,560,595 235,933 7% 3,238,342 Customer facility charges (Rental Car Center) 2,947,210 3,115,796 168,586 6% 2,902,238 Quieter Home Program (239,607) (12,852) 226,755 95% (307,101) Interest income 551,475 695,473 143,998 26% 474,213 BAB interest rebate 385,935 385,851 (84) (0)% 385,851 Interest expense (5,537,360) (5,111,725) 425,635 8% (4,851,464)	* *					
Business development 260,219 264,550 (4,331) (2)% 86,834 Equipment rentals and repairs 277,191 255,448 21,743 8% 264,456 Total operating expenses 15,877,878 15,138,845 739,033 5% 11,534,308 Depreciation 7,686,665 7,685,688 977 - 6,637,342 Operating income (loss) (3,879,273) (2,371,543) 1,507,730 39% 502,546 Nonoperating revenue (expenses): 2 2 235,933 7% 3,238,342 Customer facility charges (Rental Car Center) 2,947,210 3,115,796 168,586 6% 2,902,238 Quieter Home Program (239,607) (12,852) 226,755 95% (307,101) Interest income 551,475 695,473 143,998 26% 474,213 BAB interest rebate 385,935 385,851 (84) (0)% 385,851 Interest expense (5,537,360) (5,111,725) 425,635 8% (4,851,464) Bond a						
Equipment rentals and repairs 277,191 255,448 21,743 8% 264,456 Total operating expenses 15,877,878 15,138,845 739,033 5% 11,534,308 Depreciation Operating income (loss) 7,686,665 7,685,688 977 - 6,637,342 Operating income (loss) (3,879,273) (2,371,543) 1,507,730 39% 502,546 Nonoperating revenue (expenses): Passenger facility charges 3,324,662 3,560,595 235,933 7% 3,238,342 Customer facility charges (Rental Car Center) 2,947,210 3,115,796 168,586 6% 2,902,238 Quieter Home Program (239,607) (12,852) 226,755 95% (307,101) Interest income 551,475 695,473 143,998 26% 474,213 BAB interest rebate 385,935 385,851 (84) (0)% 385,851 Interest expense (5,537,360) (5,111,725) 425,635 8% (4,851,464) Bond amortization costs 348,328 348,328 -						
Total operating expenses 15,877,878 15,138,845 739,033 5% 11,534,308						
Depreciation	· · · · · · · · · · · · · · · · · · ·					
Operating income (loss) (3,879,273) (2,371,543) 1,507,730 39% 502,546 Nonoperating revenue (expenses): Passenger facility charges 3,324,662 3,560,595 235,933 7% 3,238,342 Customer facility charges (Rental Car Center) 2,947,210 3,115,796 168,586 6% 2,902,238 Quieter Home Program (239,607) (12,852) 226,755 95% (307,101) Interest income 551,475 695,473 143,998 26% 474,213 BAB interest rebate 385,935 385,851 (84) (0)% 385,851 Interest expense (5,537,360) (5,111,725) 425,635 8% (4,851,464) Bond amortization costs 348,328 348,328 - 0% 355,750 Other nonoperating income (expenses) (833) 28,848 29,681 - (83,261) Nonoperating revenue, net 1,779,810 3,010,314 1,230,504 69% 2,114,568 Change in net position before capital grant contribution (2,099,463)						
Nonoperating revenue (expenses): Passenger facility charges 3,324,662 3,560,595 235,933 7% 3,238,342 Customer facility charges (Rental Car Center) 2,947,210 3,115,796 168,586 6% 2,902,238 Quieter Home Program (239,607) (12,852) 226,755 95% (307,101) Interest income 551,475 695,473 143,998 26% 474,213 BAB interest rebate 385,935 385,851 (84) (0)% 385,851 Interest expense (5,537,360) (5,111,725) 425,635 8% (4,851,464) Bond amortization costs 348,328 348,328 - 0% 355,750 Other nonoperating income (expenses) (833) 28,848 29,681 - (83,261) Nonoperating revenue, net 1,779,810 3,010,314 1,230,504 69% 2,114,568 Change in net position before capital grant contribution (2,099,463) 638,771 2,738,234 (130)% 2,617,114 Capital grant contributions 38,165 (6,078) (44,243) (116)% 1,823,519 <td>•</td> <td></td> <td></td> <td></td> <td>-</td> <td></td>	•				-	
Passenger facility charges 3,324,662 3,560,595 235,933 7% 3,238,342 Customer facility charges (Rental Car Center) 2,947,210 3,115,796 168,586 6% 2,902,238 Quieter Home Program (239,807) (12,852) 226,755 95% (307,101) Interest income 551,475 695,473 143,998 26% 474,213 BAB interest rebate 385,935 385,851 (84) (0)% 385,851 Interest expense (5,537,360) (5,111,725) 425,635 8% (4,851,464) Bond amortization costs 348,328 348,328 - 0% 355,750 Other nonoperating income (expenses) (833) 28,848 29,681 - (83,261) Nonoperating revenue, net 1,779,810 3,010,314 1,230,504 69% 2,114,568 Change in net position before capital grant contribution (2,099,463) 638,771 2,738,234 (130)% 2,617,114 Capital grant contributions 38,165 (6,078) (44,243) (116)%	Operating income (loss)	(3,8/9,2/3)	(2,3/1,543)	1,507,730	39%	502,546
Customer facility charges (Rental Car Center) 2,947,210 3,115,796 168,586 6% 2,902,238 Quieter Home Program (239,607) (12,852) 226,755 95% (307,101) Interest income 551,475 695,473 143,998 26% 474,213 BAB interest rebate 385,935 385,851 (84) (0)% 385,851 Interest expense (5,537,360) (5,111,725) 425,635 8% (4,851,464) Bond amortization costs 348,328 348,328 - 0% 355,750 Other nonoperating income (expenses) (833) 28,848 29,681 - (83,261) Nonoperating revenue, net 1,779,810 3,010,314 1,230,504 69% 2,114,568 Change in net position before capital grant contribution (2,099,463) 638,771 2,738,234 (130)% 2,617,114 Capital grant contributions 38,165 (6,078) (44,243) (116)% 1,823,519	Nonoperating revenue (expenses):					
Customer facility charges (Rental Car Center) 2,947,210 3,115,796 168,586 6% 2,902,238 Quieter Home Program (239,607) (12,852) 226,755 95% (307,101) Interest income 551,475 695,473 143,998 26% 474,213 BAB interest rebate 385,935 385,851 (84) (0)% 385,851 Interest expense (5,537,360) (5,111,725) 425,635 8% (4,851,464) Bond amortization costs 348,328 348,328 - 0% 355,750 Other nonoperating income (expenses) (833) 28,848 29,681 - (83,261) Nonoperating revenue, net 1,779,810 3,010,314 1,230,504 69% 2,114,568 Change in net position before capital grant contribution (2,099,463) 638,771 2,738,234 (130)% 2,617,114 Capital grant contributions 38,165 (6,078) (44,243) (116)% 1,823,519	Passenger facility charges	3,324,662	3,560,595	235,933	7%	3.238.342
Quleter Home Program (239,607) (12,852) 226,755 95% (307,101) Interest income 551,475 695,473 143,998 26% 474,213 BAB interest rebate 385,935 385,851 (84) (0)% 385,851 Interest expense (5,537,360) (5,111,725) 425,635 8% (4,851,464) Bond amortization costs 348,328 348,328 - 0% 355,750 Other nonoperating income (expenses) (833) 28,848 29,681 - (83,261) Nonoperating revenue, net 1,779,810 3,010,314 1,230,504 69% 2,114,568 Change in net position before capital grant contribution (2,099,463) 638,771 2,738,234 (130)% 2,617,114 Capital grant contributions 38,165 (6,078) (44,243) (116)% 1,823,519						
Interest income 551,475 695,473 143,998 26% 474,213 BAB interest rebate 385,935 385,851 (84) (0)% 385,851 Interest expense (5,537,360) (5,111,725) 425,635 8% (4,851,464) Bond amortization costs 348,328 348,328 - 0% 355,750 Other nonoperating income (expenses) (833) 28,848 29,681 - (83,261) Nonoperating revenue, net 1,779,810 3,010,314 1,230,504 69% 2,114,568 Change in net position before capital grant contribution (2,099,463) 638,771 2,738,234 (130)% 2,617,114 Capital grant contributions 38,165 (6,078) (44,243) (116)% 1,823,519						
BAB interest rebate 385,935 385,851 (84) (0)% 385,851 Interest expense (5,537,360) (5,111,725) 425,635 8% (4,851,464) Bond amortization costs 348,328 348,328 - 0% 355,750 Other nonoperating income (expenses) (833) 28,848 29,681 - (83,261) Nonoperating revenue, net 1,779,810 3,010,314 1,230,504 69% 2,114,568 Change in net position before capital grant contribution (2,099,463) 638,771 2,738,234 (130)% 2,617,114 Capital grant contributions 38,165 (6,078) (44,243) (116)% 1,823,519						
Interest expense (5,537,360) (5,111,725) 425,635 8% (4,851,464)	BAB interest rebate	•		•		
Bond amortization costs 348,328 348,328 - 0% 355,750 Other nonoperating income (expenses) (833) 28,848 29,681 - (83,261) Nonoperating revenue, net 1,779,810 3,010,314 1,230,504 69% 2,114,568 Change in net position before capital grant contribution (2,099,463) 638,771 2,738,234 (130)% 2,617,114 Capital grant contributions 38,165 (6,078) (44,243) (116)% 1,823,519	Interest expense					
Other nonoperating income (expenses) (833) 28,848 29,681 - (83,261) Nonoperating revenue, net 1,779,810 3,010,314 1,230,504 69% 2,114,568 Change in net position before capital grant contribution (2,099,463) 638,771 2,738,234 (130)% 2,617,114 Capital grant contributions 38,165 (6,078) (44,243) (116)% 1,823,519				-		,
Nonoperating revenue, net 1,779,810 3,010,314 1,230,504 69% 2,114,568 Change in net position before capital grant contribution (2,099,463) 638,771 2,738,234 (130)% 2,617,114 Capital grant contributions 38,165 (6,078) (44,243) (116)% 1,823,519				29 681	-	
Change In net position before capital grant contribution (2,099,463) 638,771 2,738,234 (130)% 2,617,114 Capital grant contributions 38,165 (6,078) (44,243) (116)% 1,823,519					69%	
Capital grant contributions 38,165 (6,078) (44,243) (116)% 1,823,519						
	Change in net position	\$ (2,061,298)	\$ 632,693	\$ 2,693,991	131%	\$ 4,440,633

CAUserskigoodbodAppDataVRoominglOpenTexROTEdREC_ECMSto11851110V[ncome Statement Sep 18,xlsz|datackp

SAN DIEGO COUNTY REGIONAL AIRPORT AUTHORITY Statements of Revenues, Expenses, and Changes in Net Position For the Three Months Ended September 30, 2016 and 2015 (Unaudited) Revised

		Dudget		Antoni	F	/ariance avorable	%		Prior
Operating revenues:		Budget		Actual	<u> (Un</u>	favorable)_	_ Change		Year
Aviation revenue:									
Landing fees	\$	6,911,326	\$	7,059,059	\$	147,733	2%	\$	6,540,886
Aircraft parking fees	Ψ	726,912	Ψ	726,897	Ÿ	(15)	(0)%	Ψ	677,633
Building rentals		13,738,504		13,725,618		(12,886)	(0)%		13,512,556
Security surcharge		7,464,387		7,458,998		(5,389)	(0)%		6,918,389
CUPPS Support Charges		311,283		310,854		(429)	(0)%		
Other aviation revenue		406,825		408,038		1,213	0%		301,634 402,394
Terminal rent non-airline		309,583		332,441		22,858	7%		
Terminal concessions		6,040,518		6,595,748		555,230	7 % 9%		335,034
Rental car license fees		7,389,705		7,883,565		493,860	7%		6,014,309
Rental car center cost recovery		548,660		562,131		13,471	7 % 2%		7,361,587
License fees other		1,056,497		1,189,726		133,229	13%		1 140 700
Parking revenue		11,064,573		11,004,498		(60,075)	(1)%		1,149,702
Ground transportation permits and citations		1,984,782		1,989,187		4,405	0%		11,202,683
Ground rentals		4,645,710		4,639,426		(6,284)	(0)%		1,417,258
Grant reimbursements		55,427		73,600		18,173	33%		2,986,388
Other operating revenue		188,072		290,202		102,130	54%		73,600
Total operating revenues		62,842,764		64,249,988		1,407,224	2%		193,710
Total operating foreindes		02,042,104		04,240,000		1,407,224	270		59,087,763
Operating expenses:									
Salaries and benefits		11,297,564		10,531,607		765,957	7%		9,368,926
Contractual services		10,827,998		11,004,035		(176,037)	(2)%		8,279,980
Safety and security		7,187,855		6,740,573		447,282	6%		5,623,694
Space rental		2,547,863		2,547,465		398	0%		2,548,119
Utilities		3,661,782		3,068,193		593,589	16%		3,186,128
Maintenance		3,600,142		3,534,119		66,023	2%		3,301,711
Equipment and systems		85,495		81,449		4,046	5%		129,332
Materials and supplies		102,046		130,605	,	(28,559)	(28)%		126,314
Insurance		235,264		243,659		(8,395)	(4)%		238,835
Employee development and support		333,862		185,886		147,976	44%		251,678
Business development		480,816		464,998		15,818	3%		175,210
Equipment rentals and repairs		912,746		858,638		54,108	6%		645,392
Total operating expenses	-	41,273,433		39,391,227		1,882,206	5%	-	33,875,319
Depreciation		23,073,307		23,072,330		977	-		19,521,077
Operating income (loss)	_	(1,503,976)		1,786,431		3,288,453			5,691,367
Nonoperating revenue (expenses):									
Passenger facility charges		10,138,772		10,313,346		174,574	2%		9,896,623
Customer facility charges (Rental Car Center)		9,049,774		9,046,552		(3,222)	(0)%		8,903,586
Quieter Home Program		(595,246)		(253,051)		342,195	57%		(552,571)
Interest income		1,673,204		1,806,044		132,840	8%		1,438,616
BAB interest rebate		1,157,805		1,157,554		(251)	(0)%		1,430,616
Interest expense		(16,595,274)		(15,308,044)		1,287,230	8%		(14,306,357)
Bond amortization costs		1,046,872		1,046,872		1,207,200	0%		1,069,064
Other nonoperating income (expenses)		(2,499)		(426,532)		(424,033)	070		(65,332)
Nonoperating revenue, net		5,873,408		7,382,741		1,509,333	26%	-	7,541,183
Change in net position before capital grant contributions		4,369,432		9,169,172		4,797,786	110%		13,232,550
Capital grant contributions		114,496		258,264		143,768	126%		7,857,425
Change in net position	\$	4,483,928	\$	9,427,436	\$	4,943,508	110%	\$	21,089,975
								_	

CXUsersligoodbookAppDalalRoaminglOpenTexhOTEd&EC_ECMStat1881110tincome Statement Sep 16.xisxjdatadg



Print Date: 10/12/2016 Print Time: 12:23:36PM Report ID: GL0012

For the three months ended September 30, 2016 (Unaudited)

			Month to Date					- Year to Date		
			Variance Favorable	Variance	Prior Year			Variance Favorable	Variance	Prior Year
	Budget	Actual	(Unfavorable)	Percent	Actual	Budget	Actual	(Unfavorable)	Percent	Actual
Landing Fees										
41112 - Landing Fees - Signatory	\$2,151,554	\$2,267,709	\$116,155	5	\$2,059,932	\$6,956,134	\$7,116,500	\$160,367	2	\$6,580,564
41113 - Landing Fee Rebate	(14,833)	(27,355)	(12,522)	(84)	(12,904)	(44,808)	(57, 4 41)	(12,633)	(28)	(39,678)
Total Landing Fees	2,136,721	2,240,355	103,633		2,047,028	6,911,326	7,059,060	147,734	2	6,540,886
Aircraft Parking Fees										
41150 - Terminal Aircraft Parking	208,381	208,376	(5)	0	194,400	625,144	625,129	(15)	0	583,199
41155 - Remote Aircraft Parking	33,923	33,923	0	0	31,478	101,768	101,768	0	0	94,434
Total Aircraft Parking Fees	242,304	242,299	(5)		225,877	726,912	726,897	(15)	0	677,632
Building and Other Rents										
41210 - Terminal Rent	4,507,685	4,463,670	(44,015)	(1)	4,438,764	13,523,055	13,482,929	(40,127)	0	13,324,776
41215 - Federal Inspection Services	62,412	56,513	(5,899)	(9)	59,086	215,449	242,689	27,240	13	187,780
Total Building and Other Rents	4,570,097	4,520,183	(49,914)	(1)	4,497,850	13,738,504	13,725,618	(12,887)	0	13,512,556
Security Surcharge										
41310 - Airside Security Charges	613,108	611,655	(1,453)	0	562,280	1,839,325	1,837,873	(1,452)	0	1,686,842
41320 - Terminal Security Charge	1,875,021	1,871,083	(3,938)	0	1,743,849	5,625,062	5,621,125	(3,937)	0	5,231,547
Total Security Surcharge	2,488,129	2,482,738	(5,391)	0	2,306,129	7,464,387	7,458,998	(5,389)	0	6,918,389
CUPPS Support Charges										
41400 - CUPPS Support Charges	103,761	103,334	(427)	0	100,544	311,283	310,854	(429)	0	301,634
Total CUPPS Support Charges	103,761	103,334	(427)	0	100,544	311,283	310,854	(429)	0	301,634
Other Aviation Revenue										
43100 - Fuel Franchise Fees	14,724	12,611	(2,113)	(14)	13,682	49,972	51,185	1,213	2	45,541
43105 - New Capital Recovery	118,951	118,951	0	0	118,951	356,853	356,853	0	0	356,853
Total Other Aviation Revenue	133,675	131,562	(2,113)	(2)	132,633	406,825	408,038	1,213	0	402,394
Non-Airline Terminal Rents										
45010 - Terminal Rent - Non-Airline	104,747	110,834	6,086	6	111,775	309,583	332,441	22,858	7	335,034
Total Non-Airline Terminal Rents	104,747	110,834	6,086	6	111,775	309,583	332,441	22,858	7	335,034

Data Date: 10/12/2016 12:20:55PM

For the three months ended September 30, 2016

(Unaudited)

Print Date: 10/12/2016 Print Time: 12:23:36PM Report ID: GL0012

			- Month to Date Variance					Year to Date Variance		
	Budget	Actual	Favorable (Unfavorable)	Variance Percent	Prior Year Actual	Budget	Actual	Favorable (Unfavorable)	Variance Percent	Prior Year Actual
Concession Revenue										
45111 - Term Concessions-Food & Bev	\$788,737	\$881,009	\$92,272	12	\$774,192	\$2,537,825	\$2,769,115	\$231,290	9	\$2,486,718
45112 - Terminal Concessions - Retail	515,038	580,020	64,982	13	502,570	1,715,591	1,924,988	209,397	12	1,682,049
45113 - Term Concessions - Other	253,503	327,412	73,909	29	284,801	771,340	891,988	120,648	16	851,689
45114 - Term Concessions Space Rents	71,969	72,681	712	1	72,524	215,908	217,772	1,864	1	214,118
45115 - Term Concessions Cost Recovery	90,162	82,213	(7,948)	(9)	86,669	271,985	257,001	(14,984)	(6)	260,391
45116 - Rec Distr Center Cost Recovery	127,172	124,364	(2,807)	(2)	124,418	381,515	373,097	(8,418)	(2)	372,771
45117 - Concessions Marketing Program	45,021	50,630	5,609	12	44,517	146,354	161,787	15,433	11	146,573
45120 - Rental car license fees	1,926,276	2,143,051	216,775	11	1,933,671	7,389,705	7,883,565	493,860	7	7,361,587
45121 - Rental Car Center Cost Recover	182,887	187,377	4,490	2	0	548,660	562,131	13,470	2	0
45130 - License Fees - Other	346,630	402,657	56,027	16	415,261	1,056,497	1,189,726	133,229	13	1,149,702
Total Concession Revenue	4,347,395	4,851,414	504,019	12	4,238,621	15,035,381	16,231,171	1,195,790	8	14,525,599
Parking and Ground Transportat										
45210 - Parking	3,478,662	3,539,894	61,232	2	3,609,339	11,064,573	11,004,498	(60,075)	(1)	11,202,683
45220 - AVI fees	442,063	539,640	97,578	22	255,373	1,467,012	1,506,213	39,200	3	746,568
45240 - Ground Transportation Pe	0	55,403	55,403	0	50,136	492,626	433,446	(59,180)	(12)	612,614
45250 - Citations	8,381	20,476	12,095	144	9,022	25,144	49,528	24,384	97	58,076
Total Parking and Ground Transportat	3,929,106	4,155,413	226,307	6	3,923,870	13,049,356	12,993,685	(55,671)	0	12,619,941
Ground Rentals										
45310 - Ground Rental - Fixed	1,548,570	1,524,738	(23,832)	(2)	987,758	4,645,710	4,639,426	(6,284)	0	2,967,093
45320 - Ground Rental - Percenta	0	0	0	0	9,727	0	0	0	0	19,295
Total Ground Rentals	1,548,570	1,524,738	(23,832)	(2)	997,485	4,645,710	4,639,426	(6,284)	0	2,986,388
Grant Reimbursements										
45410 - TSA Reimbursements	18,074	24,000	5,926	33	24,000	55,427	73,600	18,173	33	73,600
Total Grant Reimbursements	18,074	24,000	5,926	33	24,000	55,427	73,600	18,173	33	73,600

Data Date: 10/12/2016 12:20:55PM

San Diego County Regional Airport Authority Authority Detail Income Statement - Supplemental Schedule For the three months ended September 30, 2016

Schedule Report ID: GL0012

Print Date: 10/12/2016 Print Time: 12:23:36PM

(Unaudited)

			Month to Date Variance Favorable	Variance	Prìor Year			Year to Date Variance Favorable	Variance	Prior Year
	Budget	Actual	(Unfavorable)	Percent	Actual	Budget	Actual	(Unfavorable)	Percent	Actual
Other Operating Revenue										
45510 - Finger Printing Fee	\$17,605	\$15,353	\$(2,252)	(13)	\$16,759	\$52,816	\$53,028	\$212	0	\$54,679
45520 - Utilities Reimbursements	19,427	19,427	0	0	18,416	58,280	58,280	0	0	55,247
45530 - Miscellaneous Other Reve	4,274	5,521	1,248	29	347	12,821	82,799	69,978	546	8,452
45540 - Service Charges	7,314	9,484	2,170	30	12,419	21,942	42,607	20,666	94	31,174
45570 - FBO Landing Fees	14,071	16,336	2,265	16	18,439	42,213	52,328	10,115	24	36,998
45580 - Equipment Rental	0	0	0	0	2,000	0	1,160	1,160	0	7,160
Total Other Operating Revenue	62,691	66,120	3,430	5	68,380	188,072	290,203	102,131	54	193,710
Total Operating Revenue	19,685,271	20,452,990	767,719	4	18,674,192	62,842,766	64,249,991	1,407,225	2	59,087,763
Personnel Expenses										
Salarîes										
51110 - Salaries & Wages	4,023,042	3,323,823	699,219	17	2,105,350	8,767,486	7,158,402	1,609,083	18	5,932,297
51210 - Paid Time Off	0	302,463	(302,463)	0	191,205	0	765,817	(765,817)	0	666,493
51220 - Holiday Pay	0	51,980	(51,980)	0	55,447	0	108,314	(108,314)	0	160,208
51240 - Other Leave With Pay	0	7,453	(7,453)	0	15,459	0	22,984	(22,984)	0	21,427
51250 - Special Pay	0	64,747	(64,747)	0	106,333	0	224,357	(224,357)	0	173,525
Total Salaries	4,023,042	3,750,465	272,577	7 -	2,473,796	8,767,486	8,279,875	487,611	6	6,953,950
52110 - Overtime	57,091	90,780	(33,689)	(59)	56,906	161,024	209,873	(48,850)	(30)	182,221

Data Date: 10/12/2016 12:20:55PM

For the three months ended September 30, 2016

(Unaudited)

Print Date: 10/12/2016 Print Time: 12:23:36PM Report ID: GL0012

Month to Date Year to Date Variance Variance Prior Year Variance Variance Prior Year Favorable **Favorable** Percent Actual Actual Budget Actual (Unfavorable) Budget Actual Percent (Unfavorable) Benefits \$292 506 \$270,436 \$22,071 8 \$173,142 54110 - FICA Tax \$644,202 \$603 579 \$40,623 6 \$515.322 0 0 o n 54120 - Unemployment Insurance-S n n 16 357 (16.357)n 20.866 34.294 ۵ 34.294 100 13.970 74.303 54130 - Workers Compensation Ins (24)74.328 100 39.736 n 5.843 (5.843)O 1 753 n 54135 - Workers Comp Incident Expense 11.235 (11.235)0 (1.867)54210 - Medical Insurance 349.478 333,101 16,377 5 320.942 1.048.435 991.255 57.179 5 966.012 54220 - Dental Insurance 27,436 26.118 1.318 5 25.342 82.309 78.170 4.139 5 75.936 5 54230 - Vision Insurance 3.376 3.192 184 3.096 10.129 9.532 597 ĥ 9.264 8.615 8.219 395 5 7.683 25.845 54240 - Life Insurance 24.487 1.357 5 23.121 9.584 9.985 54250 - Short Term Disability (400)(4)9.491 28.753 29.741 (3) (989)28,433 694,830 460,818 234,013 34 54310 - Retirement 445,454 1.549.162 1.309.855 239,307 15 1,315,901 54315 - Retiree 174.548 174,150 398 n 209.650 523,645 521.800 1.845 O 629,100 ٥ Λ n Ð 54320 - Amortization of Retireme (100,385)0 0 O 0 Ω n n 54410 - Taxable Benefits 1.375 0 445 (445)0 3.108 0 O (6.147)O 54430 - Accrued Vacation 6 147 (62, 255)(191.817)191.817 n (82.066)Total Benefits 1.594.669 1.285.715 308.954 19 3.986.782 1.049.258 3.404.615 582.167 15 3.542.867 Cap Labor/Burden/OH Recharge 54510 - Capitalized Labor Recha (670,480)(112,548)(557,931)(83)(85,005)(1,452,706)(258.636)(1.194.070)(82)(249.194)0 (37,607)37,607 0 (32,591)0 (95.706)95.706 0 (98.163)54515 - Capitalized Burden Rech (332,360)332,360 0 O (290,862)0 (842, 269)842,269 O (790.898)54599 - OH Contra Total Cap Labor/Burden/OH Recharge (670.480) (482,515)(187, 965)(28)(408, 458)(1,452,706)(1,196,611)(256,095)(18) (1.138, 255)QHP Labor/Burden/OH Recharge 54520 - QHP Labor Recharge (76,164)(2,846)(73,318)(96)(29,371)(165,023)(47.190)(117.833)(71)(91.014)0 (1,156)1.156 0 (13,032)0 (19,845)19.845 0 (40,476)54525 - QHP Burden Recharge 70.995 0 0 54526 - QHP OH Contra Acct (70,995)(15,735)(99,109)99.109 O (40,366)Total QHP Labor/Burden/OH Recharge (76.164)(74.997)(1.167)(2)(58.138)(165,023)(166, 144)1.121 1 (171,857)0 0 0 0 0 0 0 0 0 (52)54530 - MM & JS Labor Recharge O 0 n 0 Ó n n n 52 n 54531 - Joint Studies - Labor C 0 0 0 0 0 (16)54535 - MM & JS Burden Recharge 0 0 Ω n 0 0 0 O 0 16 54536 - Maintenance-Burden

358,710

7

3.113.363

11.297.562

10,531,608

Data Date: 10/12/2016 12:20:55PM

4.928.158

4,569,448

Total Personnel Expenses

Non-Personnel Expenses

DataSource: ARP

9,368,926

7

765.954

For the three months ended September 30, 2016

(Unaudited)

Print Date: 10/12/2016 Print Time: 12:23:36PM

Report ID: GL0012

	<u> </u>		Month to Date					Year to Date		
	Budget	Actual	Variance Favorable (Unfavorable)	Variance Percent	Prior Year Actual	Budget	Actual	Variance Favorable (Unfavorable)	Variance Percent	Prior Yea Actual
Contract Services									· · ·	-
61100 - Temporary Staffing	\$7,800	\$46,411	\$(38,611)	(495)	\$21,998	\$31,610	\$140,381	\$(108,771)	(344)	\$72,304
61110 - Auditing Services	45,000	40,000	5,000	11	40,000	65,000	60,000	5,000	8	98,500
61120 - Legal Services	66,000	(11,050)	77,050	117	55,412	198,000	22,633	175,367	89	143,412
61130 - Services - Professional	1,052,176	1,356,327	(304,151)	(29)	875,398	3,062,628	3,245,880	(183,252)	(6)	2,728,166
61150 - Outside Svs - Other	274,309	282,604	(8,295)	(3)	267,256	829,798	799,313	30,485	4	777,539
61160 - Services - Custodial	2,351,808	2,259,823	91,985	4	1,593,490	7,061,386	6,904,570	156,816	2	4,787,374
61190 - Receiving & Dist Cntr Services	131,429	131,296	133	0	130,912	394,287	392,595	1,692	0	392,440
61990 - OH Contra	0	(235,564)	235,564	0	(189,691)	0	(561,337)	561,337	0	(719,755)
61998 - Capital Proj OH Alloc Co	(271,982)	0	(271,982)	(100)	0	(814,711)	0	(814,711)	(100)) o
Total Contract Services	3,656,540	3,869,847	(213,307)	(6)	2,794,776	10,827,999	11,004,035	(176,036)	(2)	8,279,981
Safety and Security										
61170 - Services - Fire, Police,	495,720	455,279	40,441	8	367,569	1,487,160	1,424,266	62,894	4	1,309,766
61180 - Services - SDUPD-Harbor	2,114,167	1,979,042	135,125	6	1,159,928	4,580,695	4,222,465	358,230	8	3,295,593
61185 - Guard Services	250,000	262,590	(12,590)	(5)	258,709	750,000	810,282	(60,282)	(8)	738,480
61188 - Other Safety & Security Serv	190,000	153,194	36,806	19	122,793	370,000	283,560	86,440	23	279,855
Total Safety and Security	3,049,886	2,850,104	199,782	7	1,908,998	7,187,854	6,740,572	447,282	6	5,623,694
Space Rental										
62100 - Rent	849,288	848,997	291	0	867,915	2,547,863	2,547,465	398	0	2,548,119
Total Space Rental	849,288	848,997	291	<u> </u>	867,915	2,547,863	2,547,465	398	0	2,548,119
Utilities										
63100 - Telephone & Other Commun	35,829	62,269	(26,439)	(74)	32,036	107,554	118,307	(10,753)	(10)	100,769
63110 - Utilities - Gas & Electr	1,135,440	658,713	476,726	42	929,617	3,282,554	2,652,559	629,995	19	2,825,755
63120 - Utilities - Water	96,405	127,986	(31,581)	(33)	91,798	271,674	297,913	(26,239)	(10)	259,604
63190 - OH Contra	0	(9)	9	0	0	0	(586)	586	0	0
Total Utilities	1,267,674	848,960	418,714	33	1,053,452	3,661,782	3,068,193	593,590		3,186,129

Data Date: 10/12/2016 12:20:55PM

For the three months ended September 30, 2016

(Unaudited)

Print Date: 10/12/2016 Print Time: 12:23:36PM Report ID: GL0012

			- Month to Date Variance					Year to Date		
	Budget	Actual	Favorable (Unfavorable)	Variance Percent	Prior Year Actual	Budget	Actual	Variance Favorable (Unfavorable)	Variance Percent	Prior Year Actual
Maintenance										
64100 - Facilities Supplies	\$86,400	\$44,716	\$41,684	48	\$102,791	\$174,100	\$165,597	\$8,503	5	\$170,092
64110 - Maintenance - Annual R	851,060	808,654	42,406	5	756,988	2,568,428	2,600,893	(32,465)	(1)	2,301,622
64124 - Maintenance-Overhead	0	124	(124)	0	45	0	204	(204)	0	(393)
64125 - Major Maintenance - Mat	267,307	453,160	(185,853)	(70)	103,385	717,614	611,184	106,430	15	325,040
64127 - Contract Overhead (co	0	0	0	0	329	0	0	0	0	394
64140 - Refuse & Hazardous Waste	80,000	88,510	(8,510)	(11)	197,601	140,000	156,241	(16,241)	(12)	504,956
Total Maintenance	1,284,767	1,395,165	(110,398)	(9)	1,161,139	3,600,142	3,534,119	66,024	2	3,301,710
Equipment and Systems										
65100 - Equipment & Systems	51,828	25,129	26,699	52	43,011	92,887	85,433	7,454	8	129,458
65101 - OH Contra	(2,464)	(2,863)	399	16	(126)	(7,392)	(3,984)	(3,408)	(46)	(126)
Total Equipment and Systems	49,364	22,266	27,098	55	42,884	85,495	81,449	4,046		129,332
Materials and Supplies										
65110 - Office & Operating Suppl	34,112	44,740	(10,628)	(31)	36,950	96,566	104,373	(7,806)	(8)	100,753
65120 - Safety Equipment & Suppl	5,354	12,009	(6,655)	(124)	7,500	15,786	28,488	(12,702)	(80)	30,671
65130 - Tools - Small	1,250	2,571	(1,321)	(106)	1,418	3,750	8,642	(4,892)	(130)	3,638
65199 - OH Contra	(4,630)	(4,929)	299	6	(2,830)	(14,056)	(10,898)	(3,158)	(22)	(8,748)
Total Materials and Supplies	36,086	54,391	(18,305)	(51)	43,039	102,046	130,605	(28,559)	(28)	126,315
Insurance										
67170 - Insurance - Property	40,726	40,919	(194)	0	37,184	122,177	122,758	(581)	0	111,552
67171 - Insurance - Liability	12,170	11,825	345	3	17,254	36,511	35,475	1,036	3	51,761
67172 - Insurance - Public Offic	11,281	11,255	26	0	11,771	34,793	34,716	78	0	36,262
67173 - Insurance Miscellaneous	13,211	14,608	(1,397)	(11)	(3,363)	41,783	50,710	(8,928)	(21)	39,260
Total Insurance	77,388	78,607	(1,219)	(2)	62,845	235,264	243,659	(8,395)	(4)	238,835

Data Date: 10/12/2016 12:20:55PM

For the three months ended September 30, 2016

(Unaudited)

Print Date: 10/12/2016 Print Time: 12:23:36PM Report ID: GL0012

			Month to Date					Year to Date		
			Variance					Variance		
	Budaat	Actual	Favorable	Variance Percent	Prior Year Actual	Durdmak	A street	Favorable	Variance Percent	Prior Year Actual
	Budget	Actual	(Unfavorable)	reiceili	Actual	Budget	Actual	(Unfavorable)	Percent	Actual
Employee Development and Suppo										
66120 - Awards - Service	\$25,000	\$2,856	\$22,144	89	\$2,198	\$35,000	\$5,611	\$29,389	84	\$8,097
66130 - Book & Periodicals	6,234	5,482	753	12	5,855	19,798	6,385	13,413	68	14,639
66220 - Permits/Certificates/Lic	4,074	1,239	2,835	70	7,784	37,31 1	663	36,648	98	10,348
66260 - Recruiting	1,620	150	1,470	91	2,238	4,860	496	4,364	90	4,486
66280 - Seminars & Training	51,488	30,852	20,636	40	58,876	115,853	74,509	41,344	36	98,036
66290 - Transportation	13,111	12,255	856	7	11,976	40,734	33,574	7,160	18	36,436
66299 - OH Contra	(4,913)	(2,533)	(2,380)	(48)	(1,142)	(14,089)	(7,857)	(6,232)	(44)	(4,282)
66305 - Travel-Employee Developm	34,170	25,148	9,022	26	34,635	65,244	54,154	11,090	17	55,654
66310 - Tuition	5,000	1,923	3,077	62	5,641	15,000	5,012	9,988	6 7	9,286
66320 - Uniforms	5,533	3,691	1,842	33	6,546	14,151	13,339	812	6	18,978
Total Employee Development and Suppo	141,317	81,062	60,255	43	134,607	333,862	185,887	147,975	44	251,678
Business Development										
66100 - Advertising	67,253	84,332	(17,079)	(25)	2,201	166,595	144,017	22,578	14	14,807
66110 - Allowance for Bad Debts	2,500	4,857	(2,357)	(94)	1,258	2,500	4,857	(2,357)	(94)	1,258
66200 - Memberships & Dues	26,090	38,300	(12,210)	(47)	16,595	80,800	110,180	(29,380)	(36)	62,583
66230 - Postage & Shipping	2,487	702	1,785	72	647	7,343	2,445	4,898	67	5,733
66240 - Promotional Activities	90,999	58,305	32,694	36	47,548	135,626	115,979	19,647	14	54,853
66250 - Promotional Materials	16,263	30,428	(14,164)	(87)	4,480	20,291	31,071	(10,780)	(53)	7,772
66300 - Travel-Business Developm	54,627	47,625	7,002	13	14,105	67, 6 61	56,449	11,212	17	28,204
Total Business Development	260,219	264,550	(4,330)	(2)	86,833	480,817	464,998	15,818	3	175,209
Equipment Rentals and Repairs										
66140 - Computer Licenses & Agre	46,000	42,506	3,494	8	47,399	121,250	128,284	(7,034)	(6)	87,409
66150 - Equipment Rental/Leasing	17,592	14,406	3,185	18	18,242	66,870	72,684	(5,815)	(9)	64,529
66160 - Tenant Improvements	70,000	36,002	33,998	49	57,194	200,000	192,356	7,644	4	174,871
66270 - Repairs - Office Equipme	176,773	170,391	6,383	4	170,572	625,590	537,280	88,310	14	394,641
66279 - OH Contra	(33,174)	(7,857)	(25,317)	(76)	(28,951)	(100,964)	(71,966)	(28,998)	(29)	(76,058)
Total Equipment Rentals and Repairs	277,191	255,448	21,743	8	264,457	912,745	858,638	54,107	6	645,392
Total Non-Personnel Expenses	10,949,720	10,569,397	380,323	3	8,420,944	29,975,869	28,859,619	1,116,250	4	24,506,393
Total Departmental Expenses before	15,877,878	15,138,845	739,032	5	11,534,307	41,273,431	39,391,227	1,882,205	5	33,875,319

Data Date: 10/12/2016 12:20:55PM

For the three months ended September 30, 2016

(Unaudited)

Print Date: 10/12/2016 Print Time: 12:23:36PM Report ID: GL0012

			Month to Date				·	Year to Date		
	Budget	Actual	Variance Favorable (Unfavorable)	Variance Percent	Prior Year Actual	Budget	Actual	Variance Favorable (Unfavorable)	Variance Percent	Prior Yea
Depreciation and Amortization							-			
69110 - Depreciation Expense	\$7,686,665	\$7,685,688	\$977	0	\$6,637,342	\$23,073,307	\$23,072,330	\$977	0	\$19,521,077
Total Depreciation and Amortization	7,686,665	7,685,688	977	0	6,637,342	23,073,307	23,072,330	977		19,521,077
Non-Operating Revenue/(Expense)										, ,
Passenger Facility Charges										
. 71110 - Passenger Facility Charg	3,324,662	3,560,595	235,934	7	3,238,342	10,138,772	10,313,346	174,574	2	9,896,623
Total Passenger Facility Charges	3,324,662	3,560,595	235,934	7	3,238,342	10,138,772	10,313,346	174,574		9,896,623
Customer Facility Charges										
71120 - Customer facility charges (Con	2,947,210	3,115,796	168,586	6	2,902,238	9,049,774	9,046,552	(3,222)	0	8,903,586
Total Customer Facility Charges	2,947,210	3,115,796	168,586	6	2,902,238	9,049,774	9,046,552	(3,222)	<u> </u>	8,903,586
Quiter Home Program		•								
71212 - Quieter Home - Labor	0	(2,846)	(2,846)	0	(29,371)	0	(47,190)	(47,190)	0	(91,014)
71213 - Quieter Home - Burden	0	(1,156)	(1,156)	0	(13,032)	0	(19,845)	(19,845)	0	(40,476)
71214 - Quieter Home - Overhead	0	(70,995)	(70,995)	0	(15,735)	0	(99,109)	(99,109)	0	(40,366)
71215 - Quieter Home - Material	(1,073,032)	(94,122)	978,910	91	(1,241,755)	(2,601,239)	(956,549)	1,644,691	63	(3,192,007)
71216 - Quieter Home Program	858,425	156,268	(702,157)	(82)	1,012,207	2,080,993	869,763	(1,211,230)	(58)	2,883,970
71217 - Contract Labor	0	0	0	0	(5,334)	0	(53)	(53)	0	(18,687)
71218 - Contractor Burden	0	0	0	0	(6,789)	0	(68)	(68)	0	(23,784)
71224 - Joint Studies Overhead	0	0	0	0	0	0	0	0	0	(23)
71225 - Joint Studies - Material	(25,000)	0	25,000	100	(7,293)	(75,000)	0	75,000	100	(30,184)
Total Quiter Home Program	(239,607)	(12,851)	226,755	95	(307,101)	(595,246)	(253,051)	342,195	57	(552,571)
Interest Income										
71310 - Interest - Investments	386,575	444,743	58,168	15	206,598	1,165,608	1,041,495	(124,113)	(11)	621,339
71340 - Interest - Note Receivab	164,900	164,900	0	0	172,242	507,596	507,596	0	0	530,005
71350 - Interest - Other	0	(577)	(577)	0	(430)	0	(577)	(577)	0	(430)
71360 - Interest - Bonds	0	0	0	0	0	0	0	0	0	(2,278)
71361 - Interest Income - 2010 Bonds	0	38,215	38,215	0	26,203	0	113,070	113,070	0	77,199
71363 - Interest Income - 2013 Bonds	0	22,849	22,849	Đ	24,885	0	68,642	68,642	0	74,65 4
71365 - Interest Income - 2014 Bond A	0	25,343	25,343	0	44,715	0	75,818	75,818	0	138,127
Total Interest Income	551,475	695,474	143,998	26	474,213	1,673,204	1,806,044	132,840		1,438,617

Data Date: 10/12/2016 12:20:55PM

For the three months ended September 30, 2016

(Unaudited)

Print Date: 10/12/2016 Print Time: 12:23:36PM Report ID: GL0012

	Month to Date				Year to Date					
	Budget	Actual	Variance Favorable (Unfavorable)	Variance	Prior Year Actual	Budget	Actual	Variance Favorable (Unfavorable)	Variance Percent	Prior Year Actual
Interest income BAB's rebate										
71362 - BAB interest rebate	\$385,935	\$385,851	\$(84)	0	\$385,851	\$1,157,805	\$1,157,554	\$(251)	0	\$1,157,554
Total Interest income BAB's rebate	385,935	385,851	(84)	0	385,851	1,157,805	1,157,554	(251)	0	1,157,554
Interest Expense										
71411 - Interest Expense- 2010 Bonds	(2,559,687)	(2,559,687)	0	0	(2,595,983)	(7,679,062)	(7,679,062)	0	0	(7,787,950)
71412 - Interest Expense 2013 Bonds	(1,529,163)	(1,529,163)	0	0	(1,534,550)	(4,587,488)	(4,587,488)	0	0	(4,603,650)
71413 - Interest Expense 2014 Bond A	(1,361,768)	(1,361,768)	0	0	(1,361,768)	(4,085,303)	(4,085,303)	0	0	(4,085,303)
71420 - Interest Expense-Variable Debt	(37,391)	(27,865)	9,526	25	(22,329)	(112,172)	(79,753)	32,419	29	(68,559)
71430 - LOC Fees - C/P	(15,736)	(30,396)	(14,659)	(93)	(26,608)	(47,209)	(89,287)	(42,078)	(89)	(81,660)
71458 - Capitalized Interest	0	453,633	453,633	0	748,704	0	1,382,666	1,382,666	0	2,495,894
71460 - Interest Expense - Other	0	0	0	0	(1,000)	0	0	0	0	(1,000)
71461 - Interest Expense - Cap Leases	(33,616)	(56,480)	(22,864)	(68)	(57,929)	(84,040)	(169,817)	(85,778)	(102)	(174,129)
Total Interest Expense	(5,537,360)	(5,111,725)	425,635	8	(4,851,462)	(16,595,273)	(15,308,044)	1,287,229	8	(14,306,357)
Amortization										
69210 - Amortization - Premium	348,328	348,328	0	0	355,750	1,046,872	1,046,872	0	0	1,069,064
Total Amortization	348,328	348,328	0	0	355,750	1,046,872	1,046,872	0	<u> </u>	1,069,064
Other Non-Operating Income (Expense)										
71510 - Legal Settlement Income	0	0	0	0	2,525	0	0	0	0	2,535
71530 - Gain/Loss On Investments	0	20,324	20,324	0	(94,078)	0	(440,862)	(440,862)	0	(92,829)
71540 - Discounts Earned	0	3,316	3,316	0	3,106	0	6,747	6,747	0	7,400
71610 - Legal Settlement Expense	(833)	0	833	100	0	(2,499)	0	2,499	100	0
71620 - Other non-operating revenue (e	0	5,208	5,208	0	5,186	0	7,583	7,583	0	17,562
Total Other Non-Operating Income (Expense	(833)	28,848	29,681	3,563	(83,261)	(2,499)	(426,532)	(424,033)	(16,968)	(65,332)
Total Non-Operating Revenue/(Expense)	1,779,810	3,010,316	1,230,506	69	(2,114,571)	5,873,408	7,382,741	1,509,333	26	(7,541,184)
Capital Grant Contribution										
72100 - AIP Grants	38,165	(6,078)	(44,243)	(116)	1,823,519	114,496	258,264	143,768	126	7,857,4 25
Total Capital Grant Contribution	38,165	(6,078)	(44,243)	(116)	1,823,519	114,496	258,264	143,768	126	7,857,425
Total Expenses Net of Non-Operating Revenuel (Expense)	21,746,568	19,820,296	1,926,272	9	14,233,559	58,358,835	54,822,552	3,536,283	6	37,997,787
Net Income/(Loss)	(2,061,297)	632,694	2,693,991	131	4,440,633	4,483,931	9,427,438	4,943,507	110	21,089,976

Data Date: 10/12/2016 12:20:55PM

Print Time: 12:23:36PM Report ID: GL0012

Print Date: 10/12/2016

For the three months ended September 30, 2016 (Unaudited)

	Budget		Month to Date Variance Favorable (Unfavorable)	Variance	Prior Year Actual	Budget	Actual	Year to Date Variance Favorable (Unfavorable)	Variance Percent	Prior Year Actual
Equipment Outlay										
73200 - Equipment Outlay Expendi	\$(40,200)	\$(677,591)	\$(637,391)	(1,586)	\$0	\$(80,600)	\$(677,591)	\$(596,991)	(741)	\$484
73299 - Capitalized Equipment Co	0	677,591	677,591	0	0	0	677,591	677,591	0	0
Total Equipment Outlay	(40,200)	0	40,200	100	0	(80,600)	0	80,600	100	484

Data Date: 10/12/2016 12:20:55PM



LET'S GO.

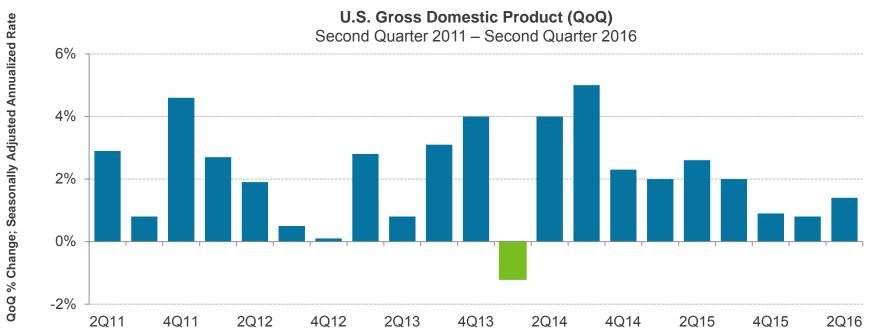
Review of the Unaudited Financial Statements for the Three Months Ended September 30, 2016 and 2015

Presented by:
Scott Brickner, CPA
Vice President, Finance and Asset Management/Treasurer
Kathy Kiefer
Senior Director, Finance & Asset Management

November 7, 2016

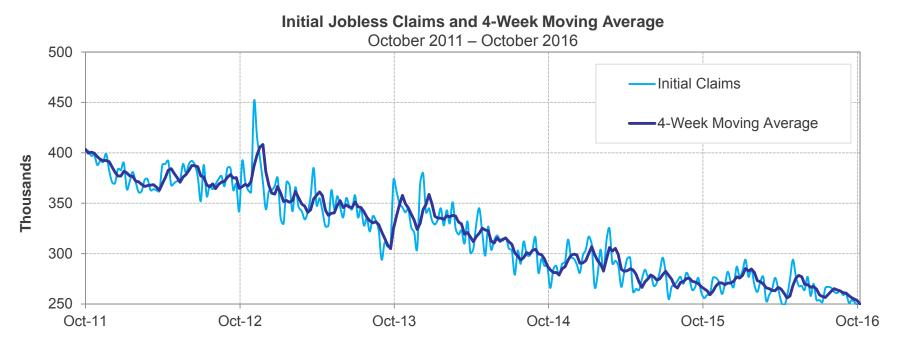
Second Quarter GDP

Second quarter GDP grew at a modest rate of 1.4% (third estimate) up from the 1.1% (second estimate), which reflects an increase in nonresidential fixed investment during the quarter. Second quarter GDP reflected strong contributions from personal consumption, but weak business investment detracted from GDP. Recent forecasts are for slightly higher growth in the third quarter, but growth expectations remain modest.



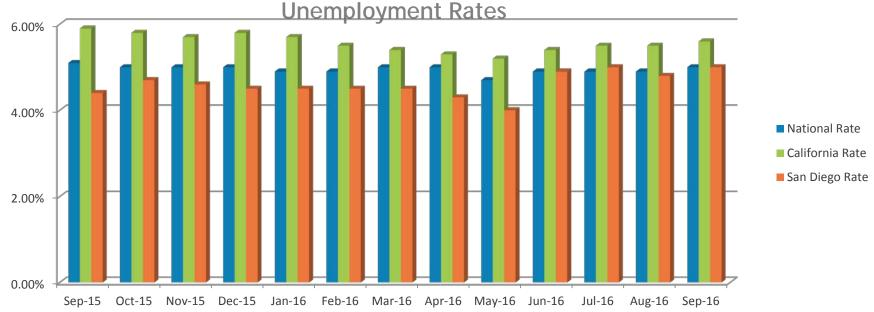
Initial Claims For Unemployment

For the week ending October 8, initial claims for unemployment (seasonally adjusted) remained unchanged at 246,000. The 4-week moving average, which helps smooth out some of the weekly volatility, fell 3,500 to 249,250. The overall level of claims remains low suggesting continued strength in the labor markets. This week marks 84 consecutive weeks of initial claims below 300,000, the longest streak since 1970.



September Unemployment Rates

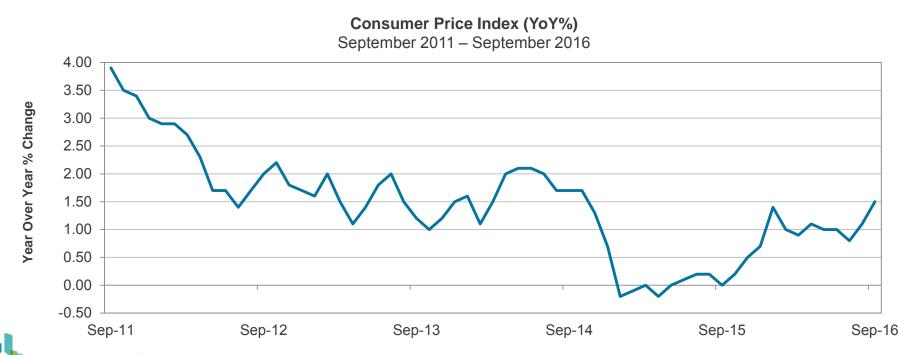
The National unemployment rate rose to 5.0 percent for September. The National U-6 rate remained at 9.7 percent for the month of September. The California unemployment rate also increased its position at 5.6 percent for the month of September, down 0.3 percentage points from one year ago. Locally, San Diego's unemployment rate raised to 5.0 percent, an increase of 0.2 percentage points from August.





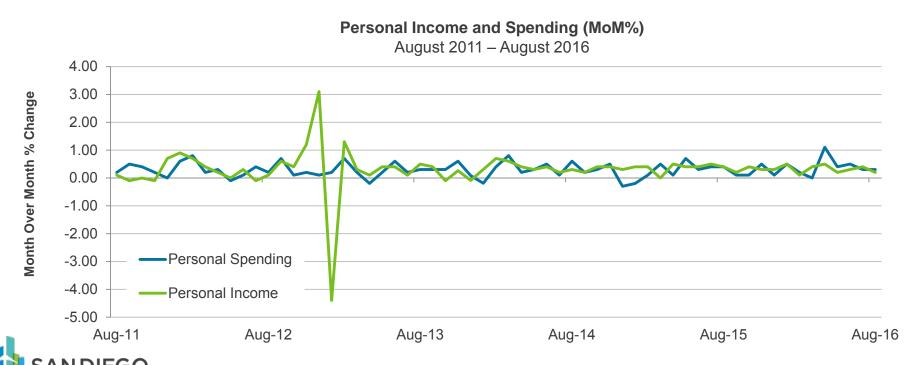
Consumer Price Index

The Consumer Price Index (CPI) for the twelve months ending September rose 1.50%, compared to a 1.01% increase in August. Core CPI, excluding food and energy, was up 2.2% for the twelve months ending September, which was unchanged from the 2.2% increase in August.



Personal Income and Spending

The overall picture for the consumer was unfavorable in August. Personal income rose by only 0.20% in August down from a 0.40% increase in July. Consumer spending remained unchanged in August from 0.30% in July and down from a 0.40% increase in June.



Consumer Confidence Index

The Consumer Confidence Index improved to 104.1 in September, which was much better than expected, and up 3.0 points from August's 101.1 reading, as consumers' assessment of both current and future conditions improved. September's reading was the index's highest reading since September 2015.





Existing Home Sales

Existing home sales fell to a seasonally adjusted annualized rate of 5.33 million units in August, which was down 0.9% from July, but a 0.8% increase from August 2015. Tight inventories, which were down 10.1% from August 2015, and higher median prices, which were up 5.1% from August 2015, were seen as key factors to the decline. Despite the monthly decrease, existing home sales are still on pace for their strongest year since the recession.





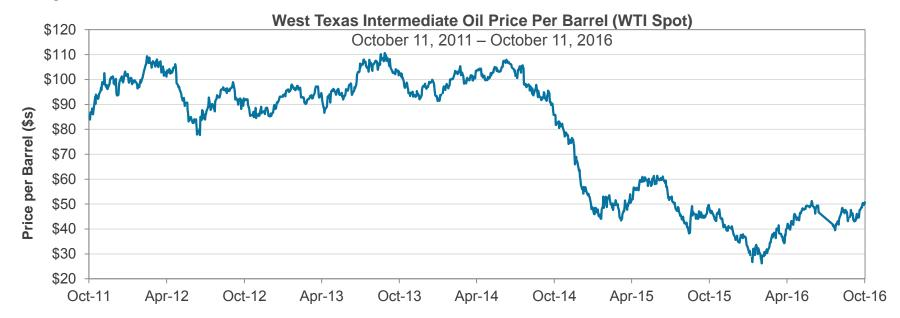
New Home Sales

New homes sales fell by 7.6% in August to a seasonally adjusted annualized rate of 609,000 units. While down for the month, new home sales were up 20.6% compared to August 2015.



Oil Prices

Oil (WTI spot) closed at \$50.72 on October 11, which matched its average price during the past 30 days. Oil prices remain elevated on speculation of a potential OPEC production freeze. However, unless production slows, continued strong supplies are likely to limit further price increases. Oil is up 36.6% year-to-date, but down 1.0% from its 12 month high.





Jet Fuel

Jet fuel (U.S. Gulf Coast Spot) closed at \$1.47 on October 13, which is higher than its 30-day average of \$1.36. The price of jet fuel remains elevated on higher crude prices. Jet fuel is up 43.1% year-to-date, but is 1.5% below its 12-month high.



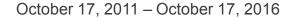




U.S. Equity Markets

The equity markets fell in mid-September as investors took profits and on higher expectations for a rate hike later this year. The equity markets have trended downward in recent weeks as the expectations for the rate hike increased amid hawkish comments from Fed officials and strong economic data. Year-to-date, the DJIA is up 3.80% and the S&P 500 is up 5.09%.







SANDIEGO INTERNATIONAL AIRPOR

Source: Yahoo Finance

Jow Jones Industrial Average

12

Treasury Yields

Over the past five years, longer-term Treasury yields have trended lower on concerns about global economic conditions, continued low inflation expectations, and low global sovereign debt yields. Short-term yields are up modestly on the Federal Funds rate hike in December 2015 and the potential for another rate hike later this year.



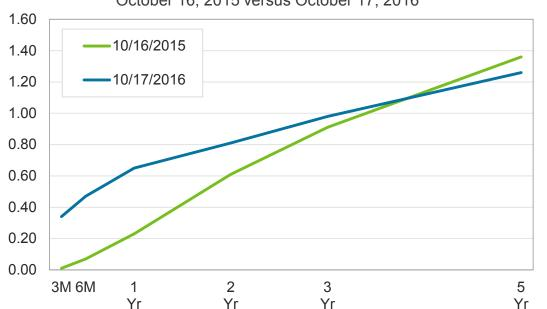


U.S. Treasury Yield Curve Flattens

The yield curve has flattened over the past year, as short-term Treasury yields are up modestly on the hike in the federal funds target rate while longer-term yields have fallen sharply due to global economic concerns, and lowered inflation expectations.

U.S. Treasury Yield Curve

October 16, 2015 versus October 17, 2016



	10/16/15	10/17/16	Change
3-Mo.	0.01%	0.34%	0.33%
6-Mo.	0.07%	0.47%	0.40%
1-Yr.	0.23%	0.65%	0.42%
2-Yr.	0.61%	0.81%	0.20%
3-Yr.	0.91%	0.98%	0.07%
5-Yr.	1.36%	1.26%	(0.10%)
10-Yr.	2.04%	1.77%	(0.27%)
20-Yr.	2.46%	2.19%	(0.27%)
30-Yr.	2.87%	2.52%	(0.36%)

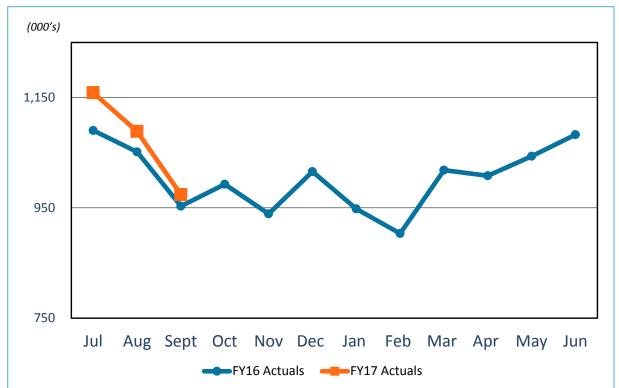




Revenue & Expenses (Unaudited)
For the Month Ended
September 30,2016 and 2015

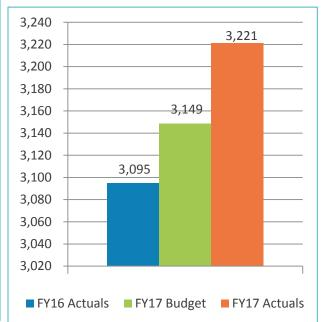


Gross Landing Weight Units (000 lbs)



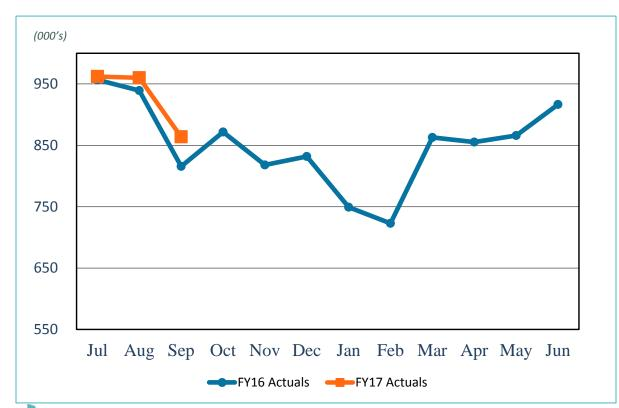


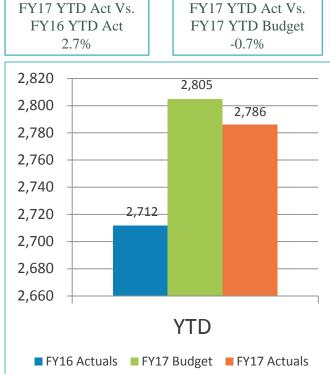
FY17 YTD Act Vs. FY17 YTD Budget 2.3%





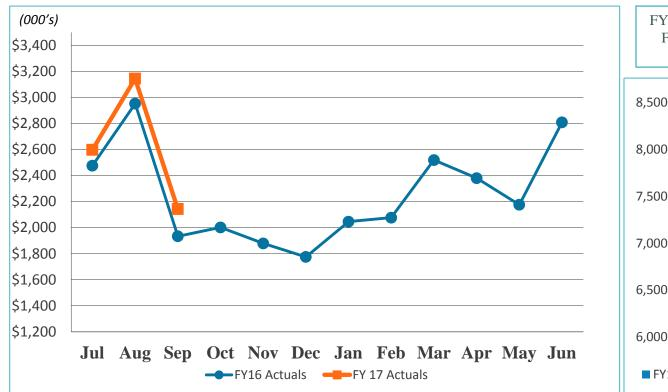
Enplanements





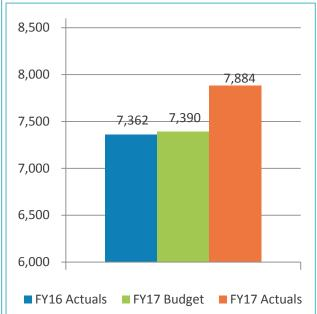


Car Rental License Fees



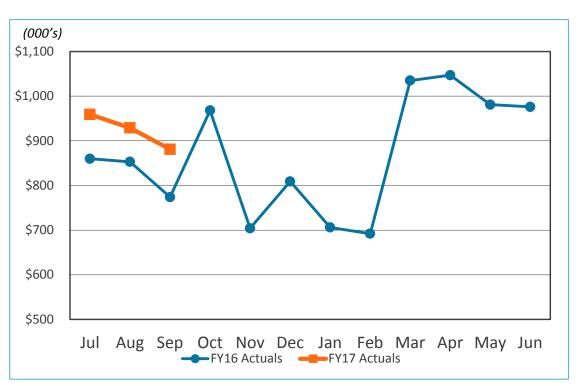
FY17 YTD Act Vs. FY16 YTD Act 7.1%

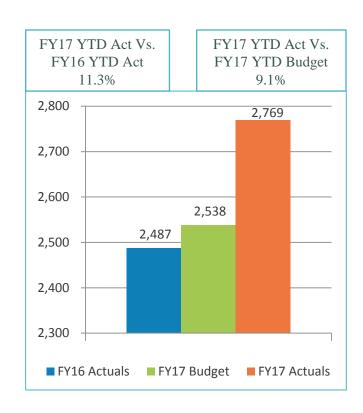
FY17 YTD Act Vs. FY17 YTD Budget 6.7%





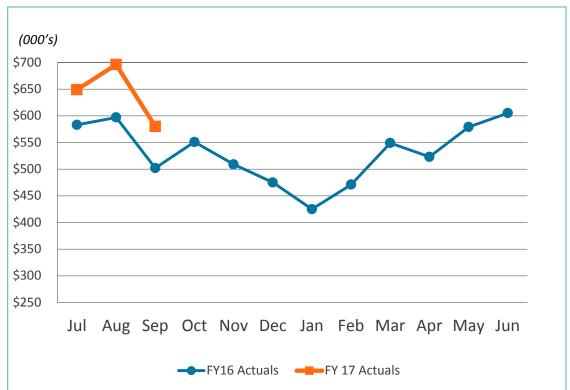
Food and Beverage Concessions Revenue





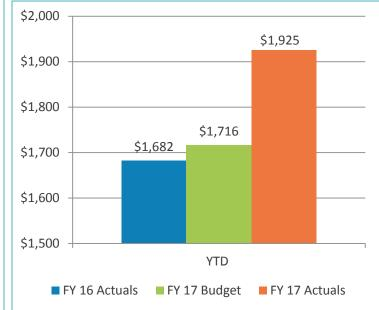


Retail Concessions Revenue



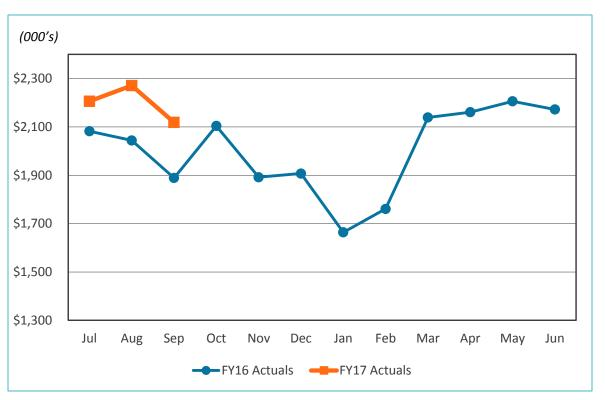
FY17 YTD Act Vs. FY16 YTD Act 14.4%

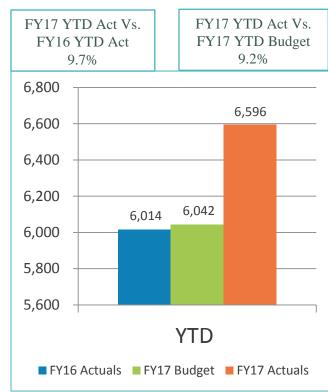
FY17 YTD Act Vs. FY17 YTD Budget 12.2%





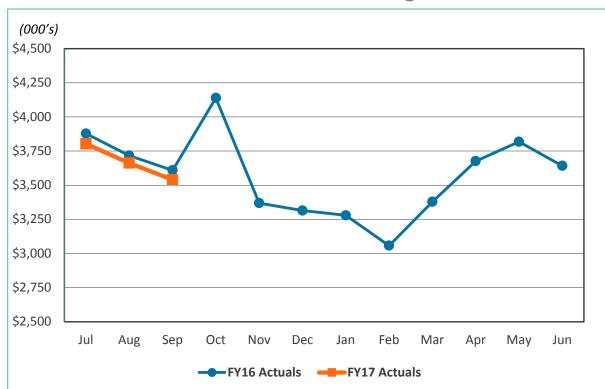
Total Terminal Concessions (Includes Cost Recovery)





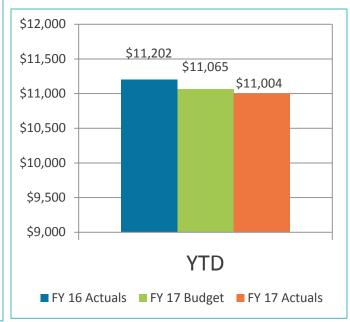


Parking Revenue





FY17 YTD Act Vs. FY17 YTD Budget -0.5%





Operating Revenues for the Month Ended September 30, 2016 (Unaudited)

					Var	riance			
					Fav	orable	%	F	Prior
(In thousands)	Е	Budget	Δ	ctual	(Unfa	vorable)	Change	•	Y ear
Aviation revenue:			<u> </u>						
Landing fees	\$	2,137	\$	2,240	\$	103	5%	\$	2,047
Aircraft parking fees		242		242		-	-		226
Building rentals		4,570		4,520		(50)	(1)%		4,498
Security surcharge		2,488		2,483		(5)	-		2,306
CUPPS Support Charges		104		103		(1)	-		100
Other aviation revenue		133		132		(1)	(1)%		133
Total aviation revenue	\$	9,674	\$	9,720	\$	46	-	\$	9,310



Operating Revenues for the Month Ended September 30, 2016 (Unaudited)

(In thousands)	В	udget	Actua	al	Fav	iance orable vorable)	% Change	Prior Year
Terminal rent non-airline	\$	105	\$ 1	11	\$	6	6%	\$ 112
Concession revenue:								
Terminal concession revenue:								
Food and beverage		789	8	81		92	12%	774
Retail		515	5	80		65	13%	503
Space storage		72		73		1	1%	73
Cost recovery		217	2	07		(10)	(5)%	211
Other (Primarily advertising)		299	3	78		79	26%	 329
Total terminal concession revenue		1,892	2,1	19		227	12%	1,890
Car rental and license fee revenue:								
Rental car and license fees		1,926	2,1	43		217	11%	1,934
Rental car center cost recovery		183	1	87		4	2%	-
License fees-other		347	4	03		56	16%	 415
Total rental car and license fees		2,456	2,7	33		277	11%	 2,349
Total concession revenue	\$	4,348	\$ 4,8	52	\$	504	12%	\$ 4,239

Operating Revenues for the Month Ended September 30, 2016 (Unaudited)

					iance orable	%	Prior
(In thousands)	E	Budget	Actual		orable)	Change	Year
Parking revenue:				- <u> </u>	<u> </u>		
Short-term parking revenue	\$	2,044	\$ 2,017	\$	(27)	(1)%	\$ 2,250
Long-term parking revenue		1,435	1,523		88	6%	1,359
Total parking revenue		3,479	3,540		61	2%	3,609
Ground transportation permits and citations		450	615		165	37%	315
Ground rentals		1,548	1,525		(23)	(1)%	997
Grant reimbursements		18	24		6	33%	24
Other operating revenue		63	66		3	5%	68
Subtotal		5,558	5,770		212	4%	5,013
Total operating revenues	\$	19,685	\$ 20,453	\$	768	4%	\$ 18,674



Operating Expenses for the Month Ended September 30, 2016 (Unaudited)

					Variance	0/	Duinn
(In thousands)	E	Budget	Actual		avorable nfavorable)	% Change	Prior Year
Operating expenses:					<u> </u>		-
Salaries and benefits	\$	4,928	\$ 4,569	\$	359	7%	\$ 3,113
Contractual services		3,657	3,870)	(213)	-	2,795
Safety and security		3,050	2,850)	200	7%	1,909
Space rental		849	849)	-	-	868
Utilities		1,268	849)	419	33%	1,053
Maintenance		1,285	1,39	5	(110)	(9)%	1,161
Equipment and systems		49	22	<u> </u>	28	56%	43
Materials and supplies		36	54	1	(18)	(50)%	43
Insurance		77	79)	(2)	(3)%	63
Employee development and support		141	8		60	43%	134
Business development		260	26	5	(5)	(2)%	87
Equipment rental and repairs		277	256	,)	21	8%	265
Total operating expenses	\$	15,878	\$ 15,139	\$	739	5%	\$ 11,534

Financial Summary for the Month Ended September 30, 2016 (Unaudited)

				Va	ıriance		
				Fa	vorable	%	Prior
(In thousands)	Е	Budget	Actual	(Unfa	avorable)	Change	Year
Total operating revenues	\$	19,685	\$ 20,453	\$	768	4%	\$ 18,674
Total operating expenses		15,878	15,139		739	. 5%	11,534
Income from operations		3,807	5,314		1,507	40%	7,140
Depreciation		7,687	7,686		1_	-	6,637
Operating income (loss)	\$	(3,880)	\$ (2,372)	\$	1,508	39%	\$ 503



Nonoperating Revenues & Expenses for the Month Ended September 30, 2016 (Unaudited)

					Va	riance		
					Fav	vorable	%	Prior
(In thousands)	Е	Budget	A	ctual	(Unfa	avorable)	<u>Change</u>	 Year
Nonoperating revenues (expenses):								
Passenger facility charges	\$	3,325	\$	3,561	\$	236	7%	\$ 3,238
Customer facility charges (Rental Car Center)		2,947		3,116		169	6%	2,902
Quieter Home Program, net		(240)		(13)		227	95%	(307)
Interest income		552		696		144	26%	474
BAB interest rebate		386		386		-	-	386
Interest expense & debt issuance costs		(5,537)		(5,112)		425	8%	(4,852)
Bond amortization		348		348		-	-	356
Other nonoperating revenue (expenses)		(1)		29		30	-	 (83)
Nonoperating revenue, net		1,780		3,011		1,231	69%	2,114
Change in net position before grant contributions		(2,100)		639		2,739		2,617
Capital grant contributions		38		(6)		(44)	(116)%	 1,824
Change in net position	\$	(2,062)	\$	633	\$	2,695	131%	\$ 4,441

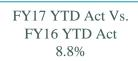
Variance



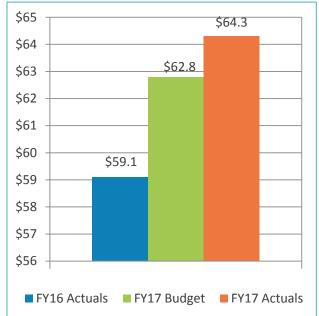
Revenue & Expense (Unaudited) For the Three Months Ended September 30, 2016 and 2015

Monthly Operating Revenue (Unaudited)





FY17 YTD Act Vs. FY17 YTD Budget 2.4%





Operating Revenues for the Three Months Ended September 30, 2016 (Unaudited)

Bu	dget		actual	Fav	orable	% Change		Prior Year
			_			•		
\$	6,911	\$	7,059	\$	148	2%	\$	6,541
	727		727		-	-		678
1	13,738		13,726		(12)	-		13,513
	7,464		7,459		-	-		6,918
	311		311		-	-		302
	407		408		1	-		402
\$ 2	29,558	\$	29,690	\$	132	-	\$	28,354
	\$	727 13,738 7,464 311	\$ 6,911 \$ 727 13,738 7,464 311 407	\$ 6,911 \$ 7,059 727 727 13,738 13,726 7,464 7,459 311 311 407 408	Budget Actual Fav. (Unfar.) \$ 6,911 \$ 7,059 \$ 727 727 727 727 13,738 13,726 7,459 311 311 407 408	Budget Actual Favorable (Unfavorable) \$ 6,911 \$ 7,059 \$ 148 727 727 - 13,738 13,726 (12) 7,464 7,459 - 311 311 - 407 408 1	Budget Actual (Unfavorable) Change \$ 6,911 \$ 7,059 \$ 148 2% 727 727 - - 13,738 13,726 (12) - 7,464 7,459 - - 311 311 - - 407 408 1 -	Budget Actual Favorable (Unfavorable) % Change Favorable (Unfavorable) \$ 6,911 \$ 7,059 \$ 148 2% \$ 727 727 -



Operating Revenues for the Three Months Ended September 30, 2016 (Unaudited)

Variance

			variance		
			Favorable	%	Prior
(In thousands)	Budget	Actual	(Unfavorable)	Change	Year
Terminal rent non-airline	\$ 309	9 \$ 332	\$ 23	7%	\$ 335
Concession revenue:					
Terminal concession revenue:					
Food and beverage	2,538	3 2,769	231	9%	2,487
Retail	1,716	5 1,925	209	12%	1,682
Space storage	210	5 218	2	1%	214
Cost recovery	654	4 630	(24)	(4)%	633
Other (Primarily advertising)	918	3 1,054	136	15%	998
Total terminal concession revenue	6,042	2 6,596	554	9%	6,014
Car rental and license fee revenue:					
Rental car license fees	7,390	7,884	494	7%	7,362
Rental car center cost recovery	549	9 562	13	2%	-
License fees-other	1,056	51,190	134	13%	1,150
Total rental car and license fees	8,99	9,636	641	7%	8,512
Total concession revenue	\$ 15,037	\$ 16,232	\$ 1,195	8%	\$ 14,526

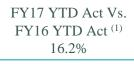
Operating Revenues for the Three Months Ended September 30, 2016 (Unaudited)

Variance

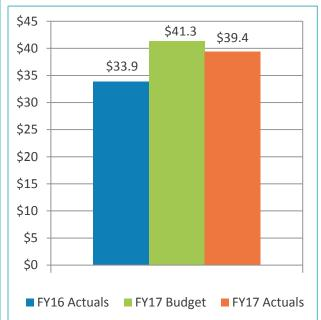
				Fa۱	orable	%		Prior
Budge	et .	Α	ctual	(Unfa	vorable)	Change		Year
\$ 6,7	′53	\$	6,318	\$	(435)	(6)%	\$	7,055
4,3	312		4,686		374	9%		4,147
11,0	165		11,004		(61)	(1)%		11,202
1,9	985		1,989		4	-		1,417
4,6	o46		4,639		(7)	-		2,986
	55		74		18	35%		74
1	88		290		102	54%		194
17,9	39		17,996		57	-		15,873
\$ 62,8	43	\$	64,250	\$	1,407	2%	\$	59,088
•	\$ 6,7 4,3 11,0 1,9 4,6 1 17,9	4,312 11,065 1,985 4,646	\$ 6,753 \$ 4,312	\$ 6,753 \$ 6,318 4,312 4,686 11,065 11,004 1,985 1,989 4,646 4,639 55 74 188 290 17,939 17,996	Budget Actual (Unfa \$ 6,753 \$ 6,318 \$ 4,312 4,686 11,004 1,985 1,989 4,646 4,646 4,639 55 74 188 290 17,939 17,996	\$ 6,753 \$ 6,318 \$ (435) 4,312 4,686 374 11,065 11,004 (61) 1,985 1,989 4 4,646 4,639 (7) 55 74 18 188 290 102 17,939 17,996 57	Budget Actual (Unfavorable) Change \$ 6,753 \$ 6,318 \$ (435) (6)% 4,312 4,686 374 9% 11,065 11,004 (61) (1)% 1,985 1,989 4 - 4,646 4,639 (7) - 55 74 18 35% 188 290 102 54% 17,939 17,996 57 -	Budget Actual (Unfavorable) Change \$ 6,753 \$ 6,318 \$ (435) (6)% \$ 4,312 9% 11,065 11,004 (61) (1)% 1,985 1,989 4 - 4,646 4,639 (7) - 55 74 18 35% 188 290 102 54% 17,939 17,996 57 - -

Monthly Operating Expenses (Unaudited)





FY17 YTD Act Vs. FY17 YTD Budget 4.6%





Operating Expenses for the Three Months Ended September 30, 2016 (Unaudited)

Variance

			variance		
			Favorable	%	Prior
(In thousands)	Budget	Actual	(Unfavorable)	Change	Year
Operating expenses:					
Salaries and benefits	\$ 11,298	\$ 10,532	\$ 766	7%	\$ 9,369
Contractual services	10,828	11,004	(176)	(2)%	8,280
Safety and security	7,188	6,741	447	6%	5,624
Space rental	2,548	2,547	-	-	2,548
Utilities	3,662	3,068	594	16%	3,186
Maintenance	3,600	3,534	66	2%	3,302
Equipment and systems	85	81	4	5%	129
Materials and supplies	102	131	(29)	(28)%	126
Insurance	235	244	(8)	(4)%	239
Employee development and support	334	186	148	44%	252
Business development	481	465	16	3%	175
Equipment rental and repairs	913	859	54	6%	645
Total operating expenses	\$ 41,274	\$ 39,392	\$ 1,882	5%	\$ 33,875

Financial Summary for the Three Months Ended September 30, 2016 (Unaudited)

				Va	ariance		
				Fa	vorable	%	Prior
(In thousands)	E	Budget	Actual	(Unf	avorable)	Change	Year
Total operating revenues	\$	62,843	\$ 64,250	\$	1,407	2%	\$ 59,088
Total operating expenses		41,274	39,392		1,882	5%	33,875
Income from operations		21,569	24,858		3,289	15%	25,213
Depreciation		23,073	23,072		1	-	19,521
Operating income (loss)	\$	(1,504)	\$ 1,786	\$	3,290	219%	\$ 5,692



Nonoperating Revenues & Expenses for the Three Months Ended September 30, 2016 (Unaudited)

				Va	riance		
				Fav	orable/	%	Prior
(In thousands)	B	udget	 Actual	(Unfa	avorable)_	Change	 Year
Nonoperating revenues (expenses):							
Passenger facility charges	\$	10,139	\$ 10,313	\$	174	2%	\$ 9,897
Customer facility charges (Rental Car Center)		9,050	9,047		(3)	-	8,904
Quieter Home Program, net		(595)	(253)		342	57%	(553)
Interest income		1,673	1,806		133	8%	1,439
BAB interest rebate		1,158	1,158		-	-	1,157
Interest expense & debt issuance costs		(16,595)	(15,308)		1,287	8%	(14,306)
Bond amortization		1,046	1,047		-	-	1,069
Other nonoperating revenue (expenses)		(2)	(427)		(425)	-	 (65)
Nonoperating revenue, net		5,874	7,383		1,509	26%	7,541
Change in Net Position before grant contributions		4,370	9,169		4,799	110%	13,233
Capital grant contributions		114	258		144	126%	 7,857
Change in Net Position	\$	4,484	\$ 9,427	\$	4,943	110%	\$ 21,090





Statements of Net Position (Unaudited) September 30, 2016 and 2015

Statements of Net Position (Unaudited)

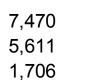
As of September 30, 2	016 and 2015
(In Thousands)	
Current assets:	

Current assets:
Cash and investments
Tenant lease receivable, net of allowance
of 2016: (\$224,210) and 2015: (\$60,720)
Grants receivable
Notes receivable-current portion
Prepaid expenses and other current assets
Total current assets

Total current assets
Cash designated for capital projects and

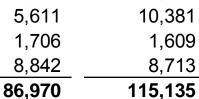
\$





22,411

2016



\$



2015

86,450

7,982

1,609

8,713

26,210

10,381

other

Ctatamanta of Nat Docition (Unaudited)

Statements of Net Position (Unaudited)
As of September 30, 2016 and 2015
(In Thousands)
Restricted assets:
Acotholog about.

2016 2015

57,872

75,007

32,863

149,095

4,000

4,269

3,159

3,119

329,384

Cash and investments:

Bonds reserve

SBD bond guarantee

Bond proceeds held by trustee Passenger facility charges receivable

Customer facility charges receivable OCIP insurance reserve **Total restricted assets**

Passenger facility charges and interest unapplied Customer facility charges and interest applied

68,622

52,594

41,867

250,007

4,000

4,258

2,880

4,273

428,501

Statements of Net Position (Unaudited) As of September 30, 2016 and 2015 (In Thousands)

	2016	2015
Noncurrent assets:		
Capital assets:		
Land and land improvements	\$ 109,974	\$ 72,564
Runways, roads and parking lots	590,772	590,461
Buildings and structures	1,406,154	1,116,137
Machinery and equipment	48,393	15,945
Vehicles	14,810	5,798
Office furniture and equipment	32,336	32,173
Works of art	9,580	3,424
Construction-in-progress	165,539	435,859
	2,377,558	2,272,361
Less: accumulated depreciation	(835,532)_	(752,042)
Total capital assets, net	\$ 1,542,026	\$ 1,520,319



2015

2016

Statements of Net Position (Unaudited) As of September 30, 2016 and 2015 (In Thousands)

	2016		2015
Other assets:			
Notes receivable - long-term portion	\$ 34,630	\$	36,358
Investments - long-term portion	161,700		78,879
Security deposit	350		350
Total other assets	 196,680		115,587
Deferred outflows of resources:			
Deferred pension contributions:	6,137		5,853
Total assets and deferred outflows of resources	\$ 2,183,608	\$ 2	,211,605



Statements of Net Position (Unaudited)

As of September 30, 2016 and 2015
(In Thousands)
Current liabilities

/.	 ododiii		
O	 l.:1:4:		

Current liabilities payable from restricted assets:

Total liabilities payable from restricted assets

Accrued interest on bonds and variable debt

Total current liabilities

Current portion of long-term debt

Curren

Accounts payable and accrued liabilities

Deposits and other current liabilities

43

2015

66,584

5,747

72,331

11,090

16,477

27,567

2016

36,405

8,227

44,633

11,585

16,352

27,937

Statements of Net Position (Unaudited) As of September 30, 2016 and 2015 (In Thousands)

		2016		2015
Long-term liabilities:				
Variable debt	\$	32,581	\$	38,705
Other long-term liabilities		10,426		6,069
Long-term debt - bonds net of amortized premium	1	,279,124	1	,294,930
Total long-term liabilities	1	,322,131	1	,339,704
Total liabilities	1	,394,701	1	,439,602
Deferred inflows of resources				
Deferred pension investment gains		1,807		8,168
Total liabilities and deferred inflows of resources	\$ 1	,396,508	\$ 1	,447,770



Statements of Net Position (Unaudited) As of September 30, 2016 and 2015 (In Thousands)

		2016	 2015
Net Position:			_
Invested in capital assets, net of related debt	\$	360,164	\$ 417,673
Other restricted		180,087	178,151
Unrestricted:			
Designated		22,411	26,210
Undesignated		224,438	141,801
Total net position	_\$	787,100	\$ 763,835





Questions?

中 中 中 中 生 中 生 中 生



San Diego County Regional Airport Authority

Review of the Authority's Investment Report As of September 30, 2016

Presented by: Geoff Bryant Manager, Airport Finance

November 7, 2016

This report is prepared for the San Diego County Regional Airport Authority (the "Authority") in accordance with California Government Code Section 53646, which states that "the treasurer or chief fiscal officer may render a quarterly report to the chief executive officer, the internal auditor, and the legislative body of the local agency within 30 days following the end of the quarter covered by the report."

The investment report was compiled in compliance with California Government Code Section 53646 and the Authority's approved Investment Policy. All investment transactions made in the Authority's portfolio during this period were made on behalf of the Authority. Sufficient liquidity and anticipated revenue are available to meet expenditure requirements for the next six months.

fever them

Scott Brickner, C.P.A.

V.P. Finance & Asset Management / Treasurer San Diego County Regional Airport Authority

Total Portfolio Summary

	Current Period	Prior Period	Change From	
	September 30, 2016	June 30, 2016	Prior	
Book Value (1)	\$419,134,000	\$410,740,000	\$8,394,000	
Market Value (1)	\$419,680,000	\$412,287,000	\$7,393,000	
Market Value%	100.13%	100.38%	(0.25%)	
Unrealized Gain / (Loss)	\$546,000	\$1,547,000	(\$1,001,000)	
Weighted Average Maturity (Days)	402 days	398 days	4	
Weighted Average Yield as of Period End	0.92%	0.91%	0.01%	
Cash Interest Received- Current Month	\$265,000	\$378,000	(\$113,000)	
Cash Interest Received- Quarter-to-Date	\$705,000	\$911,000	(\$206,000)	
Accrued Interest	\$825,000	\$534,000	\$291,000	

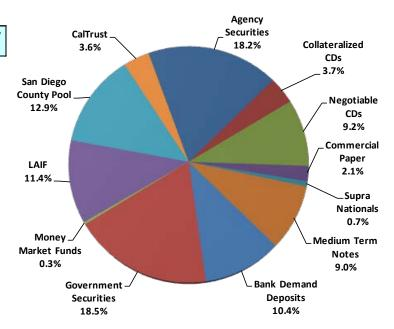
Notes:

(1) Increase in portfolio value is primarily due to operating receipts exceeding operating expenditures.



Portfolio Composition by Security Type

	September 30, 2016		June 30, 2016		
	Market Value	Percent of Portfolio	Market Value	Percent of Portfolio	Permitted by Policy
Agency Securities	\$ 76,317,000	18.2%	\$ 50,680,000	12.3%	100%
Collateralized CDs	15,334,000	3.7%	15,310,000	3.7%	30%
Negotiable CDs	38,509,000	9.2%	42,513,000	10.3%	30%
Commercial Paper	8,970,000	2.1%	13,942,000	3.4%	25%
Supra Nationals	3,000,000	0.7%	3,010,000	0.7%	30%
Medium Term Notes	37,758,000	9.0%	38,698,000	9.4%	15%
Bank Demand Deposits	42,752,000	10.4%	40,247,000	10.0%	100%
Government Securities	78,524,000	18.5%	95,096,000	22.9%	100%
Money Market Funds	1,320,000	0.3%	603,000	0.1%	20%
LAIF	47,882,000	11.4%	47,919,000	11.6%	\$65 million (1)
San Diego County Pool	54,108,000	12.9%	49,092,000	11.9%	\$65 million (2)
CalTrust	15,206,000	3.6%	15,177,000	3.7%	\$65 million (3)
Total:	\$ 419,680,000	100.0%	\$ 412,287,000	100.0%	•



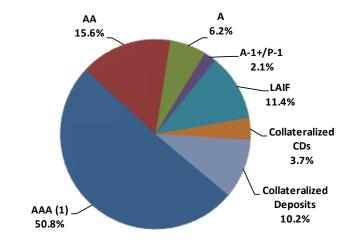
Notes:

- 1.) The \$65 million limit on LAIF is a non-statutory LAIF internal limit. It does not apply to bond proceeds.
- 2.) The San Diego County Investment Pool mirrors the LAIF internal limit and does not apply to bond proceeds.
- 3.) The CalTrust mirrors the LAIF internal limit and does not apply to bond proceeds.



Portfolio Composition by Credit Rating

	September 3	30, 2016	June 30,	2016
	Market Value	Percent of Portfolio	Market Value	Percent of Portfolio
AAA ⁽¹⁾	\$ 213,267,000	50.8%	\$ 198,480,000	48.1%
AA	65,302,000	15.6%	66,147,000	16.0%
A	26,170,000	6.2%	26,242,000	6.4%
A-1+/P-1	8,971,000	2.1%	17,942,000	4.4%
LAIF	47,883,000	11.4%	47,919,000	11.6%
Collateralized CDs	15,334,000	3.7%	15,310,000	3.7%
Collateralized Deposits	42,753,000	10.2%	40,247,000	9.8%
Total:	\$ 419,680,000	100.0%	\$ 412,287,000	100.0%



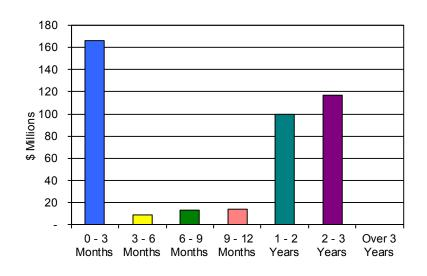
Notes:

1.) Includes investments that have split ratings between S&P (AA+), Moodys (AAA) and Fitch (AAA)



Portfolio Composition by Maturity (1)

	September 3	30, 2016	June 30,	2016
	Market Value	Percent of Portfolio	Market Value	Percent of Portfolio
0 - 3 Months	\$ 166,290,000	39.7%	\$ 172,327,000	41.8%
3 - 6 Months	8,971,000	2.1%	5,815,000	1.4%
6 - 9 Months	12,995,000	3.1%	8,950,000	2.2%
9 - 12 Months	14,326,000	3.4%	13,000,000	3.2%
1 - 2 Years	100,007,000	23.8%	118,052,000	28.6%
2 - 3 Years	117,091,000	27.9%	94,143,000	22.8%
Over 3 Years	-	0.0%	-	0.0%
Total:	\$ 419,680,000	100.0%	\$ 412,287,000	100.0%

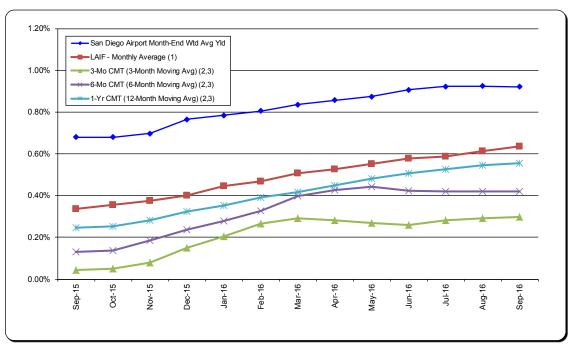


Notes:

1.) The 0-3 Quarter category includes investments held in the LAIF, CalTrust, and the San Diego County Investment Pool.



Benchmark Comparison



Notes:

- 1.) Benchmark data for LAIF is the average monthly effective yield.
- 2.) CMT stands for Constant Maturity Treasury. This data is published in Federal Reserve Statistical Release H.15 and represents an average of all actively traded Treasury securities having that time remaining until maturity. This is a standard industry benchmark for Treasury securities.
- 3.) The CMT benchmarks are moving averages. The 3-month CMT is the daily average for the previous 3 months, the 6-month CMT is the daily average for the previous 6 months, and the 1-year CMT is the daily average for the previous 12-months.



Detail of Security Holdings As of September 30, 2016

Settlement			Maturity		Purchase		Market	Market	Days to	Yield to
Date	Description	Coupon	Date	Par Value	Price	Book Value	Price	Value	Maturity	Maturity
10/16/15	FNMA	1.125	10/19/18	5,000,000	100.550	5,027,500	100.52	5.025.900	749	0.939
08/15/16	FHLB	0.625	08/07/18	4.000.000	99.624	3.985.680	99.61	3.984.400	676	0.808
01/30/13	FNMA	1.030	01/30/18	3,500,000	99.990	3,499,650	99.96	3,498,530	487	1.032
06/24/16	FNMA	0.875	03/28/18	4,450,000	100.099	4,454,406	100.08	4,453,382	544	0.818
06/29/16	FNMA	1.125	06/21/19	10,400,000	100.857	10,497,978	100.42	10,443,160	994	0.833
02/03/16	FNMA	1.375	01/28/19	6,000,000	100.842	6,050,520	101.11	6,066,300	850	1.088
05/16/16	FNMA	1.000	02/26/19	5,000,000	100.116	5,005,800	100.14	5,007,100	879	0.957
04/20/16	FHLB	1.125	04/15/19	8,000,000	100.319	8,020,420	100.44	8,035,520	927	1.016
02/25/16	FHLB	0.875	03/19/18	3,500,000	100.021	3,500,735	100.08	3,502,800	535	0.865
07/08/16	FHLMC	1.250	08/01/19	5,000,000	101.285	5,064,250	100.73	5,036,300	1035	0.824
09/06/16	FNMA	1.000	08/28/19	13,500,000	99.836	13,477,860	99.95	13,493,790	1062	1.056
08/02/16	FNMA	0.875	08/02/19	7,800,000	99.832	7,786,896	99.61	7,769,658	1036	0.932
	Agency Total			76,150,000		76,371,695		76,316,840	884	0.945
07/02/16	East West Bk CD	0.700	07/07/17	10,312,166	100.000	10,312,166	100.00	10,312,166	280	0.700
04/25/16	East West Bk CD	0.500	10/24/16	5,021,472	100.000	5,021,472	100.00	5,021,472	24	0.500
	Collateralized CDs Total			15,333,638		15.333.638		15.333.638	196	0.635
	Collateralized CDs Total			15,333,636		15,333,036		15,333,036	190	0.033
09/11/14	US BK NA CINCIN C/D	1.375	09/11/17	4,000,000	100.000	3,993,560	100.35	4,014,000	346	1.430
03/09/16	US Bank CD	1.060	03/09/18	4,000,000	100.000	4,000,000	100.00	4,000,000	525	1.060
11/17/15	SKANDINAV ENSKD CD	1.480	11/16/17	4,500,000	100.000	4,500,000	100.00	4,500,000	412	1.480
11/18/15	HSBC BK C/D	0.954	11/17/17	4,000,000	100.000	4,000,000	100.00	4,000,000	413	0.954
04/10/15	CANADIAN IMP CD	1.010	04/06/17	5,000,000	100.000	5,000,000	99.94	4,997,150	188	1.010
03/16/16	Toronto Dominion CD	1.720	03/14/18	5,000,000	100.000	5,000,000	100.00	5,000,000	530	1.720
04/27/15	RABOBANK CD	1.070	04/21/17	4,000,000	100.000	4,000,000	99.95	3,997,960	203	1.070
05/29/15	NORDEA BK CD	1.150	05/26/17	4,000,000	100.000	4,000,000	100.00	4,000,000	238	1.150
03/15/16	ROYAL BK CDA Y C/D	1.700	03/09/18	4,000,000	100.000	4,000,000	100.00	4,000,000	525	1.700
	Negotiable CDs Total			38,500,000		38,493,560		38,509,110	375	1.293

Detail of Security Holdings As of September 30, 2016

Settlement	Security		Maturity		Purchase		Market	Market	Days to	Yield to
Date	Description	Coupon	Date	Par Value	Price	Book Value	Price	Value	Maturity	Maturity
04/08/16	BNP PARIBAS FIN DC/P	1.030	01/03/17	4,000,000	99.228	3,969,100	99.75	3,990,080	95	1.038
05/16/16	JP MORGAN SECS DC/P	1.020	02/10/17	5,000,000	99.235	4,961,750	99.61	4,980,500	133	1.028
	Commercial Paper Total			9,000,000		8,930,850		8,970,580	116	1.032
04/21/16	INTER-AMER DEV BANK	1.000	05/13/19	3,000,000	99.714	2,991,420	99.99	2,999,700	955	1.095
	Supranationals			3,000,000		2,991,420		2,999,700	955	1.095
05/12/15	APPLE INC NOTES	1.000	05/03/18	4,000,000	99.121	3,964,840	99.86	3,994,440	580	1.302
01/15/15	BERKSHIRE HATHAWAY	0.553	01/12/18	5,000,000	100.000	5,000,000	100.24	5,011,850	469	0.554
06/06/16	WELLS FARGO CO MTN	2.150	01/15/19	4,600,000	101.427	4,665,642	101.24	4,657,086	837	1.589
07/17/15	GECC MTN	1.625	04/02/18	4,950,000	105.364	4,968,018	101.02	5,000,540	549	1.487
12/28/15	JPM CHASE & CO NT	1.800	01/25/18	5,000,000	99.888	4,994,400	100.41	5,020,350	482	1.855
11/19/14	CHEVRON CORP	1.345	11/15/17	5,000,000	100.199	5,009,950	100.21	5,010,250	411	1.345
02/29/16	CISCO SYSTEMS	1.600	02/28/19	3,000,000	100.330	3,009,900	100.75	3,022,530	881	1.487
02/24/16	IBM CORP NOTES	1.800	05/17/19	3,000,000	100.119	3,003,570	101.44	3,043,200	959	1.761
09/14/15	AMERICAN EXPRESS MTN	1.800	07/31/18	2,980,000	99.759	2,972,818	100.58	2,997,403	669	1.886
	Medium Term Notes			37,530,000		37,589,138		37,757,649	619	1.439



Detail of Security Holdings As of September 30, 2016

Settlement	Security		Maturity		Purchase		Market	Market	Days to	Yield to
Date	Description	Coupon	Date	Par Value	Price	Book Value	Price	Value	Maturity	Maturity
	U.S. Treasury	1.500	12/31/18	15,200,000	100.516	15,295,391	101.50	15,427,392	822	1.325
	U.S. Treasury	0.750	03/31/18	16,050,000	99.477	15,965,988	100.03	16,054,334	547	0.927
	U.S. Treasury	1.250	11/30/18	11,000,000	100.234	11,002,578	100.92	11,101,420	791	1.242
	U.S. Treasury	1.375	02/28/19	2,950,000	100.988	2,979,154	101.27	2,987,554	881	1.047
06/10/15	U.S. Treasury	1.000	05/31/18	15,000,000	99.762	14,964,258	100.40	15,059,250	608	1.082
04/20/16	U.S. Treasury	1.000	09/15/18	4,900,000	100.367	4,917,992	100.40	4,919,698	715	0.845
03/04/16	U.S. Treasury	1.625	03/31/19	5,850,000	101.793	5,954,889	101.90	5,961,267	912	1.031
05/06/16	U.S. Treasury	1.250	10/31/18	6,950,000	101.066	7,024,115	100.91	7,012,967	761	0.816
	Government Total			77,900,000		78,104,365		78,523,881	717	1.076
	East West Bank			104,153	100.000	104,153	100.00	104,153	1	0.350
	East West Bank			17,516,472	100.000	17,516,472	100.00	17,516,472	1	0.350
	US Bank General Acct			20,060,169	100.000	20,060,169	100.00	20,060,169	1	0.000
	Torrey Pines Bank			5,071,716	100.000	5,071,716	100.00	5,071,716	1	0.400
	Bank Demand Deposits			42,752,510		42,752,510		42,752,510	1	0.192
	DREYFUS GOVT INVEST			1,320,259	100.000	1,320,259	100.00	1,320,259	1	0.000
	Money Market Fund			1,320,259		1,320,259		1,320,259	1	0.000
	Local Agency Invstmnt Fd			47,873,495	100.000	47,873,495	100.02	47,882,603	1	0.634
	y			, ,		· · ·		, ,		
	San Diego County Inv Pool			54,167,738	100.000	54,167,738	99.89	54,107,729	1	0.981
	CalTrust			15,205,612	100.000	15,205,612	100.00	15,205,612	1	0.810
						,		,		
	Grand Total			\$ 418,733,252	100.16	\$ 419,134,280	100.13	\$ 419,680,111	402	0.922



Portfolio Investment Transactions

From September 1st, 2016 - September 30th, 2016

Settle	Security	Security			Mature	Call	Unit		
Date	Description	Туре	CUSIP	Coupon	Date	Date	Price		Amount
PURCHASES									
07/08/16	FHLMC	AGCY	3137EADK2	1.250	08/01/19		101.285	\$	5,091,507
07/08/16	FHLB	AGCY	3130A8DB6	1.125	06/21/19		101.034		5,054,356
08/02/16	FNMA	AGCY	3135G0N33	0.875	08/02/19		99.932		7,786,896
08/15/16	FHLB	AGCY	3130A8PK3	0.625	08/07/18		99.642		3,986,236
09/06/16	FNMA	AGCY	3135G0P49	1.000	08/28/19		99.836		13,479,360
								\$	35,398,355
CALLS									
								\$	-
MATURITIES									
08/19/14	GOLDMAN SACHS BANK CD	CD	38147J2L5	0.900	08/12/16		100.000	\$	4,000,000
								\$	4,000,000
DEPOSITS									
08/29/16	SDCIP	SD County	SDCIP	0.890			100.000	\$	5,000,000
	*							\$	5,000,000
								Ψ	0,000,000
WITHDRAWA	LS / SALES / TRANSFERS								
07/08/16	FNMA	AGCY	3135G0ZL0	1.000	09/27/17		100.431	\$	1,712,096
07/08/16	US TREAS NTS	US TREAS NTS	912828TW0	0.750	10/31/17		100.242		3,483,284
07/08/16	BANK OF TOKYO MITS	CP	06538BJP9	0.620	09/23/16		99.867		4,993,369
08/02/16	FHLB	AGCY	3130A6LZ8	0.625	10/26/17		99.975		4,001,667
08/02/16	FNMA	AGCY	3135G0ZL0	1.000	09/27/17		100.347		3,826,380
09/06/16	COCA COLA CORP NOTE	MTN	191216BD1	0.750	11/01/16		100.006		802,131
09/06/16	US TREAS NTS	US TREAS NTS	912828UR9	0.750	02/28/18		99.969		6,113,849
09/06/16	US TREAS NTS	US TREAS NTS	912828UE8	0.750	12/31/17		100.012		6,609,920
								\$	31.542.697



Bond Proceeds Summary

SUMMARY OF 2010, 2013 & 2014 BOND PROCEEDS*

As of:September 30, 2016

(in thousands)

	Ser	ies 2010	Se	ries 2013	S	eries 2014	Total	Yield	Rating
<u>Project Fund</u>									
SDCIP	\$	-	\$	8,383	\$	7,085	\$ 15,468	0.98%	AAAf
1	\$	-	\$	8,383	\$	7,085	\$ 15,468		
Debt Service Reserve & C	Coverage Fund	<u> s</u>							
SDCIP	\$	30,367	\$	33,427	\$	28,791	\$ 92,585	0.98%	AAAf
East West Bank CD		20,979		-		-	20,979	0.80%	N/R
	\$	51,346	\$	33,427	\$	28,791	\$ 113,564		
	\$	51,346	\$	41,810	\$	35,876	\$ 129,032	0.95%	

^{*}Bond proceeds are not included in deposit limits as applied to operating funds



Bond Proceeds Investment Transactions From July1st, 2016 - September 30th, 2016

Settle		Security			Mature	Call	Unit	
Date	Description	Туре	CUSIP	Coupon	Date	Date	Price	Amount
PURCHASES								
							\$	-
							Y	
CALLS								
0.122								
							\$	-
							•	
MATURITIES								
							\$	-
DEPOSITS								
							\$	-
							·	
WITHDRAWA	ALS / SALES							
7/1/2016	First Amer Govt Oblig Fd MM	MM		0.00		_	1.000 \$	3,865,567
8/19/2016	SDCIP (2013 Bonds)	SDCIP		0.96		_	1.000	4,646,223
9/19/2016	SDCIP (2013 Bonds)	SDCIP		0.98			1.000	2,621,725
							\$	11,133,515





Questions?

SAN DIEGO COUNTY REGIONAL AIRPORT AUTHORITY

Item No.

Meeting Date: **NOVEMBER 7, 2016**

STAFF REPORT

Subject:

Pre-Approval of Travel Requests and Approval of Business and Travel Expense Reimbursement Requests for Board Members, the President/CEO, the Chief Auditor and General Counsel

Recommendation:

Pre-approve Travel Requests and approve Business and Travel Expense Reimbursement Requests.

Background/Justification:

Authority Policies 3.30 (2)(b) and (4)(b) require that business expenses reimbursements of Board Members, the President/CEO, the Chief Auditor and the General Counsel be approved by the Executive Committee and presented to the Board for its information at its next regularly scheduled meeting.

Authority Policy 3.40 (2)(b) and (3)(b) require that travel expense reimbursements of Board Members, the President/CEO, the Chief Auditor and the General Counsel be approved by the Executive Committee and presented to the Board for its information at its next regularly scheduled meeting.

The attached reports are being presented to comply with the requirements of Policies 3.30 and 3.40.

Fiscal Impact:

Funds for Business and Travel expenses are included in the FY 2016-2017 Budget.

Environmental Review:

- A. This Board action is not a project that would have a significant effect on the environment as defined by the California Environmental Quality Act (CEQA), as amended. 14 Cal. Code Regs. §15378. This Board action is not a "project" subject to CEQA. Cal. Pub. Res. Code §21065.
- B. California Coastal Act Review: This Board action is not a "development" as defined by the California Coastal Act. Cal. Pub. Res. Code §30106.

Page 2 of 2

Application of Inclusionary Policies: Not applicable

Prepared by:

TONY R. RUSSELL DIRECTOR, CORPORATE & INFORMATION GOVERNANCE/AUTHORITY CLERK

TRAVEL REQUEST

THELLA F. BOWENS

SAN DIEGO COUNTY REGIONAL AIRPORT AUTHORITY OUT-OF-TOWN TRAVEL REQUEST

GENERAL INSTRUCTIONS:

- A. All travel requests must conform to applicable provisions of Policies 3.30 and 3.40.
- B. Personnel traveling at Authority expense shall, consistent with the provisions of Policies 3,30 and 3.40, use the most economical means available to affect the travel.

1, TRAVELER:	
Travelers Name: Thella F. Bowens	Dept: 6
Position: Board Member President/CE	* *************************************
All other Authority employees (does n	ot require executive committee administrator approval)
2. DATE OF REQUEST: 10/28/16 PLANNED DATE	OF DEPARTURE/RETURN: 11/13/16 / 11/15/16
DESTINATIONS/PURPOSE (Provide detailed explan of paper as necessary): Destination: Toronto, Canada Explanation:	ation as to the purpose of the trip- continue on extra sheets Purpose: 24 th Annual Conference - Canadian Council for Public-Private Partnerships - Speaker
 4. PROJECTED OUT-OF-TOWN TRAVEL EXPENSES A. TRANSPORTATION COSTS: AIRFARE OTHER TRANSPORTATION (Taxi, Trains) B. LODGING C. MEALS D. SEMINAR AND CONFERENCE FEES E. ENTERTAINMENT (If applicable) F. OTHER INCIDENTAL EXPENSES TOTAL PROJECTED TRAVEL EXPENSES 	\$ 600.00 \$ 300.00 \$ \$ \$ 100.00
CERTIFICATION BY TRAVELER By my signature	e below, I certify that the above listed out-of-town travel and
associated expenses conform to the Authority's Policies	3.30 and 3.40 and are reasonable and directly related to the
Authority's business. Travelers Signature:	Date: OSON AUG
CERTIFICATION BY ADMINISTRATOR (Mba	re Administrator is the Executive Committee, the Authority
 Clerk's signature is required). By my signature below, I certify the following: I have conscientiously reviewed the above out-o The concerned out-of-town travel and all identific Authority's business and reasonable in comparis The concerned out-of-town travel and all identific Authority's Policies 3.30 and 3.40. 	f-town travel request and the details provided on the reverse. ed expenses are necessary for the advancement of the on to the anticipated benefit to the Authority. ed expenses conform to the requirements and intent of
Administrator's Signature:	Date:
AUTHORITY CLERK CERTIFICATION ON BE	
	· · · · · · · · · · · · · · · · · · ·
(Please leave blank. Whoever clerk's the meeting will insert their nar by the Executive Committee at its (Leave blank and we was	, hereby certify that this document was approved me and title.) meeting.
(Leave blank and we w	rlli insert the meeting date.)

Casey Diane

From:

conference@pppcouncil.ca

Sent:

Friday, October 28, 2016 1:50 PM

To:

Bowens Thella

Cc:

conference@pppcouncil.ca; Casey Diane

Subject:

P3 2016 CONFERENCE CONFIRMATION - COMPLIMENTARY SPEAKER REGISTRATION



P3 2016 CONFERENCE CONFIRMATION COMPLIMENTARY SPEAKER REGISTRATION

October 28, 2016

Registration ID: 15368

Please review the following information for accuracy.

Name on Badge: Thella Bowens

Company:

San Diego County Regional Airport Authority

Address:

3225 North Harbor Drive

Third Floor, Commuter Terminal

San Diego, CA 92101

United States

Tel:

619-400

Fax:

Email:

CC:



BADGES ARE TO BE WORN BY REGISTERED ATTENDEES ONLY. BADGE SHARING IS NOT PERMITTED. Government issued photo ID is mandatory when picking up your name badge.

ACCOMMODATIONS

Need Accommodations? Book at the Sheraton Centre Toronto Hotel and receive the block group rate of \$225/night.

Sheraton Centre Toronto Hotel

123 Queen Street West

Toronto, Ontario M5H 2M9 Tel: 1-416-361-1000

A block of rooms has been reserved at the Sheraton Centre Toronto Hotel at a special conference rate starting at \$225/night, plus applicable taxes and fees.

To book your room, please visit the following link and reserve with booking code CCK13A.

Or call the Sheraton Reservations at 1 888 627 7175 and state that you are with the **«Canadian Council for Public Private Partnership»**, or with group code **CCK13A** to receive the special group rates.

Conference rates are valid until October 28th, 5:00 PM Eastern Standard Time

PARKING

If you are driving to the hotel, there are several parking options available, please visit <u>link</u> for options.

CONFERENCE CANCELLATION POLICY

If you cannot attend the full conference, you may register a replacement from your organization to attend the full conference at no additional cost.

Badge sharing is not permitted and all attendees must be registered.

Written cancellation requests received prior to October 28, 2016 11:59 pm EST, will receive a full refund. A \$500.00 administration fee plus taxes will apply on cancellations received after October 28, 2016.

All cancellations and substitutions must be received in writing to conference@pppcouncil.ca

Regards,

CCPPP Conference Office conference@pppcouncil.ca 416-593-5754 or 1-877-879-3988.

Français (/Program?lang=fr-CA)

f (https://www.facebook.com/PPPCouncil) 💓 (https://twitter.com/pppcouncil)

in (https://www.linkedin.com/company/the-canadian-council-for-public-private-partnerships)



P3 2016 Program

We are pleased to announce our distinguished keynote speakers

at the 24th CCPPP Annual Conference:



Luis Alberto Moreno President, Inter-American Development Bank



Governor Tom RidgeChairman, Ridge Global and First US Secretary of Homeland Security

######FUNDAMENTALS

A One-Day Seminar on the Basics of Public-Private Partnerships

November 14, 2016 | Sheraton Centre Toronto Hotel | Toronto, Canada MORE INFO

(http://www.p3fundamentals.ca)



David MacNaughtonCanada's Ambassador to the United States of America

MONDAY NOVEMBER 14

7:00 Registration & Breakfast

Conference Foyer

7:00 Women's Infrastructure Network Breakfast

BnB

Join McCarthy Tétrault for the WIN breakfast, which will feature a short keynote presentation by Savaun Palvetzian, CEO, CivicAction, about the intersection of infrastructure projects with a city at large and the ways we in the infrastructure sector can contribute to that conversation. Network with colleagues and make new connections. To attend, please RSVP to Jennifer Davies at jdavies@osier.com (mailto:jdavies@osier.com).

Restaurant

8:00 Welcome & Opening Remarks

Grand

Dale Richmond, Chair, The Canadian Council for & Public-Private Partnerships and President & CEO, DERX Inc.

Ballroom

The Hon. John Manley, P.C., O.C., Honorary Chair, The Canadian Council for Public-Private Partnerships and President & CEO, Business Council of Canada

Mark Romoff, President and CEO, The Canadian Council for Public-Private Partnerships

8:20 Remarks from Conference Presenting Sponsor: SNC-Lavalin

Grand

Ballroom

8:25 Keynote Address: To Be Announced

Grand Ballroom

8:50 General Session 1: Delivering the Infrastructure Imperative

Grand Ballroom



The Hon. Kathleen Wynne, Premier of Ontario Moderator: Annette Verschuren, Chair and CEO, NRStor Inc. and former President, Home Depot Canada

This session will include a discussion with Ontario Premier Kathleen Wynne, highlighting the province's ambitious infrastructure plan and how it is being implemented to deliver critical infrastructure for the next generation of Ontarians. Additional details and speakers to be confirmed soon.

8:50-International Café

Sheraton Hall

C

If your company is considering expanding into international markets that may offer P3 opportunities now or in the future, meet with the people on the ground who can assist you in taking your P3 expertise global. See the International Café (Program/International-Cafe) page for details and times.

9:50 Networking Break

Conference Foyer

10:20General Session 2: Urbanization: How Cities Are Shaping Our Future

Grand Ballroom

This panel will bring together urban and private sector leaders to discuss how urbanization is changing our infrastructure needs and focus, and how innovation, technology and private sector finance can be leveraged to create the "city of the future."

Moderator: Gregory Smith, President and CEO, InstarAGF Asset Management Inc.

Panel:

Ken Tanenbaum, Chairman, Kilmer Developments Other speakers to be confirmed

11:40Breakout Sessions

1A - Creating an Innovation Culture in the Transit Sector

Grand Baliroom East

How are transit authorities using innovation to deliver public/commuter transit in the face of increased demands in major urban centres? P3s are one innovative way of delivering the infrastructure and the service but how do transit authorities and planners ensure that a culture of innovation is engrained in the design, development and delivery of mass rapid transit?

Moderator: Kevin Desmond, CEO, TransLink

Panel:

Joshua Schank, Chief Innovation Officer, LA Metro Chris Gauer, Executive Vice President, Civil Infrastructure, Infrastructure Ontario Jason Loos, Director and Head, Partnerships Victoria (Australia)

1B - U.S. P3s through a Municipal Lens

Municipalities in the United States were early adopters of P3s and continue to expand the model into new sectors. Hear from these leading-edge clvic leaders about their successes and challenges in executing P3s and what can be done to foster more activity at the municipal level.

Osgoode Ballroom East

Moderator: **Michael Marasco**, CEO, Plenary Concessions and Director, CCPPP

Panel:

Ed Marquez, Deputy Mayor, Miami Dade County
Diane Barrett, Chief Projects Officer, City and County of Denver
Seth W. Miller Gabriel, Director, Office of Public-Private
Partnerships, District of Columbia

1C - We the North: Fostering P3s in Canada's Remote Sheraton Hall and Aboriginal Communities

Building in Canada's North can create a myriad of challenges from construction risk, unpredictable climate, training issues, and different governance models. The panel will discuss the challenges of executing P3s in the North in a variety of sectors, drawing on the knowledge from projects underway and the leaders who want to get them done.

Moderator: Michael F. Ledgett, Co-Chair National Infrastructure/PPP Practice Group, Dentons Canada LLP

Panel:

Chief David Crate, Fisher River Cree Nation
Stephen Lindley, Vice President, Aboriginal & Northern Affairs,
SNC-Lavalin
Darrell Beaulieu, CEO, Denendeh Investments Incorporated

Elizabeth Pierce, CEO, Quintillion Subsea Operations

1:00 Luncheon

Grand Ballroom

1:30 CCPPP National Awards for Innovation & Excellence in P3s

Grand Ballroom

Join the celebration and hear about Canada's outstanding projects at the 19th Annual CCPPP National Awards for Innovation & Excellence in Public-Private Partnerships.

2:00 Keynote Address: Public-Private Partnerships in Latin America

Grand Ballroom



Luis Alberto Moreno, President, Inter-American Development Bank

The IDB has done extensive research into financing models and the role of the public and private sector in addressing the infrastructure needs of Latin America

and the Caribbean. Mr. Moreno will share his views on the obstacles, challenges and the P3 opportunities in these emerging markets.

2:40 Breakout Sessions

2A - The Long Game: Preparing for Handback

Many of Canada's P3 market fully into the O&M phase so the focus shifts from construction to lifecycle and even handback. With a look at Canadian and UK hospital projects that are deep into the O&M period, what issues need to be considered for these complex projects to ensure that owners and providers maintain both their relationship and their assets in a state of good repair?

Moderator: Anne Stewart, Partner, Blakes LLP

Panel:

John MacCuish, Executive Vice President, Services, Carillion Canada

Doug Wills, General Manager, P3 Operations, Fraser Health **Chris Arthur**, Senior Vice President, Balfour Beatty Investments **Shona Henderson**, Acting Head, Public-Private Partnerships, UK Infrastructure & Projects Authority

Osgoode Ballroom East

2B - Turning on the P3 Taps in the Water/Wastewater Sheraton Hall Sector

Tougher regulations and aging infrastructure has prompted municipalities and First Nations to look for new and innovative ways to procure and deliver water and wastewater systems. This session will discuss early success stories in Canada's water/wastewater P3 sector, international project expertise, and barriers to adopting the best technology to overcome an estimated \$80 billion water infrastructure gap and deliver superior value for money.

Moderator: Stuart Lee, President & CEO, EPCOR Utilities Inc.

Panel:

José Diaz-Caneja, Director General, ACCIONA Agua Jean-François Tremblay, Deputy Minister, Infrastructure and Communities, Government of Canada Mark Rupke, Vice President, Municipal & Commercial Operations, Veolia North America

2C - The Next Big Things in Infrastructure Financing

The financial sector is experiencing one of its biggest shakeups in recent history, with new players and investment vehicles challenging traditional approaches. There is also a strong appetite for stable infrastructure investments. This panel will look at the new models and potential opportunities, such as aboriginal communities, for investors to park their capital.

Moderator: Victoria Turnbull, Managing Director and Co-Head, Infrastructure Finance Canada, RBC Capital Markets

Panel:

JP Gladu, President and CEO, Canadian Council for Aboriginal Business

Mila Lukic, Investment Director, Bridges Ventures Bruce Anderson, Managing Director, Project Finance and Infrastructure, Manulife Financial Corporation Other speaker to be confirmed

3:40 Networking Break

Conference Foyer

4:10 Breakout Sessions

http://www.p3-2016.ca/Program

10/27/2016

Grand

Ballroom East

3A - Airports and the Future of Travel

The megatrend towards large cities and urbanization will ensure airports remain the most important hubs for global passenger and cargo travel. Modern airports help spur economic growth and will need to meet future growth for cargo and passengers. Airports may even become destinations in their own right - tech-heavy terminals that charm and amaze us. How has the P3 model been leveraged to drive these innovations and what does the future hold? What are the benefits and risks associated with privatizing these assets altogether?

Moderator: Ryan Brady, Director of US Operations, Aviation Infrastructure Specialist, BTY Group

Panel:

Stewart Steeves, Chief Executive Officer, LaGuardia Gateway **Partners**

Darija K. Scott, Managing Principal, SCOTT Associates Architects Inc.

Other speakers to be confirmed

3B - Building Smart Infrastructure: P3s in the Digital Sheraton Hall Age

The digital transformation of workplaces has increased the reliance on IT systems to safeguard employees, improve productivity and deliver better services. The sector is seeing increased demand for these system in P3 projects such as hospitals, prisons, and other social infrastructure projects. What are the risks and opportunities that these systems bring to P3 and how does it implicate the financing, construction and operation of projects? Learn from those that have been there and are developing the path forward.

Panel:

Wayne Kent, Vice President and General Manager, Honeywell **Building Solutions**

Jeff Good, Assistant Vice President, Projects, Partnerships BC Bill Bailey, Vice President, Redevelopment, Halton Healthcare Joey Comeau, Vice President, Capital Services, EllisDon Corporation

Osgoode Ballroom East

Е

3C - Ontario Regional Express Rail Program Update & Outlook

Grand Ballroom East

Join Metrolinx and Infrastructure Ontario as they present an update on the Regional Express Rail program and outlook of projects. This is one of the largest infrastructure programs in North America and a top priority for transit in the Greater Toronto and Hamilton area. The information session will involve presentations and provide an opportunity for dialogue about the challenges and opportunities for the market,

6:00 First Night Reception

Art Gallery of

Join fellow delegates, speakers and VIPs at the conference's gala networking event.

Ontario, 317 Dundas St. West

Sponsored by: Aecon Group, Acciona, BMO Capital Markets, Morrison Hershfield, Torys LLP, WSP / MMM Group

8:00 Young Leaders in Infrastructure Reception

Pravda

Vodka Bar,

er- 44 Wellington St. East



Following the Reception, head to YLI's popular afterparty.

TUESDAY NOVEMBER 15

7:15 Breakfast

Conference

Foyer

7:45 CCPPP Annual General Meeting

Grand

Ballroom

East

8:30 Day 2 Opening Remarks

Grand

Partnerships and Partner, Torys LLP

Ballroom

Dale Richmond, former Chair, The Canadian Council for & Public-

Private Partnerships and President & CEO, DERX Inc.

Mark Bain, Chair, The Canadian Council for Public-Private

8:40 Keynote Address & Discussion: Shared Risk: Protecting Critical Infrastructure

Grand Ballroom

Governor Tom Ridge, Chairman, Ridge Global and First US Secretary of Homeland Security



Moderated by: The Hon. John Manley, P.C., O.C., Honorary Chair, CCPPP and President & CEO, Business Council of Canada Governor Ridge says unlike natural disasters or other events that can disrupt commerce and vital services.

cyber-attacks occur every minute of every day in every industry. Whether it is ransomware that can debilitate healthcare systems or hackers targeting sensitive national security information, he says cyber-attacks are becoming more complex and more common. Governor Ridge will address the need to protect and defend critical infrastructure from the daily threat of cyber-attacks.

9:15 General Session 3: Investing in Infrastructure - Global Trends, Challenges and Opportunities

Grand Bailroom

This session will put the spotlight on the evolution of the international market for infrastructure investment. Hear from the leaders of firms with huge global footprints share their views on the P3 state of play around the world and what governments need to do to attract these strategic investments in an increasingly competitive global marketplace.

Panel:

Thierry Déau, Founding Partner, CEO, Meridiam
Olivier Brousse, Chief Executive, John Laing
Lou Serafini, Jr., President & CEO, Fengate Capital Management
and Director, CCPPP

Bruce Hogg, Managing Director, Head of Infrastructure Americas, Canada Pension Plan Investment Board

10:15Networking Break

Conference Foyer

10:35General Session 4: State of the Nation: A Dialogue with Canada's P3 Agencies

Grand Ballroom

With infrastructure investments at the forefront of provincial and federal budgets, what's on the agenda for Canada's P3 agencies and how is the model changing and adapting to market conditions and the need to maximize value for money? What P3 expertise is Canada exporting to both established and emerging markets?

Moderator: **Drew Fagan**, Senior Fellow, Public Policy Forum and C.D. Howe Institute; former Ontarlo Deputy Minister of Infrastructure

Panel:

Ehren Cory, Divisional President, Project Delivery, Infrastructure Ontario

Amanda Farrell, President and CEO, Partnerships BC and Director, CCPPP

John McBride, Chief Executive Officer, PPP Canada Rupen Pandya, President & CEO, SaskBuilds and Director, CCPPP

11:35Speed Networking

Sheraton

If you're looking to expand your contact list, meet industry leaders and new colleagues at this quick-paced networking session.

Hall C

11:50Breakout Sessions

4A - What Happens When Things Go Wrong?

Osgoode Ballroom East

The 't's are crossed. The 'i's are dotted. The risks have been assessed and assigned. The contract has been vetted. Looks great on paper. What could possibly go wrong? Chances are something will go wrong and the question is how does ProjectCo and the public sector owner deal with the unforeseen while making sure the project is still delivered on time and on budget. This panel will discuss real problems that arose on real projects and explore the lessons learned.

Moderator: Sarah Roberts, President, INTECH Risk Management Panel:

Brian Kelsall, Partner, Fasken Martineau DuMoulin LLP
David Bowcott, Global Director – Growth, Innovation & Insight,
Construction and Infrastructure Group, Aon Risk Solutions
Edmund Mahabir, Executive Vice President, PPP Infrastructure
Development & Construction, Carillion Canada Inc.
Paul Hughes, Senior Director, Altus Group

4B - Let's Get Jurisprudential: Hot Topics in P3 Law and Procurement

Grand Ballroom East

This panel of leading legal and procurement experts will discuss trends, new developments, changes and opportunities in P3s. This will include topics such as changes in procurement best practices, conflict of interest, dispute resolution, updates to templates and processes, and more.

Moderator: Tara Mackay, Partner, Torys LLP

Panel:

Marni Dicker, Executive Vice President, General Counsel and Corporate Secretary, Infrastructure Ontario
Catherine Doyle, Partner, Biake, Cassels & Graydon LLP
Timothy J. Murphy, Partner, McMillan LLP
Andrée M. Blais, Partner, Nossaman LLP

4C - Higher Ground: Bringing the P3 Model to Post-Secondary Infrastructure

Sheraton Hall E

Colleges and universities have historically used P3s to build student housing and are now using inventive approaches to deliver other types of campus facilities, such as classrooms and labs, research facilities and athletic spaces. This panel will draw on the global experiences and lessons learned in post-secondary P3s to ensure their success in this growing market.

Panel:

Dan Feitelberg, Vice Chancellor for Planning and Budget, University of California Merced

Dr. Ron Burnett, President and Vice-Chancellor, Emily Carr University of Art + Design

N.W. Bud Purves, President, York University Development Corporation

Kerry Alexander, Investment Programmes Director, Scottish Futures Trust

1:00 Luncheon & Champion Award

Grand Baliroom

1:40 Keynote Address: Canada-US Relations and the Need for Long-Term Economic and Infrastructure Security

Grand Ballroom



David MacNaughton, Canada's Ambassador to the United States of America
Ambassador MacNaughton will discuss the Canada –

Ambassador MacNaughton will discuss the Canada – US relationship moving forward with a new president set to take office on January 20th, 2017. He will also

highlight the benefits both countries enjoy through an ongoing and open dialogue about shared concerns relating to our economic, security and infrastructure needs.



2:20Remarks from Great Lakes Infrastructure Exchange Presenting Sponsor

Grand Ballroom East

2:25Keynote Address: To Be Announced

Grand Ballroom

East

2:45Panel 1 - The State of the P3 Market in the Great Lakes Region

Grand Ballroom East

Alternative approaches to financing and procurement, such as P3s, have the potential to facilitate important infrastructure renewal in the Great Lakes and St. Lawrence Region. The use of these alternative approaches has been mixed on both sides of the border. This panel will explore the state of the P3 market in the region and what policies and regulations would enable more private sector partnerships.

3:30Networking Break

Conference Foyer

3:50Panel 2 - Key Ingredients to Fostering P3s in the **Great Lakes Region**

Grand Ballroom East

Major civil infrastructure projects require the fiscal capacity to build them as well as the long-term financial capacity to operate and maintain the assets for decades. Another important element of large, complex capital projects is the proper management of project risk. This panel will explore the key ingredients to successfully designing and deploying new infrastructure in the region.

Panel:

Dale Bonner, Executive Chairman, Plenary Concessions George Theodoropoulos, Managing Director - Infrastructure, Fengate Capital

Bryan Kendro, Vice President, Development, Star America Infrastructure

4:35Panel 3 - Bi-National P3 Opportunities

Grand Ballroom

East

Infrastructure improvements in the Great Lakes-St. Lawrence Region are essential for robust economic growth and to enhance productivity, with a record of high return on investment. Where is the greatest potential for private sector involvement in modernizing the region's public assets, from the renewal of roads and bridges, drinking water, wastewater systems, to our ports and waterways?

Panel:

Helena Borges, Associate Deputy Minister, Transport Canada Frédéric Brassard, Vice President, Corporate Development & Legal Affairs, Axium Infrastructure George Ghareeb, Vice President, TERRA Engineering Ltd. and Chair, American Society of Civil Engineers' Region 3 Cameron Davis, Senior Advisor to the Administrator, U.S. **Environmental Protection Agency**

5:20Closing Remarks

Grand Ballroom

East

5:30Closing Networking Reception

Conference Foyer

Contact Us at the CCPPP Conference Office by phone at 416-593-5754 or 1-877-879-3988 Email Us at conference@pppcouncil.ca (mailto:conference@pppcouncil.ca)

TRAVEL EXPENSE

APRIL BOLING

SAN DIEGO COUNTY REGIONAL AIRPORT AUTHORITY

TRAVEL EXPENSE REPORT - Board Members

(To be completed within 30 days from travel return date)

Return Date: 9/27/2016

Report Due: 10/27/16

April C. Boling

9/25/2016

Board member name:

Departure Date:

Destination:	Washington, D.C.				O/A/IAO IO					_,,,,,
Please refer to the Authority	Travel and Lodging Expense Reimburg	sement Polic	cy, Article	3, Part 3.4,	Section 3	40, outlinin	g approprie	ate reimbur	sable expe	nses and
approvals. Please attach all r	required supporting documentation. A									
should be explained in the sp	ace provided below. siness Expense Reimbursement Policy	3 30	4	Travel and	l Lodaina E	vnence Re	imhureoma	ant Policy 9	t / t∩	
Dus	iness Expense Netribulsement Folloy	Authority		11aver and		oard Mem			1,-10	
		Expenses (Prepaid by	-11-114							i
		Athty)	SUNDAY 9/25/16	9/26/16	TUESDAY 9/27/16	WEDNESDAY	THURSDAY	FRIDAY	SATURDAY	TOTALS
Daily PerDiem Limitations:				ļ						
**GSA Daily Hotel Rate or		All and the State State of the	325.00	325.00	\$1. Top you do not be	demonstration of the train	West Court Habitati	Prince to the Shift	Suntain of the entire of	
	ainment & Incidentals (ME&I)		69.00		Mar ne S		Jakan Ni			
Air Fare, Railroad, Bus (attach	, , ,		647.20							647.20
Conference Fees (provide cop	y or tiyer/registration expenses)	1,800.00								0.00
Rental Car										0.00
Gas and Oil										0.00
Garage/Parking Mileage - attach mileage form	1									0.00
	· · · · · · · · · · · · · · · · · · ·		20.00	10.49	12.01					0.00 44.39
Hotel - Actual Expense Paid -	s pd.) To/From meetings, airport, etc.		20.00 325.00		13.91				· · · · · · · · ·	44.39
Allowable Hotel (Lessor o			325.00	1	0.00	0:00	0.00	0.00	0.00	650.00
Hotel Taxes Paid	A Actual of COA Allowalice)		47.13	1		0.00	0.00	0.00	0.00	94.26
Telephone, Internet and Fax			77.10	77.10	<u> </u>					0.00
Laundry										0.00
Meals, Entertainment & Inci	identals (M.F&I):	into your hard	200. 70, 40,99		isakukut	***********	218985893	205 PA	BY SEC	0.00
Meals (include tips pd.)	Breakfast	g Partie			21.70	Y S NAVES	19745 F. C.	SHE STATE		
	Lunch	Vini - 1949/19	Color Color and Co		25.22	A 5 1 4 BB 15 41 14 11	area miner being t	7 1 2 2 2 3 4 5	No year 1 prop	
	Dinner		24.16	87.97					F. 1477 (4-7) (4-7)	
	Other Meals						60 V. A. A.	包围装的		
Entertainment (Hospitality)		B-14-2-3-1		415 204		444.F		SUMPLY.		
Tips Paid to Maids, Bellho	ps and other hotel servers				24,750 mol/s	TOUR DOES	MUZNOMI	W. G. 2017年7月		
	tips pd.) To/From meal destinations									
Total Meals, Entertainme	nt & Incidentals	3747.50	24.1€	87.97	46.92	0.00	0.00	0,00	.0,00	
GSA Allowance for M,E&I	l (from above)		69.00	69.00	.69.00	0.00	0.00	0.00	0.00	
Allowable M,E&I (Lessor of	of Actual or GSA Allowance)		24.16	69:00	46.92	0.00	- 0.00	0.00	0.00	140.08
Alcohol is a non-reimbursable	expense									0.00
Miscellaneous: Baggage Fee										0.00
										0.00
										0.00
	Total Expenses	1,800.00	1,782.49	1,170.61	60.83	0.00	0.00	0.00	0.00	1,575.93
							1.5			
				Grand Tri	p Total					3,375.93
					p 1 4 4 4 1					, ,,,,,,,,,,,,,,,,,,,,,,,,,,,,,,,,,,,,,
				Less Cash	Advance	(attach copy o	of Authority ek	A.		
Alcohol is a non-reimbursab	do ovnoneo							· <u>/</u>		4 000 00
						aid by Auth				1,800.00
Give names and business affi	iliations of all persons whose meals we	re paid by tra	veler.		•	itive amount				4 575 00
Fallure to attach required documentation	on will result in the delay of processing reimbursen	nent. If you hav	e any	Due Auth		gative, attac				1,575.93
	acknowledge that I have read, underst									
	mbursement Policy ⁵ and that any purc				will be my	responsibil	lity. I furthe	er certify th	at this repo	ort of travel
expenses were incurred in co	nnection with official Authority busines	is and is true	e and corre	ect.						
Prepared By: L	inda Gehlken			_	Ext.:	Xô	1557		_	
Traveler Signature:	Print/Tyne Name				Date:	10	120/16			
Administratoris signaturo:				=	Deter		/ /		-	
Administator's signature:				-	Date:				~	
ΔΙ	UTHORITY CLERK CERTIFICATION	ON BEHALL	F OF EXE	CUTIVE CO	MMITTEE	(To be co	mpleted b	v Clerk)		
<u></u>									_	
l,	hereby certify tha	ıt this docum	ient was a	pproved by	tne Execu	uve Comm	ntee at it's	meeting or	1	·
Clerk Signature:				- i	Date:				=	
				C:\Us	ers\lgehlken\	Desktop\Trave	el Expense R	eport- A. Boliı	ng_Washingto	on DC

.

SAN DIEGO COUNTY REGIONAL AIRPORT AUTHORITY OUT-OF-TOWN TRAVEL REQUEST

GENERAL INSTRUCTIONS:

Α.	Ali travel	requests must	conform to	applicable	provisions	of Policies	3.30 and	l <u>3,40</u> .
----	------------	---------------	------------	------------	------------	-------------	----------	-----------------

B. Personnel traveling at Authority expense shall, consistent with the provisions of Policies <u>3.30</u> and <u>3.40</u>, use the most economical means available to affect the travel.

1. TRAVELER: Travelers Nam		il Boling				Dept: 2	
Position:	₩ Board Me		President/CEO	Γ Gen. Coι	ınsel		Chief Auditor
	T All other	Authority er	nployees (does not requ	ire executive com	mittee a	dministrator	r approval)
2. DATE OF RI	EQUEST: _	7/13/16	PLANNED DATE OF	DEPARTURE/RE	TURN:	9/25/16	/ 9/28/16
of paper as	necessary): n: Washingto				S.D. Re		tinue on extra sheets
A. TR. B. LO C. ME	ANSPORTA AIRFARE OTHER TR DGING EALS	TION COS	TATION (Taxi, Train, C	\$ ar Rental) \$ \$ \$ \$ \$ \$ \$ \$ \$ \$ \$		650.00 150.00 1200.00 215.00 1,300.00	• • -
E. EN	ITERTAINME HER INCIDE	ENT (If apş ENTAL EX		\$ \$ \$		50.00 3,515.00	- - -
E. EN F. OT	ITERTAINME THER INCIDE TOTAL PE	ENT (If app ENTAL EX ROJECTEI TRAVEL	olicable) PENSES D TRAVEL EXPENSE ER By my signature b	elow, I certify th	at the al	50.00 3,515.00 pove listed	out-of-town travel an
E. EN F. OT CERTIFICA associated exp	TERTAINME THER INCIDE TOTAL PF TION BY penses confo	ENT (If appENTAL EXROJECTE) TRAVEL Dorm to the	olicable) PENSES D TRAVEL EXPENSE ER By my signature b Authority's Policies 3.3	elow, I certify th 0 and <u>3.40</u> and	are reas	50.00 3,515.00 pove listed	d directly related to the
E. EN F. OT	TERTAINME THER INCIDE TOTAL PE TION BY penses confo siness.	ENT (If appENTAL EXROJECTE) TRAVEL Dorm to the	olicable) PENSES D TRAVEL EXPENSE ER By my signature b	elow, I certify th 0 and <u>3.40</u> and	are reas	50.00 3,515.00 pove listed	d directly related to the
E. EN F. OT CERTIFICA associated exp Authority's bus Travelers Sig CERTIFICA Clerk's signatu By my signatu 1. I have 2. The condition Authority's bus Travelers Sig	TTERTAINMETHER INCIDET TOTAL PROTECTION BY TOT	ENT (If appendix ADMINIST ADMINISTRATION TO ADMINISTRATION ADMINIS	Dicable) PENSES D TRAVEL EXPENSE ER By my signature be Authority's Policies 3.3 STRATOR (Where A collowing: wed the above out-of-to-gravel and all identified by sonable in comparison ravel and all identified by the sonable in comparison ravel and all identified by the sonable in comparison ravel and all identified by the sonable in comparison ravel and all identified by the sonable in comparison ravel and all identified by the sonable in comparison ravel and all identified by the sonable in comparison the sonable in comparison ravel and all identified by the sonable in the sonable in comparison ravel and all identified by the sonabl	elow, I certify th 0 and 3.40 and Administrator is well reque expenses are not to the anticipate	are reas D the Execute st and the ecessary ed benefit	50.00 3,515.00 cove listed conable and ate: cutive Comine details purification of the adviit to the Au	didirectly related to the control of
E. EN F. OT CERTIFICA associated exp Authority's bus Travelers Sig CERTIFICA Clerk's signate By my signate 1. I have 2. The condition of t	TERTAINMETHER INCIDET TOTAL PROTECT INCIDENTAL PROT	ENT (If appendix ADMINIST ADMINISTRATION ADMINIS	Dilicable) PENSES D TRAVEL EXPENSE ER By my signature be Authority's Policies 3.3 STRATOR (Where a companies of the above out-of-to-companies of the and all identified a companies on the and all identified and all identi	elow, I certify thou and 3.40 and 4.40 and 5.40 and 6.40	st and the cessary	50.00 3,515.00 cove listed conable and ate: cutive Com the details purification of the advertise to the August are advirements. Date:	didirectly related to the continuous related to the continuous reverse vancement of the athority. The continuous and intent of the continuous relationships.
E. EN F. OT CERTIFICA associated exp Authority's bus Travelers Sig CERTIFICA Clerk's signatu 1. I have 2. The condition Authority Authority's bus Authority's bus Authority's bus Travelers Signatu All have Authority Authority Authority Authority Authority Authority	TERTAINMETHER INCIDETOTAL PROTECTION BY TOTAL	ENT (If appendix ADMINIST ADMINISTRATION TO THE ADMINISTRATION AND ADMINISTRATION ADMIN	Dicable) PENSES D TRAVEL EXPENSE ER By my signature be Authority's Policies 3.3 STRATOR (Where A collowing: wed the above out-of-to-gravel and all identified sonable in comparison ravel and all identified 3.40. ICATION ON BEH	elow, I certify thou and 3.40 and 4.40 and 5.40 and 5.40 and 5.40 and 6.40	st and the ecessary and benefit meto the	50.00 3,515.00 cove listed conable and ate: cutive Com ne details p of for the adverted to the Audre requirement. Date:	didirectly related to the provided on the reversion and intent of the provided and the provided
E. EN F. OT CERTIFICA associated exp Authority's bus Travelers Sig CERTIFICA Clerk's signatu 1. I have 2. The condition Authority Authority's bus Travelers Signatu Authority and the condition Authority Authority and the condition Authority AUTHORIT	TERTAINMETHER INCIDETOTAL PROTECTION BY TOTAL	ENT (If appendix ADMINIST ADMINISTRATION TO THE ADMINISTRATION AND ADMINISTRATION ADMIN	Dilicable) PENSES D TRAVEL EXPENSE ER By my signature be Authority's Policies 3.3 STRATOR (Where a companies of the above out-of-to-companies of the and all identified a companies on the and all identified and all identi	elow, I certify thou and 3.40 and 4.40 and 5.40 and 5.40 and 5.40 and 6.40	st and the ecessary and benefit meto the	50.00 3,515.00 cove listed conable and ate: cutive Com ne details p of for the adverted to the Audre requirement. Date:	didirectly related to the continuous related to the continuous reverse vancement of the athority. The continuous and intent of the continuous relationships.

September 25, 2016

7:00 PM - 9:00 PM

Sunday - Welcome Reception, Sponsored by Kaiser Permanente

Location: Altitude Room (Roof Level), W Hotel Washington DC, 515 15th St NW, Washington, DC 20004

September 26, 2016

7:45 AM - 8:00 AM

Delegation Photo

Location: Great Room (Lower Level), W Hotel Washington DC, 515 15th St NW, Washington, DC 20004

8:00 AM - 9:00 AM

Monday - Breakfast, Sponsored by SDSU

Location: Great Room (Lower Level), W Hotel Washington DC, 515 15th St NW, Washington, DC 20004

Speakers:

• Eileen Braden, VP of Political Affairs, US Chamber

Jack Howard, SVP of Congressional Affairs, US Chamber

9:00 AM - 9:20 AM

Introduction to Hidden Heroes by Senator Elizabeth Dole

Location: W Hotel; 515 15th St NW, Washington, DC 20004 **Meeting Objectives**: Senator Elizabeth Dole makes an important announcement about San Diego's newest designation in regards to her initiative, Hidden Heroes.

9:15 AM - 10:00 AM

The National Security Case for TPP with Jim Arkedis

Location: Great Room, W Hotel Washington DC, 515 15th St NW,

Washington, DC 20004

Meeting With: Jim Arkedis, President, 4DPAC

Meeting Objectives: Jim Arkedis is the President of 4DPAC, a political action committee that supports candidates with internationalist national security platforms, and a specific focus on development. He appears regularly on CNN and MSNBC to comment on security and foreign policy, and has written for the New York Times, Washington Post, and The Atlantic, among others. He will share his expertise through the perspective of TPP,

a major Chamber priority.

POC: Stefanie Benvenuto, Chamber staff

10:00 AM - 10:45 AM

Department of Commerce

Location: 1401 Constitution Ave., N.W., Washington, DC 20230 Entrance: Enter through the main visitor's entrance on 14th street (directly across from the Ronald Reagan Building). Area under construction.

Check-in: Delegates will need a picture ID and will pass through metal detectors. Either Patrick or other DOC staff will escort the group to the meeting room.

Meeting With: John M Anderson; Geri Word, Director of the Office of North America; and SelectUSA Executive Director Vinai Thummalapally

Meeting Objectives:

- · High Level Economic Dialogue (HLED) recent memorialization and plan to transcend Presidential Administrations for a long-term collaborative relationship between the US and Mexico; including the reestablishment of the desert rail line.
- The need to reach significant milestones for Otay Mesa East

POC: Patrick J. Krissek, Mexico Desk Officer, Office of North America, 202-482-4231

U.S. Interagency Council on Homelessness

Location: Cannon House Office Building, Room 122, 27 Independence Avenue SE. Washington D.C. 20003 Meeting With: Matthew Doherty, Executive Director of the United States Interagency Council on Homeless **Meeting Objectives:**

- Introduction to the operation of USICH,
- Discuss intersection of healthcare & homelessnesscoordinated systems and coordinated entry,
- Urge HUD to revise the federal funding formula for homelessness prior to the end of the year.
- Highlight San Diego successes in addressing homelessness.

POC: Kenya Wiggins, kenya.wiggins@usich.gov

10:45 AM - 11:45 AM

Key Education & Workforce Staffers - House Education & Workforce Committee

Location: Longworth House Office Building, Room 1040, 9 Independence Ave SE, Washington, DC 20515

Meeting With: Eunice Ikene & Udochi Onwubiko, Labor Policy Associates

POC: Christine Godinez, (202) 226-2068, christine.godinez@mail.house.gov

11:00 AM - 11:45 AM

General Services Administration

Location: GSA Headquarters, 1800 F Street Rm 1408,

NWWashington, DC 20405

Entrance: Meet Ningurm at the 1800 F St. door where she will escort the group. Photo ID required.

*please arrive no later than 10:45am for security clearance

Speaker: Denise Turner Roth, Administrator

Meeting Objectives:

- General overview and update of the San Ysidro Port of Entry Modernization and Expansion
- Vision and innovative concept of the future Otay Mesa East Port of Entry

10:00 AM - 10:45 AM

POC: Ningrum W Spicer, (202) 316-8367, <u>purwaningrum.spicer@qsa.gov</u>

11:00 AM - 11:45 AM

Rear Admiral Paul D. Pearigen - US Navy

Location: Cannon House Office Building, Room 122, 27 Independence Avenue SE. Washington D.C. 20003 Meeting With: Rear Admiral Paul D. Pearigen of the US Navy. Admiral Pearigen will be assuming command of Navy Medicine West in late 2016.

Meeting Objectives: Introduce Adm. Pearigen to the San Diego business community, learn about his plans for Navy Medicine West and hear high-level overview of latest developments and innovation in military medicine.

11:15 AM - 11:45 AM

Congresswoman Mimi Walters

Location: Cannon House Office Building, Room 236, 27

Independence Ave SE, Washington, DC 20003

Meeting Objectives: Economic Development/Gig Economy

POC: Gabriela Sterling, (202) 225-5611,

gabriela.sterling@mail.house.gov

11:30 AM - 1:00 PM

Monday - Luncheon, Sponsored by Dentons

Location: Denton Offices, 1900 K St NW, Washington, DC 20006

Lunch served at 11:30am Program begins at noon

Speakers: Former Congressman Bill Owens, Ron Kaufman, John Russell IV, Margeaux Plaisted

Meeting Objectives: Our always exciting and informative partners at Denton's bring together a panel of former elected officials, campaign strategists and legislative experts to discuss the 2016 election.

1:00 PM - 1:45 PM

Deputy Secretary Nani Coloretti - Department of Housing & Urban Development

Location: Department of Housing & Urban Development, 451 7th Street S.W., Washington, DC 20410

Meeting With: Nani Coloretti, Deputy Secretary

Meeting Objectives: Highlight the important opportunity the Department has to adopt a new federal formula for homelessness funding, as San Diego has been inadequately funded for decades. Thank the Department for their assistance in extending the Moving to Work program, and identify recent successes of the region including Housing Our Heroes, and the rehab of the Hotel Churchill.

Meeting Lead: Rick Gentry, San Diego Housing Commission

POC: Casimir Peters, <u>Casimir.Peters@hud.gov</u>

1:15 PM - 1:45 PM

Senior Advisor to the Secretary ~ Department of Veterans Affairs

Location: U.S. Department of Veterans Affairs - Central Office, 810 Vermont Ave NW, Washington DC 20420

Meeting With: Matthew Collier, Senior Advisor to the Secretary

Meeting Objectives: Transitioning veterans and Housing & Urban Development-Veterans Affairs Supportive Housing (HUD-VASH) program

POC: Nickole Logan, Executive Assistant, (202) 461-1752; nickole.logan@va.gov

http://www.va.gov/homeless/hud-vash.asp

1:30 PM - 2:15 PM

McKinsey & Company

Location:1200 19th St, NW, Wash, DC 20036 10th floor plaza **Meeting Objectives:** Vivian Riefberg, Senior Partner at McKinsey will discuss dynamics of the Presidential election and share information from McKinsey's Presidential Transition Initiative. Then we will break-out into the following groups.

Speakers:

W. Thomas Dohrmann, Senior Partner
Vivian Riefberg, Senior Partner
Jeff Berg, Partner
Kevin Neher, Partner
Drew Erdmann, Partner
Jon Spaner, Advisor on Homeland Security
Shannon Peloquin, Associate Principal
Ron Ritter, Expert Principal in Service Operations
Alex Kazaks, Expert Principal in Innovation and Technology
Martha Laboissiere, Senior Expert on Education
John Means, Partner

2:00 PM - 2:30 PM

Key NIH/Public Health Staffer - Office of Senator Alexander (TN)

Location: 104 Hart Office Building, Room 725, Washington D.C.

20002

Meeting With: Laura Pence Meeting Objectives:

- Receive update on mental health policy
- Discuss telehealth opportunity
- Review concerns of MACRA implementation
- Discuss public health issues/concerns

POC: Katherinne Bell, (202) 224-1409,

Kathryn_Bell@help.senate.gov

2:15 PM - 3:00 PM

McKinsey & Company Break Out Sessions Location:

Break-Out Sessions:

- Customer Experience (includes travel and tourism)
- Capital Productivity and Infrastructure (airports, seaports, real estate, public transportation, engineering and services, and water and waste)
- Innovation and technology (as applied to the City's aspiration to build the tech economy)
- Smart Cities and Economic Development
- Healthcare
- Education

3:00 PM - 3:45 PM

Brookings Institution - Bilateral Cities Initiative

The <u>Global Cities Initiative</u> (GCI) is a joint project of the Brookings Institution and JPMorgan Chase to help U.S. and international cityregions strengthen their international economic competitiveness and connections for sustained growth and high-quality jobs.

Location: The Brookings Institution - 1755 Massachusetts Ave

NW, Washington, DC 20036, 5th floor

Entrance: At entrance, check-in with security

Speaker: Marek Gootman, Fellow and Director, Strategic

Partnerships & Global Initiatives

POC: Anthony will greet us in the lobby, 202-238-3113

3:00 PM - 4:30 PM

Department of Transportation Presents the Future of Autonomous Vehicles

Location: 1200 New Jersey Ave SE Washington, DC 2059

Meeting With: Greg Winfree, Assistant Secretary for Research and Technology, Mark Rosekind - NHTSA Administrator

Egan Smith, and Kevin Dopart - Intelligent Transportation

Systems - Joint Program Office

Meeting Objectives: The global shift to automous vehicles is moving at a breakneck pace but is confronted with technological, regulatory and legal complications. Representatives from the Office of the Secretary, NHTSA & FHWA will share insights in to policy trends and regulatory development both on the federal and state level. Panelists will also address whether the current federal and state funding methods and structures are driving the innovation regulred.

POC: Nate Turnbull, (202) 413-1008, NTurnbull@connect.org

3:15 PM - 3:45 PM

Deputy Secretary Chris Lu, Department of Labor

Location: Department of Labor, FPB Building, 200 Constitution Ave NW, Washington, DC 20210

Meeting With: Chris Lu, Deputy Secretary

Meeting Objectives:

- Highlight successful initiatives to address increased workforce participation in San Diego
- Discuss the Deputy Secretary's efforts to increase veteran hiring
- Address the issue of disconnected youth in San Diego

POC: Kwanice Jackson, (202)693-6092, jackson,kwanice@dol.gov

4:00 PM - 4:30 PM

US Trade Representative's Office

Location: EEOB 210/2121650 Pennsylvania Avenue N.W., Washington, DC 20502

Entrance: Check in at security checkpoint at the corner of 17th and State place, NW by 3:40 to allow time for security procedures.

Meeting With: Barbara Weisel, Chief Negotiator TPP

Meeting Objectives:

- TPP update, likelihood of passing in lame duck term
- TIIP
- Brexit

POC: Max Oltersdorf, (202)395-9590, Max_L_Oltersdorf@ustr.eop.gov

6:00 PM - 7:30 PM

Monday - Reception Sponsored by Cox

Location: Holeman Lounge, The National Press Club, 529 14th

Street NW (13th Floor), Washington, DC 20045

8:00 PM - 10:00 PM

No-Host Presidential Debate Viewing

Location: Bar Deco, 717 6th St. NW, Washington, DC 20001

10:00 PM - 2:00 AM (September 27, 2016)

Capitol Tour w/ Congressman Vargas

Location: US Capitol

Capitol Tour w/ Congressman Vargas

September 27, 2016

8:00 AM - 9:00 AM

Tuesday - Breakfast

Location: Great Room, W Hotel Washington DC, 515 15th St NW,

Washington, DC 20004

Speaker: Carlos Sada, Mexican Ambassador to the United States

9:30 AM - 10:15 AM

Congressmembers Vargas and Issa

Location: Cannon House Office Building, Room 122, 27

Independence Ave SE, Washington, DC 20003

POC: Christina Reyes (Vargas), (202) 225-

8045, Christina.Reyes@mail.house.gov; Katie Weiss (Issa), (202)

225-3906, Katie.Weiss@mail.house.gov

10:30 AM - 11:00 AM

Key Energy & Water Staffer - Office of Congressman

Peters (CA-52)

Location: Office of Congressman Peters, Cannon House Office Building, Room 122, 27 Independence Ave SE, Washington, DC

20003

Meeting With: K.C. Jaski, Legislative Assistant

POC: K.C. Jaski, (202) 225-0508, KC.Jaski@mail.house.gov

10:30 AM - 11:00 AM

Key Healthcare Staffer - Office of Senator Bill Cassidy

(LA-6)

Location: 703 Hart Senate Office Building, Washington D.C.,

20002

Meeting With: Brenda Destro, Office of Senator Cassidy, Senior

Public Health Policy Advisor

Meeting Objectives: Discussion of Precision Medicine, Mental

Health, IMD Exclusion, and Telehealth.

POC: Jennifer Lauterbach, (202) 224-5824,

Jennifer_Lauterbach@cassidy.senate.gov

10:30 AM - 11:30 AM

Customs and Border Protection

Location: Ronald Regan Building, 4.4A Commissioner's Large Conference Room, 1300 Pennsylvania Ave NW, Washington, DC

20004

Entrance: Use the 14th street entrance. Check in with the guards and call 202-344-2001 for escort.

Meeting With: Executive Assistant Commissioner Todd Owen **Meeting Objectives:**

- Update on the creation of a consolidated North American Trusted Traveler Program (Nexus, SENTRI, Global Entry)
- Simplifying the addition of a new vehicle for existing SENTRI/Global Entry users by removing this requirement or significantly reducing the approval time
- Construct a rail port of entry at Tecate which includes a preinspection facility
- Continue to work with the region to advance planning and construction of the Otay Mesa East POE
- Update on technology improvements at ports of entry to increase efficiency
- We also continue to support business hours expansion at the Tecate POE and increased staffing at our air and sea ports.

POC: Danyelle McDowell

10:30 AM - 11:30 AM

10:45 AM - 1:00 PM

The State of San Diego's Military - Briefing by Dentons

Location: W Hotel, 515 15th St NW, Washington DC 20004 **Meeting Objectives:** Hear from defense lobbying professionals about how San Diego's businesses and military installations are keeping the country safe. Will include expectations about the future of defense policy, and the businesses that contract with our major military institutions.

National Cybersecurity & Communications Integration Center

Location: National Cybersecurity & Communications Integration Center, 1110 North Glebe Road, Arlington, Virginia 22201

Meeting With: Senior Staff

Meeting Objectives: The National Cybersecurity and Communications Integration Center is a 24x7 cyber situational awareness, incident response, and management center that is a national nexus of cyber and communications integration for the Federal Government, intelligence community, and law enforcement.

Important Note: The facility is approximately 20 minutes from the W by taxi. Due to the classified nature of the NCCIC, access is available to U.S. Citizens only (not open to Foreign Nationals). The closest metro station is the Ballston stop on the orange line. All visitors will be required to present a valid government-issued photo identification. Please allow 10 minutes to clear security. Upon clearing security, proceed to the 7th Floor for the tour and briefing.

POC: Nate Turnbull, Cell: (202) 413-1008,

NTurnbull@connect.org

Deputy Secretary Victor Mendez, Department of Transportation

Location: U.S. Department of Transportation (Lincoln Room-9th Floor), 1200 New Jersey Ave SE Washington, DC 20590 Entrance: The main visitor's entrance is located in the West Building, on New Jersey Avenue and M Street (next to the Starbucks). Upon entering the lobby, please proceed to the security desk and inform them that you have a meeting with the Deputy Secretary. A member of our team meet you downstairs and escort you to the meeting location. Additionally, please remember to arrive at least 10 minutes prior to your meeting to allow enough time to check-in and go through security. If you would like more information on directions to our building as well as parking or metro information please visit https://www.transportation.gov/directions.

Meeting With: Victor Mendez, Deputy Secretary

POC: Deva Tucker, 202 430 8053, Deva.Tucker@dot.gov

12:00 PM - 1:00 PM

Tuesday - Luncheon, Sponsored by Kaiser Permanente

Location: Kaiser Permanente Center for Total Health, 700 2nd St

NE, Washington, DC 20002

Speaker: Jeff Roe, Founder & Principal, Axiom Strategies Meeting Objectives: Join us to hear from Jeff Roe, the former campaign manager for Senator Ted Cruz's 2016 Presidential race. Roe is the Founder and Principal of Axiom Strategies, one of the fastest growing firms in Washington, DC. He'll provide a unique insight into the Republican Primary of 2016 and an exciting look

ahead to November.

1:15 PM - 1:45 PM

Key Small Business & Jobs Staffer - Office of Congressman Issa

Location: Cannon House Office Building, Room 122, 27 Independence Ave SE, Washington, DC 20003 Meeting With: Legal Fellow and 1st Lt J. Michael O'Neill, USMC

POC: Michael O'Neill, (202) 713-7328, michael.oneill@mail.house.gov

2:00 PM - 2:30 PM

Congress Members Peters, Davis & Hunter

Location: Cannon House Office Building, Room TBD, 27 Independence Ave SE, Washington, DC 20003 Meeting With: Rep. Peters, Rep. Davis & Rep. Hunter POC: Baillee Brown (Peters), Cynthia Patton (Davis); Liz Argo

(Hunter)

2:00 PM - 3:00 PM

Department of State

Location/Entrance: 2201 C Street NW, which is the main entrance to the State Department.

*Please arrive by 1:30pm for clearance.

Meeting With: John Creamer, Deputy Assistant Secretary Meeting Objectives:

 Overview of the administration's successes & future challenges with regard to U.S. relations with Mexico (lessons learned, policy recommendations/advice for next administration).

•	Overview of the U.SMexico relationship with particular
	emphasis on the State Department's role in promoting
	cross-border trade as well as building more efficient border
	Infrastructure.

2:00 PM - 3:30 PM	Hidden Heroes Press Conference/Elizabeth Dole Foundation
	Location: Capitol Visitors Center Auditorium, 1st St NE, Washington, DC 20515
3:00 PM - 3:30 PM	Key Health Staffer - Office of Senator Feinstein Location: 104 Hart Office Building, Room 331, Washington, DC 20002
	Meeting With: Megan Thompson, Legislative Assistant
	POC: Megan Thompson, (202) 223-3841,
	Megan_Thompson@feinstein.senate.gov
3:00 PM - 3:30 PM	Key Water Staffer - Office of Congressman Vargas (CA-51)
	Location: Cannon House Office Building, Room 122, 27
	Independence Ave SE, Washington, DC 20003
	Meeting With: Aaron M. Allen, Senior Legislative Assistant
	POC: Aaron M. Allen, (202) 225-8045,
	Aaron.Allen@mail.house.gov
3:00 PM - 4:00 PM	Dangelmont of Houseland Green tr
1100111	Department of Homeland Security Meeting With: Alan Bersin, Assistant Secretary
	Addit Dersin, Assistant Secretary
3:30 PM - 4:00 PM	Key Military & Veterans Staffer - Office of Congressman Peters (CA-52)
	Location: Cannon House Office Building, Room 340, 27
	Independence Ave SE, Washington, DC 20003
	Meeting With: Sterling McHale, Legislative Alde, House Veterans Affairs Committee
	POC: Sterling McHale, (202) 225-0508 (office),
	Sterling.McHale@maíl.house.gov
3:30 PM - 4:15 PM	Clean Energy Briefing from Leading Think Tank - Third Way
	Location: Cannon House Office Building, Room 122, 27 Independence Ave SE, Washington, DC 20003
	Meeting With: Ryan Fitzpatrick, Deputy Director of the Clean Energy Program
	http://www.thirdway.org/about/team/ryan-fitzpatrick
4:00 PM - 4:30 PM	
7,00 FM - 4,50 PM	Congressmember Joe Wilson (SC-2) - Armed Services

Committee

20515

Location: 2229 Rayburn House Office Building, Washington DC

Meeting Contact: Emily Saleeby, 202.225.2452

White House Biotech Regulation Roundtable/White House Office of Science & Technology Policy

Location: White House Eisenhower Executive Office Building, Room 460, 1600 Pennsylvania Ave NW, Washington, DC 20515

Meeting Objectives: Each of the Federal regulatory agencies
(USDA, HHS & EPA) with jurisdiction over biotechnology products have developed regulations and guidance under each of their existing laws, resulting in a complex system for assessing and managing health and environmental risks of the products of biotechnology. The White House recently initiated a process to modernize the Federal regulatory system for biotechnology. Members of the Office of Science and Technology Policy overseeing the modernization will brief the San Diego delegation on framework for the modernization and process for building a long-term strategy to ensure that the Federal regulatory system protects public health while promoting innovation.

POC: Nate Turnbull, cell: (202) 413-1008,

NTurnbull@connect.org

IMPORTANT NOTE: full security details required.

5:30 PM - 7:00 PM

Tuesday - Reception sponsored by Charter

Location: Mexican Cultural Institute, 2829 16th St NW,

Washington, DC 20009

September 28, 2016

8:00 AM - 9:00 AM

Wednesday - Breakfast - Closing Session

Location: Great Room, W Hotel Washington DC, 515 15th St NW, Washington, DC 20004

Speakers: Gerrit Lansing, Chief Digital Officer, Republican National Committee & Mike Moschella, Director, DKC Analytics Meeting Objectives: An exciting overview from national campaign experts that explains the new and innovative ways data and technology are impacting campaigns and elections.

Thank you for submitting your application. If you don't receive a confirmation email in the next hour, please contact eventregistration@sdchamber.org.

You will be notified when your application is approved, at which point your card will also be charged.

You can modify your application by clicking the "MODIFY" button above. Please save your confirmation number below so that you may access and modify your agenda and information at a later time.

General Options

Name:

Catherine April Boling

Title:

Board Member

Company:

San Diego County Regional Airport Authority

Address:

3225 N. Harbor Drive

San Diego, California 92101-1045

USA

Confirmation Number:

ZDNX8QPHGC7 (needed to modify your registration)

Event Title:

San Diego Regional Chamber Mission to Washington, D.C.

Location:

W Hotel Washington DC

515 15th St. NW

Washington, District of Columbia 20004

Date:

09/25/2016

Time:

7:00 PM

Current Registration Details

Catherine April Boling

	**) 1/2/1 1/2/2 1/	***************************************
Date and Time	Session	Cost
09/25/2016 7:00 PM	Sunday - Welcome Reception	
09/26/2016 8:00 AM	Monday - Breakfast	Fil
09/26/2016 12:00 PM	Monday - Luncheon	
09/26/2016 5:00 PM	Monday - Reception	part .
09/27/2016 8:00 AM	Tuesday - Breakfast	
09/27/2016 12:00 PM	Tuesday - Luncheon	
09/27/2016 6:00 PM	Tuesday - Reception	

Pending Order Summary

Order				
Date	Payment Method	Amount Ordered	Pending Payment	Pending Balance
07/27/2016 ET	Visa	\$1,800.00	\$1,800.00	\$0.00

m m 1 1 2 5 m 1 1 1 2 1000 141 1 10 41 50 7/07/0016

TRAVELTRUST

Traveltrust Corporation 374 North Coast Hwy 101, Suite F Encinitas, CA 92024 Phone: (760) 635-1700



Tuesday, 26JUL 2016 12:51 PM EDT

Passengers: CATHERINE APRIL BOLING (02)

Agency Reference Number: IHQSRI

Click here to view your current itinerary or ETicket receipt on-line: tripcase.com

American Airlines Confirmation IHQSRI

Please review your itinerary and report any discrepancies to Traveltrust within 24hrs of receipt Be sure to visit www.traveltrust.com for additional travel information

You are a valued client and we want to do everything possible to make your trip enjoyable and worry free. Because the unexpected can occur, we offer the Travel Insured Plan. It has excellent benefits and combines insurance coverage with Emergency Hotline Services. Please click the following link for a free quote or more information. Click Here (Currently Available For U.S. Departures Only)

AIR Sunday, 25SEP 2016

American Airlines

From: San Diego CA, USA To: Phoenix AZ, USA

Stops: Nonstop

Seats: 16F

Equipment: Airbus A321 Jet

DEPARTS SAN TERMINAL 2 - ARRIVES PHX TERMINAL 4

Frequent Flyer Number:

WINDOW SEAT CONFIRMED

American Airlines Confirmation number is IHQSRI

AIR Sunday, 25SEP 2016

American Airlines

From: Phoenix AZ, USA

To: Washington Reagan Natl DC, USA

Stops: Nonstop

Seats: 17F

Equipment: Airbus A321 Jet

DEPARTS PHX TERMINAL 4 - ARRIVES DCA TERMINAL C

Frequent Flyer Number

WINDOW SEAT CONFIRMED

American Airlines Confirmation number is IHQSRI

AIR Tuesday, 27SEP 2016

American Airlines

From: Washington Reagan Natl DC, USA

To: Philadelphia PA, USA

Stops: Nonstop

Seats: 14A

Flight Number: 0567 Depart: 06:25 AM

Arrive: 07:49 AM

Duration: 1 hour(s) 24 minute(s)

Status: CONFIRMED

Miles: 304 / 486 KM

Class: N-Coach/Economy



Class: S-Coach/Economy

Flight Number: 0595 Depart: 08:47 AM

Arrive: 04:16 PM

Duration: 4 hour(s) 29 minute(s)

Status: CONFIRMED

MEAL: FOOD FOR PURCHASE

Miles: 1964 / 3142 KM

The second se

Flight Number: 2041

Depart: 04:03 PM Arrive: 05:07 PM

Duration: 1 hour(s) 4 minute(s)

Status: CONFIRMED

Class: S-Coach/Economy

Miles: 127 / 203 KM

Equipment: EMBRAER EMB

DEPARTS DCA TERMINAL C Frequent Flyer Number:

WINDOW SEAT CONFIRMED

American Airlines Confirmation number is IHQSRI

AIR Tuesday, 27SEP 2016

American Airlines

From: Philadelphia PA, USA To: San Diego CA, USA

Stops: Nonstop Seats: 17F

Equipment: Airbus A321 Jet ARRIVES SAN TERMINAL 2 Frequent Flyer Number:

American Airlines Confirmation number is IHQSRI

Flight Number: 0755 Class: S-Coach/Economy

Depart: 06:10 PM Arrive: 08:57 PM

Duration: 5 hour(s) 47 minute(s)

MEAL: FOOD FOR PURCHASE

Status: CONFIRMED

Miles: 2365 / 3784 KM

WINDOW SEAT CONFIRMED

THIS TICKET IS NON-REFUNDABLE AND MUST BE USED FOR THE FLIGHTS BOOKED. IF THE RESERVATION IS NOT USED OR CANCELLED BEFORE THE DEPARTURE OF YOUR FLIGHTS IT MAY HAVE NO VALUE. CONTACT TRAVELTRUST BEFORE YOUR OUTBOUND FLIGHT IF CHANGE IS NECESSARY. AMERICAN AIRLINES CONFIRMATION NUMBER - IHQSRI FOR EMERGENCY SERVICE FROM UNITED STATES - 888-221-6043

Ticket/Invoice Information

Ticket for: CATHERINE APRIL BOLING

Date issued: 7/26/2016 Invoice Nbri

Ticket Nbr: AA7848508410 Electronic Tkt: Yes Amount: 617.20

Base: 532.10 US Tax: 39.90 USD XT Tax: 45.20 USD

Amount:

30.00

Charged to:

Service fee: CATHERINE APRIL BOLING

Date issued: 7/26/2016

Document Nbr:)

Total Tickets: 617,20 Total Fees; 30,00

Total Amount: 647.20

Click here 24 hours in advance to obtain boarding passes: American

Click here to review Baggage policies and guidelines: American

TSA Guidance- a government issued photo id is needed for checkin.

Please allow minimum 3 hour check-in for International flights and 2 hours for Domestic.

For Additional security information visit www.tsa.gov.

Thank you for choosing Traveltrust!

Our Business Hours are 1am-5:30pm Pacific Monday - Friday.

Saturday from 9am-1pm Pacific.

For EMERGENCY AFTERHOURS assistance in the US, please call 888-221-6043 and use VIP Code SJE72. You can also use the Direct Dial Number 682-233-1914 or the collect number 682-647-0061.

Each call is billable at a minimum \$25.00

W Washington DC 515 15th Street, NW Washington, DC 20004

United States

Tel: 202-661-2400 Fax: 202-661-2425



HOTELS

Catherine Boling

Page Number

1

Invoice Nbr

: 194792

Guest Number

567930

Folio ID

25-SEP-16

16:52

Arrive Date Depart Date

27-SEP-16

15:28

No. Of Guest

Room Number

449

Club Account

SPG - A4785

Copy Invoice

Tax ID:

W Washington DC OCT-07-2016 11:34 RMCMAHON

-		DIVITED TO		and the state of t	ANALYST AND ASSESSED PRODUCTION OF THE		iver a second consensual period (1970)	BOTH THE SECOND PROPERTY OF THE SECOND PROPER	RESERVED FOR UT
Date No.	Reference	Description	STATE OF THE PARTY			Charges (USD)	,ωlφ.,;* Cri	editš (USD) 🌁	Name and
25-SEP-16	RT449	Room Charge				325,00			
25-SEP-16	RT449	Occupancy/Tour	ism			47.13			
26-SEP-16	RT449	Room Charge	•			325,00			
26-SEP-16	RT449	Occupancy/Tour	ism			47.13			
27-SEP-16	VI	Visa 💮						-744.26	
	For Authoriz	ation Purpose On	ly.						
	XXXXX								
	Date Code	e Authorized	•						
	25-SEP-16	07844D	200				•		
•	25-SEP-16 .	06749D	643.38						

** Total

744.26

-744.26

*** Balance

0.00

Tell us about your stay, www.whotels.com/reviews



*************** Customer Copy *******************

> Tosca 1112 F STREET, N.W. Washington,, DC 20004 2,367,1990

Date:

09/26/16

Time: Server: 9:02 PM

Order

12. TEAM#2

Description:

446938 Table 37:1

Card "ype:

Card No:

Visa/MC

Expires:

XXXXXXXXXXXX XX/XX

Appr Code:

06037G

Purchases:\$ 74.80

Tip:

Total:

I agree to pay the above total amount according to the card issuer agreement.



+++*******************

Tosca

1112 F STREET, N.W.

Washington, DC 20004 Tel. 202.367.1990

Server 12 TEAM#2

Order 6938 09/26/16 8:57 PM

TABLE 37:1 Cust, 5

冰冰冰	TABLE	SERVICE	***

	6.50 E.50 (160)
TO 1986年的基礎的學科。 地名美国拉克克斯克里克克	
1 SQUASH BLOSSOM	16.00
1 CAPRESE	17,00
2 NY STRIP	96.00
4 GR SWORDFISH	96.00 152.00—(1) **38°*2
1 GR SCALLOPS	38.00
1 TIRAHISU	12,00
1 PANNA COTTA	11,00
1 BARRETTA	12,00
1 1/2 FETT ALL'AMATRICIANA	14.00 .
1 1/2 PASTA SPECIAL	15,00
1 GNOCCHI	30.00
4 COFFEE	30.00 (1) 34 =
1 DECAF COFFEE	4.00

Taxable:

476.00 Sub-total: Sales Tax: 47,60

Total Due: 523.60

-- Private dining space available

-- Please inquire at (202) 367-1990

-- Vis t www.toscadc.com

Thank Mou !!!!

OPERATED BY

KAPNOS TAVERNA REAGAN NATIONAL AIRPORT

180122 Desta

206/1

3077 SEP27'16 2:46PM

DINE IN

*** SEAT 1 **** 1 SODA BAR M 2.50 FIRST RND SFTBEV ICD TEA 1 SLD CHIX CAESAR 16.79 1.93 AMOUNT D 21.22 TAX *****

> 19.29 SUBTOTAL 1,93 AMOUNT DUE \$21.22

WE WANT TO HEAR YOUR FEEDBACK! PLEASE CONTACT 1-877-672-7467 OR CUSTOMERSERVICE@HMSHOST.COM TO SHARE YOUR EXPERIENCE.

STOREID: DCAKTA01

C AIRMORT ON WAY
HORE V

Pinea W Washington DC 932790055 Leandro P

		~	•	 -		-		-	-	_		-	***	-	114		•••	-	•	••	•	-	-	 	~ -	• ~	-	-	-	_	-
CHK	69	90	3						T	В	L		3	2	/	1											(S	Ţ		2
					Ç	3/	2	7	/	2	0	1	б		7	;)	3		٨	М										

1 Spinach Omelette 1 Bfst American 18.00 T1 3.00 T1 1 Coffee

\$35.00 Subtotal: \$3.50 Food Tax Total Due: \$38.50

BREAKEAST ON TUES

MINE + COHIE

ADD TH



Old Ebbitt Grill 675 15th Street NW Washington DC 20005 202-347-4800 www.ebbitt.com

Tbl 55/1

Chk 5782 Sep25'16 09:45PM *** Memo Check ***

Seat:10

1 Jerk Chicken Subtotal Sales Tax 11:10PM Total

18.50 31.50 1.66 3.15

34.65

DC Sales Tax

3.15

Old Ebbitt Grill's 4th Annual Craft Brewhaha on Saturday, September 24th & 22nd Annual Oyster Riot on Fri. Nov 18 & Sat Nov 19 are both on sale at ebbitt.com And 11pm to 2am

KING CAB CO. ALEXANDRIA, VA. PH: 703-549-3530

FROM	AIRPORT
ТО	W HOTEL
DATE9/2	FARE\$ 20 -
DRIVER'S NAM	ECAP#

SAN DIEGO COUNTY REGIONAL AIRPORT AUTHORITY

MISSING RECEIPT FORM

Board Member/Executive Committee Member must complete form below.

Date of Purchase/Event:	9/26/16 - S.D. Chamber	Mission to Washington D.C.
Description of Item/Event:	Ride from meeting to W	Hotel
Vendor/Event Name:	LYFT	
Dollar Amount:	\$10.48	
Reason for Missing Receipt:	No receipt provided	
M/	Heliton	
I hereby certify that the origin	nal receipt in question was	lost or none was issued to me.
Board Member Signature	and the state of t	
Board Member Signature		Date /
Everytive Committee Member	ar Signature	Date

SAN DIEGO COUNTY REGIONAL AIRPORT AUTHORITY MISSING RECEIPT FORM

Board Member/Executive Committee Member must complete form below.

Date of Purchase/Event:	9/27/16 - S.D. Chamber Mission	to Washington D.C.
Description of Item/Event:	Ride to Washington Reagan Airp	port from W Hotel
Vendor/Event Name:	LYFI	
Dollar Amount:	\$13.91	
Reason for Missing Receipt:	No receipt provided	Walter Annual Control
2-10-10-10-10-10-10-10-10-10-10-10-10-10-		
I hereby certify that the original	al receipt in question was lost or n	
Board Member Signature		10/28/11 _e
poard Metriber oldusitire	L	zater /
Executive Committee Membe	r Signature E	Date

GREG COX

SAN DIEGO COUNTY REGIONAL AIRPORT AUTHORITY TRAVEL EXPENSE REPORT - Board Members

TRAVEL EXPENSE REPORT - Board Weitibers

(To be completed within 30 days from travel return date)

Board member name: **Greg Cox** Departure Date: 9/25/2016 Return Date: _____ 9/28/2016 Report Due: 10/28/16 Destination: Washington, D.C. Please refer to the Authority Travel and Lodging Expense Reimbursement Policy, Article 3, Part 3.4, Section 3.40, outlining appropriate reimbursable expenses and approvals. Please attach all required supporting documentation. All receipts must be detailed, (credit card receipts do not provide sufficient detail). Any special items should be explained in the space provided below. Business Expense Reimbursement Policy 3.30 ⁴ Travel and Lodging Expense Reimbursement Policy 3.40 Authority **Board Member Expenses** Expenses (Prepaid by SUNDAY MONDAY THESDAY WEDNESDAY THURSDAY FRIDAY SATURDAY Athty) 9/25/16 9/26/16 9/27/16 TOTALS **Daily PerDiem Limitations:** GSA Daily Hotel Rate or Conference Hotel Rate 325.00 325.00 325.00 GSA Daily Meals, Entertainment & Incidentals (ME&I) 69.00 69.00 69,00 Air Fare, Railroad, Bus (attach copy of itinerary w/charges) 800.46 0.00 Conference Fees (provide copy of flyer/registration expenses) 1,300.00 0.00 Rental Car 0.00 Gas and Oil 0.00 Garage/Parking 0.00 Mileage - attach mileage form 0.00 Taxi/Shuttle Fare (includ<u>e tips pd.) To/From meetings, airport, etc.</u> 15.00 15.00 30.00 Hotel - Actual Expense Paid - Excluding Taxes 325.00 325.00 325.00 Allowable Hotel (Lessor of Actual or GSA Allowance) 325.00 325.00 325.00 0.00 0.00 0.00 0.00 975.00 Hotel Taxes Paid 47.13 47.13 47.13 141.39 Telephone, Internet and Fax 0.00 Laundry 0.00 Meals, Entertainment & Incidentals (M,E&I): Meals (include tips pd.) Breakfast Lunch Dinner 60,76 Other Meals Entertainment (Hospitality) 1 Tips Paid to Maids, Bellhops and other hotel servers Taxii/Shuttle Fare (include tips pd.) To/From meal destinations Total Meals, Entertainment & Incidentals 0.00 0.00 GSA Allowance for M,E&I (from above) 0,00 69.00 69.00 69.00 0.00 0.00 0.00 Allowable M, E&I (Lessor of Actual or GSA Allowance) 0.00 0.00 60.76 0.00Alcohol is a non-reimbursable expense 0.00 0.00 0.00 0.00 Total Expenses 2,100.46 1,091.13 1,166.89 1,106.13 0.00 0.00 0.00 1,207.15 0.00 **Grand Trip Total** 3,307.61 Less Cash Advance (attach copy of Authority ck) Alcohol is a non-reimbursable expense Less Expenses Prepaid by Authority 2,100.46 Give names and business affiliations of all persons whose meals were paid by traveler. Due Traveler - if positive amount, prepare check request Due Authority - if negative, attach check payable to SDCRAA 1.207.15 Failure to attach required documentation will result in the delay of processing reimbursement. If you have any Note: Send this report to Accounting even if the amount is \$0. I as traveler or administrator acknowledge that I have read, understand and agree to Authority policies 3.40 - Travel and Lodging Expense Reimbursement Policy⁴ and 3.30 - Business Expense Reimbursement Policy⁵ and that any purchases/claims that are not allowed will be my responsibility. I further certify that this report of travel expenses were incurred in connection with official Authority business and is true and correct. Prepared By: Traveler Signature: Date: Administator's signature: Date: AUTHORITY CLERK CERTIFICATION ON BEHALF OF EXECUTIVE COMMITTEE (To be completed by Clerk) hereby certify that this document was approved by the Executive Committee at it's meeting on Clerk Signature: Date:

SAN DIEGO COUNTY REGIONAL AIRPORT AUTHORITY OUT-OF-TOWN TRAVEL REQUEST

GEN	FRAL	INSTR	HOT	IONS

 All travel requests must conform to applicable provisions of Policies 	S 3,3U	ang <u>3,40,</u>
---	--------	------------------

В.	Personnel traveling at Authority expense shall, consistent with the provisions of Policies 3.30 and 3.40, use
	the most economical means available to affect the travel.

I. TRAVELE						Dask 0		
Travelers N		Greg Cox	Por Dunnielnutic	NEO E 00	n. Counsel	_ Dept: _2_	T Ch	ief Auditor
osition:	IA ROS	ard Member	☐ President/C	,eo i de	II. Couriser		, 011	(Or) (marro
	T All o	other Authority er	nployees (does ra	ot require executiv	e committee a	idministrator	approva	11)
2. DATE OF	REQUES	T: 8/3/16	PLANNED DA	TE OF DEPARTU	RE/RETURN:	9/25/16	1	9/28/16
of paper a	as necess		lde detailed expl	anation as to the Purpose: <i>A</i> Washingtor	Attend S.D. R			
Explana	tion:					-		
B. i. C. I. D. S. E. I. F. C. CERTIFIC associated 6	RANSPC AIRFA OTHEI ODGING MEALS SEMINAR ENTERTA OTHER IN TOTA EXTENDA	PRESENTATION COST REAL TRANSPORT AND CONFERINMENT (If applicIDENTAL EXAL PROJECTE	TATION (Taxi, Tr RENCE FEES plicable) PENSES D TRAVEL EXP LER By my signa	ain, Car Rental)	\$ \$ \$ \$ \$ \$ \$ \$ \$ \$ \$ \$ \$ \$ \$ \$ \$ tify that the a and are reas	650.00 150.00 1200.00 215.00 1,300.00 50.00 3,515.00 bove listed of sonable and	out-of-to directly	own travel and y related to the
Authority's to Travelers			hey Co	, ×		Date:	8/	3/16
Clerk's sign: By my sign: 1. I ha 2. The Auth 3. The	ature is re ature belo ve consci concerne hority's bu concerne	quired). w, I certify the featlously review ed out-of-town to siness and rea	following: ved the above ou ravel and all ider sonable in comp ravel and all ider	where Administra at-of-town travel atified expenses arison to the ant atified expenses	request and t are necessar icipated bene	he details pr y for the adv riit to the Aut	ovided ancem hority.	on the reverse. ent of the
Administr				1		Date:	8/	3/16
	_							
<u>AUTHOR</u>	ITY CLE	RK CERTIF	ICATION ON	BEHALF OF	EXECUTIVE PROPERTY OF THE PROP	/E COMM	ITTEL	2
1					, hereby certi	ify that this d	ocume	nt was approve
			eeting will insert thei	r name and title.)				
		mmittee at its		we will insert the mo	me	eeting.		
			(Leave Diank and	мө мін швал та то	oung uata,/			

Thank you for submitting your application. If you don't receive a confirmation email in the next hour, please contact eventregistration@sdchamber.org.

You will be notified when your application is approved, at which point your card will also be charged.

You can modify your application by clicking the "MODIFY" button above. Please save your confirmation number below so that you may access and modify your agenda and information at a later time.

General Options

Name:

Gregory Cox

Title:

Board Member

Company:

San Diego County Regional Airport Authority

Address:

3225 N. Harbor Drive

San Diego, California 92101-1045

USA

Confirmation Number:

X7NHQC4NNG7 (needed to modify your registration)

Event Title

San Diego Regional Chamber Mission to Washington, D.C.

Location:

W Hotel Washington DC

515 15th St. NW

Washington, District of Columbia 20004

Date:

09/25/2016

Time: 7:00 PM

Current Registration Details

Gregory Cox

Date and Time	Session	Cost
09/25/2016 7:00 PM	Sunday - Welcome Reception	
09/26/2016 8:00 AM	Monday - Breakfast	
09/26/2016 12:00 PM	Monday - Luncheon	
09/26/2016 5:00 PM	Monday - Reception	98 8
09/27/2016 8:00 AM	Tuesday - Breakfast	Egg
09/27/2016 12:00 PM	Tuesday - Luncheon	
09/27/2016 6:00 PM	Tuesday - Reception	
09/28/2016 8:30 AM	Wednesday - Breakfast	

Pending Order Summary

Order				
Date	Payment Method	Amount Ordered	Pending Payment	Pending Balance
08/09/2016 ET	Vlsa	\$1,300.00	\$1,300.00	\$0.00

September 25, 2016

7:00 PM - 9:00 PM

Sunday - Welcome Reception, Sponsored by Kaiser Permanente

Location: Altitude Room (Roof Level), W Hotel Washington DC, 515 15th St NW, Washington, DC 20004

September 26, 2016

7:45 AM - 8:00 AM

Delegation Photo

Location: Great Room (Lower Level), W Hotel Washington DC, 515 15th St NW, Washington, DC 20004

8:00 AM - 9:00 AM

Monday - Breakfast, Sponsored by SDSU

Location: Great Room (Lower Level), W Hotel Washington DC, 515 15th St NW, Washington, DC 20004 **Speakers:**

- Eileen Braden, VP of Political Affairs, US Chamber
- Jack Howard, SVP of Congressional Affairs, US Chamber

9:00 AM - 9:20 AM

Introduction to Hidden Heroes by Senator Elizabeth Dole

Location: W Hotel; 515 15th St NW, Washington, DC 20004 **Meeting Objectives:** Senator Elizabeth Dole makes an important announcement about San Diego's newest designation in regards to her initiative. Hidden Heroes.

9:15 AM - 10:00 AM

The National Security Case for TPP with Jim Arkedis

Location: Great Room, W Hotel Washington DC, 515 15th St NW, Washington, DC 20004

Meeting With: Jim Arkedis, President, 4DPAC

Meeting Objectives: Jim Arkedis is the President of 4DPAC, a political action committee that supports candidates with internationalist national security platforms, and a specific focus on development. He appears regularly on CNN and MSNBC to comment on security and foreign policy, and has written for the New York Times, Washington Post, and The Atlantic, among others. He will share his expertise through the perspective of TPP, a major Chamber priority.

POC: Stefanie Benvenuto, Chamber staff

10:00 AM - 10:45 AM

Department of Commerce

Location: 1401 Constitution Ave., N.W., Washington, DC 20230 Entrance: Enter through the main visitor's entrance on 14th street (directly across from the Ronald Reagan Building). Area under construction.

Check-in: Delegates will need a picture ID and will pass through metal detectors. Either Patrick or other DOC staff will escort the group to the meeting room.

Meeting With: John M Anderson; Geri Word, Director of the Office of North America; and SelectUSA Executive Director Vinai Thummalapally

Meeting Objectives:

- High Level Economic Dialogue (HLED) recent memorialization and plan to transcend Presidential Administrations for a long-term collaborative relationship between the US and Mexico; including the reestablishment of the desert rail line.
- The need to reach significant milestones for Otay Mesa East

POC: Patrick J. Krissek, Mexico Desk Officer, Office of North America, 202-482-4231

10:00 AM - 10:45 AM

U.S. Interagency Council on Homelessness

Location: Cannon House Office Building, Room 122, 27 Independence Avenue SE. Washington D.C. 20003 Meeting With: Matthew Doherty, Executive Director of the United States Interagency Council on Homeless

Meeting Objectives:

- Introduction to the operation of USICH.
- · Discuss intersection of healthcare & homelessnesscoordinated systems and coordinated entry.
- Urge HUD to revise the federal funding formula for homelessness prior to the end of the year.
- Highlight San Diego successes in addressing homelessness.

POC: Kenya Wiggins, kenya.wiggins@usich.gov

10:45 AM - 11:45 AM

Key Education & Workforce Staffers - House Education & Workforce Committee

Location: Longworth House Office Building, Room 1040, 9 Independence Ave SE, Washington, DC 20515

Meeting With: Eunice Ikene & Udochi Onwubiko, Labor Policy Associates

POC: Christine Godinez, (202) 226-2068,

christine.godinez@mail.house.gov

11:00 AM - 11:45 AM

General Services Administration

Location: GSA Headquarters, 1800 F Street Rm 1408, NWWashington, DC 20405

Entrance: Meet Ningurm at the 1800 F St, door where she will escort the group. Photo ID required.

*please arrive no later than 10:45am for security clearance

Speaker: Denise Turner Roth, Administrator

Meeting Objectives:

- General overview and update of the San Ysidro Port of Entry Modernization and Expansion
- Vision and innovative concept of the future Otay Mesa East Port of Entry

POC: Ningrum W Spicer, (202) 316-8367, purwaningrum.spicer@gsa.gov

11:00 AM - 11:45 AM

Rear Admiral Paul D. Pearigen - US Navy

Location: Cannon House Office Building, Room 122, 27 Independence Avenue SE. Washington D.C. 20003

Meeting With: Rear Admiral Paul D. Pearigen of the US Navy. Admiral Pearigen will be assuming command of Navy Medicine West in late 2016.

Meeting Objectives: Introduce Adm. Pearligen to the San Diego business community, learn about his plans for Navy Medicine West and hear high-level overview of latest developments and innovation in military medicine.

11:15 AM - 11:45 AM

Congresswoman Mimi Walters

Location: Cannon House Office Building, Room 236, 27

Independence Ave SE, Washington, DC 20003

Meeting Objectives: Economic Development/Gig Economy

POC: Gabriela Sterling, (202) 225-5611, gabriela.sterling@mail.house.gov

11:30 AM - 1:00 PM

Monday - Luncheon, Sponsored by Dentons

Location: Denton Offices, 1900 K St NW, Washington, DC 20006

Lunch served at 11:30am Program begins at noon

Speakers: Former Congressman Bill Owens, Ron Kaufman, John

Russell IV, Margeaux Plaisted

Meeting Objectives: Our always exciting and informative partners at Denton's bring together a panel of former elected officials, campaign strategists and legislative experts to discuss the 2016 election.

1:00 PM - 1:45 PM

Deputy Secretary Nani Coloretti - Department of Housing & Urban Development

Location: Department of Housing & Urban Development, 451 7th Street S.W., Washington, DC 20410

Meeting With: Nani Coloretti, Deputy Secretary

Meeting Objectives: Highlight the important opportunity the Department has to adopt a new federal formula for homelessness funding, as San Diego has been inadequately funded for decades. Thank the Department for their assistance in extending the Moving to Work program, and identify recent successes of the region including Housing Our Heroes, and the rehab of the Hotel Churchill.

Meeting Lead: Rick Gentry, San Diego Housing Commission

POC: Casimir Peters, Casimir Peters@hud.gov

1:15 PM - 1:45 PM

Senior Advisor to the Secretary - Department of Veterans Affairs

Location: U.S. Department of Veterans Affairs - Central Office, 810 Vermont Ave NW, Washington DC 20420

Meeting With: Matthew Collier, Senior Advisor to the Secretary

Meeting Objectives: Transitioning veterans and Housing & Urban Development-Veterans Affairs Supportive Housing (HUD-VASH) program

POC: Nickole Logan, Executive Assistant, (202) 461-1752;

nickole.logan@va.gov

http://www.va.gov/homeless/hud-vash.asp

1:30 PM - 2:15 PM

McKinsey & Company

Location:1200 19th St, NW, Wash, DC 20036 10th floor plaza **Meeting Objectives:** Vivian Riefberg, Senior Partner at McKinsey will discuss dynamics of the Presidential election and share information from McKinsey's Presidential Transition Initiative. Then we will break-out into the following groups.

Speakers:

W. Thomas Dohrmann, Senior Partner
Vivian Riefberg, Senior Partner
Jeff Berg, Partner
Kevin Neher, Partner
Drew Erdmann, Partner
Jon Spaner, Advisor on Homeland Security
Shannon Peloquin, Associate Principal
Ron Ritter, Expert Principal in Service Operations
Alex Kazaks, Expert Principal in Innovation and Technology
Martha Laboissiere, Senior Expert on Education
John Means, Partner

2:00 PM - 2:30 PM

Key NIH/Public Health Staffer - Office of Senator Alexander (TN)

Location: 104 Hart Office Building, Room 725, Washington D.C.

20002

Meeting With: Laura Pence Meeting Objectives:

- Receive update on mental health policy
- Discuss telehealth opportunity
- Review concerns of MACRA implementation
- Discuss public health issues/concerns

POC: Katherinne Bell, (202) 224-1409,

Kathryn_Bell@help.senate.gov

2:15 PM - 3:00 PM

McKinsey & Company Break Out Sessions Location:

Break-Out Sessions:

- Customer Experience (includes travel and tourism)
- Capital Productivity and Infrastructure (airports, seaports, real estate, public transportation, engineering and services, and water and waste)
- Innovation and technology (as applied to the City's aspiration to build the tech economy)
- Smart Cities and Economic Development
- Healthcare
- Education

3:00 PM - 3:45 PM

Brookings Institution - Bilateral Cities Initiative

The <u>Global Cities Initiative</u> (GCI) is a joint project of the Brookings Institution and JPMorgan Chase to help U.S. and international cityregions strengthen their international economic competitiveness and connections for sustained growth and high-quality jobs.

Location: The Brookings Institution - 1755 Massachusetts Ave

NW, Washington, DC 20036, 5th floor

Entrance: At entrance, check-in with security

Speaker: Marek Gootman, Fellow and Director, Strategic

Partnerships & Global Initiatives

POC: Anthony will greet us in the lobby, 202-238-3113

3:00 PM - 4:30 PM

Department of Transportation Presents the Future of Autonomous Vehicles

Location: 1200 New Jersey Ave SE Washington, DC 2059 **Meeting With:** Greg Winfree, Assistant Secretary for Research and Technology, Mark Rosekind - NHTSA Administrator

Egan Smith, and Kevin Dopart – Intelligent Transportation

Systems - Joint Program Office

Meeting Objectives: The global shift to automous vehicles is moving at a breakneck pace but is confronted with technological, regulatory and legal complications. Representatives from the Office of the Secretary, NHTSA & FHWA will share insights in to policy trends and regulatory development both on the federal and state level. Panelists will also address whether the current federal and state funding methods and structures are driving the innovation required.

POC: Nate Turnbull, (202) 413-1008, NTurnbull@connect.org

3:15 PM - 3:45 PM

Deputy Secretary Chris Lu, Department of Labor

Location: Department of Labor, FPB Building, 200 Constitution Ave NW, Washington, DC 20210

Meeting With: Chris Lu, Deputy Secretary

Meeting Objectives:

- Highlight successful initiatives to address increased workforce participation in San Diego
- Discuss the Deputy Secretary's efforts to increase veteran hiring
- Address the issue of disconnected youth in San Diego

POC: Kwanice Jackson, (202)693-6092, jackson.kwanice@dol.gov

4:00 PM - 4:30 PM

US Trade Representative's Office

Location: EEOB 210/2121650 Pennsylvania Avenue N.W., Washington, DC 20502

Entrance: Check in at security checkpoint at the corner of 17th and State place, NW by 3:40 to allow time for security procedures.

Meeting With: Barbara Weisel, Chief Negotiator TPP

Meeting Objectives:

- TPP update, likelihood of passing in lame duck term
- TTTP
- Brexit

POC: Max Oltersdorf, (202)395-9590, Max_L_Oltersdorf@ustr.eop.gov

6:00 PM - 7:30 PM

Monday - Reception Sponsored by Cox

Location: Holeman Lounge, The National Press Club, 529 14th

Street NW (13th Floor), Washington, DC 20045

8:00 PM - 10:00 PM

No-Host Presidential Debate Viewing

Location: Bar Deco, 717 6th St. NW, Washington, DC 20001

10:00 PM - 2:00 AM (September 27, 2016)

Capitol Tour w/ Congressman Vargas

Location: US Capitol

Capitol Tour w/ Congressman Vargas

September 27, 2016

8:00 AM - 9:00 AM

Tuesday - Breakfast

Location: Great Room, W Hotel Washington DC, 515 15th St NW,

Washington, DC 20004

Speaker: Carlos Sada, Mexican Ambassador to the United States

9:30 AM - 10:15 AM

Congressmembers Vargas and Issa

Location: Cannon House Office Building, Room 122, 27

Independence Ave SE, Washington, DC 20003

POC: Christina Reyes (Vargas), (202) 225-

8045, Christina.Reves@mail.house.gov; Katie Weiss (Issa), (202)

225-3906, Katle.Weiss@mail.house.gov

10:30 AM - 11:00 AM

Key Energy & Water Staffer - Office of Congressman Peters (CA-52)

reters (CA-52)

Location: Office of Congressman Peters, Cannon House Office Building, Room 122, 27 Independence Ave SE, Washington, DC

20003

Meeting With: K.C. Jaski, Legislative Assistant

POC: K.C. Jaski, (202) 225-0508, KC.Jaski@mail.house.gov

10:30 AM - 11:00 AM

Key Healthcare Staffer - Office of Senator Bill Cassidy

(LA-6)

Location: 703 Hart Senate Office Building, Washington D.C.,

20002

Meeting With: Brenda Destro, Office of Senator Cassidy, Senior

Public Health Policy Advisor

Meeting Objectives: Discussion of Precision Medicine, Mental

Health, IMD Exclusion, and Telehealth.

POC: Jennifer Lauterbach, (202) 224-5824,

Jennifer_Lauterbach@cassidy.senate.gov

10:30 AM - 11:30 AM

Customs and Border Protection

Location: Ronald Regan Building, 4.4A Commissioner's Large Conference Room, 1300 Pennsylvania Ave NW, Washington, DC

20004

Entrance: Use the 14th street entrance. Check in with the guards and call 202-344-2001 for escort.

Meeting With: Executive Assistant Commissioner Todd Owen **Meeting Objectives:**

- Update on the creation of a consolidated North American Trusted Traveler Program (Nexus, SENTRI, Global Entry)
- Simplifying the addition of a new vehicle for existing SENTRI/Global Entry users by removing this requirement or significantly reducing the approval time
- Construct a rail port of entry at Tecate which includes a preinspection facility
- Continue to work with the region to advance planning and construction of the Otay Mesa East POE
- Update on technology improvements at ports of entry to increase efficiency
- We also continue to support business hours expansion at the Tecate POE and increased staffing at our air and sea ports.

POC: Danyelle McDowell

10:30 AM - 11:30 AM

The State of San Diego's Military - Briefing by Dentons Location: W Hotel, 515 15th St NW, Washington DC 20004 Meeting Objectives: Hear from defense lobbying professionals about how San Diego's businesses and military installations are keeping the country safe. Will include expectations about the future of defense policy, and the businesses that contract with our major military institutions.

10:45 AM - 1:00 PM

National Cybersecurity & Communications Integration Center

Location: National Cybersecurity & Communications Integration Center, 1110 North Glebe Road, Arlington, Virginia 22201

Meeting With: Senior Staff

Meeting Objectives: The National Cybersecurity and Communications Integration Center is a 24x7 cyber situational awareness, incident response, and management center that is a national nexus of cyber and communications integration for the Federal Government, intelligence community, and law enforcement

Important Note: The facility is approximately 20 minutes from the W by taxi. Due to the classified nature of the NCCIC, access is available to U.S. Citizens only (not open to Foreign Nationals). The closest metro station is the Ballston stop on the orange line. All visitors will be required to present a valid government-issued photo identification. Please allow 10 minutes to clear security. Upon clearing security, proceed to the 7th Floor for the tour and briefing.

POC: Nate Turnbull, Cell: (202) 413-1008, NTurnbull@connect.org

Deputy Secretary Victor Mendez, Department of Transportation

Location: U.S. Department of Transportation (Lincoln Room- 9th Floor), 1200 New Jersey Ave SE Washington, DC 20590 **Entrance:** The main visitor's entrance is located in the West Building, on New Jersey Avenue and M Street (next to the Starbucks). Upon entering the lobby, please proceed to the security desk and inform them that you have a meeting with the Deputy Secretary. A member of our team meet you downstairs and escort you to the meeting location. Additionally, please remember to arrive at least 10 minutes prior to your meeting to allow enough time to check-in and go through security. If you would like more information on directions to our building as well as parking or metro information please visit

https://www.transportation.gov/directions.

Meeting With: Victor Mendez, Deputy Secretary

POC: Deva Tucker, 202 430 8053, Deva.Tucker@dot.gov

12:00 PM - 1:00 PM

Tuesday - Luncheon, Sponsored by Kaiser Permanente

Location: Kaiser Permanente Center for Total Health, 700 2nd St NE, Washington, DC 20002

Speaker: Jeff Roe, Founder & Principal, Axiom Strategies Meeting Objectives: Join us to hear from Jeff Roe, the former campaign manager for Senator Ted Cruz's 2016 Presidential race. Roe is the Founder and Principal of Axiom Strategies, one of the fastest growing firms in Washington, DC. He'll provide a unique insight into the Republican Primary of 2016 and an exciting look ahead to November.

1:15 PM - 1:45 PM

Key Small Business & Jobs Staffer - Office of Congressman Issa

Location: Cannon House Office Building, Room 122, 27 Independence Ave SE, Washington, DC 20003

Meeting With: Legal Fellow and 1st Lt J. Michael O'Neill, USMC

POC: Michael O'Neill, (202) 713-7328,

michael.oneill@mail.house.gov

2:00 PM - 2:30 PM

Congress Members Peters, Davis & Hunter

Location: Cannon House Office Building, Room TBD, 27

Independence Ave SE, Washington, DC 20003

Meeting With: Rep. Peters, Rep. Davis & Rep. Hunter POC: Baillee Brown (Peters), Cynthia Patton (Davis); Liz Argo

(Hunter)

2:00 PM - 3:00 PM

Department of State

Location/Entrance: 2201 C Street NW, which is the main entrance to the State Department.

*Please arrive by 1:30pm for clearance.

Meeting With: John Creamer, Deputy Assistant Secretary Meeting Objectives:

 Overview of the administration's successes & future challenges with regard to U.S. relations with Mexico (lessons learned, policy recommendations/advice for next administration).

•	Overview of the U.SMexico relationship with particular
	emphasis on the State Department's role in promoting
	cross-border trade as well as building more efficient border
	infrastructure.

	init ustractare.
2:00 PM - 3:30 PM	Hidden Heroes Press Conference/Elizabeth Dole Foundation Location: Capitol Visitors Center Auditorium, 1st St NE, Washington, DC 20515
3:00 PM - 3:30 PM	Key Health Staffer - Office of Senator Feinstein Location: 104 Hart Office Building, Room 331, Washington, DC 20002 Meeting With: Megan Thompson, Legislative Assistant POC: Megan Thompson, (202) 223-3841, Megan_Thompson@feinstein.senate.gov
3:00 PM - 3:30 PM	Key Water Staffer - Office of Congressman Vargas (CA-51) Location: Cannon House Office Building, Room 122, 27 Independence Ave SE, Washington, DC 20003 Meeting With: Aaron M. Allen, Senior Legislative Assistant POC: Aaron M. Allen, (202) 225-8045, Aaron.Allen@mail.house.gov
3:00 PM - 4:00 PM	Department of Homeland Security Meeting With: Alan Bersin, Assistant Secretary
3:30 PM - 4:00 PM	Key Military & Veterans Staffer - Office of Congressman Peters (CA-52) Location: Cannon House Office Building, Room 340, 27 Independence Ave SE, Washington, DC 20003 Meeting With: Sterling McHale, Legislative Aide, House Veterans Affairs Committee POC: Sterling McHale, (202) 225-0508 (office), Sterling.McHale@mail.house.gov
3:30 PM - 4:15 PM	Clean Energy Briefing from Leading Think Tank - Third Way Location: Cannon House Office Building, Room 122, 27 Independence Ave SE, Washington, DC 20003 Meeting With: Ryan Fitzpatrick, Deputy Director of the Clean Energy Program http://www.thirdway.org/about/team/ryan-fitzpatrick

4:00 PM - 4:30 PM Congressmember Joe Wilson (SC-2) - Armed Services
Committee

Location: 2229 Rayburn House Office Building, Washington DC 20515

Meeting Contact: Emily Saleeby, 202.225.2452

White House Biotech Regulation Roundtable/White House Office of Science & Technology Policy

Location: White House Eisenhower Executive Office Building, Room 460, 1600 Pennsylvania Ave NW, Washington, DC 20515

Meeting Objectives: Each of the Federal regulatory agencies
(USDA, HHS & EPA) with jurisdiction over biotechnology products have developed regulations and guidance under each of their existing laws, resulting in a complex system for assessing and managing health and environmental risks of the products of biotechnology. The White House recently initiated a process to modernize the Federal regulatory system for biotechnology. Members of the Office of Science and Technology Policy overseeing the modernization will brief the San Diego delegation on framework for the modernization and process for building a long-term strategy to ensure that the Federal regulatory system protects public health while promoting innovation.

POC: Nate Turnbull, cell: (202) 413-1008,

NTurnbull@connect.org

IMPORTANT NOTE: full security details required,

5:30 PM - 7:00 PM

Tuesday - Reception sponsored by Charter

Location: Mexican Cultural Institute, 2829 16th St NW,

Washington, DC 20009

September 28, 2016

.8:00 AM - 9:00 AM

Wednesday - Breakfast - Closing Session

Location: Great Room, W Hotel Washington DC, 515 15th St NW,

Washington, DC 20004

Speakers: Gerrit Lansing, Chief Digital Officer, Republican
National Committee & Mike Moschella, Director, DKC Analytics
Meeting Objectives: An exciting overview from national
campaign experts that explains the new and innovative ways data
and technology are impacting campaigns and elections.

NTRAVELTRUST

Traveltrust Corporation 374 North Coast Hwy 101, Suite F Encinitas, CA 92024 Phone: (760) 635-1700

ADD TO OUTLOOK

Wednesday, 17AUG 2016 02:40 PM EDT

Passengers: GREGORY RICHARDSON COX (02)

Agency Reference Number: AKHAYL

Click here to view your current itinerary or ETicket receipt on-line: tripcase.com

Southwest Airlines Confirmation B2B6EU

Please review your itinerary and report any discrepancies to Traveltrust within 24hrs of receipt Be sure to visit www.traveltrust.com for additional travel information

You are a valued client and we want to do everything possible to make your trip enjoyable and worry free. Because the unexpected can occur, we offer the Travel Insured Plan. It has excellent benefits and combines insurance coverage with Emergency Hotline Services. Please click the following link for a free quote or more information. Click Here (Currently Available For U.S. Departures Only)

***TRAVELTRUST STRONGLY RECOMMENDS CHECKING IN
***ONLINE WITH YOUR AIRLINE PRIOR TO EACH FLIGHT

***FOR THE MOST CURRENT TIMES AND ALERTS

AIRFARE 770.46 NONREF TKT BY TODAY

AIR Sunday, 25SEP 2016

Southwest Airlines

From: San Diego CA, USA

To: Washington Reagan Natl DC, USA

Stops: 1

Austin TX, USA

Equipment: Boeing 737 Jet

DEPARTS SAN TERMINAL 1

Southwest Airlines Confirmation number is B2B6EU

AIR Wednesday, 28SEP 2016

Southwest Airlines

From: Washington Reagan Natl DC, USA

To: San Diego CA, USA

Stops: 1

Austin TX, USA

Flight Number: 1494

Flight Number: 0403

Status: CONFIRMED

Depart: 07:10 AM

Arrive: 04:55 PM

Depart: 05:45 PM Arrive: 09:50 PM

Duration: 6 hour(s) 10 minute(s)

Duration: 5 hour(s) 55 minute(s)

Status: CONFIRMED

Miles: 2461 / 3938 KM

Class: S-Coach/Economy

Class: Y-Coach/Economy

Miles: 2461 / 3938 KM

Equipment: Boeing 737 Jet ARRIVES SAN TERMINAL 1

Southwest Airlines Confirmation number is B2B6EU

A PORTION OF THIS TRIP MAY BE REFUNDABLE. PLEASE RETURN UNUSED PORTIONS TO TRAVELTRUST FOR POSSIBLE REFUND. SOUTHWEST AIRLINES CONFIRMATION NUMBER - B2B6EU

FOR EMERGENCY SERVICE FROM UNITED STATES - 888-221-6043

Ticket/Invoice Information

Ticket for: GREGORY RICHARDSON COX

Ticket Nbr: WN2438777342 Electronic Tkt: No Amount: 770.46

Base: 683,03 Tax: 87,43

Charged to: AX**********

Service fee: GREGORY RICHARDSON COX

Date issued: 8/17/2016

Document Nbr: XD0679739735

Charged to:

AX*******

-

Total Tickets: 770.46 Total Fees: 30.00 Total Amount: 800.46

Click here 24 hours in advance to obtain boarding passes:

SOUTHWEST

Click here to review Baggage policies and guidelines:

SOUTHWEST

TSA Guidance- a government issued photo id is needed for checkin.

Please allow minimum 3 hour check-in for International flights and 2 hours for Domestic.

Amount: 30.00

For Additional security information visit www.tsa.gov.

Thank you for choosing Traveltrust!

Our Business Hours are 1am-5:30pm Pacific Monday - Friday.

Saturday from 9am-1pm Pacific.

For EMERGENCY AFTERHOURS assistance in the US, please call 888-221-6043 and use VIP Code SJE72.

You can also use the Direct Dial Number 682-233-1914 or the collect number 682-647-0061.

Each call is billable at a minimum \$25.00.

W Washington DC 515 15th Street, NW Washington, DC 20004 United States

Tel: 202-661-2400 Fax: 202-661-2425



Greg Cox

Page Number 1

570083

Invoice Nbr

: 194904

Folio ID Arrive Date Α 25-SEP-16

18:04

Depart Date No. Of Guest 28-SEP-16

07:39

Room Number

Guest Number

933

Club Account

SPG - A6316

Tax Invoice

Tax ID:

W Washington DC SEP-28-2016 07:39 HARRFRA1

25-SEP-16

Date	Reference	Description		Credits (USD)
25-SEP-16	RT933	Room Charge	325.00	
25-SEP-16	RT933	Occupancy/Tourism	47.13	
26-SEP-16	RT933	Room Charge	325.00	
26-SEP-16	RT933 .	Occupancy/Tourism	47.13	
27-SEP-16	RT933	Room Charge	325.00	. ,
27-SEP-16	RT933	Occupancy/Tourism	47.13	
28-SEP-16	MC	MasterCard / Diners Intl-5141		-1116.39 , y V
	For Authoriz	ation Purpose Only		
	XXXXX			
	Date Code	e Authorized		
	25~SEP-16	07146Z 200		

Approve EMV Receipt for MC - 5141: Signature Captured TC:4C965BE6871D9B9A TVR:0000008000 AID:A0000000041010 Application Label:MASTERCARD

1114.63

06142Z

Continued on the next page

TAXICAB RECEIPT
Time:
Date: 9/27/16 Origin of trip: W HOTE
Destination: RAYBURD ORPIET BUDG
are: 1500 Sign:



*** TABLE SERVICE ***

1 SQUASH BLOSSOM	16.00	
1 CAPRESE	17.00	
2 NY STRIP	96,00	48.00
4 GR SWORDFISH .	152,00	
† GR SCALLOPS	38.00	
1 TIRAMISU	12.00	
1 PANNA COTTA	11.00	
1 BARRETTA	12.00	
1 1/2 FETT ALL'AMATRICIANA	14.00	
1 1/2 PASTA SPECIAL	15.00	
1 GNOCCHI	30.00	
4 COFFEE	16.00	
1 DECAF COFFEE	4.00	

Taxable: 476.00

Sub-total: 476.00 Sales Tax: 47.60 2.76 (TAX 5.75 %

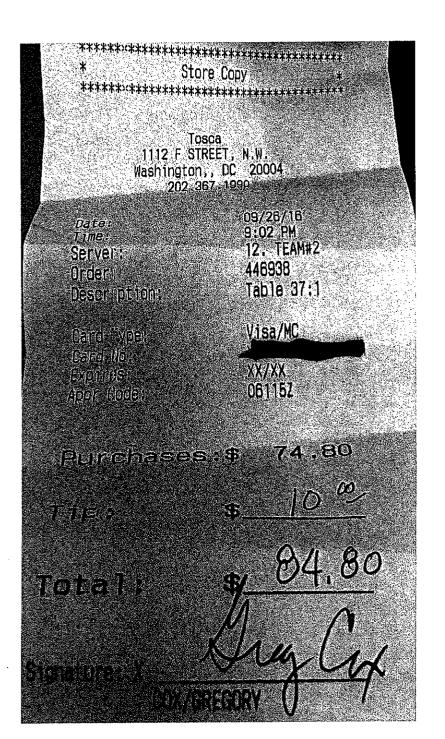
Total Due: 523.60

\$ 5076 1000 TIF

-- Private dining space available

- -- Please inquire at (202) 367-1990
- -- Visit www.toscadc.com

Thank You !!!!



AMY GONZALEZ

SAN DIEGO COUNTY REGIONAL AIRPORT AUTHORITY TRAVEL EXPENSE REPORT

harana il 8 dines (M took .	·	mpleted within	_			•				
TRAVELE		Amy Gonzalez			EPT, NAN				eneral Co		
	JRE DATE;	9/22/2016	RETURI	N DATE:		9/28/2016	}	REPOR	T DUE:	10.	/28/16
DESTINA		Montreal, QC Canada						·		p (Chat')	
and appro	vals. Please	ority Travel and Lodging Expense Re attach all required supporting docume explained in the space provided belov	ntation. Ali rece	olloy, Artici elpts must	e 3, Part 3 be detalled	1.4, Sectio d, (credit d	n 3.40, out eard receip	lining appr ts do not p	opriate rei rovide sui	mbursable fici ent deta	expenses il). Any
			Authority Expenses	· ··················			Employe	e Expens	08		
			(Prepaid by	GUNDAY	MONDAY.	TUESDAY	WEDNESDAY	TANK TOTAL PROPERTY	FRIDAY	SATURDAY	
Air Fare B	Railmad Bus	(attach copy of Itinerary w/charges)	Authority). 896,82	9/25/16	9/26/16	9/27/16	9/26/16	9/22/16	9/23/16	9/24/16	TOTALS
*****		de copy of flyer/registration expenses)	795,00	THE PROPERTY OF THE PARTY NAMED IN	·						0.00
Rental Car		The state of the s	1,00,00			****	ļ				0.00
Gas and C				** ** *, ** ** *.							0,00
Garage/Pa	arking*				***************************************				(1. j. j.		0,00
Mileage - a	attach mileage	oform*		No III Company							0.00
	r Shuttle Fare	(include tips pd.)*	algorithms and the			37,44		37.44	71107		74,88
Hotel*			AND WAR	217,45	217.45			217.45	217.45	217.45	1,087,25
	, Internet and	Fax*	Months of the Second					· · · · · · · · · · · · · · · · · · ·			0.00
Laundry*											0,00
Tips - <i>sepa</i> Meals		malds,beilhop,other hotel srvs.)									0.00
(include	Breakfast		k ni isali si	-			ļ		10 88		0.00
tips pd.)	Lunch* Dinner*				E 00			44.07	13.77		13,77
	Other Me	ole*			5,92		 	14.97	33.69		54,58 0.00
Alcohol is		rsable expense				26.2		and the same			0.00
Hospitality		The second secon	ELECTRICAL PROPERTY.	经济各种的地位	多数有效的数据	\$10000 FEB.	CASALISSISSI.	m/4926/454904		A STREET, STRE	0.00
Miacellane							 	*************			0,00
Baggage fo					толиро се се ста			***************************************			0,00
			- 11 , 4			**************************************	1				0,00
*Provide d	letailed receip	ts									0,00
140 miles		Total Expenses prepaid by Authority	1,691,82	217,45	223.37	37.44	0,00	269,86	264.91	217,45	1,230.48
Explanation	n:				Total Exp	enses Pre	paid by Au	thority			1,691.82
					Total Exp	enses Pd	by Employ				
İ					(including				11 0010-1-1-1-1-1-1-1-1-1-1-1-1-1-1-1-1-		1,230,48
											2,922,30
							e (altach cop		ck)		1 221 22
							paid by Au itiv e amour				1,691.82
Give nam	ies and businos Check Request	s affiliations of any persons whose meals v	were paid by trave	ler.		.,	gative amo	,			1,230,48
		ayable to SDCRAA					this report		ng even if	the amount	Is \$0.
					· · · · · · · · · · · · · · · · · · ·	,	· · · · · · · · · · · · · · · · · · ·				
Las travel	ler or admini	istrator acknowledge that I have re	ad understand	d and age	ae to Autl	harity nal	icies 3.40) _ Traval	and Lode	ina Evner	100
		y ⁴ and 3.30 - Business Expense R									
responsib	oility. I furthe	r certify that this report of travel ex	penses were i	ncurred in	-connecti	on with a	aoce/ciain ifficial Auth	no iliai ai e nority bus	iness and	lie true er	ad correct
	^{if} T <u>ravel and</u>	d Lodging Expense Reimbursement P	olley 3,40		Business	Expense	Reimburse	ment Polk	y 3.30		IG 50;190t.
Prepared 8	Ву:	I	Kendy Rios					Ext.;		x2424	ļ
Traveler Si	ionature:	Anne	PrintType Namo	w						0/28/1	la
	-		, c		······································		-	Date:		4-41	<u> </u>
Approved I	·				, ,	·····	-	Date:		W	
AUTHORI	TY CLERK C	ERTIFICATION ON BEHALF OF EX	ECUTIVE CON	MITTEE	(To be ce	ertified if u	ised by Pre	sident/CE	O, Gen. Co	ounsel, or C	Chief Auditor)
1,		ever clark's the meeting will insert their n					ent was ap _l				
/Leave blan	nk and we will fi	meeting, nsert the meeting date,)									
College to	offoot rowins	and the automorphism will require to the state.		and the state of	15						

Failure to attach required documentation will result in the delay of processing relimbursement. If you have any questions, please see your department Administrative Assistant or call Accounting at ext. 2806.

SAN DIEGO COUNTY REGIONAL AIRPORT AUTHORITY OUT-OF-TOWN TRAVEL REQUEST

a	ĽKI	ほに	A	i in	den	r Di	JCT	10	NQ	
u	CIN	Cr		11	V ()	170	Jest	11	ר עו	G

 All travel requests n 	nust conform to applicabl	e provisions of Policies.	3.30 and 3.40.
---	---------------------------	---------------------------	----------------

₿,	Personnel traveling at Authority	expense shall,	consistent with	the provisions	of Polloles	3,30 and 3,40,	use
	the most economical means ava	ilable to affect	the travel.				•

1, TRAVELER: Travelers Name	: Amy Gonzale:	7		Dante	4 5
ľ	Board Member	President/CEO	Gen. Counse		15 Chief Auditor
Position;					
f	All other Authority e	imployees (does not rec	moo evituoexe eriu	mittee admin	lstrator approval)
2. DATE OF REC	QUEST: <u>6/28/16</u>	PLANNED DATE OF D	EPARTURE/RETUR	N: <u>9/22/16</u>	3 / 9/28/16
of paper as ne Destination: I		₽t	as to the purpose o	·	ontinue on extra sheets
i			4		
•	1				
A, TRAN	OUT-OF-TOWN TRANSPORTATION COST		Sental\ \$	450.00 120.00	
B, LODO		THOM (TUN) HAILL ON	s s	1450,00	
C. MEAL		,	\$	250,00	· ···
	NAR AND CONFERE	NCE FEES	\$	795.00	
E, ENTE	ERTAINMENT (If appl	icabie)	\$	and the latest and produce to the control of the latest and the control of the latest and the la	Algorith
	ER INCIDENTÁL EXP		*\$		
٦	TOTAL PROJECTED	TRAVEL EXPENSE	\$	****	*****
AEDTIEIA ATL	ON DV TRAVELE	D Dominion demonstrate Lab			elever con le la
CENTIFICATION OF THE PROPERTY	ON DI IKAVELE	it by my signature per	ow, I certify that the	e apove liste	d out-of-town travel and
		amonty's Policies <u>5,50</u>	and <u>5.40</u> and are r	easonable al	nd directly related to the
Authority's busine				Markon J.	Jalis
Travelers Signa	ture: Any C		,	Date: <u>4</u>	1/29/16
CERTIFICATION	ON BY ADMINIST	TRATOR (Where Ad	iministrator is the F	ixecutive Co	mmiltee the Authority
Clerk's signature	la required)	, , , , , , , , , , , , , , , , , , ,	بسم وسدانه جدا احدده المداد اللالا	(F) 1 1 1 1 1 1 1 1 1 1 1 1 1 1 1 1 1 1 1	minimon me i manority
-	below, I certify the fol	lowina:			
, , ,	, ,	π	n frevel request shi	d the details	provided on the reverse.
2, The cond Authority	erned out-of-town tra	vel and all identified ex enable in comparison to	penses are necess the anticipated be	ary for the a nefit to the A	dvancement of the authority,
	's Policies <u>3.30</u> and <u>3</u>				1 .
Administrator's	Signature:	garani		Date	: 8/10/16
AUTHORITY (ATION ON BEHA			
, Tony R (Please leave plank	. Russell, Au. Whoever clerk's the mee	Alos Cy Cley	(, hereby ce	ertify that this	document was approved
by the Executive	∋ Committee at its	9-10-110	· ·	neeting.	•
•	******	Leave blank and we will inse	nt (he meeting date.)	H	

Purchase Confirmation

& User GONZALEZ, AMY

Purchase Confirmation

Purchase Information

Date of Purchase; Jul 11 2016 6:59PM

Ms. Amy Gonzalez Purchase Number: 9081 Payment method: Credit card Order Number: 84272.00 Transaction Numbers:

Detail

Code Description

16306/REGMEETINGFull Conference

Quantity

Unit Price

Extended Amount

\$795,00

\$795,00

Total:

\$795,00 -\$795.00

Payments: Balance:

\$0,00

Registrant Detail

Registrant ID

Registrant Name

Meeting

Confirmation Number

32129

Ms. Amy Gonzalez

2016 ACI-NA World Conference & Exhibition

84272

QΚ

PRINT

RTRAVELTRUST

Traveltrust Corporation 374 North Coast Hwy 101, Suite F Encinitas, CA 92024 Phone: (760) 635-1700



Wednesday, 24AUG 2016 05:04 PM EDT

Passengers: AMY GONZALEZ (15)
Agency Reference Number: AJHIEJ

Click here to view your current litnerary or ETicket receipt on-line: tripcase.com

Delta Air Lines Confirmation GS7RCH

Please review your itinerary and report any discrepancies to Traveltrust within 24hrs of receipt Be sure to visit www.traveltrust.com for additional travel information

You are a valued client and we want to do everything possible to make your trip enjoyable and worry free. Because the unexpected can occur, we offer the Travel Insured Plan. It has excellent benefits and combines insurance coverage with Emergency Hotline Services, Please click the following link for a free quote or more information. Click Here (Currently Available For U.S. Departures Only)

- ***TRAVELTRUST STRONGLY RECOMMENDS CHECKING IN
- ***ONLINE WITH YOUR AIRLINE PRIOR TO EACH FLIGHT
- ***FOR THE MOST CURRENT TIMES AND ALERTS

FOR TRAVEL TO CANADA A US CITIZEN

MUST HAVE A VALID PASSPORT

YOU CANNOT TRAVEL OUT OF THE UNITED STATES IF YOUR US PASSPORT EXPIRES WITHIN 6 MONTHS OF YOUR DEPARTURE DATE YOUR INTERNATIONAL TRAVEL MAY REQUIRE VACCINATIONS. PLEASE CHECK WWW.CDC.GOV FOR LATEST REQUIREMENTS

CERTAIN FARES MAY REQUIRE REISSUANCE AT TIME OF CANCELLATION, PLEASE CONTACT THE AIRLINE OR TRAVELTRUST

AR Thursday, 225EP 2016		
Delta Air Lines	Flight Number: 0352	Class: Q-Coach/Economy
From: San Diego CA, USA	Depart: 11:46 AM	
To: Detroit Metro MI, USA	Arrive: 07:19 PM	
Stops: Nonstop	Duration: 4 hour(s) 33 minute(\$)
Seats: 39D	Status: CONFIRMED	Mlles: 1958 / 3133 KM
Equipment: Boeing 757 Jet	MEAL; FOOD FOR PURCHASE	<u> </u>
DEPARTS SAN TERMINAL 2 - ARRIVES DTV	VE.H.MCNAMARA TERMINAL	
Delta Air Lines Confirmation number is GS7	•	normal and many think for another a metallicity (2012) (22 CM LIMA) has been assumed and of the Propositions.

	Equipment: Boeing 757 Jet	MEAL: FOOD FOR PURCHAS	SE .
	DEPARTS SAN TERMINAL 2 - ARRIVES DTW E	.H.MCNAMARA TERMINAL	
	Delta Air Lines Confirmation number is GS7RC		
AIR	Thursday, 22SEP 2018		
	Delta Air Lines		
	Operated By; EXPRESSJET DBA DELTA CONNECTION	Flight Number: 5240	Class: Q-Coach/Economy
	From: Detroit Metro MI, USA	Depart: 08:15 PM	
	To: Montreal, Canada	Arrive: 10:07 PM	
	Stops: Nonstop	Duration: 1 hour(s) 52 minute	9(8)
	Seats: 14B	Status: CONFIRMED	Miles: 518 / 829 KM

Equipment: CRJ-700 Canadair Regional Jet DEPARTS DTW E.H.MCNAMARA TERMINAL

Delta Air Lines Confirmation number is GS7RCH

Tuesday, 278EP 2016

Delta Air Lines

Operated By: EXPRESSJET DBA DELTA

CONNECTION

From: Montreal, Canada

To: Atlanta GA, USA

Stops: Nonstop Seats: 15B

Equipment: Canadair Regional Jet

ARRIVES ATL TERMINAL MAYNARD JACKSON INTL TERM

Delta Air Lines Confirmation number is GS7RCH

Class: Q-Coach/Economy

Miles: 1002 / 1603 KM

Class: Q-Coach/Economy

Miles: 1888 / 3021 KM

Flight Number: 5537

Depart: 12:45 PM

Arrive: 03:34 PM

Status: CONFIRMED

Flight Number: 1792

Status: CONFIRMED

Depart: 04:24 PM

Arrive: 05:57 PM

MEAL: REFRSHMNT/PUR

Duration: 2 hour(s) 49 minute(s)

Duration: 4 hour(s) 33 minute(s)

MEAL: FOOD FOR PURCHASE

Delta Air Lines

From: Atlanta GA, USA To: San Diego CA, USA

Tuesday 27SEP 2016

Stops: Nonstop

Seats: 32C

Equipment: Boeing 737-900 Jet

DEPARTS ATL SOUTH TERMINAL - ARRIVES SAN TERMINAL 2

Delta Air Lines Confirmation number is GS7RCH

A PORTION OF THIS TRIP MAY BE REFUNDABLE, PLEASE RETURN UNUSED PORTIONS TO TRAVELTRUST FOR POSSIBLE REFUND. DELTA AIR LINES CONFIRMATION NUMBER - GS7RCH FOR EMERGENCY SERVICE FROM UNITED STATES - 888-221-6043 FOR EMERGENCY SERVICE FROM CANADA - 888-221-6043

Ticket/Invoice Information

Ticket for:

AMY GONZALEZ

Date |ssued: 8/24/2016

Ticket Nbr: DL7856796274 Electronic Tkt: Yes Amount: 856.82

Invoice Nbr. 5393988

Base; 714.00 US Tax: 53.56 USD GST/HST Tax: 1.00 USD QST Tax: 1.90 USD XT Tax: 86.36 USD

40,00

Service fee: Date issued:

AMY GONZALEZ 8/24/2016

Document Nbr. XD0680025444

Amount:

Charged to: AX********

Total Tickets: 856.82 Total Fees: 40.00

Total Amount: 896.82

Click here 24 hours in advance to obtain boarding passes: DELTA

Click here to review Baggage policies and guidelines:

<u>DELTA</u>

Check operating carrier website for any policies that may vary.



AIRPORTS COUNCIL INTERNATIONAL



2016 ACI-NA/World Annual Conference/World Annual General Assembly September 25-28, 2016 | Montréal

DRAFT AGENDA ACI-NA LEGAL COMMITTEE WORKSHOP **FALL 2016**

Montreal, Quebec, Canada September 24-25, 2016

WIFI: ACINA Password: airports2016 Palais des Congrès de Montréal • Montréal, Québec

Thank you to our host airport:

AĒROPORTS DE

Friday, September 23, 2016

5:00pm --Legal Steering Group Meeting (By Invitation Only) 7:00pm

Saturday, September 24, 2016

Registration 7:30am --6:30pm

7:30am --Continental Breakfast 8:30am

8:30am -Welcome & Opening Remarks 8:45am

Raymond S. Ilgunas, Committee Chair, General Counsel, Los Angeles World Airports-Legal Department

Pierre Gagnon, Committee Vice Chair, Vice-président, Affaires juridiques et secrétaire.

Aeroports de Montreal

Freedom of expression and the right to manifest (demonstrate) at airports in the European. 8:45am -Canadian and US context. What are the legal rights at airports and what are the limits an airport may 10:15am impose? Topics include labor organizations' protests/billboards; controversial social issues protests: religious groups' organized activities; distribution of materials, silent protests, picketing.

Moderator: Debra A. Braga, Chief Legal Officer, Jacksonville Aviation Authority

Speakers:

Richard Charney, Global Head of Employment and Labour Norton Rose Fulbright Canada LLP / S.E.N.C.R.L., s.r.l. Paul Griffin, Senior partner Norton Rose Fulbright, London office Peter Hayvren, Calgary airport Jodi Howick, The Howick Law Group

10:15am — Morning Break 10:30am

10:30am -11:30am Legal Issues In How Air Traffic Control Authorities Interact (or not) with Airports and Communities - Common legal Issues between airports and navigation organizations. How do ATC organizations engage with airports and the public? Is it different for federal government versus private ATC organizations? How do they deal with drone integration? The following Issues will be addressed: a) how do airports and the ATC authority allocate or share responsibility for noise management and the handling of complaints on this matter? b) what changes are expected from the evolution in technology and what could be the implications for airports? c) when changes in flight paths are required or recommended, what are the consultation obligations with interested parties and how to handle such a process? What should be the consideration given to comments from interveners, etc.?

Moderator: Pierre Gagnon, Vice-président, Affaires juridiques et secrétaire, Aeroports de Montreal

Speakers:

George Donovan, Assistant General Counsel, Nav Canada

Andrew Charlton, Aviation Advocacy, Switzerland

Gary Norek, Director of Airspace Services, Federal Aviation Administration.

11:30am – Noon

Noise Potential Outcomes and Implications for Airports Arising from FAA Review of 65DNL Noise Significance Threshold

Moderator: Thomas Anderson, General Counsel Metropolitan Airports Commission, Minneapolis-St. Paul International Airport

Speaker:

John Putnam, Partner, Kaplan Kirsch & Rockwell

12:00pm = "Lunch"

1:15pm – 2:15pm

Safety Management Systems (SMS) - Legal oversight and recordkeeping in anticipation of SMS implementation (FAA supplemental NPRM was issued in U.S. Canadian airports have aiready been operating under SMS requirement. Legal issues include protection of SMS information from public records requests and litigation discovery, and the use of SMS reports (identifying potential safety problems) in litigation against the airport, and the extent of airport reporting obligations for incidents that involves third parties over which the airport has little or no control. How have Canadian airports addressed/lived with those issues?

Moderator: Mark Gardner, Deputy General Counsel, Pease Development Authority, Portsmouth, NH

Speakers:

Dave Bannard, Partner, Foley & Lardner

Pierre Gagnon, Vice-président Affaires juridiques et secrétaire. Aeroports de Montre al

2:15-2:45pm

Discussion of Additional Issues of Mutual Interest Among U.S., Canadian, and European Lawyers (Closed Session. No one representing interests adverse to airports on topics being discussed may attend during that discussion)

Moderators:

Raymond S. Ilgunas Committee Chair, and General Counsel, Los Angeles World Airports-Legal Department

Pierre Gagnon, Committee Vice Chair, and Vice-président Affaires juridiques et secrétaire, Aeroports de Montreal

Speaker:

Andrew Chariton, Aviation Advocacy, Switzerland

2:45pm → Afternoon Break 3:00pm ٣

3:00pm – 4:15pm

How to legally manage Big Data in the airports business.

Privacy law issues on data and images gathering through airports' internet services, apps or social media services. How Europe, Canada, and the U.S. handle privacy in airports related to the gathering of information from passengers via CCTV cameras, airport stores, personal information provided to airports through website and apps, information used for marketing purposes, etc.

Moderator: Ann Morgan, Director, Fennemore Craig Jones Vargas (Outside General Counsel, Reno Tahoe Airport)

Speakers:

Suzanne Morin, VP, Assistant GC and Chief Privacy Officer of Sun Life Financial Fabrice Naftalski, Avocat Associé, Attorney at law Partner, EMEIA Head of Data Protection and IPIT Law Practice, Ernst & Young Société d'Avocats

Michael Stephens, General Counsel, Hillsborough County Aviation Authority

4:15 pm - 5:15pm

Transborder Issues in Ride-booking Company Operations at Airports

TNCs in some jurisdictions have agreed to airport charges, even supporting legislation allowing airports to regulate TNCs and charge them for their airport operations. Also, how can airports address TNC concerns about protecting from public disclosure documents deemed and marked trade secrets by the TNCs; how do airports handle public (internal or external government agencies) or private (bond underwriters, investors, credit agencies) financial reporting and disclosures?

Moderator: Sheryl Bregman, Airport General Counsel, Office of the San Francisco City Attorney, San Francisco International Airport

Speakers:

Cynji Lee, Dade County Attorney's Office (Miami International Airport)

Anita Poston, Partner, Vandeventer Black (outside general counsel to Norfolk Airport Authority)

5.15pm

Adjourn for the day

Sunday, September 25, 2016

7:30am -

Registration

7:00pm

Continental Breakfast

8:00am --9:00am

9:00am --10:15am

Litigation Update (Closed Session. No one representing interests adverse to airports on topics being discussed may attend during that discussion)

Discussion of current and recent litigation of significance to airports

Moderator: Joseph F. Messina, Deputy Director of Aviation for Regulatory Affairs

Philadelphia International Airport

Cases/Speakers: Love Field DC Circuit decision clarifies that agency advice/guidance/direction/correspondence/etc. is not final agency action, and not appealable. How does this square with Dania Beach? What are the implications for airports that seek agency guidance? Is a Part 16 decision the only way to obtain a binding agency interpretation of airport obligations? Peter Kirsch, Partner, Kaplan Kirsch& Rockwell LLP -Skydive Myrtie Beach v. Horry County Department of Airports FAA Final Agency Decision Upholding airport action, and implications for other cases of FAA's use of ex parte materials. Dave Bannard, Partner, Foley & Lardner

-Approaches to responding to FAA Notices of Proposed Civil Penalties, *Melissa Allison*, Partner, Anderson & Kreider.

-NAACP v. Philadelphia First Amendment case involving airport's right to ban non-commercial advertising. Status of case, implications for other airports, ACI-NA amicus brief. Joseph F. Messina, Deputy Director of Aviation for Regulatory Affairs

Phlladelphia international Airport.

(Others to be Determined by Pending or Recently Completed Litigation)

10:15am ← 10:30am

10:15am — Morning Break

۲

10:30am – 11:30am

Legal Issues Relating to Car-Sharing Operations Arising at Airports – How can airports prevent operations by entities that have no contractual relationship with the airport? What about assertions that car-sharing companies are not rental car operations and are not subject to airport requirements for licensing and payment of fees (asserted pre-emption via internet law)? Legal issues related to potential competition of car-sharing with rental car providers who have fee agreements with airports. Also, how to address rental car companies' desire to share space with affiliated car-sharing services (e.g., Enterprise Car Share, Zip Car, Hertz on Demand);

Moderator: Daniel S. Reimer, Assistant General Counsel, Denver International Airport **Speakers:**

Gregory M. Scott. President, Merevir Consulting (Government Affairs Representative for American Car Rental Association (ACRA))

11:30am – Noon

General FAA/Legislative Update

Moderator: Ray Ilgunas, Committee Chair, General Counsel, Los Angeles World Airports-Legal Department

Speakers:

Eddle Angeles, Associate Administrator for Airports, FAA Annie Russo, Vice President of Government and Political Affairs

12:00pm — 1:00pm	d Lunc h
1:00pm – 1:45pm	Contract Language required by FAA in Airport Contracts. Moderator: Raymond S. Ilgunas, Committee Chair, General Counsel, Los Angeles World Airports-Legal Department
1:45- 2:30pm	Speaker: Joseph E. Manges, Airports and Environmental Law Division, Office of Chief Counsel, Federal Aviation Administration

TSA Update – Security issues of interest to airports in the U.S. and Canada. Topics include security badge process and ways to deny badges for questionable applicants:

Moderator: Robert C. Watson, Senior Vice President & CLO, Metropolitan Nashville Airport
Authority

Speaker:

Francine Kerner, Chief Counsel, Transportation Security Administration

2:30pm -2:45pm

Afternoon Break

2:45pm -- 3:45pm

Airport General Counsel Panel – You're Just Appointed as Airport General Counsel: Now What? What real world aspects of the job are important to know, but difficult to understand without extensive experience? Seasoned general counsels provide valuable tips and answer your questions on managing a legal department, hiring and managing outside counsel, balancing airport interests and the political interests of the airport governing body, and more.

Moderator: *Elaine Rodriguez*, General Counsel, Dallas/Fort Worth International Airport **Speakers:**

Tim Abbott Assistant County Attorney, Dade County Aviation Department

Tom Anderson, General Counsel Metropolitan Airports Commission, Minneapolis-St. Paul International Airport

Ray Ilgunas, Committee Chair, General Counsel, Los Angeles World Airports-Legal Department

Leila Lahbabi Senior Assistant City Attorney/Airport Attorney, Charlotte Douglas International Airport

Selma Lussenburg, Vice President Governance, Corporate Safety & Security, General Counsel and Corporate Secretary, Greater Toronto Airports Authority

3:45pm – 4:15pm

Airport Law Roundtable (Closed Session. No one representing interests adverse to airports on topics being discussed may attend during that discussion)

Discussion of current issues of interest to airport lawyers.

Moderator: Louisa Goldstein, Counsel and Assistant Attorney General Maryland Aviation Administration, Thurgood Marshall Baltimore Washington International Airport (BWI) **Topics/Speakers**

Louisville's decision to "defederalize" the process of protecting airport approaches (tree trimming). Does this approach hold promise for airports that have immediate action items that do not depend on AIP funding when the airport cannot obtain timely FAA approval to act? *Peter Kirsch*, Partner, Kaplan Kirsch& Rockwell LLP

The DOT OIG's current investigation into FAA's treatment of airports grandfathered from the prohibition against diversion of airport revenue; scope of the investigation; implications for grandfathered airports; and tips for all airports on how the OIG conducts audits and how airports can be prepared and take appropriate preventive measures. *TJ Roskelley*, Partner, Anderson & Kreiger.

Adjourn

5:00pm Exhibition Hall Grand Opening

Mark Your Calendars! Spring 2017 Legal Conference May 3-6, 2017 Amelia Island, FL

理。當時都是其會致得新的語

http://www.omnihotels.com/hotels/amelia-island-plantation

Hotel



1255 Jeanne-Mance St., P.O. Box 130 Montréal (Québec) H5B 1E5 Tel: 514 982-1234

Fax: 514 285-1243 montreal hyatt.com

INVOICE

Payee Amy Gonzalez

1445 Elevation Road San Diego CA 92110

United States

Confirmation No.

1913786301

Group Name

ACI NA WORLD CONFERENCE

Booking No.

32FKTZ3J

Room No.

0415

Arrival

09/22/16

Departure

09/27/16

Page

1 of 2

Folio Window

1

1,451.83

0.00

Follo No.

1117534

G.S.T. # 807214218 P.S.T. # 1214207601

Date	Description		Charges	Credits
09/22/16	SAC -Allment (R/S -Food) (D)	CHECK# 12378	41,86	
09/22/16	Chambre (Room)	عديد المستوسية الداد المحاصلية	229,00	
09/22/16	TTQ		8,02	
09/22/16	TPS (GST)		11.85	
09/22/16	TVQ (PST)		23.64	
09/23/16	Chambre (Room)		229.00	
09/23/16	TTQ		8.02	
09/23/16	TPS (GST)		11,85	
09/23/16	TVQ (PST)		23.64	
09/24/16	Chambre (Room)		229,00	
09/24/16	TTQ ,		8.02	
09/24/16	TPS (GST)		11,85	
09/24/16	TVQ (PST)		23,64	
09/25/16	Chambre (Room)		229.00	
09/25/16	TTQ '		8.02	
09/25/16	TPS (GST)	•	11,85	
09/25/16	TVQ (PST)		23,64	
09/26/16	SAC -Allment (R/S -Food) (D)	CHECK# 12539	15.42	
09/26/16	Chambre (Room)		229.00	
09/26/16	TTQ '		8.02	
09/26/16	TPS (GST)		11,85	
09/26/16	TVQ (PST)		23.64	
09/26/16	Garage (Parking)		32.00	
09/27/16	Visa	XXXXXXXXXXXXXXXXXXXXXXXXXXXXXXXXXXXXXX	•	1,451.83

Guest Signature

I agree that my liability for this bill is not walved and I agree to be held personally liable in the event that the indicated person, company or association falls to pay for any part or the full amount of those charges.

Hyatt Gold Passport Summary

No Membership to be credited

Join Hyatt Gold Passport today and start earning points for stays, dining and more. Visit goldpassport.com

Balance

TTQ	40.10
GST	62.87
PST	125,43
Total	228.4

LOOKING FORWARD TO WELCOMING YOU AGAIN!

Our goal is to provide you with the best possible service. You may receive a short e-mail survey where you will have the opportunity



Currency Converter CAD/USD for the 24-hour period ending Monday, Oct 24, 2016 22:00 UTC @ */- 0%

Currency I Have:

Currency | Want:

1,451.83 CAD

1,087.25 usb

CAD/USD Details

CAD/USD for the 24-hour period ending Monday, Oct 24, 2016 22:00 UTC @ % 0%

Selling 1,451.83 **CAD** → you get 1,087.25 **USD**

Buying 1,451,83 CAD 🔞 you pay 1,087,42 USD

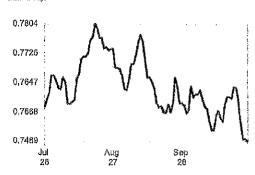
Rate Details

CAD/USD for the 24-hour period ending Monday, Oct 24, 2016 22:00 UTC

	Bid	Ask
e element	Sell 1 CAD	Buy 1 CAD
MIN	0.74634	0.74645
AVG	0.74888	0,74900
MAX	0.75259	0.75277

Recent Trends

CAD/USD everage daily bld prices f.ast 90 days



Take trusted OANDA Rates™ with you on your travels

CAD/U	SD					Liala USD/C			580084 Lai appahe+-4>10		,,,,,,,,,,,,,,,,,,,,,,,,,,,,,,,,,,,,
Interban Oct 26, 2	k Rate +/- (1016)%				Interbar Oct 26,	nk Rata +/- 2016	0%			
ÇAD	USD	CAD	USD	CAD	USD	USD	CAD	USD	CAD	USD	CAD
1	0.75	15	11.23	45	33.70	1	1.34	15	20.03	45	60,08
2	1.50	20	14.98	50	37,44	2	2.67	20	26,70	50	66,76
3	2,25	25	18.72	100	74.89	3	4.01	25	33.38	100	133,51
4	3.00	30	22.47	250	187,22	4	5.34	30	40,05	250	333,78
5	3.74	35	26.21	500	374.44	5	6.68	35	46.73	500	667.56
	7,49	40	29,96	1,000	748.88	10	13.35	40	53,40	1.000	1,335,11

9/22 Taxi CAN 50 = US #37.44



Coop Taxi de l'Ouest

570, Ave Marshall, Dorval QC H9P 1C9

cooptaxl.com

Reçu 07970

Date 22-9-16 Heure 11:45

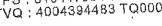
Permis 21976 Vignette 8160

De/From

Destination Down Town

Montant/Amount 50! 00

TPS: 810447094 RT0001 TVQ: 4004394483 TQ0001









Currency Converter CAD/U9D for the 24-hour period ending Monday, Oct 24, 2018 22:00 UTC @ 1/- 0%

Currency I Have:

Currency | Want:

50.00 CAD

37,4442 usp

CAD/USD Details

CAD/USD for the 24-hour period ending Monday, Oct 24, 2010 22:00 UTC @ +/- 0%

Selling 50,0000 CAD → you get 37,4442 USD

Buying 50,0000 CAD → you pay 37,4501 USD

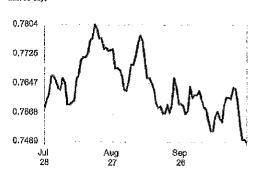
Rate Details

CAD/USD for the 24-hour period anding Monday, Oct 24, 2016 22:00 UTC

	Bid	Ask
	Sell 1 CAD	Buy 1 CAD
MIN	0.74634	0.74645
AVG	0.74888	0,74900
MAX	0.75259	0,75277

Recent Trends

CAD/USD average delly bid prices



Take trusted OANDA Rates™ with you on your travels

CAD/USD Interbank Rate +/- 0% Oct 25, 2016					TITLETON TO A VANISA BAR	USD/C Interbar Oct 25,	nk Rale +/- (0%			V ₂ ,
CAD	USD	CAD	USD	CAD	usp	USD	CAD	USD	CAD	USD	GAD
1	0.75	15	11.23	45	33.70	1	1.34	15	20.03	45	60,08
2	1.50	20	14.98	50	37.44	2	2.67	20	26.70	50	66,76
3	2.25	25	18.72	100	74.89	3	4.01	25	33,38	100	133.51
4	3,00	30	22.47	250	187,22	4	5.34	30	40.05	250	333.78
6	3,74	35	26,21	500	374.44	5	6.68	35	46.73	500	667.56
10	7,49	40	29,96	1,000	748.88	10	13,35	40	53,40	1.000	1,335,11

9/22 Dinner CANBO = #14.97 US

Service Aux Chambres HYATT REGENCY MONTREAL

1255 Jeanne Mance, CP 130 Montreal, Quebec H5B 1E5 Tel. 1-(514)-982-1234

1295849 David

T.P.S. 807214218

T.V.Q. 1214207601

Paiement Du

FACT 12378 C	LIENT 1
2016-09-22 10:1	16PM
*********** REIMPRESSIO	
1 Livraison	3,00
1 Pizza Italien	17.00
1 1 CTH TOTAL IN	
	. Antistantian .
syrah	4 OD
15% SVC Charge	4.80
15.00 %	-
Subtotal	\$32.00
Frais de Service	\$4,80
1 65 24 (414 (414) () 414	

-- ---- facture imprimée -2016-09-22 10:16PM The state of the s

\$1.69 63.37

SOME LEGIS

TPS: 1.69 \$ TVQ: 3.37 \$

Total: 41,86 \$

RÉIMPRESSION



1265, RUE JEANNE-MANCE MONTREAL



Currency Converter
CAD/USID for the 24-hour period ending Monday, Oct 24, 2016 22:00 UTC @ H- 0%

Currency | Have:

Currency | Want:

20.00 CAD

14.9777 USD

CAD/USD Details

OAD/USD for the 24-hour period ending Monday, Oct 24, 2016 22:00 UTC @ +/- 0%

Selling 20.0000 **CAD** → you get 14,9777 **USD** Buying 20,0000 CAD → you pay 14,9800 USD

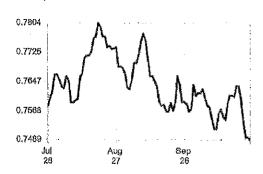
Rate Details

CAD/USD for the 24-hour period ending Monday, Oct 24, 2016 22:00 UTC

	Bld	Ask
	Sell 1 CAD	Buy 1 CAD
MIN	0.74634	0.74645
AVG	0.74888	0.74900
MAX	0.75259	0,75277

Recent Trends

CAD/USD average daily bid prices Lasi 90 days



Take trusted OANDA Rates™ with you on your travels

CAD/U	\$D					USD/CAD							
Interban: Oot 25, 2	k Rate +/- (2018	0%				Interbank Oot 25, 20)%					
CAD	USD	GAD	USD	ÇAD	USD	USD	CAD	USD	CAD	USD	CAD		
1	0.75	15	11,23	45	33.70	1	1.34	15	20.03	45	60.08		
2	1.50	20	14.98	50	37,44	2	2.67	20	26,70	50	66.76		
3	2.25	25	18.72	100	74.89	- 3	4.01	25	33,38	100	133.51		
4	3.00	30	22,47	250	187.22	4	5,34	30	40.05	250	333,78		
5	3.74	35	26,21	500	374,44	5	6.68	35	46,73	500	667,58		
10	7.49	40	29.96	1.000	748.88	10	13.35	40	53.40	1.000	1,335,11		

9/23Dinner CAN \$45.00 = \$ 05 33.69

Laloux 250, AVE. DES PINS EST MONTREAL, QUEBEC

Plat principal
1 DIVERS NOURRITURE \$45,00
Dessert
1 MARTIN DELOXE 1000
Digestif
SOUS-TOTAL 1.P.S.
T.V.Q.

TPS: 105925614 RT0001 TVQ: 1002928899 TQ0001

Heure: 23:18 5 CLIENTS 9 ADDITIONS

MERCI !

VOUS AVEZ ETE SERVI PAR : BAR LALDUX

TPS: 4.31 \$ TVQ: 8.59 \$

Total: @ \$

FACTURE ORIGINALE

The second secon





Currency Converter CAD/USD for the 24-hour period ending Monday, Oct 24, 2016 22:00 UTC @ +/- 0%

Currency I Have:

Currency | Want:

45.00 CAD

33,6998 usp

CAD/USD Details

CAD/USD for the 24-hour period ending Monday, Oct 24, 2016 22:00 UTC @ $+/\sim$ 9%

Selling 45.0000 CAD → you get 33.6998 USD Buying 45.0000 CAD → you pay 33.7051 USD

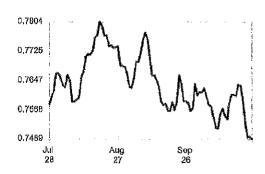
Rate Details

CAD/USD for the 24-hour period ending Monday, Oct 24, 2018 22:00 UTC

	Bid	Ask
	Sell I CAD	Buy 1 CAD
IXIN	0.74634	0.74645
AVG	0.74888	0.74900
MAX	0.75259	0.75277

Recent Trends

CAD/USD overage daily bid prices Last 90 days



Take trusted OANDA Rates[™] with you on your travels

CAD/U	SD 08					USD/C	AD				
Interbani Oct 25, 2	k Rate +/- (016)%				Interbank Rate +/- 0% Oct 25, 2016					
CAD	USD	CAD	USD	CAD	USD	USD	CAD	USD	CAD	USD	CAD
1	0,75	15	11,23	45.	33,70	1	1.34	15	20,03	45	60.08
2	1.50	20	14,98	50 .	37,44	2	2.67	20	26,70	50	66,76
3	2.25	25	18.72	100	74.89	3	4.01	25	33,38	100	133.51
4	3.00	30	22.47	250	187.22	4	5,34	30	40,05	250	333,78
5	3.74	35	26.21	500	374,44	5	6.68	35	46.73	500	667,56
10	7.49	40	29.96	1,000	748.88	10	13.35	40	53,40	1,000	1,335,11

9/23 Lonch CAN \$18.40 = US# 13.77

SESAME 288, SAINTE-CATHERINE O. MONTREAL, QC H2X 2A1

14:16:17 Ven., 23 Septembre 2016 #288535

TBL#2-1

1. THATE COCO MED \$8.75 1 DUMPLING CREVET \$7.2F

> SOUS-TOTAL TPS \$0.80 \$1.60

\$18.40

TPS #814067-11 TYQ #12-0197740 1'(ent

YOUS AYEZ ETE SERVI R: Melodia

> PUUR COMMANDER TEL 514 508-0622

TPS: 0,80 \$ TVQ: 1,60 \$

Total: 18,40 \$

FACTURE ORTHINALE

7016-09-23 14:11:10 MEV:14149103-1012643F 288, RUF SAINTE-CATHERINE O MONTREAL



Currency Converter CADJUSD for the 24-hour period ending Monday, Oct 24, 2016 22:00 UTC @ +/- 0%

Currency I Have:

Currency I Want:

18.40 CAD

13.7795 USD

CAD/USD Details

GAD/USD for the 24-hour period ending Monday, Oct 24, 2016 22:00 UTC @ +/- 0%

Selling 18,4000 CAD → you get 13.7795 USD

Buying 18,4000 CAD → you pay 13,7816 USD

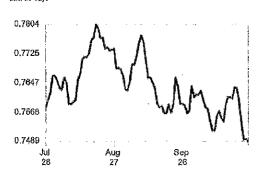
Rate Details

CAD/USO for line 24-hour period ending Monday, Oct 24, 2016 22:00 UTC

	Bid	Ask
	Sell 1 CAD	Buy 1 CAD
MIN	0.74634	0.74645
AVG	0.74888	0.74900
MAX	0,75259	0,75277

Recent Trends

CAD/USD average delly bid prices Last 90 days



Take trusted OANDA Rates[™] with you on your travels

CAD/USD USD/CAD											
Interban Oct 25, 2	k Rate 4/⊷ 2016	0%				Interbar Oct 26, 3	nk Rate +/- (2016)%			
CAD	USD	CAD	USD	CAD	USD	USD	CAD	USD	CAD	USD	CAD
1	0.75	15	11.23	45	33,70	1	1.34	15	20,03	45	60.08
2	1.50	20	14.98	50	37,44	2	2,67	20	26.70	б0	66.76
3	2.25	25	18.72	100	74.89	3	4.01	25	33.38	100	133,51
4	3.00	30	22.47	250	187,22	4	5,34	30	40,05	250	333.78
5	3,74	35	26,21	600	374.44	5	6,68	35	46,73	500	667,56
10	7.49	40	29.96	1,000	748.88	10	13,35	40	53.40	1,000	1,335,11

Complexe Désjardins 150 Rue Sainte-Catherine Ouest Montréal QC H2X 3Y2 Rest: 1444684

Bienveritisschież McDonatd 'Si TPS: 827911694 www.pvqs=49491648265255

> 9.2015, defaunced to the control to the component above costs of the control to t

CS # 1

26/09/2016 18:13:54

and more than the more as in the transfer of the complete of t

—Qtė Article	TOTAL	
1 Hamburger fromage 1 6 McCroquettes	1.59 5.29	DÉCOL
1: Moustande épsicée 1: Moustande épsicée	0.00	ZEK
Total partiel	8 8R	8
TPS systems in old a sale for the scholor	0.34	· 8
IVQ fotal pour pengor tell single environment	0,69 7.91	
Personal Market		æ
Ajustement d'arrondissement		Ħ
Total arrondi	7,90	
Argent remis	- <u>20.00</u> - 30.30	
- Monnate 2017年表示的主席公司	12.10	
	/ White Sales	8

VENTE 11n5n8gjwk

TPS: 0,34 \$ TVQ: 0,69 \$

PATEMENT REQU



2016-09-26 18:40:08 MEV-11456501-10697566 RESTAURANT MCDONALDS COMPLEXE DES JARDINS 150-163, RUE SATNTE-CATHERINE D'MONTREAL RESTAURANT DE LE CONTREAL RESTAURANT MONTREAL RESTAURANT DE LA RESTA

Annual day of Projection and the Control of States and Annual Stat



9/26 Dinner

Currency Converter CAD/USD for the 24-hour period ending Monday, Oct 24, 2016 22:00 UTC @ +/- 0%

Currency I Have:

Currency | Want:

7.91 CAD

5.92367 USD

CAD/USD Details

CAD/USD for the 24-hour period ending Monday, Oct 24, 2016 22:00 UTC @ +/- 0%

Selling 7.91000 CAD → you get 5.92367 USD Buying 7,91000 **CAD** → you pay 5,92461 **USD**

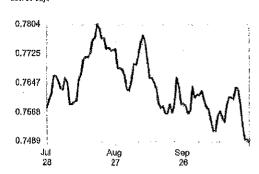
Rate Details

CAD/USD for the 24-hour period ending Monday, Oct 24, 2016 22:00 UTC

	Bid	Ask
	Sell 1 CAD	Buy 1 CAD
MIN	0,74634	0.74845
AVG	0.74888	0.74900
MAX	0.75259	0,75277

Recent Trends

CAD/USD average daily bid prices



Take trusted OANDA Rates™ with you on your travels

CAD/U	SD				USD/CAD								
Interbank Rate +/- 0% Oct 25, 2016						Interbank Rate +/- 0% Oct 25, 2016							
CAD	USD	CAD	USD	CAD	ŲSD	USD	CAD	USD	CAD	USD	CAD		
1	0,75	15	11.23	45	33,70	1	1.34	15	20.03	45	60,08		
2	1.60	20	14.98	50	37.44	2	2,67	20	26.70	50	66.76		
3	2.25	25	18.72	100	74.89	3	4.01	25	33.38	100	133.51		
4	3.00	30	22.47	250	187.22	4	5.34	30	40,05	250	333,78		
5	3.74	35	26,21	500	374.44	5	6,68	35	46.73	500	667.56		
10	7,49	40	29,96	1,000	748.88	10	13,35	40	53,40	1,000	1,335,11		

9/27 Taxi

CAN 450 = US #37.44

TAXI PONTIAC NEWMAN-LAFLEUR 4363-5111 767-6666 5931-6666
22/9/6 \$ 112
COATE / / P
DE/FROM:
Алто:
N° Vignette / Cum No. N° permis de travail / Work permit No.
NIP: Cie
Signature du conducteur / Drivers algnature
Signature du client / Clistoment signature 4854170
WISA MinsterCantl



Currency Converter
CAD/USD for the 24-hour period ending Monday, Oct 24, 2016 22:00 UTC @ +/- 0%

Currency I Have:

Currency I Want: *

50.00 CAD

37.4442 USD

CAD/USD Details

CAD/USD for the 24-hour period ending Monday, Oct 24, 2016 22:00 UTC @ +/- 0%

Selling 50,0000 CAD →

you get 37.4442 USD

Buying 50.0000 CAD →

you pay 37.4501 USD

Rate Details

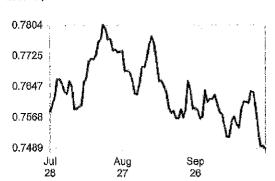
CAD/USD for the 24-hour period ending Monday, Qct 24, 2016 22:00 UTC

	Bid	Ask			
	Sell 1 CAD	Buy 1 CAD			
MIN	0.74634	0.74645			
AVG	0.74888	0.74900			
MAX	0,75259	0.75277			

Recent Trends

CAD/USD average daily bid prices Last 90 days

9/27 Taxi



Take trusted OANDA Rates™ with you on your travels

1/8/4																			
CAD/	ับรเ	D				841	7/	ADN,	USD.	CA	ND.				(2)	C	ANDK.		
Interba Oct 25		Rate +/- (18	0%						Interbank Rate +/- 0% Oct 25, 2016										
CAD	-111	USD	CAD		USD	CAD		UŞD	USD		CAD	USD		CAD	USD		CAD		
1	>	0.75	15	þ	11.23	45	}	33.70	1	¥	1.34	15	ŀ	20.03	45	ŀ	60,08		
2	•	1.50	20	F	14.98	50	٠	37,44	2	٠	2.67	20	٠	26.70	50	ì	66.76		
3	٠	2.25	25	F	18.72	100	١	74.89	3	F	4.01	25	,	33,38	100	+	133,51		
4	+	3.00	30	1	22.47	250	ì	187.22	4	Þ	5.34	30	ŀ	40,05	250	ı	333,78		
5	ŧ	3.74	35	F	26.21	500	ŧ	374,44	5	۲	6.68	35	ŧ	46.73	500	t	667.56		
10	۲	7.49	40	F	29.96	1,000	۲	748.88	10	١	13,35	40	٠	53.40	1,000	٠	1,335.11		

PAUL ROBINSON

SAN DIEGO COUNTY REGIONAL AIRPORT AUTHORITY

TRAVEL EXPENSE REPORT - Board Members

(To be completed within 30 days from travel return date)

Board member name:	Paul Robinson										
Departure Date:	9/24/2016	Retu	ırn Date:		9/28/2016		Rep	10/	10/28/16		
Destination:	Washington, D.C.										
	Travel and Lodging Expense Reimbur. required supporting documentation. A										
should be explained in the sp		ii radalpis iri		•						Coldi nonia	
⁵ <u>Bus</u>	siness Expense Reimbursement Policy	3.30	4	Travel and	l Lodging E	xpense Re	imburseme	ent <u>Policy 3</u>	.40		
		Authority Expenses			E	oard Mem	ber Expen	ises			
	und in de la companya da la company	(Prepaid by	SUNDAY	MONDAY	TUESDAY	WEDNESDAY	THURSDAY	FRIDAY	SATURDAY		
		Athty)	9/25/16	9/26/16	9/27/16	9/28/16			9/24/16	TOTALS	
Dailv PerDiem Limitations: **GSA Daily Hotel Rate or	Conference Hotel Rate		325.00	325.00	325.00				325.00		
	ainment & Incidentals (ME&I)	25 AV 15 1719	69.00	69.00		2500 Strate of	7570 JA	PENNS TEST	69.00		
Air Fare, Railroad, Bus (attacl		379.20	2005 3255 7725 S.	50 P10 P10 11 11 11 11 11 11 11 11 11 11 11 11 1	M. Add. And F. M. Add Or	W. 1461-08-15- A. 16-1	waraana ee ee yo o			0,00	
Conference Fees (provide cop	y of flyer/registration expenses)	1,300.00								0.00	
Rental Car										0.00	
Gas and Oil		4.5								0.00	
Garage/Parking										0.00	
Mileage - attach mileage forn										0.00	
	s pd.) To/From meetings, airport, etc.		225.22	15.00					20.00	35.00	
Hotel - Actual Expense Paid Allowable Hotel (Lessor of			325.00 325.00				0.00	0.00	325.00 325.00	reason appearance to accordance	
Hotel Taxes Paid	Actual of GSA Allowance)		47.13		 	•	0.00	0.00	47.13	188.52	
Telephone, Internet and Fax			47.10	77.10	77,10					0.00	
Laundry								<u> </u>		0.00	
Meals, Entertainment & Inc	idenfals (M,E&I):		Market Six		31 3000		er grade		40 000		
Meals (include tips pd.)	Breakfast		19.52	What Kerl	结卷的有	12,30	iği yetiyi		14 g 12 21		
	Lunch				40.67			Child S			
	Dinner			58.16					28.33		
	Other Meals			p. 40.4	1 1 1 1 1 1 1 1 1 1 1 1 1 1 1 1 1 1 1	1.00	14 1 1 1 1 1 1 1 1 1 1 1 1 1 1 1 1 1 1	2.2	V= 11 (44.00)		
Entertainment (Hospitality)			1,301,047-337.9	9 (12.00)		1900 (m. Kwi 18)		Park in the	62 12 03 13 G		
	ops and other hotel servers tips pd.) To/From meal destinations						Colorations	Terrepolitade Station	Aline Aline		
Total Meals, Entertainme	44-1-7-7-7-7-7-7-7-7-7-7-7-7-7-7-7-7-7-7	en e	0.00	58.16	40.67	12,30	0.00	0.00	28.33		
GSA Allowance for M.E&	and the second of the control of the second of the control of the second	And the second of the second	69.00			A CONTRACTOR OF THE PARTY OF TH	The second second	The second section of the	5 5 5 5 5 5 5 5 5 5 5 5 5 5 5 5 5 5 5		
an annual transport of the same of the sam	of Actual or GSA Allowance)		0.00	A selection of the sele	Comments of the Comments of th	and the second s	7982198 3000 1000	and the second of the second of the second of			
Alcohol is a non-reimbursable	- Valletin - Indian	1000 Sec. 10 10 10 10 10 10 10 10 10 10 10 10 10	2 1 1 1 1 1 1 1 1 1 1 1 1 1 1 1 1 1 1 1	10 - 10 10 TOTAL STATE	A CONTRACTOR OF THE PARTY OF TH	3 (4 (4 (4 (4 (4 (4 (4 (4 (4 (4 (4 (4 (4	apriliancy operation	Se Section Contraction		0.00	
										0.00	
										0.00	
										0.00	
	Total Expenses	1,679,20	1,091.13	1,164.29	1,131.80	0.00	0.00	0.00	420.46	1,650.68	
							1				
				Grand Tri	ip Total				· · · · · · · · · · · · · · · · · · ·	3,329.88	
								<u>-</u> .			
				Less Casi	h Advance	(attach copy	of Authority of	()	<u> </u>		
Alcohol is a non-reimbursat	ole expense			Less Expe	enses Prep	aid by Auth	nority			1,679.20	
¹ Give names and business aff	iliations of all persons whose meals we	re paid by tr	aveler.	Due Trav	eler - if pos	itive amoun	t, prepare ch	heck request	t		
Failure to attach required documentat	ion will result in the delay of processing reimburser	nent. If you hav	ve any	Due Auth				yable to SDC		1,650.6	
								ng even if the	-0.5-		
	acknowledge that I have read, unders										
	imbursement Policy ⁶ and that any purc				l will be my	responsibi	lity. I furth	er certify th	at this repo	ort of travel	
expenses were incurred in co	onnection with official Authority busines	ss and is tru	e and corre	ect.							
Prepared By:	inda Gehlken			_	Ext.:		x2557 ₄		_		
Traveler Signature:	Pintaryole Name		_		Date:	10%	25/1	6			
Administator's signature:				-	Date:				-		
A	UTHORITY CLERK CERTIFICATION	ON BEHAL	F OF EXE	CUTIVE CO	OMMITTEE	(To be co	mpleted b	y Clerk)			
	hereby certify that								1		
Olasta Olassatus	Lieleby certify the	ธ.กอ นUUI	nont was a	pproved by				,,,oomig of			
Clerk Signature:				_	Date:				-		

SAN DIEGO COUNTY REGIONAL AIRPORT AUTHORITY OUT-OF-TOWN TRAVEL REQUEST

GENERAL INSTRUCTION

A.	All travel request	a must conform	to appli	cable provisions	of Policies	<u>3.30</u> and <u>3.40</u>
----	--------------------	----------------	----------	------------------	-------------	-----------------------------

B. Personnel traveling at Authority expense shall, consistent with the provisions of Policies 3.30 and 3.40 use the most economical means available to affect the travel.

TRAVELER: Travelers Name:		Dep	t: <u>2</u>	and the second s
Position: Position:	ldent/CEO	n, Counsel		Chief Auditor
All other Authority employees (does not require executiv	re committee admini	ștyator a	pprovat)
2. DATE OF REQUEST: 7/13/16 PLANN			<i>j</i> (1 9/28/16
DESTINATIONS/PURPOSE (Provide details of paper as necessary): Destination: Washington D.C. Syntagetion:		uttend S.D. Region		
Explanation:				
4. PROJECTED OUT-OF-TOWN TRAVEL EXT A. TRANSPORTATION COSTS: • AIRFARE • OTHER TRANSPORTATION (T B. LODGING C. MEALS D. SEMINAR AND CONFERENCE FE E. ENTERTAINMENT (If applicable) F. OTHER INCIDENTAL EXPENSES TOTAL PROJECTED TRAVEL CERTIFICATION BY TRAVELER By m associated expenses conform to the Authority's Authority's business.	faxi, Train, Car Rental) ES L EXPENSE y signature below, I cer s Policies 3.30 and 3.40	\$ 15 \$ 120 \$ 21 \$ 1,30 \$ \$ 5 \$ 3,51	le and d	ut-of-town travel and directly related to the
CERTIFICATION BY ADMINISTRATO Clerk's signature is required). By my signature below, I certify the following: 1. I have conscientiously reviewed the ab 2. The concerned out-of-town travel and Authority's business and reasonable in 3. The concerned out-of-town travel and Authority's Policies 3.30 and 3.40. Administrator's Signature:	OR (Where Administration over out-of-town travel) all identified expenses as comparison to the anti-	request and the de are necessary for t clpated benefit to t conform to the requ	talls pro he adva he Auth ulremen	vided on the reverse. Incement of the Pority.
AUTHORITY CLERK CERTIFICATION	V ON BEHALE OF			
AOTHORIT OLLRIVOLITHOAHOL				
l, (Please leave blank. Whoever clerk's the meeting will in	sad their name and tille i	, hereby certify tha	t this do	ocument was approved
	ank and we will insert the med	meeting	-	

September 25, 2016

7:00 PM - 9:00 PM

Sunday - Welcome Reception, Sponsored by Kaiser Permanente

Location: Altitude Room (Roof Level), W Hotel Washington DC, 515 15th St NW, Washington, DC 20004

September 26, 2016

7:45 AM - 8:00 AM

Delegation Photo

Location: Great Room (Lower Level), W Hotel Washington DC, 515 15th St NW, Washington, DC 20004

8:00 AM - 9:00 AM

Monday - Breakfast, Sponsored by SDSU

Location: Great Room (Lower Level), W Hotel Washington DC, 515 15th St NW, Washington, DC 20004

Speakers:

• Eileen Braden, VP of Political Affairs, US Chamber

Jack Howard, SVP of Congressional Affairs, US Chamber

9:00 AM - 9:20 AM

Introduction to Hidden Heroes by Senator Elizabeth Dole

Location: W Hotel; 515 15th St NW, Washington, DC 20004 Meeting Objectives: Senator Elizabeth Dole makes an important announcement about San Diego's newest designation in regards to her initiative, Hidden Heroes.

9:15 AM - 10:00 AM

The National Security Case for TPP with Jim Arkedis

Location: Great Room, W Hotel Washington DC, 515 15th St NW,

Washington, DC 20004

Meeting With: Jim Arkedis, President, 4DPAC

Meeting Objectives: Jim Arkedis is the President of 4DPAC, a political action committee that supports candidates with internationalist national security platforms, and a specific focus on development. He appears regularly on CNN and MSNBC to comment on security and foreign policy, and has written for the New York Times, Washington Post, and The Atlantic, among others. He will share his expertise through the perspective of TPP, a major Chamber priority.

POC: Stefanie Benvenuto, Chamber staff

10:00 AM - 10:45 AM

Department of Commerce

Location: 1401 Constitution Ave., N.W., Washington, DC 20230 Entrance: Enter through the main visitor's entrance on 14th street (directly across from the Ronald Reagan Building). Area under construction.

Check-in: Delegates will need a picture ID and will pass through metal detectors. Either Patrick or other DOC staff will escort the group to the meeting room.

Meeting With: John M Anderson; Geri Word, Director of the Office of North America; and SelectUSA Executive Director Vinal Thummalapally

Meeting Objectives:

- High Level Economic Dialogue (HLED) recent memorialization and plan to transcend Presidential Administrations for a long-term collaborative relationship between the US and Mexico; including the reestablishment of the desert rail line.
- The need to reach significant milestones for Otay Mesa East
- TPP

POC: Patrick J. Krissek, Mexico Desk Officer, Office of North America, 202-482-4231

10:00 AM - 10:45 AM

U.S. Interagency Council on Homelessness

Location: Cannon House Office Building, Room 122, 27
Independence Avenue SE. Washington D.C. 20003
Meeting With: Matthew Doherty, Executive Director of the United States Interagency Council on Homeless
Meeting Objectives:

- Introduction to the operation of USICH.
- Discuss intersection of healthcare & homelessness-coordinated systems and coordinated entry.
- Urge HUD to revise the federal funding formula for homelessness prior to the end of the year.
- Highlight San Diego successes in addressing homelessness.

POC: Kenya Wiggins, kenya.wiggins@usich.gov

10:45 AM - 11:45 AM

Key Education & Workforce Staffers - House Education & Workforce Committee

Location: Longworth House Office Building, Room 1040, 9 Independence Ave SE, Washington, DC 20515

Meeting With: Eunice Ikene & Udochi Onwubiko, Labor Policy Associates

POC: Christine Godinez, (202) 226-2068, christine.godinez@mail.house.gov

11:00 AM - 11:45 AM

General Services Administration

Location: GSA Headquarters, 1800 F Street Rm 1408,

NWWashington, DC 20405

Entrance: Meet Ningurm at the 1800 F St. door where she will escort the group. Photo ID required.

*please arrive no later than 10:45am for security clearance

Speaker: Denise Turner Roth, Administrator

Meeting Objectives:

- General overview and update of the San Ysidro Port of Entry Modernization and Expansion
- Vision and innovative concept of the future Otay Mesa East Port of Entry

10.00 / 11 1

POC: Ningrum W Spicer, (202) 316-8367, purwaningrum.spicer@qsa.gov

11:00 AM - 11:45 AM

Rear Admiral Paul D. Pearigen - US Navy

Location: Cannon House Office Building, Room 122, 27
Independence Avenue SE. Washington D.C. 20003
Meeting With: Rear Admiral Paul D. Pearigen of the US Navy.
Admiral Pearigen will be assuming command of Navy Medicine
West in late 2016.

Meeting Objectives: Introduce Adm. Pearigen to the San Diego business community, learn about his plans for Navy Medicine West and hear high-level overview of latest developments and innovation in military medicine.

11:15 AM - 11:45 AM

Congresswoman Mimi Walters

Location: Cannon House Office Building, Room 236, 27
Independence Ave SE, Washington, DC 20003
Meeting Objectives: Economic Development/Gig Economy
POC: Gabriela Sterling, (202) 225-5611,
qabriela.sterling@mail.house.gov

11:30 AM - 1:00 PM

Monday - Luncheon, Sponsored by Dentons

Location: Denton Offices, 1900 K St NW, Washington, DC 20006 Lunch served at 11:30am

Program begins at noon

Speakers: Former Congressman Bill Owens, Ron Kaufman, John Russell IV, Margeaux Plaisted

Meeting Objectives: Our always exciting and informative partners at Denton's bring together a panel of former elected officials, campaign strategists and legislative experts to discuss the 2016 election.

1:00 PM - 1:45 PM

Deputy Secretary Nani Coloretti - Department of Housing & Urban Development

Location: Department of Housing & Urban Development, 451 7th Street S.W., Washington, DC 20410

Meeting With: Nani Coloretti, Deputy Secretary

Meeting Objectives: Highlight the important opportunity the Department has to adopt a new federal formula for homelessness funding, as San Diego has been inadequately funded for decades. Thank the Department for their assistance in extending the Moving to Work program, and identify recent successes of the region including Housing Our Heroes, and the rehab of the Hotel Churchill.

Meeting Lead: Rick Gentry, San Diego Housing Commission POC: Casimir Peters, <u>Casimir Peters@hud.gov</u>

1:15 PM - 1:45 PM

Senior Advisor to the Secretary - Department of Veterans Affairs

Location: U.S. Department of Veterans Affairs - Central Office, 810 Vermont Ave NW, Washington DC 20420 Meeting With: Matthew Collier, Senior Advisor to the Secretary **Meeting Objectives:** Transitioning veterans and Housing & Urban Development-Veterans Affairs Supportive Housing (HUD-VASH) program

POC: Nickole Logan, Executive Assistant, (202) 461-1752; nickole.logan@va.gov

http://www.va.gov/homeless/hud-vash.asp

1:30 PM - 2:15 PM

McKinsey & Company

Location: 1200 19th St, NW, Wash, DC 20036 10th floor plaza **Meeting Objectives:** Vivian Riefberg, Senior Partner at McKinsey will discuss dynamics of the Presidential election and share information from McKinsey's Presidential Transition Initiative. Then we will break-out into the following groups.

Speakers:

W. Thomas Dohrmann, Senior Partner
Vivian Riefberg, Senior Partner
Jeff Berg, Partner
Kevin Neher, Partner
Drew Erdmann, Partner
Jon Spaner, Advisor on Homeland Security
Shannon Peloquin, Associate Principal
Ron Ritter, Expert Principal in Service Operations
Alex Kazaks, Expert Principal in Innovation and Technology
Martha Laboissiere, Senior Expert on Education
John Means, Partner

2:00 PM - 2:30 PM

Key NIH/Public Health Staffer - Office of Senator Alexander (TN)

Location: 104 Hart Office Building, Room 725, Washington D.C. 20002

Meeting With: Laura Pence Meeting Objectives:

- Receive update on mental health policy
- Discuss telehealth opportunity
- Review concerns of MACRA implementation
- Discuss public health issues/concerns

POC: Katherinne Bell, (202) 224-1409,

Kathryn_Bell@help.senate.gov

2:15 PM - 3:00 PM

McKinsey & Company Break Out Sessions Location:

Break-Out Sessions:

- Customer Experience (includes travel and tourism)
- Capital Productivity and Infrastructure (airports, seaports, real estate, public transportation, engineering and services, and water and waste)
- Innovation and technology (as applied to the City's aspiration to build the tech economy)
- Smart Cities and Economic Development
- Healthcare
- Education

3:00 PM - 3:45 PM

Brookings Institution - Bilateral Cities Initiative

The <u>Global Cities Initiative</u> (GCI) is a joint project of the Brookings Institution and JPMorgan Chase to help U.S. and international cityregions strengthen their international economic competitiveness and connections for sustained growth and high-quality jobs.

Location: The Brookings Institution - 1755 Massachusetts Ave

NW, Washington, DC 20036, 5th floor

Entrance: At entrance, check-in with security

Speaker: Marek Gootman, Fellow and Director, Strategic

Partnerships & Global Initiatives

POC: Anthony will greet us in the lobby, 202-238-3113

3:00 PM - 4:30 PM

Department of Transportation Presents the Future of Autonomous Vehicles

Location: 1200 New Jersey Ave SE Washington, DC 2059

Meeting With: Greg Winfree, Assistant Secretary for Research
and Technology, Mark Rosekind - NHTSA Administrator
Egan Smith, and Kevin Dopart - Intelligent Transportation
Systems - Joint Program Office

Meeting Objectives: The global shift to automous vehicles is moving at a breakneck pace but is confronted with technological, regulatory and legal complications. Representatives from the Office of the Secretary, NHTSA & FHWA will share insights in to policy trends and regulatory development both on the federal and state level. Panelists will also address whether the current federal and state funding methods and structures are driving the innovation required.

POC: Nate Turnbull, (202) 413-1008, NTurnbull@connect.org

3:15 PM - 3:45 PM

Deputy Secretary Chris Lu, Department of Labor

Location: Department of Labor, FPB Building, 200 Constitution

Ave NW, Washington, DC 20210

Meeting With: Chris Lu, Deputy Secretary

Meeting Objectives:

- Highlight successful initiatives to address increased workforce participation in San Diego
- Discuss the Deputy Secretary's efforts to increase veteran hiring
- Address the issue of disconnected youth in San Diego

POC: Kwanice Jackson, (202)693-6092, jackson.kwanice@dol.gov

4:00 PM - 4:30 PM

US Trade Representative's Office

Location: EEOB 210/2121650 Pennsylvania Avenue N.W., Washington, DC 20502

Entrance: Check in at security checkpoint at the corner of 17th and State place, NW by 3:40 to allow time for security procedures.

Meeting With: Barbara Weisel, Chief Negotiator TPP

Meeting Objectives:

- TPP update, likelihood of passing in lame duck term
- TTIP
- Brexit

POC: Max Oltersdorf, (202)395-9590, Max_L_Oltersdorf@ustr.eop.gov

6:00 PM - 7:30 PM

Monday - Reception Sponsored by Cox

Location: Holeman Lounge, The National Press Club, 529 14th

Street NW (13th Floor), Washington, DC 20045

8:00 PM - 10:00 PM

No-Host Presidential Debate Viewing

Location: Bar Deco, 717 6th St. NW, Washington, DC 20001

10:00 PM - 2:00 AM (September 27, 2016)

Capitol Tour w/ Congressman Vargas

Location: US Capitol

Capitol Tour w/ Congressman Vargas

September 27, 2016

8:00 AM - 9:00 AM

Tuesday - Breakfast

Location: Great Room, W Hotel Washington DC, 515 15th St NW,

Washington, DC 20004

Speaker: Carlos Sada, Mexican Ambassador to the United States

9:30 AM - 10:15 AM

Congressmembers Vargas and Issa

Location: Cannon House Office Building, Room 122, 27

Independence Ave SE, Washington, DC 20003 **POC:** Christina Reyes (Vargas), (202) 225-

8045, Christina.Reves@mail.house.gov; Katle Weiss (Issa), (202)

225-3906, Katie Weiss@mail.house.gov

10:30 AM - 11:00 AM

Key Energy & Water Staffer - Office of Congressman Peters (CA-52)

Location: Office of Congressman Peters, Cannon House Office Building, Room 122, 27 Independence Ave SE, Washington, DC

20003

Meeting With: K.C. Jaski, Legislative Assistant

POC: K.C. Jaski, (202) 225-0508, KC.Jaski@mail.house.gov

10:30 AM - 11:00 AM

Key Healthcare Staffer - Office of Senator Bill Cassidy

(LA-6)

Location: 703 Hart Senate Office Building, Washington D.C.,

20002

Meeting With: Brenda Destro, Office of Senator Cassidy, Senior

Public Health Policy Advisor

Meeting Objectives: Discussion of Precision Medicine, Mental

Health, IMD Exclusion, and Telehealth.

POC: Jennifer Lauterbach, (202) 224-5824,

Jennifer_Lauterbach@cassidy.senate.gov

10:30 AM - 11:30 AM

Customs and Border Protection

Location: Ronald Regan Building, 4.4A Commissioner's Large Conference Room, 1300 Pennsylvania Ave NW, Washington, DC 20004

Entrance: Use the 14th street entrance. Check in with the

guards and call 202-344-2001 for escort.

Meeting With: Executive Assistant Commissioner Todd Owen Meeting Objectives:

- Update on the creation of a consolidated North American Trusted Traveler Program (Nexus, SENTRI, Global Entry)
- Simplifying the addition of a new vehicle for existing SENTRI/Global Entry users by removing this requirement or significantly reducing the approval time
- Construct a rail port of entry at Tecate which includes a preinspection facility
- Continue to work with the region to advance planning and construction of the Otay Mesa East POE
- Update on technology improvements at ports of entry to increase efficiency
- We also continue to support business hours expansion at the Tecate POE and increased staffing at our air and sea ports.

POC: Danyelle McDowell

10:30 AM - 11:30 AM

The State of San Diego's Military - Briefing by Dentons Location: W Hotel, 515 15th St NW, Washington DC 20004 Meeting Objectives: Hear from defense lobbying professionals about how San Diego's businesses and military installations are keeping the country safe. Will include expectations about the future of defense policy, and the businesses that contract with our major military institutions.

10:45 AM - 1:00 PM

National Cybersecurity & Communications Integration Center

Location: National Cybersecurity & Communications Integration Center, 1110 North Glebe Road, Arlington, Virginia 22201

Meeting With: Senior Staff

Meeting Objectives: The National Cybersecurity and Communications Integration Center is a 24x7 cyber situational awareness, incident response, and management center that is a national nexus of cyber and communications integration for the Federal Government, intelligence community, and law enforcement.

Important Note: The facility is approximately 20 minutes from the W by taxi. Due to the classified nature of the NCCIC, access is available to U.S. Citizens only (not open to Foreign Nationals). The closest metro station is the Ballston stop on the orange line. All visitors will be required to present a valid government-issued photo identification. Please allow 10 minutes to clear security. Upon clearing security, proceed to the 7th Floor for the tour and briefing.

POC: Nate Turnbull, Cell: (202) 413-1008, NTurnbull@connect.org

Deputy Secretary Victor Mendez, Department of Transportation

Location: U.S. Department of Transportation (Lincoln Room-9th Floor), 1200 New Jersey Ave SE Washington, DC 20590 Entrance: The main visitor's entrance is located in the West Building, on New Jersey Avenue and M Street (next to the Starbucks). Upon entering the lobby, please proceed to the security desk and inform them that you have a meeting with the Deputy Secretary. A member of our team meet you downstairs and escort you to the meeting location. Additionally, please remember to arrive at least 10 minutes prior to your meeting to allow enough time to check-in and go through security. If you would like more information on directions to our building as well as parking or metro information please visit https://www.transportation.gov/directions.

Meeting With: Victor Mendez, Deputy Secretary

POC: Deva Tucker, 202 430 8053, Deva.Tucker@dot.gov

12:00 PM - 1:00 PM

Tuesday - Luncheon, Sponsored by Kalser Permanente

Location: Kaiser Permanente Center for Total Health, 700 2nd St NE, Washington, DC 20002

Speaker: Jeff Roe, Founder & Principal, Axiom Strategies **Meeting Objectives:** Join us to hear from Jeff Roe, the former campaign manager for Senator Ted Cruz's 2016 Presidential race. Roe is the Founder and Principal of Axiom Strategies, one of the fastest growing firms in Washington, DC. He'll provide a unique insight into the Republican Primary of 2016 and an exciting look ahead to November.

1:15 PM - 1:45 PM

Key Small Business & Jobs Staffer - Office of Congressman Issa

Location: Cannon House Office Building, Room 122, 27 Independence Ave SE, Washington, DC 20003 Meeting With: Legal Fellow and 1st Lt J. Michael O'Neill, USMC POC: Michael O'Neill, (202) 713-7328, michael.oneill@mail.house.gov

2:00 PM - 2:30 PM

Congress Members Peters, Davis & Hunter

Location: Cannon House Office Building, Room TBD, 27 Independence Ave SE, Washington, DC 20003 Meeting With: Rep. Peters, Rep. Davis & Rep. Hunter POC: Baillee Brown (Peters), Cynthia Patton (Davis); Liz Argo (Hunter)

2:00 PM - 3:00 PM

Department of State

Location/Entrance: 2201 C Street NW, which is the main entrance to the State Department.

*Please arrive by 1:30pm for clearance.

Meeting With: John Creamer, Deputy Assistant Secretary Meeting Objectives:

 Overview of the administration's successes & future challenges with regard to U.S. relations with Mexico (lessons learned, policy recommendations/advice for next administration). Overview of the U.S.-Mexico relationship with particular emphasis on the State Department's role in promoting cross-border trade as well as building more efficient border infrastructure.

2:00 PM - 3:30 PM

Hidden Heroes Press Conference/Elizabeth Dole Foundation

Location: Capitol Visitors Center Auditorium, 1st St NE, Washington, DC 20515

3:00 PM - 3:30 PM

Key Health Staffer - Office of Senator Feinstein

Location: 104 Hart Office Building, Room 331, Washington, DC 20002

Meeting With: Megan Thompson, Legislative Assistant POC: Megan Thompson, (202) 223-3841,

Megan_Thompson@feinstein.senate.gov

3:00 PM - 3:30 PM

Key Water Staffer - Office of Congressman Vargas (CA-51)

Location: Cannon House Office Building, Room 122, 27

Independence Ave SE, Washington, DC 20003

Meeting With: Aaron M. Allen, Senior Legislative Assistant

POC: Aaron M. Allen, (202) 225-8045,

Aaron.Allen@mail.house.gov

3:00 PM - 4:00 PM

Department of Homeland Security

Meeting With: Alan Bersin, Assistant Secretary

3:30 PM - 4:00 PM

Key Military & Veterans Staffer - Office of Congressman Peters (CA-52)

Location: Cannon House Office Building, Room 340, 27

Independence Ave SE, Washington, DC 20003

Meeting With: Sterling McHale, Legislative Aide, House Veterans

Affairs Committee

POC: Sterling McHale, (202) 225-0508 (office),

Sterling,McHale@mail.house.gov

3:30 PM - 4:15 PM

Clean Energy Briefing from Leading Think Tank - Third Way

Location: Cannon House Office Building, Room 122, 27

Independence Ave SE, Washington, DC 20003

Meeting With: Ryan Fitzpatrick, Deputy Director of the Clean

Energy Program

http://www.thirdway.org/about/team/ryan-fitzpatrick

4:00 PM - 4:30 PM

Congressmember Joe Wilson (SC-2) - Armed Services Committee

Location: 2229 Rayburn House Office Building, Washington DC

Meeting Contact: Emily Saleeby, 202.225.2452

White House Biotech Regulation Roundtable/White House Office of Science & Technology Policy

Location: White House Eisenhower Executive Office Building, Room 460, 1600 Pennsylvania Ave NW, Washington, DC 20515

Meeting Objectives: Each of the Federal regulatory agencies (USDA, HHS & EPA) with jurisdiction over biotechnology products have developed regulations and guidance under each of their existing laws, resulting in a complex system for assessing and managing health and environmental risks of the products of biotechnology. The White House recently initiated a process to modernize the Federal regulatory system for biotechnology. Members of the Office of Science and Technology Policy overseeing the modernization will brief the San Diego delegation on framework for the modernization and process for building a long-term strategy to ensure that the Federal regulatory system protects public health while promoting innovation.

POC: Nate Turnbull, cell: (202) 413-1008,

NTurnbull@connect.org

IMPORTANT NOTE: full security details required.

5:30 PM - 7:00 PM

Tuesday - Reception sponsored by Charter

Location: Mexican Cultural Institute, 2829 16th St NW,

Washington, DC 20009

September 28, 2016

8:00 AM - 9:00 AM

Wednesday - Breakfast - Closing Session

Location: Great Room, W Hotel Washington DC, 515 15th St NW,

Washington, DC 20004

Speakers: Gerrit Lansing, Chief Digital Officer, Republican National Committee & Mike Moschella, Director, DKC Analytics Meeting Objectives: An exciting overview from national campaign experts that explains the new and innovative ways data and technology are impacting campaigns and elections.

Gehlken Linda

From:

Russell Tony

Sent:

Thursday, August 04, 2016 7:52 AM

To:

Gehlken Linda

Subject:


FW: San Diego Regional Chamber Mission to Washington, D.C. - Application Approved

From: Katie Truong [mailto:ktruong@sdchamber.org]

Sent: Wednesday, August 03, 2016 5:37 PM

To: Russell Tony

Subject: San Diego Regional Chamber Mission to Washington, D.C. - Application Approved



Dear Paul:

Your application for the <u>San Diego Regional Chamber Mission to Washington</u>, <u>D.C.</u> has been approved. We will process the credit card submitted for the order amount below.

Please see additional details below pertaining to your account. Keep this email for your records, as your confirmation will be needed to access your profile and trip agenda.

Confirmation Number: NPNCBLCKZ8G

Attending: Paul Robinson

Number in Party: 1 Time: 7:00 PM

Date: September 25, 2016

Location: W Hotel Washington DC

Address: 515 15th St. NW, Washington, District of Columbia 20004

<u>Click here</u> to view your current registration details. You will be asked to enter your confirmation number.

ACCOMMODATIONS:

Registration fees do not include hotel or air fare.

San Diego Regional Chamber of Commerce has negotiated special group rates at the \underline{W} Washington, D.C. for \$325/night plus tax. Please make your reservation as soon as possible \underline{by} visiting this link or by contacting the hotel at (202) 661-2400. You must

mention the San Diego Regional Chamber block to get the special group rate. Group rate available until August 26, 2016 and subject to availability.

ORDER SUMMARY:

Order Summaries:	Туре	amt Ordered Am	nt Paid	· ajjic
03-Aug-2016 8:37 PM ET	online order	\$1300.00	\$1300.00	\$0.00
Payment Details:	Type Reference	\$#	Aint Paid	The second second
03-Aug-2016	Visa			\$1300.00

Sincerely,

Katie Truong
Marketing & Events Manager
San Diego Regional Chamber of Commerce
ktruong@sdchamber.org



Your payment for the San Diego Regional Chamber Mission to Washington, D.C. event has been successfully processed. Please save this email for your records.

Transaction Information:

Item

Transaction Information Quantity Amount

Event Registration

\$1,300.00

1 \$1,300.00

Transaction Total \$1,300.00

Registration Confirmation Number: NPNCBLCKZ8G

View your registration

If you have any questions about this transaction or email, please contact Katie Truong directly at ktruong@sdchamber.org.

NTRAVELTRUST

Traveltrust Corporation 374 North Coast Hwy 101, Suite F Encinitas, CA 92024 Phone; (760) 635-1700



Wednesday, 27JUL 2016 01:29 PM EDT Passengers: PAUL ROBINSON (02) Agency Reference Number: JDGUVO

Click here to view your current itinerary or ETicket receipt on-line: tripcase.com

American Airlines Confirmation JDGUVO

Please review your itinerary and report any discrepancies to Traveltrust within 24hrs of receipt Be sure to visit www.traveltrust.com for additional travel information

You are a valued client and we want to do everything possible to make your trip enjoyable and worry free. Because the unexpected can occur, we offer the Travel Insured Plan. It has excellent benefits and combines insurance coverage with Emergency Hotline Services. Please click the following link for a free quote or more information. Click Here (Currently Available For U.S. Departures Only)

化硫酸钠 经销售 医硫基酚 医毒素	. " "."			30.00		
24SEP 2016	24	av	Saturd		1-55	AIR.
43CF ZUI0	- 4-	av.	Saturu		100	AII.

American Airlines

From: San Diego CA, USA

To: Phoenix AZ, USA

Stops: Nonstop

Seats: 23C

Equipment: Boeing 737-800 Jet

DEPARTS SAN TERMINAL 2 - ARRIVES PHX TERMINAL 4

Frequent Flyer Number: AAT7C4858

AISLE SEAT CONFIRMED

American Airlines Confirmation number is JDGUVO

AIR Saturday, 24SEP 2016

American Airlines

From: Phoenix AZ, USA To: Washington Reagan Natl DC, USA

Equipment: Airbus Jet

Stops: Nonstop

Seats: 26D

DEPARTS PHX TERMINAL 4 - ARRIVES DCA TERMINAL C

Frequent Flyer Number: AAT7C4858

AISLE SEAT CONFIRMED

American Airlines Confirmation number is JDGUVO

AIR Wednesday, 28SEP 2016

American Airlines From: Washington Reagan Natl DC, USA

To: Dallas/Ft Worth TX, USA

Stops: Nonstop

Seats: 27D

Flight Number: 1597 Depart: 12:55 PM

Arrive: 02:10 PM

Duration: 1 hour(s) 15 minute(s)

Status: CONFIRMED

Miles: 304 / 486 KM

Class: Q-Coach/Economy

Miles: 1964 / 3142 KM

Class: Q-Coach/Economy

Depart: 02:45 PM

Arrive: 09:59 PM

Flight Number: 0498

Duration: 4 hour(s) 14 minute(s)

Status: CONFIRMED

MEAL: FOOD FOR PURCHASE

Class: Q-Coach/Economy Flight Number: 0419

Depart: 11:48 AM

Arrive: 02:05 PM

Duration: 3 hour(s) 17 minute(s)

Status: CONFIRMED

Miles: 1177 / 1883 KM

Equipment: Airbus A321 Jet

DEPARTS DCA TERMINAL C

Frequent Flyer Number: AAT7C4858

AISLE SEAT CONFIRMED

American Airlines Confirmation number is JDGUVO

AIR Wednesday, 28SEP 2016

American Airlines

From: Dallas/Ft Worth TX, USA

To: San Diego CA, USA

Stops: Nonstop Seats: 25D

Equipment: Airbus A321 Jet

ARRIVES SAN TERMINAL 2

Frequent Flyer Number: AAT7C4858 AISLE SEAT CONFIRMED

American Airlines Confirmation number is JDGUVO

MEAL: FOOD FOR PURCHASE

X

Class: Q-Coach/Economy

Depart: 02:55 PM Arrive: 03:57 PM

30.00

Flight Number: 0421

Duration: 3 hour(s) 2 minute(s)

Status: CONFIRMED

MEAL: FOOD FOR PURCHASE

Miles: 1175 / 1880 KM

THIS TICKET IS NON-REFUNDABLE AND MUST BE USED FOR THE FLIGHTS BOOKED, IF THE RESERVATION IS NOT USED OR CANCELLED BEFORE THE DEPARTURE OF YOUR FLIGHTS IT MAY HAVE NO VALUE. CONTACT TRAVELTRUST BEFORE YOUR OUTBOUND FLIGHT IF CHANGE IS NECESSARY.

AMERICAN AIRLINES CONFIRMATION NUMBER - JDGUVO FOR EMERGENCY SERVICE FROM UNITED STATES - 888-221-6043

Ticket/Invoice Information

Ticket for: PAUL ROBINSON

Date issued: 7/27/2016 Invoice Nbr: 5390665

Ticket Nbr: AA7849354794 Electronic Tkt: Yes Amount: 349.20

Base: 282.80 US Tax: 21.20 USD XT Tax: 45.20 USD

Charged to:

Service fee: PAUL ROBINSON Date issued: 7/27/2016

Document Nbr: XD0678903532 Amount:

Charged to:

Total Tickets: 349.20 Total Fees: 30.00 Total Amount: 379.20

Click here 24 hours in advance to obtain boarding passes:

<u>American</u>

Click here to review Baggage policies and guidelines:

<u>American</u>

TSA Guidance- a government issued photo id is needed for checkin.

Please allow minimum 3 hour check-in for International flights and 2 hours for Domestic.

For Additional security information visit www.tsa.gov.

Thank you for choosing Traveltrust!

Our Business Hours are 1am-5:30pm Pacific Monday - Friday.

Saturday from 9am-1pm Pacific.

For EMERGENCY AFTERHOURS assistance in the US, please call 888-221-6043 and use VIP Code SJE72.

You can also use the Direct Dial Number 682-233-1914 or the collect number 682-647-0061.

Each call is billable at a minimum \$25.00.

W Washington DC 515 15th Street, NW Washington, DC 20004 United States

Tel: 202-661-2400 Fax: 202-661-2425



Paul Robinson

SAN DIEGO REGIONAL CHAMBER OF

3225 N Harbor Dr

San Diego, CA, 92101

Page Number

Invoice Nbr

: 194858

Guest Number Folio ID

568266

1

24-SEP-16

20:44

Arrive Date Depart Date

28-SEP-16

09:36

No, Of Guest

Room Number Club Account

631

Tax Invoice

Tax ID:

W Washingto	on DC SEP-28-2	2016 09:37 AURE	EHAR	
Date	Reference	Description		Gharges (USD) Credits (USD)
24-SEP-16	RT631	Room Charge		325.00
24-SEP-16	RT631	Occupancy/Tour	ism	47.13
25-SEP-16	VI	Visa-1675		-1488.50
	For Authoriz	ation Purpose Onl	ly	
	xxxxxx1675			
	Date Code	e Authorized		
	24-SEP-16	021225	200	
\$	24-SEP-16	082870	1585.88	
25-SEP-16	RT631	Room Charge		325.00
25-SEP-16	RT631	Occupancy/Tour	ism	47.13
26-SEP-16	RT631	Room Charge		325.00
26-SEP-16	RT631	Occupancy/Tour	rism	47.13
27-SEP-16	RT631	Room Charge		325.00
27-SEP-16	RT631	Occupancy/Tou	rism	47.13
28-SEP-16		A		-0.02

For Authorization Purpose Only

xxxxxx2008

Continued on the next page

W Washington DC 515 15th Street, NW Washington, DC 20004 United States Tel: 202-661-2400 Fax: 202-661-2425 HOTELS

Paul Robinson

SAN DIEGO REGIONAL CHAMBER OF

3225 N Harbor Dr

San Diego, CA, 92101

Page Number

2

Invoice Nbr

194858

Guest Number Folio ID

568266

20:44

Arrive Date

24-SEP-16

Depart Date

28-SEP-16

09:36

No. Of Guest Room Number

631

Club Account

Date Code

25-SEP-16

25-SEP-16

Authorized

821123 152931

Approve EMV Receipt Signature Captured

TC:E175F3EBDD88EB48_TVR:0000008000_AID:A000000025010801

1

199

Application Label

** Total

1488.52

-1488.52

*** Balance

0.00

As a Starwood Preferred Guest, you could have earned 2977 Starpoints for this visit. Please provide your member number or enroll today.

Tell us about your stay, www.whotels.com/reviews

Continued on the next page

TAX	KICAB RECEIPT
	Time: 11:00 am Date: 9/26
Origin of trip: Raybr	
Pestination: W)(de	4
Fare: 12+3 \$15	Sign: PETZ

Orlver Signature

Root Cellar ₩
Washington DC 2 932790055 Leandro P 2
CHK 4645 TBL 207/1 GST(2) 9/27/2016 1:43 PM W/M, HUNS
1 Caesar Salad 19.00 I1 19.00 I1 19.00 I1 19.00 I1 19.00 I1 19.00 II 19.00
Subtotal: \$48.00 (29 9) Food Tax Total Due: \$52.80
Tip: 10- 10- 10- 10- 10- 10- 10- 10- 10- 10-
PRINT NAME: Robanson SIGNATURE: HERAL Gratuity Not Included

AREAS USA LAX, LLC. SAMMY'S WOODFIRED PIZZA LOS ANGELES INT'L AIRPORT 10407 Francisco B.

TBL 52/1

GST 1

4388

24SEP'16 7:20PM

DINE IN

1EDAMAME 7.00 -1CKTL-TITOS 15.00~ 1GRLD CHX SLD ADD 18.99 -1GL-NPA-CHARD-16.00- FOOD 25.99 BEVERAGE 31.00 TAX 5,13 TOTAL DUE \$62.12

Earn more MILES or POINTS! www.thanksagain.com/AREAS or text AREAS to 82257

For Guest Service, email:) guéstservice@areasmail.cóm Or Call 866.820.1178

AREAS USA LAX, LLC. SAMMY'S WOODFIRED PIZZA LOS ANGELES INT'L AIRPORT 4388 CHECK:

TABLE:

52/1

SERVER:

10407 Francisco B.

DATE:

24SEP'16 8:11PM

CARD TYPE:

ACCT #:

XXXXXXXXX

AUTH CODE: 563634 PAUL E ROBINSON

SUBTOTAL:

62.12

TIP:

TOTAL:_

SIGNED COPY TO MERCHANT

Cosi #82 Ronald Reagan National Airport Washington D.C. 20001

Sep28'16 10:16AM

12 mulu T		e in the state.
Chk 5689 Sep28'1	6 10:17A Gst 0	
Here 1 **To Go** 18 Ticket #	0.00	Cosi * * * Counter * 12 mulu T
1 Squagel & CC + Cream Chz	2.19	Chk 5689 Gst 0
1 Lrg Caffe Mocha 1 Squagel & CC	4.39 2.19	Here
+ Cream Chz 1 Lrg Coffee XXXXXXXXXXXXXXXXXXXXXXXXXXXXXXXXXX	2.41 · · · · · · · · · · · · · · · · · · ·	1 **To Go** 18 Ticket #
Subtotal Tax Payment	11.18 1.12 12.30 ✓	1 Squagel & CC Poppy + Cream Chz
If we did or did not expectations, we wou hear from you. Pleas 800-426-5971 x1021 o 82@hbfcares.com or text 703-831-7894	ld like to e call	1 Squagel & CC Poppy + Cream Chz



Tosca 1112 F STREET, N.W. Washington, DC 20004 Tel. 202.367.1990 Server 12 TEAM#2

Order 6938 09/26/16 8:57 PM

TABLE 37:1 Cust. 5

*** TABLE SERVICE ***

1 9:141 1/1 /2/1/14/14	
1 SQUASH BLOSSOM	16.00
→ 1 CAPRESE	17.00
2 NY STRIP	96.00
4 GR SWORDFISH	152.00
→ 1 GR SCALLOPS	38.00
1 TIRAMISU	12.00
1 PANNA COTTA	11.00
1 BARRETTA	12.00
1 1/2 FETT ALL'AMATRICIANA	14.00
1 1/2 PASTA SPECIAL	15.00
1 GNOCCHI	30.00
4 COFFEE	16.00
1 DECAF COFFEE	4.00

Taxable: 476.00

Sub-total:

Sales Tax:

476.00 \$55= 47.60 3.16 TAX (5.75%)

Total Due: 523.60#

-- Private dining space available

-- Please inquire at (202) 367-1990

-- Visit www.toscadc.com

Thank You !!!!

BUSINESS EXPENSE

LLOYD HUBBS

SAN DIEGO COUNTY REGIONAL AIRPORT AUTHORITY

2016

SDCRAA OCT 27 2016

MONTHLY MILEAGE and PARKING FEE REIMBURSEMENT REPORT

EMPLOYEE NAME LOYD HUBBS			PERIOD COVERED October Zoll	
DEPARTMEN	T/DIVISION	114689	U STORET TIE	
Z	POARI			
Date	Miles driven	Destination and purpose of trip	Parking fees & other transportation costs paid	\$\$\$
10/10/16	60	Bd. Rm Exec/Fin		
10/20/16	60	Bd. Run Bd Mtg		
18/27/16	60	Bd. Rm. Bd Mtg Bd. Rm. CIPOC		
, ,,				
				,,,
	···			
		Control of the contro		
	<u> </u>			,

**************************************	**************************************	and the specific of the state o		
		nessi argamy, mosantu un carry, no referitifo en rese è estreta en escana en escana en escana en escana en esc Escana		<u> </u>
	/////////////////////////////////////			<u>,,, , , , , , , , , , , , , , , , , , </u>
**************************************		<u> </u>		
SUBTOTAL	180		SUBTOTAL	en e

Computation of Reimbursement

		180-
REIMBURSEMENT RATE: (see below) *	Rate as of January 2016 X	0.540
TOTAL MILEAGE REIMBURSEMENT		-
PARKING FEES/TOLL CHARGES (ATTACH RECEIPTS)		
TOTAL REIMBURSEMENT REQUESTED		\$47-20
I acknowledge that I have read, understand and agree to *Authority Policy 3.30 - Business Expense Reimbursement Policy and that any purchases/claims that are not allowed will be my responsibility. I further certify that this report of business expenses were incurred in connection with official Authority business and is true and correct. Business Expense Reimbursement Policy 3.30		
SIGNATURE OF EMPLOYEE	DEPT./DIV. HEAD APPROVAL	

SAN DIEGO COUNTY REGIONAL AIRPORT AUTHORITY

Executive Committee	Meeting Date: NOVEMBER 7, 2016			
Subject:				
Review of the Proposed 2017 Master Calen	dar of Board and Committee Meetings			
Recommendation:				
Forward to the Board for acceptance.				
Background/Justification:				
Pursuant to the Ralph M. Brown Act (§54954) time and place for regular meetings by ordinar 2015-0105R set the current date and time for	nce, resolution, or by-laws. Resolution No.			
The proposed calendar was developed in accordance with the Ralph M. Brown Act and the criteria adopted by the Board. The objective is to provide consistency for public participation and the dissemination of information.				
Meetings for the Audit and Executive Personn scheduled to accommodate review of external for the President/CEO, Chief Auditor and Gen	audits and the performance evaluations			
A Special Board Meeting has been scheduled Board Retreat.	in March, to accommodate the anticipated			
The proposed 2017 Master Calendar of Board and Committee meetings is attached as Exhibit A.				
Fiscal Impact:				
Not applicable.				
Authority Strategies:				
This item supports one or more of the Authorit	y Strategies, as follows:			
☐ Community ☐ Customer ☐ Employ Strategy Strategy Strategy	- -			

Page 2 of 2

Environmental Review:

- A. This Board action is not a project that would have a significant effect on the environment as defined by the California Environmental Quality Act (CEQA), as amended. 14 Cal. Code Regs. Section 15378. This Board action is not a "project" subject to CEQA. Pub. Res. Code Section 21065.
- B. California Coastal Act Review: This Board action is not a "development" as defined by the California Coastal Act. Pub. Res. Code Section 30106.

Application of Inclusionary Policies:

Not applicable.

Prepared by:

TONY R. RUSSELL DIRECTOR, CORPORATE & INFORMATION GOVERNANCE/AUTHORITY CLERK

2017 MASTER CALENDAR OF BOARD AND COMMITTEE MEETINGS

	ALUC/BOARD Thursdays	EXECUTIVE COMMITTEE (Monday Preceding the Board meeting)	AUDIT COMMITTEE Monday (Quarterly)	EXECUTIVE PERSONNEL AND COMPENSATION COMMITTEE Thursday	FINANCE COMMITTEE Meets with the Executive Committee Monday	CAPITAL IMPROVEMENT PROGRAM OVERSIGHT COMMITTEE Quarterly Thursday
Month	9:00 AM	9:00 AM	10:00 AM	10:00 AM	9:00 AM	9:00 AM
January	5	23		12	23	19
February	2	21	13		21	
March	10 & 11 Board Retreat					
March	2	27			27	
April	6	24		13	24	20 Special Board Meeting for Capital Budget Workshop
Мау	4	22	15	11	22	
May	18 Budget Workshop					
June	1	26			26	
July	6					20
August		28			28	
September	7	25	11	14	25	
October	5	23			23	19
November	2	27	20		27	
December	7	21			21	

BOLD - Denotes a change in the regular schedule due to holidays and conflicts with other Board or Committee meetings.

SAN DIEGO COUNTY REGIONAL AIRPORT AUTHORITY

Item 6

Board Members

C. April Boling Chairman

Greg Cox Jim Desmond Robert H. Gleason Lloyd B. Hubbs Jim Janney

Mark Kersey Paul Robinson Mary Sessom

Ex-Officio Board Members

Laurie Berman Eraina Ortega Col. Jason Woodworth

DRAFT **BOARD AGENDA**

Thursday, November 17, 2016 9:00 A.M.

San Diego International Airport SDCRAA Administration Building – Third Floor **Board Room** 3225 N. Harbor Drive San Diego, California 92101

Live webcasts of Authority Board meetings can be accessed at http://www.san.org/Airport-Authority/Meetings-Agendas/Authority-Board

President / CEO Thella F. Bowens

This Agenda contains a brief general description of each item to be considered. The indication of a recommended action does not indicate what action (if any) may be taken. Please note that agenda items may be taken out of order. If comments are made to the Board without prior notice or are not listed on the Agenda, no specific answers or responses should be expected at this meeting pursuant to State law.

Staff Reports and documentation relating to each item of business on the Agenda are on file in the Corporate & Information Governance/Authority Clerk Department and are available for public inspection.

NOTE: Pursuant to Authority Code Section 2.15, all Lobbyists shall register as an Authority Lobbyist with the Authority Clerk within ten (10) days of qualifying as a lobbyist. A qualifying lobbyist is any individual who receives \$100 or more in any calendar month to lobby any Board Member or employee of the Authority for the purpose of influencing any action of the Authority. To obtain Lobbyist Registration Statement Forms, contact the Corporate & Information Governance/Authority Clerk Department.

PLEASE COMPLETE A "REQUEST TO SPEAK" FORM PRIOR TO THE COMMENCEMENT OF THE MEETING AND SUBMIT IT TO THE AUTHORITY CLERK. PLEASE REVIEW THE POLICY FOR PUBLIC PARTICIPATION IN BOARD AND BOARD COMMITTEE MEETINGS (PUBLIC COMMENT) LOCATED AT THE END OF THE AGENDA.

The Authority has identified a local company to provide oral interpreter and translation services for public meetings. If you require oral interpreter or translation services, please telephone the Corporate & Information Governance /Authority Clerk Department with your request at (619) 400-2400 at least three (3) working days prior to the meeting.



DRAFT - Board Agenda Thursday, November 17, 2016 Page 2 of 9

CALL TO ORDER:

PLEDGE OF ALLEGIANCE:

ROLL CALL:

PRESENTATIONS:

A. FINANCIAL UPDATE OF THE UNAUDITED FINANCIAL STATEMENTS FOR THE THREE MONTHS ENDED SEPTEMBER 30, 2016:

Presented by Kathy Kiefer, Senior Director, Finance and Asset Management

REPORTS FROM BOARD COMMITTEES, AD HOC COMMITTEES, AND CITIZEN COMMITTEES AND LIAISONS:

STANDING BOARD COMMITTEES

AUDIT COMMITTEE:

Committee Members: Gleason, Hollingworth, Hubbs, Robinson (Chair), Sessom, Tartre, Van Sambeek

CAPITAL IMPROVEMENT PROGRAM OVERSIGHT COMMITTEE:

Committee Members: Gleason, Hubbs (Chair), Janney, Robinson

• EXECUTIVE PERSONNEL AND COMPENSATION COMMITTEE:

Committee Members: Boling, Cox, Desmond (Chair), Hubbs, Sessom

• FINANCE COMMITTEE:

Committee Members: Boling (Chair), Cox, Janney, Sessom

ADVISORY COMMITTEES

AUTHORITY ADVISORY COMMITTEE:

Liaison: Robinson (Primary), Boling

• ART ADVISORY COMMITTEE:

Committee Member: Gleason

LIAISONS

AIRPORT LAND USE COMPATIBILITY PLAN:

Liaison: Janney

CALTRANS:

Liaison: Berman

• INTER-GOVERNMENTAL AFFAIRS:

Liaison: Cox

• MILITARY AFFAIRS:

Liaison: Woodworth

PORT:

Liaisons: Boling, Cox, Gleason (Primary), Robinson

WORLD TRADE CENTER:

Representatives: Gleason (Primary)

BOARD REPRESENTATIVES (EXTERNAL)

SANDAG TRANSPORTATION COMMITTEE:

Representatives: Boling (Alternate), Janney (Primary)

CHAIR'S REPORT:

PRESIDENT/CEO'S REPORT:

CLOSED SESSION:

NON-AGENDA PUBLIC COMMENT:

Non-Agenda Public Comment is reserved for members of the public wishing to address the Board on matters for which another opportunity to speak **is not provided on the Agenda**, and which is within the jurisdiction of the Board. Please submit a completed speaker slip to the Authority Clerk. *Each individual speaker is limited to three (3) minutes. Applicants, groups and jurisdictions referring items to the Board for action are limited to five (5) minutes.*

Note: Persons wishing to speak on specific items should reserve their comments until the specific item is taken up by the Board.

CONSENT AGENDA (Items 1-14):

The consent agenda contains items that are routine in nature and non-controversial. Some items may be referred by a standing Board Committee or approved as part of the budget process. The matters listed under 'Consent Agenda' may be approved by one motion. Any Board Member may remove an item for separate consideration. Items so removed will be heard before the scheduled New Business Items, unless otherwise directed by the Chair.

1. APPROVAL OF MINUTES:

The Board is requested to approve minutes of prior meetings. RECOMMENDATION: Approve the minutes of the October 20, 2016 regular meeting.

2. ACCEPTANCE OF BOARD AND COMMITTEE MEMBERS WRITTEN REPORTS ON THEIR ATTENDANCE AT APPROVED MEETINGS AND PRE-APPROVAL OF ATTENDANCE AT OTHER MEETINGS NOT COVERED BY THE CURRENT RESOLUTION:

The Board is requested to accept the reports.

RECOMMENDATION: Accept the reports and pre-approve Board member attendance at other meetings, trainings and events not covered by the current resolution.

(Corporate & Information Governance: Tony Russell, Director/Authority Clerk)

3. AWARDED CONTRACTS, APPROVED CHANGE ORDERS FROM SEPTEMBER 26, 2016 THROUGH OCTOBER 23, 2016 AND REAL PROPERTY AGREEMENTS GRANTED AND ACCEPTED FROM SEPTEMBER 26, 2016 THROUGH OCTOBER 23, 2016:

The Board is requested to receive the report. RECOMMENDATION: Receive the report. (Procurement: Jana Vargas, Director)

4. NOVEMBER 2016 LEGISLATIVE REPORT:

The Board is requested to approve the report.

RECOMMENDATION: Adopt Resolution No. 2016-____, approving the

November 2016 Legislative Report.

(Inter-Governmental Relations: Michael Kulis, Director)

5. DISPOSITION OF SURPLUS PROPERTY:

The Board is requested to authorize the disposition of surplus property. RECOMMENDATION: Adopt Resolution No. 2016-____, authorizing the disposition of surplus property (materials and/or equipment) by: (1) donating electronic surplus to San Diego Futures Foundation [SDFF]; (2) sale to the highest bidder; (3) recycling and disposing of unwanted items as scrap; and (4) disposing of heater meals & water packets by donating to San Diego Food Bank. (Procurement: Jana Vargas, Director)

CLAIMS

6. REJECT CLAIM OF K.S.A.N. LLC.:

The Board is requested to reject the claim.

RECOMMENDATION: Adopt Resolution No. 2016-____, rejecting the Claim of K.S.A.N. LLC.

(Legal: Amy Gonzalez, General Counsel)

7. REJECT CLAIM OF STEVE WAHL:

The Board is requested to reject the claim.

RECOMMENDATION: Adopt Resolution No. 2016-____, rejecting the Claim of

Steve Wahl.

(Legal: Amy Gonzalez, General Counsel)

DRAFT - Board Agenda Thursday, November 17, 2016 Page 5 of 9

8. REJECT CLAIM OF RICHARD MARTIN:

The Board is requested to reject the claim.

RECOMMENDATION: Adopt Resolution No. 2016-____, rejecting the Claim of Richard Martin.

(Legal: Amy Gonzalez, General Counsel)

COMMITTEE RECOMMENDATIONS

9. APPROVE ESTABLISHING THE DATE AND TIME OF BOARD AND ALUC MEETINGS FOR 2017, AS INDICATED IN THE PROPOSED 2017 MASTER CALENDAR OF BOARD AND COMMITTEE MEETINGS:

The Board is requested to approve the 2017 meeting dates.

RECOMMENDATION: Adopt Resolution No. 2016-____, establishing the date and time of Board and ALUC meetings for 2017 as indicated on the proposed 2017 Master Calendar of Board and Committee Meetings.

(Corporate & Information Governance: Tony Russell, Director/Authority Clerk)

10. REVIEW OF THE UNAUDITED FINANCIAL STATEMENTS FOR THE THREE MONTHS ENDED SEPTEMBER 30, 2016:

The Board is requested to accept the report.

RECOMMENDATION: Accept the report.

(Finance and Asset Management: Kathy Kiefer, Senior Director)

11. REVIEW OF THE AUTHORITY'S INVESTMENT REPORT AS OF SEPTEMBER 30, 2016:

The Board is requested to accept the report.

RECOMMENDATION: Accept the report.

(Business and Financial Management: Geoff Bryant, Manager)

CONTRACTS AND AGREEMENTS

12. APPROVE AND AUTHORIZE THE PRESIDENT/CEO TO EXECUTE A SECOND AMENDMENT TO THE PUBLIC ART AGREEMENT WITH UEBERALL INTERNATIONAL, LLC FOR THE RENTAL CAR CENTER PUBLIC ART PROJECT:

The Board is requested to approve the amendment.

RECOMMENDATION: Adopt Resolution No. 2016-____, approving and authorizing the President/CEO to execute a Second Amendment to the Public Art Agreement with Ueberall International, LLC to extend the term for an additional 3 months resulting in a termination date of April 30, 2017.

(Vision, Voice, and Engagement: Diana Lucero, Director)

13. AWARD A CONTRACT TO FORDYCE CONSTRUCTION, INC., FOR SOLID WASTE DISPOSAL AND RECYCLING FACILITY AT SAN DIEGO INTERNATIONAL AIRPORT:

The Board is requested to award the contract.

RECOMMENDATION: Adopt Resolution No. 2016-____, awarding a contract to Fordyce Construction, Inc., in the amount of \$\$1,185,471 for Project 104193, Solid Waste Disposal and Recycling Facility at San Diego International Airport. **(Facilities Development: Iraj Ghaemi, Director)**

CONTRACTS AND AGREEMENTS AND/OR AMENDMENTS TO CONTRACTS AND AGREEMENTS EXCEEDING \$1 MILLION

14. AWARD A CONTRACT TO FUTURE DB INTERNATIONAL INC., FOR CLEAR OBJECT FREE AREA (OFA) TAXIWAY B AT SAN DIEGO INTERNATIONAL AIRPORT:

The Board is requested to award the contract.

RECOMMENDATION: Adopt Resolution No. 2016—___, awarding a contract to Future DB International Inc., in the amount of \$4,775,162.11 for Project 104129, Clear OFA Taxiway B at San Diego International Airport.

(Facilities Development: Iraj Ghaemi, Director)

PUBLIC HEARINGS:

OLD BUSINESS:

NEW BUSINESS:

15. TRANSPORTATION NETWORK COMPANY (TNC) PERMIT APPLICATION UPDATE AND APPROVED CONTINUATION OF THE TNC PERMIT PROGRAM:

The Board is requested to approve continuation of the program. RECOMMENDATION: Adopt Resolution No. 2016-____, approving the continuation of the TNC Permit Program.

(Ground Transportation: David Boenitz, Director)

CLOSED SESSION:

16. CONFERENCE WITH LEGAL COUNSEL – EXISTING LITIGATION:

(Cal. Gov. Code § 54956.9(a)):

Maria Paula Bermudez v. San Diego County Regional Airport Authority, American Airlines, Inc., et al.

San Diego Superior Court Case No. 37-2015-00022911-CU-PO-CTL

17. CONFERENCE WITH LEGAL COUNSEL – EXISTING LITIGATION:

(Cal. Gov. Code §54956.9(a) and (d)(1))

Stanley Moore v. San Diego County Regional Airport Authority, et al., San Diego Superior Court Case No. 37-2015-00030676-CU-OE-CTL

18. CONFERENCE WITH LEGAL COUNSEL – EXISTING LITIGATION:

Cal. Gov. Code § 54956.9(a) and (d).

In the matter of the Petition of San Diego County Regional Airport Authority for Review of Action by the California Regional Water Quality Control Board in Issuing Order No. R9-2013-0001, as amended by Orders Nos. R9-2015-0001 and R9-2015-0100 (NPDES NO. CAS0109266) [Water Code §§ 13320(a) and 13321(a)]

19. CONFERENCE WITH LEGAL COUNSEL-EXISTING LITIGATION:

(Cal. Gov. Code §54956.9(a))

GGTW LLC v San Diego County Regional Airport Authority, et al. San Diego Superior Court Case No. 37-2016-00032646-CU-BC-CTL

20. CONFERENCE WITH LEGAL COUNSEL-EXISTING LITIGATION:

(Cal. Gov. Code §54956.9(a))

San Diego County Regional Airport Authority v. American Car Rental, Inc. San Diego Superior Court Case No. 37-2016-00024056-CL-BC-CTL

21. CONFERENCE WITH LEGAL COUNSEL – ANTICIPATED LITIGATION:

(Significant exposure to litigation pursuant to Cal. Gov. Code §§ 54956.9 (b) and 54954.5.)

Re: Investigative Order No. R9-2012-0009 by the California Regional Water Quality Control Board regarding submission of technical reports pertaining to an investigation of bay sediments at the Downtown Anchorage Area in San Diego. Number of potential cases: 1

22. CONFERENCE WITH LEGAL COUNSEL – ANTICIPATED LITIGATION:

(Initiation of litigation pursuant to Cal. Government Code § 54956.9(d).) Number of cases: 2

23. CONFERENCE WITH REAL PROPERTY NEGOTIATORS AND WITH LEGAL COUNSEL –ANTICIPATED LITIGATION

(Gov. Code §§54956.9(d)(e)(1) and 54954.5(b))

Property: Concession leases (food & beverage) with Host, High Flying Foods and SSP Agency Negotiator: Scott Brickner, Kathy Kiefer and Eric Podnieks Negotiating Parties: Host, High Flying Foods San Diego Partnership, SSP America, Inc. and Stellar Partners, Inc.

Under negotiation: rent (price and terms of payment), closure/conversion of locations, new concession buildout, ACDBE participation, lease compliance issues, claim by Host and close outs/permits.

24. CONFERENCE WITH LEGAL COUNSEL-EXISTING LITIGATION:

(Cal. Gov. Code § 54956.9(a) and (d)(1).)

<u>Dryden Oaks, LLC v. San Diego County Regional Airport Authority, et al.,</u>
San Diego Superior Court, North County, Case No. 37-2014-00004077-CU-EINC

DRAFT - Board Agenda Thursday, November 17, 2016 Page 8 of 9

25. CONFERENCE WITH LEGAL COUNSEL – ANTICIPATED LITIGATION:

(Significant exposure to litigation pursuant to cal. Gov. Code §54956.9(e)(3)) The Receipt of a Government Claim from VIP Taxi Inc.

26. PUBLIC EMPLOYEE PERFORMANCE EVALUATION:

Cal. Gov. Code §54957

Title: President/Chief Executive Officer

REPORT ON CLOSED SESSION:

NON-AGENDA PUBLIC COMMENT:

Non-Agenda Public Comment is reserved for members of the public wishing to address the Board on matters for which another opportunity to speak **is not provided on the Agenda**, and which is within the jurisdiction of the Board. Please submit a completed speaker slip to the Authority Clerk. *Each individual speaker is limited to three (3) minutes. Applicants, groups and jurisdictions referring items to the Board for action are limited to five (5) minutes.*

Note: Persons wishing to speak on specific items should reserve their comments until the specific item is taken up by the Board.

GENERAL COUNSEL REPORT:

BUSINESS AND TRAVEL EXPENSE REIMBURSEMENT REPORTS FOR BOARD MEMBERS, PRESIDENT/CEO, CHIEF AUDITOR AND GENERAL COUNSEL WHEN ATTENDING CONFERENCES, MEETINGS, AND TRAINING AT THE EXPENSE OF THE AUTHORITY:

BOARD COMMENT:

ADJOURNMENT:

Policy for Public Participation in Board, Airport Land Use Commission (ALUC), and Committee Meetings (Public Comment)

- 1) Persons wishing to address the Board, ALUC, and Committees shall complete a "Request to Speak" form prior to the initiation of the portion of the agenda containing the item to be addressed (e.g., Public Comment and General Items). Failure to complete a form shall not preclude testimony, if permission to address the Board is granted by the Chair.
- 2) The Public Comment Section at the beginning of the agenda is limited to eighteen (18) minutes and is reserved for persons wishing to address the Board, ALUC, and Committees on any matter for which another opportunity to speak is not provided on the Agenda, and on matters that are within the jurisdiction of the Board. A second Public Comment period is reserved for general public comment later in the meeting for those who could not be heard during the first Public Comment period.
- 3) Persons wishing to speak on specific items listed on the agenda will be afforded an opportunity to speak during the presentation of individual items. Persons wishing to speak on specific items should reserve their comments until the specific item is taken up by the Board, ALUC and Committees. Public comment on specific items is limited to twenty (20) minutes ten (10) minutes for those in favor and ten (10) minutes for those in opposition of an item. Each individual speaker will be allowed three (3) minutes, and applicants and groups will be allowed five (5) minutes.
- 4) If many persons have indicated a desire to address the Board, ALUC and Committees on the same issue, then the Chair may suggest that these persons consolidate their respective testimonies. Testimony by members of the public on any item shall be limited to **three (3) minutes per individual speaker and five (5) minutes for applicants, groups and referring jurisdictions.**
- 5) Pursuant to Authority Policy 1.33 (8), recognized groups must register with the Authority Clerk prior to the meeting.
- 6) After a public hearing or the public comment portion of the meeting has been closed, no person shall address the Board, ALUC, and Committees without first obtaining permission to do so.

Additional Meeting Information

NOTE: This information is available in alternative formats upon request. To request an Agenda in an alternative format, or to request a sign language or oral interpreter, or an Assistive Listening Device (ALD) for the meeting, please telephone the Authority Clerk's Office at (619) 400-2400 at least three (3) working days prior to the meeting to ensure availability.

For your convenience, the agenda is also available to you on our website at www.san.org.

For those planning to attend the Board meeting, parking is available in the public parking lot located directly in front of the Administration Building. Bring your ticket to the third floor receptionist for validation.

You may also reach the Administration Building by using public transit via the San Diego Metropolitan Transit System, Route 992. The MTS bus stop at Terminal 1 is a very short walking distance from the Administration Building. ADA paratransit operations will continue to serve the Administration Building as required by Federal regulation. For MTS route, fare and paratransit information, please call the San Diego MTS at (619) 233-3004 or 511. For other Airport related ground transportation questions, please call (619) 400- 2685.

UPCOM	IING MEETING S	SCHEDULE

Date	Day	Time	Meeting Type	Location
December 15 th	Thursday	9:00 a.m.	Regular	Board Room

Item 7

Board Members

C. April Boling Chairman

Greg Cox Jim Desmond Robert H. Gleason Lloyd B. Hubbs Jim Janney Mark Kersey Paul Robinson

Mary Sessom

DRAFT AIRPORT LAND USE COMMISSION **AGENDA**

Thursday, November 17, 2016 9:00 A.M. or immediately following the Board Meeting

San Diego International Airport SDCRAA Administration Building – Third Floor **Board Room** 3225 N. Harbor Drive San Diego, California 92101

Ex-Officio Board Members

Laurie Berman Eraina Ortega

Col. Jason Woodworth

President / CEO Thella F. Bowens

Live webcasts of Authority Board meetings can be accessed at http://www.san.org/Airport-Authority/Meetings-Agendas/ALUC

Pursuant to California Public Utilities Code §§ 21670-21679.5, the Airport Land Use Commission ("Commission") is responsible for coordinating the airport planning of public agencies within San Diego County. The Commission has the legal responsibility to formulate airport land use compatibility plans ("ALUCPs") that will (a) provide for the orderly growth of each public airport and the areas surrounding the airport within the County and (b) safeguard the general welfare of the inhabitants within the vicinity of each airport and the public in general. Pursuant to §21670.3, the San Diego County Regional Airport Authority serves as the Commission.

This Agenda contains a brief general description of each item to be considered. The indication of a recommended action does not indicate what action (if any) may be taken. Please note that agenda items may be taken out of order. If comments are made to the Commission without prior notice or are not listed on the Agenda, no specific answers or responses should be expected at this meeting pursuant to State law.

Staff Reports and documentation relating to each item of business on the Agenda are on file in the Corporate & Information Governance/Authority Clerk Department and are available for public inspection.

NOTE: Pursuant to Authority Code Section 2.15, all Lobbyists shall register as an Authority Lobbyist with the Authority Clerk within ten (10) days of qualifying as a lobbyist. A qualifying lobbyist is any individual who receives \$100 or more in any calendar month to lobby any Commission Member or employee of the Authority for the purpose of influencing any action of the Authority. To obtain Lobbyist Registration Statement Forms, contact the Corporate & Information Governance/Authority Clerk Department.

PLEASE COMPLETE A "REQUEST TO SPEAK" FORM PRIOR TO THE COMMENCEMENT OF THE MEETING AND SUBMIT IT TO THE AUTHORITY CLERK. PLEASE REVIEW THE POLICY FOR PUBLIC PARTICIPATION IN BOARD AND BOARD COMMISSION MEETINGS (PUBLIC COMMENT) LOCATED AT THE END OF THE AGENDA.



DRAFT Airport Land Use Commission Agenda Thursday, November 17, 2016 Page 2 of 4

CALL TO ORDER:

PLEDGE OF ALLEGIANCE:

ROLL CALL:

NON-AGENDA PUBLIC COMMENT:

Non-Agenda Public Comment is reserved for members of the public wishing to address the Commission on matters for which another opportunity to speak **is not provided on the Agenda**, and which is within the jurisdiction of the Commission. Please submit a completed speaker slip to the Authority Clerk. *Each individual speaker is limited to three (3) minutes. Applicants, groups and jurisdictions referring items to the Board for action are limited to five (5) minutes.*

Note: Persons wishing to speak on specific items should reserve their comments until the specific item is taken up by the Commission.

CONSENT AGENDA (Items 1-2):

The Consent Agenda contains items that are routine in nature and non-controversial. It also contains consistency determinations that have been deemed consistent or conditionally consistent. The matters listed under 'Consent Agenda' may be approved by one motion. Any Commission Member may remove an item for separate consideration. Items so removed will be heard before the scheduled New Business items, unless otherwise directed by the Chair.

1. APPROVAL OF MINUTES:

The Airport Land Use Commission is requested to approve minutes of prior meetings.

RECOMMENDATION: Approve the minutes of the October 20, 2016 regular meeting.

CONSISTENCY DETERMINATIONS

2. REPORT OF LAND USE ACTIONS DETERMINED TO BE CONSISTENT WITH AIRPORT LAND USE COMPATIBILITY PLANS:

The Commission is requested to receive the report.

RECOMMENDATION: Receive the report.

(Airport Planning: Angela Jamison, Manager)

PUBLIC HEARINGS:

OLD BUSINESS:

NEW BUSINESS:

3. CONSISTENCY DETERMINATION – McCLELLAN-PALOMAR AIRPORT - AIRPORT LAND USE COMPATIBILITY PLAN – ESTABLISHMENT OF VEHICLE SERVICE USES WITHIN EXISTING BUILDING AT 5817 DRYDEN PLACE, CITY OF CARLSBAD:

The Commission is requested to make a consistency determination on a proposed project in the City of Carlsbad.

RECOMMENDATION: Adopt Resolution No. 2016-____ ALUC, making the determination that the project is not consistent with the McClellan-Palomar Airport - Airport Land Use Compatibility Plan.

(Airport Planning: Angela Jamison, Manager)

4. STATUS UPDATE AND POSSIBLE POLICY DIRECTION ON AIRPORT LAND USE COMPATIBILITY PLANS:

The Commission is requested to receive the update.

RECOMMENDATION: Receive the presentation and possibly provide policy direction to staff.

(Airport Planning: Angela Jamison, Manager)

COMMISSION COMMENT:

ADJOURNMENT:

Policy for Public Participation in Board, Airport Land Use Commission (ALUC), and Committee Meetings (Public Comment)

- 1) Persons wishing to address the Board, ALUC, and Committees shall complete a "Request to Speak" form prior to the initiation of the portion of the agenda containing the item to be addressed (e.g., Public Comment and General Items). Failure to complete a form shall not preclude testimony, if permission to address the Board is granted by the Chair.
- 2) The Public Comment Section at the beginning of the agenda is limited to eighteen (18) minutes and is reserved for persons wishing to address the Board, ALUC, and Committees on any matter for which another opportunity to speak is not provided on the Agenda, and on matters that are within the jurisdiction of the Board. A second Public Comment period is reserved for general public comment later in the meeting for those who could not be heard during the first Public Comment period.
- 3) Persons wishing to speak on specific items listed on the agenda will be afforded an opportunity to speak during the presentation of individual items. Persons wishing to speak on specific items should reserve their comments until the specific item is taken up by the Board, ALUC and Committees. Public comment on specific items is limited to twenty (20) minutes ten (10) minutes for those in favor and ten (10) minutes for those in opposition of an item. Each individual speaker will be allowed three (3) minutes, and applicants and groups will be allowed five (5) minutes.
- 4) If many persons have indicated a desire to address the Board, ALUC and Committees on the same issue, then the Chair may suggest that these persons consolidate their respective testimonies.

 Testimony by members of the public on any item shall be limited to three (3) minutes per individual speaker and five (5) minutes for applicants, groups and referring jurisdictions.
- 5) Pursuant to Authority Policy 1.33 (8), recognized groups must register with the Authority Clerk prior to the meeting.
- 6) After a public hearing or the public comment portion of the meeting has been closed, no person shall address the Board, ALUC, and Committees without first obtaining permission to do so.

Additional Meeting Information

NOTE: This information is available in alternative formats upon request. To request an Agenda in an alternative format, or to request a sign language or oral interpreter, or an Assistive Listening Device (ALD) for the meeting, please telephone the Authority Clerk's Office at (619) 400-2400 at least three (3) working days prior to the meeting to ensure availability.

For your convenience, the agenda is also available to you on our website at www.san.org.

For those planning to attend the Board meeting, parking is available in the public parking lot located directly in front of the Administration Building. Bring your ticket to the third floor receptionist for validation.

You may also reach the Administration Building by using public transit via the San Diego Metropolitan Transit System, Route 992. The MTS bus stop at Terminal 1 is a very short walking distance from the Administration Building. ADA paratransit operations will continue to serve the Administration Building as required by Federal regulation. For MTS route, fare and paratransit information, please call the San Diego MTS at (619) 233-3004 or 511. For other Airport related ground transportation questions, please call (619) 400- 2685.

UPCOMING MEETING SCHEDULE						
Date	Day	Time	Meeting Type	Location		
December 15 th	Thursday	9:00 a.m.	Regular	Board Room		