Unsatisfied

3%

QUIETER HOME PROGRAM



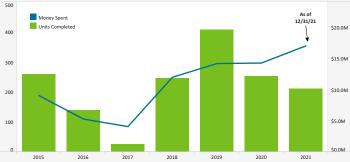
QNRP: Quieter Non-Residential Pr..

Q

Quieter Home Program As Of: 12/31/2021	
Status of Homes	
Added this month	20
Estimated Homes to Complete in CY 2021	209
Homes Completed this month	12
Homes on Wait List	709
Total Homes Completed	4,653

Project	Estimated Construction Start	# Homes	
10.11	In Process	56	
10.12	In Process	13	
11.1	In Process	51	
11.2	Winter 2022	43	
11.3	Winter 2022	102	
11.4 (QNRP)	Spring 2022	1	
11.5	Spring 2022	39	
11.6	Spring 2022	119	
11.7	Summer 2022	60	
11.8	Summer 2022	112	
11.9	Fall 2022	36	
11.10	Winter 2022	142	
11.11	Winter 2023	59	
11.12	Winter 2022	52	
12.1	Winter 2023	60	
12.2	Spring 2023	74	
12.3	Spring 2023	60	

From 2001 - 2009, \$89.8 Million Was Spent To Complete 1,356 Homes



Satisfied

22%







76%

Effectiveness		
Question1	Answer1	
Effectiveness of Doors	Significant Improvement	82%
	Slight Improvement	13%
	No Improvement	4%
	Not Installed	2%
Effectiveness of Ventilation	Significant Improvement	72%
	Slight Improvement	11%
	No Improvement	8%
	Not Installed	9%
Effectiveness of Windows	Significant Improvement	87%
	Slight Improvement	11%
	No Improvement	2%
	Not Installed	0%

Program Boundary Maps



Early Turn Statistics

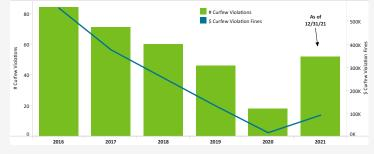
CURFEW VIOLATIONS



Noise Curfew Violations: Any aircraft that departs after 11:30 p.m. and before 6:30 a.m. is subject to a penalty.

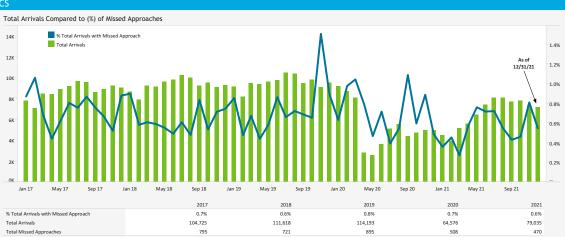
(1101)	ember-December 2021))		Annual Violations and	Penalties Assessed (Year-	to-Date)
Date, Time	Airline	Aircraft Type	Status	Year	Total Violations	Fines Assessed
11/3/2021, 11:37 PM	N702SJ, LLC	CRJ2	Pending Review	2016	84	\$558,000
11/8/2021, 12:57 AM	Mandalay Resort Group	E190	Pending Review	2017	71	\$376,000
11/10/2021, 12:01 AM	jetBlue Airways	A321	Pending Review	2018	60	\$254,000
11/18/2021, 11:30 PM	Elite Airways	CRJ2	Pending Review	2019	46	\$132,000
12/2/2021, 12:52 AM	Alaska Airlines	B738	Pending Review	2020	18	\$16,000
12/15/2021, 11:37 PM	FedEx Express	B763	Pending Review	2021	52	\$92,000
12/15/2021, 11:43 PM	Alaska Airlines	B739	Pending Review			
12/16/2021, 11:38 PM	American Airlines	A321	Pending Review			
12/16/2021, 11:40 PM	United Airlines	B738	Pending Review	Airline Category		
12/17/2021, 11:37 PM	United Airlines	B38M	Pending Review	AIR G/A	GOV	
12/22/2021, 12:57 AM	jetBlue Airways	A321	Pending Review	Violations by Airline Cate		by Airline Category
12/24/2021, 12:58 AM	jetBlue Airways	A320	Pending Review	(2020 - Present)	(2020 - Presen	
12/25/2021, 11:41 PM	jetBlue Airways	A320	Pending Review			2,000
12/25/2021, 12:25 AM	jetBlue Airways	A320	Pending Review	12 1	8,000	
12/27/2021, 03:36 AM	Global Crossings	A320	Pending Review			
12/27/2021, 11:41 PM	SkyWest Airlines	E75L	Pending Review			
12/28/2021, 01:05 AM	jetBlue Airways	A320	Pending Review		54	98,000
12/28/2021, 01:07 AM	N602SJ, LLC	CRJ2	Pending Review			
12/28/2021, 11:31 PM	jetBlue Airways	A21N	Pending Review	Airline Category	# Curfew Violations	\$ Curfew Violation Fines
12/31/2021, 11:40 PM	jetBlue Airways	A321	Pending Review	AIR	54	\$98,000
12/31/2021, 11:51 PM	jetBlue Airways	A320	Pending Review	G/A GOV	12	\$8,000 \$2,000

Curfew Violations and Penalties Assessed (by Year)



MISSED APPROACH STATISTICS





Missed Approaches: A procedure to maintain safety, initiated by the pilot or Air Traffic Control (ATC) for a pilot to abandon the approach to landing.



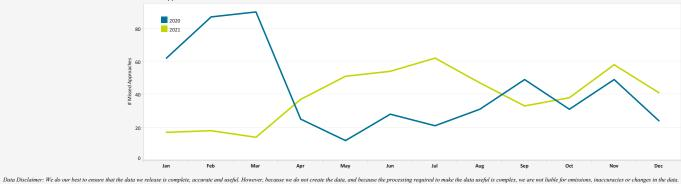
	Oct		Nov		Dec					_
	Day	Night	Day	Night	Day	Night		Oct	Nov	Dec
een Noise Dot #1 - Noise Dot #2	0	0	2	2	1	0	Between 265*-295* Heading (Standard)	24	34	27
een Noise Dot #2 - JETTI	13	2	10	2	15	0	East of Airport	6	18	9
een JETTI - Noise Dot #3	9	0	13	3	9	1	Left of 265*	6	7	6
een Noise Dot #3 - Noise Dot #4	4	2	5	1	5	1	Right of 295"	2	1	0
een Noise Dot #4 - Noise Dot #5	0	0	0	1	1	0				



Betwee

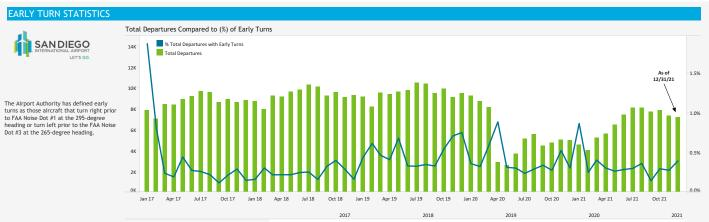
Betwee

Betwee



EARLY TURN STATISTICS





Total Early Turns		558		395	741	321		329
Departure Statistics				Cause of Early Turns				
	Oct	Nov	Dec			Oct	Nov	Dec
Jets Turning Left	3,975	3,683	3,556	Caused by ATC Vectors		24	22	18
Between ZZ000 and Noise Dots	378	359	422	Caused by Pilot Deviation		2	4	5
Compliant with Nighttime departure Heading (290")	311	233	270	Caused by Weather		5	2	11
Not Nighttime Compliant - Over La Jolla	10	15	22					
Not Nighttime Compliant - Straight Out	8	3	4					
Not Nighttime Compliant - East	0	15	32					

Early Turn by Operator (December 2021)







Early Turns by Operator (December 2021)



Airline	Left Early Turns	Total Operator Departures	% Departures with Left Early Turns
Southwest Airlines	9	3,810	0.2%
General Aviation	9	1,849	0.5%
American Airlines	4	1,295	0.3%
United Airlines	2	1,376	0.1%
jetBlue Airways	1	282	0.4%
Swift Air	1	96	1.0%
FedEx Express	1	355	0.3%
Delta Air Lines	1	1,166	0.1%

irline with Right Early Turr General Aviation 4 1,849 0.2% FedEx Express 355 0.6% 2

Lakeside

NOISE COMPLAINT STATISTICS



The Authority reports all complaints.

Number of Complaints by Neighborhood



Total Complaints 75,312 131,295 185,771 97,893 77,116 Number of Households with 500+ Complaints per Month Disturbance Type Complaints by Contact Method Month Jan Mar Mar Apr Jul Jul Sep Oct Nov Dec Jan Har May Jul Jul Sep Oct Nov Dec Dev Dev Dev Jun Jul Jul Aug Sep Oct Nov Dec Dec Third Party Year 2019 WebTrak Too Loud 3,610 98.8% Арр Curfew Violation 15 0.4% Suspected Off Course 15 0.4% Phone 11 0.3% Overflight 100% Too Low 0.1% 0% 20% 40% 60% 80% 2 2020 2021

> Marine Corps Air Station Miramar

0 2 4 6 8 10 12 14

ecember 2021)		
Neighborhood	Total Complaints	Total Households
Grand Total	3,653	74
Point Loma Heights	1,936	11
Spring Valley	615	1
Bird Rock	325	6
Sunset Cliffs	263	4

Location of Complaints

Spring Valley	615	1
Bird Rock	325	6
Sunset Cliffs	263	4
Ocean Beach	135	6
Pacific Beach	91	3
Del Mar	50	1
La Jolla Heights	38	2
Bay Terraces	30	1
Lower Hermosa	23	1
La Jolla Mesa	19	3
Beach Barber Tract	18	2
Muirlands	18	2
Upper Hermosa	16	1
Mission Beach	12	3
oseville-Fleet Ridge	11	3
Wooded Area	10	5
Loma Portal	9	5
La Playa	8	1
Del Mar Heights	7	1
La Mesa	4	1
Allied Gardens	3	1
South Park	3	1
La Jolla Alta	2	2
Midway District	2	2
Bankers Hill	1	1
Kensington	1	1
La Jolla Shores	1	1
La Jolla Village	1	1

Otay Mesa West 1 1 © 2022 Mapbox © OpenStreetMap