

Executive/Finance Committee and Special Board Meeting Agenda

Thursday, December 22, 2022 9:00 A.M.

San Diego International Airport SDCRAA Administration Building Third Floor – Board Room 3225 N. Harbor Drive San Diego, California 92101

Board Members

Gil Cabrera (Chair)
Mary Casillas Salas (Vice Chair)
Paul McNamara
Paul Robinson
Esther C. Sanchez
Johanna Schiavoni
James Sly
Nora E. Vargas
Marni von Wilpert

Ex-Officio Board Members

Col. Thomas M. Bedell Gustavo Dallarda Gayle Miller

President/CEO Kimberly J. Becker

This Agenda contains a brief general description of each item to be considered. The indication of a recommended action does not indicate what action (if any) may be taken. If comments are made to the Committee without prior notice or are not listed on the Agenda, no specific answers or responses should be expected at this meeting pursuant to State law. *Please note that agenda items may be taken out of order.*

Staff Reports and documentation relating to each item of business on the Agenda are on file in Board Services and are available for public inspection.

***NOTE:** This Committee Meeting is also noticed as a Special Meeting of the Board to (1) foster communication among Board members in compliance with the Brown Act; and (2) preserve the advisory function of the Committee.

To preserve the proper function of the Committee, only members officially assigned to this Committee are entitled to vote on any item before the Committee. This Committee only has the power to review items and make recommendations to the Board. Accordingly, this Committee cannot, and will not, take any final action that is binding on the Board or the Authority, even if a quorum of the Board is present.

PLEASE COMPLETE A SPEAKER SLIP PRIOR TO THE COMMENCEMENT OF THE MEETING AND SUBMIT IT TO THE AUTHORITY CLERK. PLEASE REVIEW THE POLICY FOR PUBLIC PARTICIPATION IN BOARD AND BOARD COMMITTEE MEETINGS (PUBLIC COMMENT) LOCATED AT THE END OF THE AGENDA:

Executive/Finance Committeeand Special Board Meeting Agenda

Thursday, December 22, 2022

CALL TO ORDER:

PLEDGE OF ALLEGIANCE:

ROLL CALL:

Executive Committee

Committee Members: Cabrera (Chair), Casillas Salas, Robinson

Finance Committee

Committee Members: McNamara, Schiavoni (Chair), Sly, von Wilpert

NON-AGENDA PUBLIC COMMENT:

Non-Agenda Public Comment is reserved for members of the public wishing to address the Committee on matters for which another opportunity to speak **is not provided on the Agenda**, and which is within the jurisdiction of the Board and Committee. Please submit a completed speaker slip to the Authority Clerk. **Each individual speaker is limited to three** (3) minutes.

Note: Persons wishing to speak on specific items should reserve their comments until the specific item is taken up by the Board and Committee.

EXECUTIVE COMMITTEE:

1. APPROVAL OF MINUTES:

RECOMMENDATION: Approve the minutes of the October 24, 2022 and November 21, 2022, regular meetings.

FINANCE COMMITTEE NEW BUSINESS:

2. REVIEW OF THE UNAUDITED FINANCIAL STATEMENTS FOR THE FIVE MONTHS ENDED NOVEMBER 30, 2022:

Presented by: Elizabeth Stewart, Director, Accounting

3. REVIEW OF THE AUTHORITY INVESTMENT REPORT AS OF NOVEMBER 30, 2022:

Presented by: Geoff Bryant, Manager, Airport Finance

4. UPDATE ON REVOLVER DRAWS AND OUTSTANDING BALANCES:

Presented by: Geoff Bryant, Manager, Airport Finance

Executive/Finance Committeeand Special Board Meeting Agenda

Thursday, December 22, 2022

EXECUTIVE COMMITTEE NEW BUSINESS

5. PRE-APPROVAL OF TRAVEL REQUESTS AND APPROVAL OF BUSINESS AND TRAVEL EXPENSE REIMBURSEMENT REQUESTS FOR BOARD MEMBERS, THE PRESIDENT/CEO, THE CHIEF AUDITOR AND GENERAL COUNSEL:

RECOMMENDATION: Pre-approve travel requests and approve Business and Travel Expense Reimbursement Requests.

Presented by: Tony R. Russell, Director, Board Services/Authority Clerk

REVIEW OF FUTURE AGENDAS:

6. REVIEW OF THE DRAFT AGENDA FOR JANUARY 5, 2023, BOARD MEETING: Presented by: Kimberly J. Becker, President/CEO

7. REVIEW OF THE DRAFT AGENDA FOR THE JANUARY 5, 2023, AIRPORT LAND USE COMMISSION MEETING:

Presented by: Kimberly J. Becker, President/CEO

COMMITTEE MEMBER COMMENTS:

ADJOURNMENT:

Executive/Finance Committeeand Special Board Meeting Agenda

Thursday, December 22, 2022

Policy for Public Participation in Board, Airport Land Use Commission (ALUC), and Committee Meetings (Public Comment)

- Persons wishing to address the Board, ALUC, and Committees shall submit a speaker slip prior to the initiation of the portion of the agenda containing the item to be addressed (e.g., Public Comment and General Items). Failure to submit a speaker slip shall not preclude testimony, if permission to address the Board is granted by the Chair.
- 2) The Public Comment Section at the beginning of the agenda is reserved for persons wishing to address the Board, ALUC, and Committees on any matter for which another opportunity to speak is not provided on the Agenda, and on matters that are within the jurisdiction of the Board.
- 3) Persons wishing to speak on specific items listed on the agenda will be afforded an opportunity to speak during the presentation of individual items. Persons wishing to speak on specific items should reserve their comments until the specific item is taken up by the Board, ALUC and Committees.
- 4) If many persons have indicated a desire to address the Board, ALUC and Committees on the same issue, then the Chair may suggest that these persons consolidate their respective testimonies. Testimony by members of the public on any item shall be limited to three (3) minutes per individual speaker and five (5) minutes for applicants, groups and referring jurisdictions.
- 5) Pursuant to Authority Policy 1.33 (8), recognized groups must register with the Authority Clerk prior to the meeting.

After a public hearing or the public comment portion of the meeting has been closed, no person shall address the Board, ALUC, and Committees without first obtaining permission to do so.

Additional Meeting Information

NOTE: This information is available in alternative formats upon request. To request an Agenda in an alternative format, or to request a sign language or oral interpreter, or an Assistive Listening Device (ALD) for the meeting, please telephone the Authority Clerk's Office at (619) 400-2550 at least three (3) working days prior to the meeting to ensure availability.

For your convenience, the agenda is also available to you on our website at www.san.org.

For those planning to attend the Board meeting, parking is available in the public parking lot located directly to the East of the Administration Building, across Winship Lane. Bring your ticket to the third-floor receptionist for validation.

You may also reach the SDCRAA Building by using public transit via the San Diego MTS System, Route 992. For route and fare information, please call the San Diego MTS at (619) 233-3004 or 511.

DRAFT - SAN DIEGO COUNTY REGIONAL AIRPORT AUTHORITY EXECUTIVE-FINANCE COMMITTEE MEETING MINUTES MONDAY, OCTOBER 24, 2022 BOARD ROOM

<u>CALL TO ORDER:</u> Chair Cabrera called the regular meeting of the Executive-Finance Committee to order at 9:00 a.m., on Monday, October 24, 2022, in the Board Room of the San Diego International Airport, Administration Building, 3225 N Harbor Drive, San Diego, CA 92101.

ROLL CALL:

Executive Committee

Present: Committee Members: Cabrera (Chair), Robinson

Absent: Committee Members: Casillas Salas

Finance Committee

Present: Committee Members: McNamara, Schiavoni (Chair), Sly

Absent: Committee Members: von Wilpert

Also Present: Kim Becker, President/CEO; Amy Gonzalez, General Counsel; Tony

R. Russell, Director, Board Services/Authority Clerk; Arely

Valenzuela, Assistant Authority Clerk I

NON-AGENDA PUBLIC COMMENT: None.

NEW BUSINESS:

1. APPROVAL OF MINUTES:

RECOMMENDATION: Approve the minutes of the September 26, 2022, regular meeting.

ACTION: Moved by Board Member Robinson and seconded by Chair Cabrera to approve staff's recommendation. Motion carried unanimously noting Board Member Casillas Salas as ABSENT.

FINANCE COMMITTEE NEW BUSINESS:

2. REVIEW OF THE UNAUDITED FINANCIAL STATEMENTS FOR THE THREE MONTHS ENDED SEPTEMBER 30, 2022:

Elizabeth Stewart, Director, Accounting, provided a presentation on the Unaudited Financial Statements for the three months ended September 30, 2022, that included Enplanements, Landed Weights, Operating Revenue and Expenses, Nonoperating Revenue and Expenses, and Statement of Net Position.

Chair Cabrera and Board Member Schiavoni requested to know if the increase in concession revenue is a result of an increase in prices or if travelers are purchasing more.

RECCOMENDATION: Forward this item to the Board with a recommendation for acceptance.

ACTION: Moved by Board Member McNamara and seconded by Board Member Schiavoni to approve staff's recommendation. Motion carried unanimously noting Board Member von Wilpert as ABSENT.

3. REVIEW OF THE AUTHORITY'S INVESTMENT REPORT AS OF SEPTEMBER 30, 2022:

Geoff Bryant, Manager, Airport Finance, provided a presentation on the Investment Report as of September 30, 2022, that included Portfolio Characteristics, Sector Distribution, Quality and Maturity Distribution, Investment Performance, and Bond and Short-Term Debt Proceeds.

ACTION: Moved by Board Member McNamara and seconded by Board Member Sly to approve staff's recommendation. Motion carried unanimously noting Board Member von Wilpert as ABSENT.

4. UPDATE ON REVOLVER DRAWS AND OUTSTANDING BALANCE:

Geoff Bryant, Manager, Airport Finance, provided an update on the Revolver Draws and Outstanding Balance that included the Revolving Credit Facility Balances.

EXECUTIVE COMMITTEE NEW BUSINESS:

5. PRE-APPROVAL OF TRAVEL REQUESTS AND APPROVAL OF BUSINESS AND TRAVEL EXPENSE REIMBURSEMENT REQUESTS FOR BOARD MEMBERS, THE PRESIDENT/CEO, THE CHIEF AUDITOR AND GENERAL COUNSEL:

RECOMMENDATION: Pre-approve travel requests and approve Business and Travel Expense Reimbursement Requests.

ACTION: Moved by Board Member Robinson and seconded by Chair Cabrera to approve staff's recommendation. Motion carried unanimously, noting Board Member Casillas Salas as ABSENT.

REVIEW OF FUTURE AGENDAS:

6. REVIEW OF THE DRAFT AGENDA FOR THE NOVEMBER 3, 2022, BOARD MEETING:

Kim Becker, President/CEO, provided an overview of the November 3, 2022, draft Board meeting agenda.

7. REVIEW OF THE DRAFT AGENDA FOR THE NOVEMBER 3, 2022, AIRPORT LAND USE COMMISSION MEETING:

Kim Becker, President/CEO, provided an overview of the November 3, 2022, draft Airport Land Use Commission meeting agenda.

WORKSHOP:

8. REVIEW OF PROPOSED AMENDMENTS TO AUTHORITY CODES & POLICIES:

Tony R. Russell, Director, Board Services/Authority Clerk, provided a presentation with a summary of the amendments to Authority Codes and Policies.

Jana Vargas, Director, Procurement, provided a presentation with a summary of the amendments to Authority Policies 5.01 and 5.02.

RECOMMENDATION: Review proposed amendments, provide possible direction to staff, and forward to the Board with a recommendation for approval.

DRAFT - Executive-Finance Committee Meeting Minutes Monday, October 24, 2022 Page 4 of 5

Chair Cabrera requested further clarification of the requirements for code 7.14 Filming and Photography to address whether people taking videos/pictures on their cell phones are required to obtain a filming permit.

Chair Cabrera requested clarification regarding the payment for relocation cost associated with Policy 3.31 Senior Level Relocation Program.

Board Member Schiavoni requested that staff look into the use of the word "under resourced" vs "disadvantaged" in regards to Policy 8.21 Surplus Materials and Equipment.

ACTION: Moved by Board Member Robinson and seconded by Chair Cabrera to approve staff's recommendation. Motion carried unanimously, noting Board Member Casillas Salas as ABSENT.

DRAFT - Executive-Finance Committee Meeting Minutes Monday, October 24, 2022 Page 5 of 5

|--|

ADJOURNMENT: The meeting adjourned at 10:02 a.m.

APPROVED BY A MOTION OF THE SAN DIEGO COUNTY REGIONAL AIRPORT AUTHORITY EXECUTIVE COMMITTEE THIS 22nd DAY OF DECEMBER 2022.

	ATTEST:
	TONY R. RUSSELL DIRECTOR, BOARD SERVICES/ AUTHORITY CLERK
APPROVED AS TO FORM:	
AMY GONZALEZ GENERAL COUNSEL	

DRAFT - SAN DIEGO COUNTY REGIONAL AIRPORT AUTHORITY EXECUTIVE-FINANCE COMMITTEE MEETING MINUTES MONDAY, NOVEMBER 21, 2022 BOARD ROOM

<u>CALL TO ORDER:</u> Board Member Robinson called the regular meeting of the Executive-Finance Committee to order at 9:00 a.m., on Monday, November 21, 2022, in the Board Room of the San Diego International Airport, Administration Building, 3225 N Harbor Drive, San Diego, CA 92101.

ROLL CALL:

Executive Committee

Present: Committee Members: Robinson

Absent: Committee Members: Cabrera (Chair), Casillas Salas

Finance Committee

Present: Committee Members: McNamara, Schiavoni (Chair), Sly

Absent: Committee Members: von Wilpert

Also Present: Kim Becker, President/CEO; Lee Kaminetz, Director, Counsel

Services; Tony R. Russell, Director, Board Services/Authority Clerk;

Sean Harris, Assistant Authority Clerk II

There was a lack of quorum present for the Executive Committee.

NON-AGENDA PUBLIC COMMENT: None.

NEW BUSINESS:

1. APPROVAL OF MINUTES:

RECOMMENDATION: Approve the minutes of the October 24, 2022, regular meeting.

FINANCE COMMITTEE NEW BUSINESS:

2. REVIEW OF THE UNAUDITED FINANCIAL STATEMENTS FOR THE FOUR MONTHS ENDED OCTOBER 31, 2022:

Elizabeth Stewart, Director, Accounting, provided a presentation on the Unaudited Financial Statements for the four months ended October 31, 2022, that included, Enplanements, Landed Weights, Operating Revenue and Expenses, Nonoperating Revenue and Expenses, Summary of Change in Net Position, Statement of Net Position, and an overview of Governmental Accounting Standards Board (GASB), Statement 87.

3. REVIEW OF THE AUTHORITY'S INVESTMENT REPORT AS OF OCTOBER 31, 2022:

Geoff Bryant, Manager, Airport Finance, provided a presentation on the Investment Report as of October 31, 2022, that included Portfolio Characteristics, Sector Distribution, Quality and Maturity Distribution, Investment Performance, and Bond and Short-Term Debt Proceeds.

4. UPDATE ON REVOLVER DRAWS AND OUTSTANDING BALANCE:

Geoff Bryant, Manager, Airport Finance, provided an update on the Revolver Draws and Outstanding Balance that included the Revolving Credit Facility Balances.

EXECUTIVE COMMITTEE NEW BUSINESS:

5. PRE-APPROVAL OF TRAVEL REQUESTS AND APPROVAL OF BUSINESS AND TRAVEL EXPENSE REIMBURSEMENT REQUESTS FOR BOARD MEMBERS, THE PRESIDENT/CEO, THE CHIEF AUDITOR AND GENERAL COUNSEL:

RECOMMENDATION: Pre-approve travel requests and approve Business and Travel Expense Reimbursement Requests.

6. REVIEW THE DRAFT 2023 MASTER CALENDAR OF BOARD AND COMMITTEE MEETINGS:

RECOMMENDATION: Forward this item to the Board with a recommendation for approval.

Tony Russell, Director, Board Services/Authority Clerk, stated that Item 5 would be placed on the December Executive Committee Agenda for Approval and Item 6 would be placed on the December 1, 2022, Board Agenda for approval.

DRAFT - Executive-Finance Committee Meeting Minutes Monday, November 21, 2022 Page 3 of 3

REVIEW OF FUTURE AGENDAS:

7. REVIEW OF THE DRAFT AGENDA FOR THE DECEMBER 1, 2022, BOARD MEETING:

Kim Becker, President/CEO, provided an overview of the December 1, 2022, draft Board meeting agenda.

8. REVIEW OF THE DRAFT AGENDA FOR THE DECEMBER 1, 2022, AIRPORT LAND USE COMMISSION MEETING:

Kim Becker, President/CEO, provided an overview of the December 1, 2022, draft Airport Land Use Commission meeting agenda.

COMMITTEE MEMBER COMMENTS: None.

ADJOURNMENT: The meeting adjourned at 9:28 a.m.

APPROVED BY A MOTION OF THE SAN DIEGO COUNTY REGIONAL AIRPORT AUTHORITY EXECUTIVE COMMITTEE THIS 22nd DAY OF DECEMBER 2022.

	ATTEST:	
	TONY R. RUSSELL DIRECTOR, BOARD SERVICES/ AUTHORITY CLERK	
APPROVED AS TO FORM:		
AMY GONZALEZ GENERAL COUNSEL		

SAN DIEGO COUNTY REGIONAL AIRPORT AUTHORITY Statements of Net Position as of November 30, 2022

(Unaudited) ASSETS

	2022	2021
Current assets:		
Cash and investments ⁽¹⁾	\$ 128,583,661	\$ 218,920,865
Tenant lease receivable, net of allowance		
of 2022: (\$236,762) and 2021: (\$66,249)	13,084,286	20,301,670
Grants receivable	7,261,906	2,502,304
Lease receivable-current portion	25,256,727	6,285,853
Notes receivable-current portion	4,766,887	2,372,252
Prepaid expenses and other current assets	13,794,533	8,131,197
Total current assets	192,748,000	258,514,141
Cash designated for capital projects and other ⁽¹⁾	69,920,628	45,116,838
Restricted assets:		
Cash and investments:		
Bonds reserve ⁽¹⁾	65,947,554	62,380,013
Passenger facility charges and interest unapplied ⁽¹⁾	66,565,673	49,862,381
Customer facility charges and interest unapplied ⁽¹⁾	25,087,514	26,510,796
SBD Bond Guarantee ⁽¹⁾	2,222,300	2,222,300
Bond proceeds held by trustee ⁽¹⁾	1,859,465,319	473,811,816
Passenger facility charges receivable	2,793,453	4,888,245
Customer facility charges receivable	2,926,270	2,460,183
Customer facility charges held by trustee	164,592	165,669
OCIP insurance reserve	2,403,167	5,075,108
Total restricted assets	2,027,575,842	627,376,511
Noncurrent assets:		
Capital assets:		
Land and land improvements	182,279,198	185,938,344
Runways, roads and parking lots	637,018,389	719,974,821
Buildings and structures	1,809,489,084	1,872,226,869
Lease Assets	238,303,897	238,303,897
Machinery and equipment	62,063,746	62,287,737
Vehicles	28,403,415	24,502,314
Office furniture and equipment	34,625,772	36,512,558
Works of art	13,980,641	13,980,641
Construction-in-progress	813,456,775	347,693,810
	3,819,620,917	3,501,420,991
Less accumulated depreciation	(1,353,316,688)	(1,394,631,594)
Total capital assets, net	2,466,304,229	2,106,789,397
Other assets:		
Lease receivable - long-term portion	168,039,778	175,421,407
Notes receivable - long-term portion	29,403,070	22,213,407
Investments - long-term portion ⁽¹⁾	346,801,628	187,770,013
Net pension and OPEB Asset	13,352,522	1,649,215
Security deposit	1,069,029	1,120,034
Total other assets	558,666,027	388,174,076
Deferred outflows of resources:		
Deferred pension outflows	18,648,616	33,767,427
Deferred OPEB outflows	4,075,784	1,748,413
Deferred POB outflows	617,822	900,169
Total assets and deferred outflows of resources	\$ 5,338,556,949	\$ 3,462,386,970

⁽¹⁾ Total cash and investments, \$2,564,594,278 for 2022 and \$1,066,595,021 for 2021

SAN DIEGO COUNTY REGIONAL AIRPORT AUTHORITY

Statements of Net Position as of November 30, 2022 (Unaudited)

LIABILITIES AND NET POSITION

LIABILITIES AND NET POSITION		
	2022	2021
Current liabilities:		
Accounts payable and accrued liabilities	\$ 102,802,822	\$ 69,010,774
Deposits and other current liabilities	13,375,143	20,284,248
Current lease liability	4,194,541	4,114,792
Total current liabilities	120,372,506	93,409,814
Current liabilities - payable from restricted assets:		
Current portion of long-term debt	50,055,000	39,125,000
Accrued interest on bonds and variable debt	59,852,661	33,430,840
Total liabilities payable from restricted assets	109,907,661	72,555,840
Long-term liabilities:		
Variable debt	80,100,000	80,100,000
Other long-term liabilities	75,148,527	67,361,698
Long-term lease Liability	228,947,243	232,419,082
Long term debt - bonds net of amortized premium	3,566,229,287	1,754,017,299
Net pension liability		34,018,795
Total long-term liabilities	3,950,425,057	2,167,916,874
Total liabilities	4,180,705,224	2,333,882,528
Deferred inflows of resources:		
Deferred pension inflows	26,976,051	2,065,506
Deferred OPEB inflows	4,901,161	890,973
Deferred POB inflows	282,243	200,876
Deferred Inflows Bond Refunding	9,734,044	3,783,318
Deferred Inflow of resources - leases	168,064,374	169,448,031
Total liabilities and deferred inflows of resources	\$ 4,390,663,097	\$ 2,510,271,231
Net Position:		
Invested in capital assets, net of related debt	324,572,770	328,388,959
Other restricted	175,672,792	158,473,265
Unrestricted:		
Designated	97,934,046	73,004,726
Undesignated	349,714,245	392,248,789
Total Net Position	\$ 947,893,853	\$ 952,115,739

SAN DIEGO COUNTY REGIONAL AIRPORT AUTHORITY Statements of Revenues, Expenses, and Changes in Net Position For the Month Ended November 30, 2022 (Unaudited)

	(Un	audited)			
			Variance		
			Favorable	%	Prior
On and the annual section of the sec	Budget	Actual	(Unfavorable)	Change	Year
Operating revenues:					
Aviation revenue:	¢ 2542440	¢ 2,000,002	¢ 275.445	440/	¢ 2202247
Landing fees	\$ 3,513,448	\$ 3,888,893	\$ 375,445	11%	\$ 3,202,347
Aircraft parking fees	943,696	1,193,974	250,278	27%	1,536,477
Building rentals	10,853,034	10,751,953	(101,081)	(1)%	10,664,021
CUPPS Support Charges	879,830	880,779	949	-	1,014,525
Other aviation revenue	(332,837)	(298,555)	34,282	10%	(69,164)
Terminal rent non-airline	214,974	219,664	4,690	2%	202,866
Terminal concessions	2,063,542	2,457,341	393,799	19%	1,891,171
Rental car license fees	2,477,672	3,516,508	1,038,836	42%	2,616,915
Rental car center cost recovery	119,754	175,494	55,740	47%	158,279
License fees other	505,305	604,429	99,124	20%	377,534
Parking revenue	2,962,912	3,401,281	438,369	15%	3,778,681
Ground transportation permits and citatio	1,204,201	1,682,946	478,745	40%	1,146,465
Ground rentals	1,971,066	2,060,217	89,151	5%	1,966,400
Grant reimbursements	24,000	24,000	-	-	24,000
Other operating revenue	153,967	255,600	101,633	66%	137,779
Total operating revenues	27,554,564	30,814,524	3,259,960	12%	28,648,296
Operating expenses:					
Salaries and benefits	4,422,649	4,036,803	385,846	9%	3,682,931
Contractual services	3,847,230	3,520,365	326,865	8%	2,729,925
Safety and security	2,935,549	2,732,774	202,775	7%	2,721,257
Space rental	874,270	875,696	(1,426)	-	874,263
Utilities	1,319,109	1,348,884	(29,775)	(2)%	1,218,974
Maintenance	803,088	711,397	91,691	11%	843,286
Equipment and systems	29,302	8,661	20,641	70%	70,406
Materials and supplies	32,817	72,908	(40,091)	(122)%	27,755
Insurance	159,693	174,696	(15,003)	(9)%	132,744
Employee development and support	67,194	84,105	(16,911)	(25)%	70,941
Business development	220,781		36,306	16%	66,575
•		184,475			
Equipment rentals and repairs	282,839 14,994,521	272,736	10,103	4%	210,109
Total operating expenses		14,023,500	971,021	6%	12,649,166
Depreciation	10,368,192	10,368,192		-	11,160,294
Operating income (loss)	2,191,851	6,422,831	4,230,981	193%	4,838,837
Nonoperating revenue (expenses):					
Passenger facility charges	2,786,959	2,598,854	(188,105)	(7)%	2,726,638
Customer facility charges	2,454,158	2,715,301	261,143	11%	2,526,532
Federal Relief Grants	-	· · · · · · -	-	-	29,013,283
Quieter Home Program	(160,423)	53,349	213,772	133%	(378,231)
Interest income	2,020,032	2,985,032	965,000	48%	894,016
Interest expense	(12,042,035)	(12,146,126)	(104,091)	(1)%	(6,729,118)
Bond amortization costs	2,228,895	2,228,951	56	-	1,138,727
Other nonoperating income (expenses)	(834)	7,828,051	7,828,885	_	(874,793)
Nonoperating revenue, net	(2,713,248)	6,263,412	8,976,660	331%	28,317,054
Change in net position before	(2,113,270)	0,203,712	3,570,000	33170	20,317,034
capital grant contributions	(521,397)	12,686,243	13,207,641	(2533)%	33,155,891
Capital grant contributions	3,080,530	3,800,143	719,613	23%	16,745
Change in net position	\$ 2,559,133	\$ 16,486,386	\$ 13,927,254	544%	\$ 33,172,636
change in het position	₩ ∠, JJ7,1J3	¥ 10,400,300	¥ 13,341,434	J4470	¥ 33,172,030

SAN DIEGO COUNTY REGIONAL AIRPORT AUTHORITY Statements of Revenues, Expenses, and Changes in Net Position

For the Five Months Ended November 30, 2022 and 2021 (Unaudited)

	(Un	audited)			
			Variance Favorable	04	Prior
	Budget	Actual	(Unfavorable)	% Change	Year
Operating revenues:	Buuget	Actual	(Olliavorable)	Change	Teal
Aviation revenue:					
Landing fees	\$ 19,293,668	\$ 19,943,981	\$ 650,313	3%	\$ 14,822,630
Aircraft parking fees	4,754,250	5,430,755	676,505	14%	7,551,355
Building rentals	56,105,851	56,259,073	153,222	-	42,852,575
CUPPS Support Charges	4,759,430	4,926,118	166,688	4%	3,878,466
Other aviation revenue	(2,265,272)	(1,723,503)	541,769	24%	(61,828)
Terminal rent non-airline	1,081,794	1,131,121	49,327	5%	1,100,040
Terminal concessions	9,999,388	13,173,829	3,174,441	32%	9,298,090
Rental car license fees	14,167,259	18,762,511	4,595,252	32%	15,349,272
	630,307	877,472	4,393,232 247,165	39%	791,396
Rental car center cost recovery					
License fees other	2,528,458	3,441,754	913,296	36%	2,201,013
Parking revenue	14,721,274	18,164,139	3,442,865	23%	18,858,708
Ground transportation permits and citatio	5,868,172	7,866,687	1,998,515	34%	4,807,350
Ground rentals	9,855,330	10,275,044	419,714	4%	9,632,656
Grant reimbursements	122,400	122,400	-	-	148,640
Other operating revenue	702,598	1,187,458	484,860	69%	763,972
Total operating revenues	142,324,907	159,838,839	17,513,932	12%	131,994,335
Operating expenses:					
Salaries and benefits	21,868,314	20,004,226	1,864,088	9%	18,558,141
Contractual services	18,887,963	17,210,448	1,677,515	9%	11,834,437
Safety and security	14,767,344	13,097,181	1,670,163	11%	13,674,156
Space rental	4,376,150	4,379,096	(2,946)	-	4,409,104
Utilities	7,275,685	6,997,099	278,586	4%	5,965,049
Maintenance	6,049,442	5,315,512	733,930	12%	3,754,294
Equipment and systems	123,859	91,507	32,352	26%	125,010
Materials and supplies	273,275	278,470	(5,195)	(2)%	155,493
Insurance	887,163	811,241	75,922	9%	810,193
Employee development and support	327,822	280,445	47,377	14%	231,554
Business development	1,079,413	839,788	239,625	22%	352,438
Equipment rentals and repairs	1,757,549	1,547,016	210,533	12%	1,408,088
Total operating expenses	77,673,979	70,852,029	6,821,950	9%	61,277,957
Depreciation	53,151,493	53,151,493	-	-	55,908,628
Operating income (loss)	11,499,435	35,835,318	24,335,882	212%	14,807,750
Nonoperating revenue (expenses):	_				
Passenger facility charges	15,576,975	18,435,108	2,858,133	18%	14,878,343
Customer facility charges	13,608,888	15,095,864	1,486,976	11%	13,034,758
Federal Relief Grants	-	-	-	_	47,031,719
Quieter Home Program	(764,129)	(759,506)	4,623	1%	(1,127,464)
Interest income	10,031,583	12,059,667	2,028,084	20%	5,317,290
Interest expense	(60,214,364)	(60,481,601)	(267,237)		(33,724,710)
Bond amortization costs	11,199,126	11,199,405	279	_	5,735,584
Other nonoperating income (expenses)	(4,166)	(11,788,630)	(11,784,464)	_	(4,295,559)
Nonoperating revenue, net	(10,566,087)	(16,239,693)	(5,673,606)	(54)%	46,849,961
Change in net position before	(,500,007)	(13,233,033)	(3,0,0,000)	(3.)/0	.0,0 .5,50 !
capital grant contributions	933,348	19,595,625	18,662,276	1999%	61,657,711
Capital grant contributions	15,389,960	15,897,590	507,630	3%	1,533,031
Change in net position	\$ 16,323,308	\$ 35,493,215	\$ 19,169,906	117%	\$ 63,190,742
change in her position	÷ 10,323,300	+ 55,755,215	+ 15,105,500	. 17 /0	7 03,130,172



Print Date: 12/9/2022 Print Time: 10:21:40AM Report ID: GL0012

For the five months ended November 30, 2022 (Unaudited)

			Month to Date					Year to Date		
	Budget	Actual	Variance Favorable (Unfavorable)	Variance Percent	Prior Year Actual	Budget	Actual	Variance Favorable (Unfavorable)	Variance Percent	Prior Year Actual
Landing Fees										
41112 - Landing Fees	\$3,513,448	\$3,924,188	\$410,740	12	\$3,210,426	\$19,293,668	\$19,957,537	\$663,869	3	\$14,892,213
41113 - Landing Fee Rebate	0	(35,295)	(35,295)	0	(8,079)	0	(13,556)	(13,556)	0	(69,583)
Total Landing Fees	3,513,448	3,888,893	375,445	11	3,202,347	19,293,668	19,943,981	650,313	3	14,822,630
Aircraft Parking Fees										
41160 - Aircraft Parking Position Rent	660,911	594,945	(65,966)	(10)	416,112	3,071,293	2,927,580	(143,713)	(5)	2,080,562
41162 - Parking Position Turn Fee	118,042	95,548	(22,494)	(19)	318,144	736,884	987,399	250,515	34	1,577,875
41165 - Overnight Parking Fee	164,743	503,481	338,738	206	802,221	946,073	1,515,777	569,704	60	3,892,918
Total Aircraft Parking Fees	943,696	1,193,974	250,278	27	1,536,477	4,754,250	5,430,755	676,505	14	7,551,355
Building and Other Rents										
41210 - Terminal Rent	10,521,504	10,483,293	(38,211)	0	10,449,602	54,579,941	54,947,153	367,212	1	42,314,852
41211 - Terminal Rent-Waived	0	0	0	0	(22,451)	0	0	0	0	(88,387)
41215 - Federal Inspection Services	331,530	268,660	(62,870)	(19)	236,870	1,525,910	1,311,920	(213,990)	(14)	626,110
Total Building and Other Rents	10,853,034	10,751,953	(101,081)	(1)	10,664,021	56,105,851	56,259,073	153,222	0	42,852,575
CUPPS Support Charges										
41400 - Common Use Fees	879,830	880,779	949	0	1,014,525	4,759,430	4,926,118	166,688	4	3,878,466
Total CUPPS Support Charges	879,830	880,779	949	0	1,014,525	4,759,430	4,926,118	166,688	4	3,878,466
Other Aviation										
43100 - Fuel Franchise Fees	21,649	22,054	405	2	21,843	118,884	118,112	(772)	(1)	116,109
43115 - Other Aviation	0	1,569	1,569	0	(60,187)	0	1,569	1,569	0	(60,187)
43140 - Air Service Incentive Rebates	(354,486)	(322,179)	32,307	9	(30,820)	(2,384,156)	(1,843,185)	540,971	23	(117,750)
Total Other Aviation	(332,837)	(298,555)	34,282	10	(69,164)	(2,265,272)	(1,723,503)	541,769	24	(61,828)
Non-Airline Terminal Rents										
45010 - Terminal Rent - Non-Airline	214,974	219,664	4,690	2	202,866	1,081,794	1,131,121	49,327	5	1,100,040
Total Non-Airline Terminal Rents	214,974	219,664	4,690	2	202,866	1,081,794	1,131,121	49,327		1,100,040

Data Date: 12/9/2022 10:20:56AM

Print Date: 12/9/2022 Print Time: 10:21:40AM Report ID: GL0012

For the five months ended November 30, 2022 (Unaudited)

			- Month to Date					Year to Date		
	Budget	Actual	Variance Favorable (Unfavorable)	Variance Percent	Prior Year Actual	Budget	Actual	Variance Favorable (Unfavorable)	Variance Percent	Prior Year Actual
Concession Revenue										
45111 - Term Concessions-Food & Bev	\$869,039	\$1,139,759	\$270,720	31	\$996,886	\$4,493,253	\$6,002,680	\$1,509,427	34	\$5,602,854
45112 - Terminal Concessions - Retail	461,079	601,523	140,444	30	669,376	2,477,664	3,826,005	1,348,341	54	3,441,548
45113 - Term Concessions - Other	360,456	260,675	(99,781)	(28)	273,649	1,155,488	1,771,324	615,835	53	1,294,230
45114 - Term Concessions Space Rents	85,290	86,138	848	1	84,446	422,902	335,089	(87,813)	(21)	418,714
45115 - Term Concessions Cost Recovery	98,655	140,598	41,943	43	102,835	493,275	672,751	179,476	36	504,771
45116 - Rec Distr Center Cost Recovery	143,401	131,066	(12,335)	(9)	118,318	714,936	659,804	(55,133)	(8)	569,781
45117 - Concessions Marketing Program	45,623	64,158	18,535	41	47,361	241,869	340,234	98,365	41	244,610
45119 - Term Concessions-Revnue Waived	0	33,423	33,423	0	(401,699)	0	(434,057)	(434,057)	0	(2,778,419)
45120 - Rental car license fees	2,477,672	3,516,508	1,038,836	42	2,616,915	14,167,259	18,762,511	4,595,252	32	15,349,272
45121 - Rental Car Center Cost Recover	119,754	175,494	55,741	47	158,279	630,307	877,472	247,165	39	791,396
45130 - License Fees - Other	505,305	604,429	99,124	20	377,534	2,528,458	3,441,754	913,296	36	2,201,013
Total Concession Revenue	5,166,273	6,753,773	1,587,500	31	5,043,900	27,325,411	36,255,566	8,930,155	33	27,639,771
Parking and Ground Transportat										
45210 - Parking	2,962,912	3,401,281	438,369	15	3,778,681	14,721,274	18,164,139	3,442,865	23	18,858,708
45220 - AVI fees	1,174,112	1,554,898	380,786	32	1,010,616	5,635,916	7,552,837	1,916,921	34	4,530,591
45240 - Ground Transportation Pe	9,314	111,640	102,326	1,099	115,524	147,977	209,022	61,045	41	195,845
45250 - Citations	20,775	16,408	(4,367)	(21)	20,325	84,279	104,828	20,549	24	80,914
Total Parking and Ground Transportat	4,167,113	5,084,227	917,114	22	4,925,146	20,589,446	26,030,825	5,441,379	26	23,666,059
Ground Rentals										
45310 - Ground Rental Fixed - N	1,743,110	1,828,977	85,867	5	1,716,830	8,715,550	9,150,509	434,959	5	8,531,487
45315 - ASB Cost Recovery	23,564	22,364	(1,199)	(5)	15,784	117,818	116,619	(1,199)	(1)	78,918
45320 - Ground Rental - Percenta	0	0	0	0	64,229	0	0	0	0	144,089
45325 - Fuel Lease Revenue	203,096	204,172	1,076	1	169,557	1,015,478	991,764	(23,713)	(2)	878,162
45326 - AFO Cost Recovery	1,297	4,705	3,408	263	0	6,484	16,152	9,668	149	0
Total Ground Rentals	1,971,066	2,060,217	89,151	5	1,966,400	9,855,330	10,275,044	419,715	4	9,632,656
Grant Reimbursements										
45410 - TSA Reimbursements	24,000	24,000	0	0	24,000	122,400	122,400	0	0	148,640
Total Grant Reimbursements	24,000	24,000	0		24,000	122,400	122,400	0		148,640

Data Date: 12/9/2022 10:20:56AM

Print Date: 12/9/2022 Print Time: 10:21:40AM Report ID: GL0012

For the five months ended November 30, 2022 (Unaudited)

			- Month to Date					Year to Date		
	Budget	Actual	Variance Favorable (Unfavorable)	Variance Percent	Prior Year Actual	Budget	Actual	Variance Favorable (Unfavorable)	Variance Percent	Prior Year Actual
Other Operating Revenue										
45510 - Finger Printing Fee	\$13,558	\$13,461	\$(97)	(1)	\$13,558	\$75,926	\$79,295	\$3,369	4	\$75,926
45520 - Utilities Reimbursements	17,912	23,272	5,360	30	17,391	89,560	116,362	26,802	30	86,953
45530 - Miscellaneous Other Reve	1,167	1,498	332	28	3,419	5,833	222,585	216,751	3,716	86,161
45535 - Innovation Lab Revenue	0	2,831	2,831	0	114	0	7,914	7,914	0	669
45540 - Service Charges	7,314	47,759	40,445	553	12,539	36,570	112,731	76,162	208	142,560
45550 - Telecom Services	63,250	76,589	13,339	21	39,992	316,250	382,945	66,695	21	199,161
45570 - FBO Landing Fees	50,766	90,188	39,422	78	50,766	176,140	263,307	87,167	49	172,541
45580 - Equipment Rental	0	0	0	0	0	2,320	2,320	0	0	2,320
45599 - Other Operating Rev Waived	0	0	0	0	0	0	0	0	0	(2,320)
Total Other Operating Revenue	153,967	255,598	101,632	66	137,779	702,599	1,187,459	484,860	69	763,971
Total Operating Revenue	27,554,564	30,814,524	3,259,960	12	28,648,296	142,324,907	159,838,839	17,513,933	12	131,994,335
Personnel Expenses										
Salaries										
51110 - Salaries & Wages	3,227,306	2,450,075	777,231	24	2,288,791	15,772,061	12,021,693	3,750,368	24	11,299,944
51210 - Paid Time Off	0	346,507	(346,507)	0	319,474	0	1,726,331	(1,726,331)	0	1,562,201
51220 - Holiday Pay	0	50,949	(50,949)	0	52,162	0	156,930	(156,930)	0	149,146
51240 - Other Leave With Pay	0	17,785	(17,785)	0	4,180	0	106,525	(106,525)	0	96,441
51250 - Special Pay	0	10,044	(10,044)	0	392	0	9,647	(9,647)	0	(6,724)
Total Salaries	3,227,306	2,875,360	351,946	11	2,664,999	15,772,061	14,021,126	1,750,934	11	13,101,009
52110 - Overtime	48,110	51,098	(2,989)	(6)	41,356	264,275	259,928	4,347	2	219,704

Data Date: 12/9/2022 10:20:56AM

Print Date: 12/9/2022 Print Time: 10:21:40AM Report ID: GL0012

For the five months ended November 30, 2022 (Unaudited)

			- Month to Date					Year to Date		
			Variance					Variance		-
	Budget	Actual	Favorable (Unfavorable)	Variance Percent	Prior Year Actual	Budget	Actual	Favorable (Unfavorable)	Variance Percent	Prior Yea Actual
Benefits										
54110 - FICA Tax	\$240,467	\$195,399	\$45,068	19	\$181,305	\$1,196,328	\$991,592	\$204,737	17	\$937,031
54120 - Unemployment Insurance-S	0	0	0	0	1,380	0	0	0	0	3,067
54130 - Workers Compensation Ins	29,751	15,540	14,211	48	13,642	143,573	74,304	69,269	48	67,065
54135 - Workers Comp Incident Expense	0	0	0	0	0	0	210,125	(210,125)	0	68,26
54210 - Medical Insurance	397,180	321,478	75,702	19	326,524	1,985,898	1,606,636	379,262	19	1,635,124
54220 - Dental Insurance	22,597	20,004	2,593	11	20,194	112,983	100,015	12,968	11	101,904
54230 - Vision Insurance	3,428	2,981	447	13	2,972	17,138	14,897	2,241	13	14,97
54240 - Life Insurance	6,354	4,964	1,390	22	5,233	31,273	24,846	6,427	21	25,84
54250 - Short Term Disability	20,195	15,951	4,245	21	12,385	99,123	79,821	19,302	19	61,350
54310 - Retirement	874,234	861,181	13,053	1	811,181	4,496,413	4,394,387	102,026	2	4,196,22
54315 - Retiree Health Benefits	87,745	92,081	(4,336)	(5)	89,022	438,725	459,828	(21,103)	(5)	444,73
54410 - Taxable Benefits	0	7,161	(7,161)	0	0	0	7,161	(7,161)	0	2,86
54430 - Accrued Vacation	54,167	(5,130)	59,297	109	(60,734)	270,833	(72,503)	343,336	127	(119,250
Total Benefits	1,736,117	1,531,609	204,508	12	1,403,104	8,792,288	7,891,110	901,179	10	7,439,19
Cap Labor/Burden/OH Recharge										
54510 - Capitalized Labor Recha	(534,936)	(239,249)	(295,687)	(55)	(217,167)	(2,689,718)	(1,210,940)	(1,478,778)	(55)	(1,145,36
54515 - Capitalized Burden Rech	0	(150,542)	150,542	0	(159,652)	0	(798,700)	798,700	0	(827,193
Total Cap Labor/Burden/OH Recharge	(534,936)	(389,791)	(145,145)	(27)	(376,819)	(2,689,718)	(2,009,640)	(680,078)	(25)	(1,972,55
QHP Labor/Burden/OH Recharge										
54520 - QHP Labor Recharge	(53,949)	(29,579)	(24,369)	(45)	(20,634)	(270,592)	(152,035)	(118,557)	(44)	(111,03
54525 - QHP Burden Recharge	0	(12,664)	12,664	0	(9,485)	0	(63,956)	63,956	0	(45,258
54526 - QHP OH Contra Acct	0	(20,121)	20,121	0	(19,590)	0	(62,960)	62,960	0	(69,17
Total QHP Labor/Burden/OH Recharge	(53,949)	(62,365)	8,416	16	(49,709)	(270,592)	(278,952)	8,360	3	(225,46
MM&JS Labor/Burden/OH Recharge										
54530 - MM & JS Labor Recharge	0	30,891	(30,891)	0	0	0	120,654	(120,654)	0	(3,750
Total MM&JS Labor/Burden/OH Recharge	0	30,891	(30,891)		0	0	120,654	(120,654)	0	(3,75
otal Personnel Expenses	4,422,649	4,036,803	385,846		3,682,931	21,868,314	20,004,226	1,864,088	9	18,558,14
n-Personnel Expenses										

Data Date: 12/9/2022 10:20:56AM

Print Date: 12/9/2022 Print Time: 10:21:40AM Report ID: GL0012

For the five months ended November 30, 2022 (Unaudited)

			- Month to Date					Year to Date		
			Variance	\/!	Dulan Varan			Variance	Variance	Duian Vaan
	Budget	Actual	Favorable (Unfavorable)	Variance Percent	Prior Year Actual	Budget	Actual	Favorable (Unfavorable)	Variance Percent	Prior Year Actual
Contract Services										
61100 - Temporary Staffing	\$6,688	\$18,036	\$(11,348)	(170)	\$341	\$144,870	\$162,137	\$(17,267)	(12)	\$18,991
61110 - Auditing Services	16,630	21,630	(5,000)	(30)	6,670	175,630	192,630	(17,000)	(10)	113,983
61120 - Legal Services	40,000	93,707	(53,707)	(134)	7,493	200,000	249,430	(49,430)	(25)	108,094
61130 - Services - Professional	644,946	546,245	98,701	15	492,524	3,121,552	2,695,418	426,134	14	2,043,275
61150 - Outside Svs - Other	398,226	359,100	39,126	10	283,768	1,721,657	1,744,012	(22,355)	(1)	1,468,796
61160 - Services - Custodial	2,598,206	2,344,957	253,249	10	1,815,737	12,813,584	11,478,782	1,334,802	10	7,487,668
61190 - Receiving & Dist Cntr Services	142,534	136,690	5,844	4	123,392	710,671	688,040	22,631	3	593,631
Total Contract Services	3,847,230	3,520,365	326,865	8	2,729,925	18,887,963	17,210,448	1,677,515	9	11,834,437
Safety and Security										
61170 - Services - Fire, Police,	634,402	402,663	231,739	37	613,115	3,197,823	2,923,161	274,662	9	3,033,791
61180 - Services - SDUPD-Harbor	1,714,194	1,910,741	(196,547)	(11)	1,689,325	8,633,160	7,944,713	688,447	8	8,258,175
61185 - Guard Services	433,951	232,988	200,963	46	293,338	2,189,129	1,504,115	685,014	31	1,703,900
61188 - Other Safety & Security Serv	153,002	186,381	(33,379)	(22)	125,478	747,232	725,192	22,040	3	678,290
Total Safety and Security	2,935,549	2,732,774	202,775	7	2,721,257	14,767,344	13,097,181	1,670,163	11	13,674,156
Space Rental										
62100 - Rent	874,270	875,696	(1,426)	0	874,263	4,376,150	4,379,096	(2,946)	0	4,409,104
Total Space Rental	874,270	875,696	(1,426)	0	874,263	4,376,150	4,379,096	(2,946)	0	4,409,104
Utilities										
63100 - Telephone & Other Commun	48,158	30,973	17,186	36	20,773	332,872	146,676	186,196	56	116,841
63110 - Utilities - Gas & Electr	1,170,652	1,268,100	(97,448)	(8)	1,119,864	6,367,565	6,412,739	(45,174)	(1)	5,462,285
63120 - Utilities - Water	100,299	49,811	50,488	50	78,337	575,248	437,683	137,565	24	385,923
Total Utilities	1,319,109	1,348,884	(29,774)	(2)	1,218,974	7,275,685	6,997,099	278,586	4	5,965,049
Maintenance										
64100 - Facilities Supplies	66,800	67,046	(246)	0	53,522	359,950	300,128	59,822	17	231,176
64110 - Maintenance - Annual R	684,788	589,839	94,949	14	748,412	5,360,086	4,608,347	751,739	14	3,280,480
64125 - Major Maintenance - Mat	10,500	4,864	5,636	54	5,442	124,406	237,711	(113,305)	(91)	91,409
64140 - Refuse & Hazardous Waste	41,000	49,647	(8,647)	(21)	35,910	205,000	169,325	35,675	17	151,229
Total Maintenance	803,088	711,397	91,691	11	843,286	6,049,442	5,315,512	733,930	12	3,754,294
Equipment and Systems										
65100 - Equipment & Systems	29,302	8,661	20,641	70	70,406	123,859	91,507	32,351	26	125,010
Total Equipment and Systems	29,302	8,661	20,641	70	70,406	123,859	91,507	32,351	26	125,010

Data Date: 12/9/2022 10:20:56AM

Print Date: 12/9/2022 Print Time: 10:21:40AM Report ID: GL0012

For the five months ended November 30, 2022 (Unaudited)

	Month to Date				Year to Date					
			Variance					Variance		
	Budget	Actual	Favorable (Unfavorable)	Variance Percent	Prior Year Actual	Budget	Actual	Favorable (Unfavorable)	Variance Percent	Prior Year Actual
Materials and Supplies						-				
65110 - Office & Operating Suppl	\$19,821	\$70,175	\$(50,353)	(254)	\$24,310	\$211,227	\$227,366	\$(16,139)	(8)	\$133,945
65120 - Safety Equipment & Suppl	9,996	2,734	7,262	73	3,445	49,048	47,862	1,185	2	16,758
65130 - Tools - Small	3,000	0	3,000	100	0	13,000	3,241	9,759	75	4,791
Total Materials and Supplies	32,817	72,908	(40,091)	(122)	27,755	273,275	278,470	(5,195)	(2)	155,493
Insurance										
67170 - Insurance - Property	96,250	71,856	24,394	25	79,758	481,250	383,370	97,880	20	398,789
67171 - Insurance - Liability	19,736	34,625	(14,889)	(75)	16,042	98,679	71,875	26,804	27	80,208
67172 - Insurance - Public Offic	19,128	31,198	(12,070)	(63)	13,714	96,842	101,136	(4,294)	(4)	68,568
67173 - Insurance Miscellaneous	24,579	37,018	(12,439)	(51)	23,231	210,392	254,860	(44,467)	(21)	262,628
Total Insurance	159,693	174,696	(15,003)	(9)	132,744	887,163	811,241	75,922	9	810,193
Employee Development and Suppo										
66120 - Awards - Service	12,228	0	12,228	100	740	30,141	8,850	21,291	71	11,665
66130 - Book & Periodicals	4,966	2,968	1,998	40	1,750	19,444	10,639	8,805	45	6,689
66220 - License & Certifications	825	325	500	61	2,292	1,675	1,719	(44)	(3)	46,881
66260 - Recruiting	3,375	13,569	(10,194)	(302)	1,364	16,875	20,522	(3,647)	(22)	10,124
66280 - Seminars & Training	11,546	20,669	(9,123)	(79)	5,886	83,058	84,071	(1,013)	(1)	21,502
66290 - Transportation	12,803	10,165	2,638	21	9,853	63,317	51,458	11,859	19	48,587
66305 - Travel-Employee Developm	5,112	5,147	(35)	(1)	2,395	44,980	39,442	5,538	12	9,676
66310 - Tuition	4,167	2,150	2,017	48	1,128	20,833	10,921	9,912	48	14,767
66320 - Uniforms	12,173	29,112	(16,939)	(139)	45,533	47,499	52,823	(5,325)	(11)	61,661
Total Employee Development and Suppo	67,194	84,105	(16,911)	(25)	70,941	327,822	280,445	47,376	14	231,554
Business Development										
66100 - Advertising	96,762	74,663	22,098	23	6,051	441,856	396,126	45,730	10	112,150
66110 - Allowance for Bad Debts	0	0	0	0	0	7,500	0	7,500	100	3,971
66200 - Memberships & Dues	25,344	21,061	4,283	17	24,383	163,934	135,335	28,600	17	142,919
66225 - Permits, Licenses & Taxes	7,229	4,989	2,240	31	0	44,294	24,597	19,697	44	0
66230 - Postage & Shipping	1,223	133	1,089	89	530	6,236	5,538	699	11	1,625
66240 - Promotional Activities	59,261	74,479	(15,218)	(26)	27,722	285,723	206,097	79,627	28	60,812
66250 - Promotional Materials	6,588	759	5,829	88	3,300	21,772	904	20,867	96	5,365
66300 - Travel-Business Developm	24,375	8,390	15,985	66	4,590	108,098	71,192	36,906	34	25,595
Total Business Development	220,781	184,475	36,306	16	66,575	1,079,413	839,788	239,625	22	352,438

Data Date: 12/9/2022 10:20:56AM

Print Date: 12/9/2022 Print Time: 10:21:40AM Report ID: GL0012

For the five months ended November 30, 2022 (Unaudited)

	Month to Date				Year to Date					
	Budget	Actual	Variance Favorable (Unfavorable)	Variance Percent	Prior Year Actual	Budget	Actual	Variance Favorable (Unfavorable)	Variance Percent	Prior Year Actual
Equipment Rentals and Repairs										
66140 - Computer Licenses & Agre	\$74,386	\$106,022	\$(31,636)	(43)	\$58,409	\$336,773	\$277,143	\$59,631	18	\$356,696
66150 - Equipment Rental/Leasing	6,480	6,164	315	5	4,417	36,198	78,445	(42,247)	(117)	23,967
66160 - Tenant Improvements	57,685	57,249	436	1	27,783	288,425	237,727	50,697	18	93,479
66270 - Repairs - Office Equipme	144,288	103,300	40,988	28	119,500	1,096,155	953,702	142,453	13	933,946
Total Equipment Rentals and Repairs	282,839	272,736	10,103	4	210,108	1,757,551	1,547,017	210,534	12	1,408,088
Total Non-Personnel Expenses	10,571,873	9,986,697	585,175	6	8,966,235	55,805,665	50,847,803	4,957,862	9	42,719,816
Total Departmental Expenses before	14,994,521	14,023,500	971,021	6	12,649,166	77,673,979	70,852,029	6,821,950	9	61,277,957
Depreciation and Amortization										
69110 - Depreciation Expense	10,368,192	10,368,192	0	0	11,160,294	53,151,493	53,151,493	0	0	55,908,628
Total Depreciation and Amortization	10,368,192	10,368,192	0	0	11,160,294	53,151,493	53,151,493	0	0	55,908,628
Non-Operating Revenue/(Expense)										
Passenger Facility Charges										
71110 - Passenger Facility Charg	2,786,959	2,598,854	(188,105)	(7)	2,726,638	15,576,975	18,435,108	2,858,133	18	14,878,343
Total Passenger Facility Charges	2,786,959	2,598,854	(188,105)	(7)	2,726,638	15,576,975	18,435,108	2,858,133	18	14,878,343
Customer Facility Charges										
71120 - Customer facility charges (Con	2,454,158	2,715,301	261,143	11	2,526,532	13,608,888	15,095,864	1,486,976	11	13,034,758
Total Customer Facility Charges	2,454,158	2,715,301	261,143	11	2,526,532	13,608,888	15,095,864	1,486,976	11	13,034,758
Federal Relief Grants										
71130 - Federal Relief Grants	0	0	0	0	29,013,283	0	0	0	0	47,031,719
Total Federal Relief Grants	0	0	0	0	29,013,283	0	0	0	0	47,031,719
Quieter Home Program										
71212 - Quieter Home - Labor	(63,090)	(29,579)	33,510	53	(20,634)	(315,448)	(152,035)	163,413	52	(111,035)
71213 - Quieter Home - Burden	0	(12,664)	(12,664)	0	(9,485)	0	(63,956)	(63,956)	0	(45,258)
71214 - Quieter Home - Overhead	(16,667)	(20,121)	(3,455)	(21)	(19,590)	(83,333)	(62,960)	20,373	24	(69,171)
71215 - Quieter Home - Material	(1,609,500)	(1,640,181)	(30,681)	(2)	(1,691,872)	(7,647,500)	(6,691,063)	956,437	13	(5,399,629)
71216 - Quieter Home Program	1,528,833	1,755,895	227,062	15	1,363,350	7,282,152	6,210,509	(1,071,643)	(15)	4,497,629
Total Quieter Home Program	(160,423)	53,349	213,772	133	(378,231)	(764,129)	(759,506)	4,624		(1,127,464)

Data Date: 12/9/2022 10:20:56AM

Print Date: 12/9/2022 Print Time: 10:21:40AM Report ID: GL0012

For the five months ended November 30, 2022 (Unaudited)

		Month to Date				Year to Date					
	Budget	Actual	Variance Favorable (Unfavorable)	Variance Percent	Prior Year Actual	Budget	Actual	Variance Favorable (Unfavorable)	Variance Percent	Prior Year Actual	
Interest Income		710000	(Omavorable)			2go.	710000	(Omavorable)			
71310 - Interest - Investments	\$914,357	\$1,114,987	\$200.630	22	\$578,178	\$4,202,895	\$4,620,066	\$417,171	10	\$2.945.770	
71330 - Interest - Variable Debt	0	309	309	0	46,243	0	15,976	15,976	0	131,733	
71340 - Interest - Note Receivab	72,600	72,600	0	0	80,102	369,336	369,336	0	0	579,374	
71350 - Interest - Other	52,050	22,519	(29,531)	(57)	47,028	268,203	160,231	(107,972)	(40)	982,494	
71363 - Interest Income - 2013 Bonds	0	115	115	O	19,942	0	290	290	Ô	95,198	
71364 - Interest Income - 2017 Bond A	0	43,264	43,264	0	8,656	0	143,789	143,789	0	41,082	
71365 - Interest Income - 2014 Bond A	0	103,196	103,196	0	22,343	0	348,073	348,073	0	89,801	
71366 - Interest Income - 2019A Bond	0	204,204	204,204	0	83,486	0	814,146	814,146	0	415,986	
71367 - Interest Income - 2020A Bond	0	65,810	65,810	0	8,039	0	257,201	257,201	0	35,851	
71368 - Interest Income - 2021 Bond A	981,025	1,358,028	377,002	38	0	5,191,149	5,330,560	139,411	3	0	
Total Interest Income	2,020,032	2,985,032	965,001	48	894,016	10,031,583	12,059,667	2,028,084	20	5,317,290	
Interest Expense											
71412 - Interest Expense 2013 Bonds	0	0	0	0	(1,439,113)	0	0	0	0	(7,195,563)	
71413 - Interest Expense 2014 Bond A	(1,270,604)	(1,270,604)	0	0	(1,300,065)	(6,353,018)	(6,353,018)	0	0	(6,500,326)	
71414 - Interest Expense 2017 Bond A	(1,110,813)	(1,110,813)	0	0	(1,132,979)	(5,554,063)	(5,554,063)	0	0	(5,664,896)	
71415 - Interest Exp 2019A Bond	(1,824,925)	(1,824,925)	0	0	(1,843,425)	(9,124,625)	(9,124,625)	0	0	(9,217,125)	
71416 - Interest Expense 2020A Bond	(885,313)	(885,313)	0	0	(967,615)	(4,426,563)	(4,426,563)	0	0	(4,838,073)	
71417 - Interest Expense - 2021 Bond	(6,833,852)	(6,833,852)	0	0	0	(34,169,259)	(34,169,259)	0	0	0	
71420 - Interest Expense-Variable Debt	(113,475)	(179,691)	(66,216)	(58)	(14,856)	(567,375)	(779,840)	(212,465)	(37)	(110,702)	
71430 - LOC Fees - C/P	0	(37,500)	(37,500)	0	0	0	(56,250)	(56,250)	0	(40,000)	
71450 - Trustee Fee Bonds	(1,000)	(1,375)	(375)	(38)	(1,200)	(5,000)	(1,375)	3,625	73	(1,200)	
71451 - Program Fees - Variable Debt	0	0	0	0	(350)	(2,000)	(1,750)	250	13	(350)	
71460 - Interest Expense - Other	41,887	41,886	0	0	16,966	209,433	207,682	(1,750)	(1)	77,931	
71461 - Interest Expense - Cap Leases	(43,941)	(43,941)	0	0	(46,481)	(221,894)	(222,542)	(647)	0	(234,406)	
Total Interest Expense	(12,042,035)	(12,146,126)	(104,091)	(1)	(6,729,118)	(60,214,364)	(60,481,601)	(267,238)	0	(33,724,710)	
Amortization											
69210 - Amortization - Premium	2,228,895	2,228,951	56	0	1,138,727	11,199,126	11,199,405	278	0	5,735,584	
Total Amortization	2,228,895	2,228,951	56		1,138,727	11,199,126	11,199,405	278		5,735,584	

Data Date: 12/9/2022 10:20:56AM

Print Date: 12/9/2022 Print Time: 10:21:40AM Report ID: GL0012

For the five months ended November 30, 2022 (Unaudited)

	Budget	Actual	- Month to Date Variance Favorable (Unfavorable)	Variance Percent	Prior Year Actual	Budget	Actual	Year to Date - Variance Favorable (Unfavorable)	Variance Percent	Prior Year Actual
Other Non-Operating Income (Expense)										
71510 - Legal Settlement Income	\$0	\$0	\$0	0	\$0	\$0	\$0	\$0	0	\$391
71530 - Gain/Loss On Investments	0	7,822,422	7,822,422	0	(882,667)	0	(11,984,096)	(11,984,096)	0	(4,518,064)
71540 - Discounts Earned	0	0	0	0	0	0	1,318	1,318	0	3,224
71610 - Legal Settlement Expense	(833)	0	833	100	0	(4,167)	0	4,167	100	0
71620 - Other non-operating revenue (e	0	5,628	5,628	0	7,874	0	194,149	194,149	0	218,891
71630 - Other Non-Operating Expe	0	0	0	0	0	0	(1)	(1)	0	0
Total Other Non-Operating Income (Expense	(833)	7,828,050	7,828,883	939,470	(874,792)	(4,167)	(11,788,630)	(11,784,463)	(282,828)	(4,295,558)
Total Non-Operating Revenue/(Expense)	(2,713,248)	6,263,412	8,976,660	331	(28,317,054)	(10,566,087)	(16,239,693)	(5,673,605)	(54)	(46,849,961)
Capital Grant Contribution										
72100 - AIP Grants	3,080,530	3,800,143	719,613	23	16,745	15,389,960	15,897,590	507,630	3	1,533,031
Total Capital Grant Contribution	3,080,530	3,800,143	719,613	23	16,745	15,389,960	15,897,590	507,630	3	1,533,031
Total Expenses Net of Non-Operating Revenue/ (Expense)	24,995,431	14,328,137	10,667,294	43	(4,524,340)	126,001,599	124,345,624	1,655,975	1	68,803,592
Net Income/(Loss)	2,559,133	16,486,386	13,927,254	544	33,172,636	16,323,308	35,493,215	19,169,907	117	63,190,742
Equipment Outlay										
73200 - Equipment Outlay Expendi	(204,333)	0	204,333	100	0	(644,121)	(5,931)	638,190	99	(141,035)
73299 - Capitalized Equipment Co	0	0	0	0	0	0	5,931	5,931	0	141,035
Total Equipment Outlay	(204,333)	0	204,333	100	0	(644,121)	0	644,121	100	0

Data Date: 12/9/2022 10:20:56AM



Market Commentary

Market volatility has intensified as financial conditions tighten and global central banks pursue monetary policies to combat persistently high inflation and maintain financial market stability. Labor markets remain strong, although the pace of job growth is moderating. Inflation is weighing on consumer sentiment and negatively impacting savings rates. Corporate earnings have generally performed better than expected, but warnings are growing along with wider credit spreads this year. While evidence of slower economic conditions has begun to mount, we expect the Federal Reserve to continue to raise rates to battle inflation, albeit perhaps at a less aggressive pace. Over the near-term, we expect financial market volatility to remain intensified and conditions tighter with persistent inflation, geopolitical risk, and the Fed's hawkish monetary policy.

As expected at the November 2nd meeting, the Federal Open Market Committee (FOMC) raised the fed funds target rate by 75 basis points for the fourth consecutive time to a range of 3.75 – 4.00%, the highest level since 2008. Federal Reserve Chairman Powell reiterated that the risks of pausing too soon outweigh the risks of slower economic growth. He commented that rates would likely reach higher levels than projected and that policy would need to remain restrictive for some time. We believe the FOMC will continue to implement restrictive monetary policy until inflationary pressures subside but will look for an opportunity to slow the pace of rate hikes as economic growth moderates.



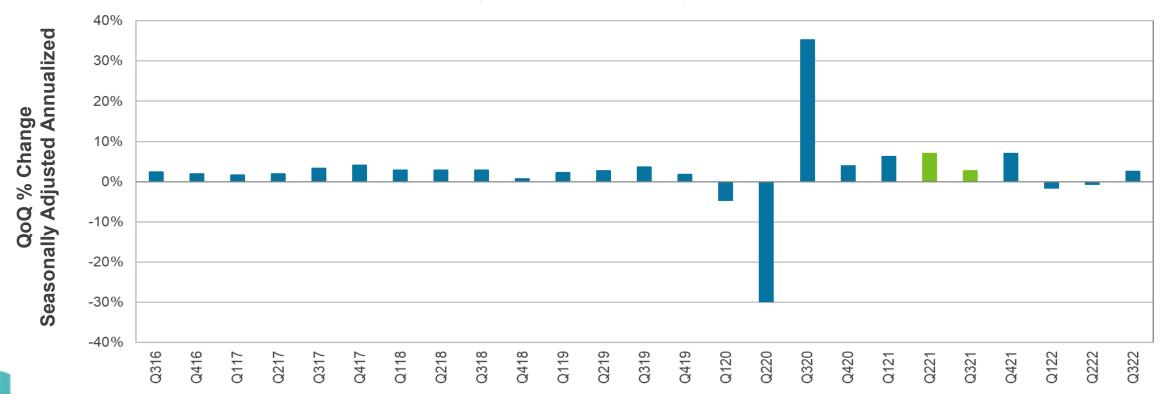


Third Quarter GDP

According to the second estimate, third quarter GDP increased at an annualized rate of 2.9%, revised up from 2.6%. The upward revision reflects stronger personal consumption expenditures and narrower net exports than in the advance estimate. Personal consumption expenditures rose 1.7% overall in the third quarter primarily due to continued strength in services spending. The consensus estimate calls for 0.5% growth in the fourth quarter and 1.8% growth for the full year 2022.

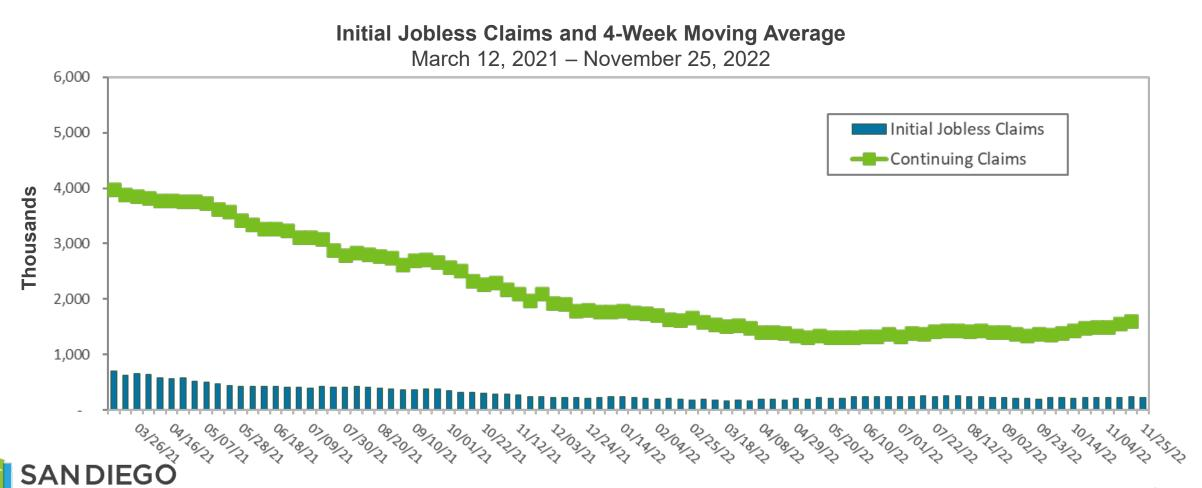
U.S. Gross Domestic Product (QoQ)

Third Quarter 2016 – Third Quarter 2022



Initial Claims For Unemployment

In the most recent week, the number of initial jobless claims was 225,000, versus 241,000 in the prior week. The level of continuing unemployment claims (where the data is lagged by one week) rose to 1.608 million. Claims are consistent with a strong labor market.



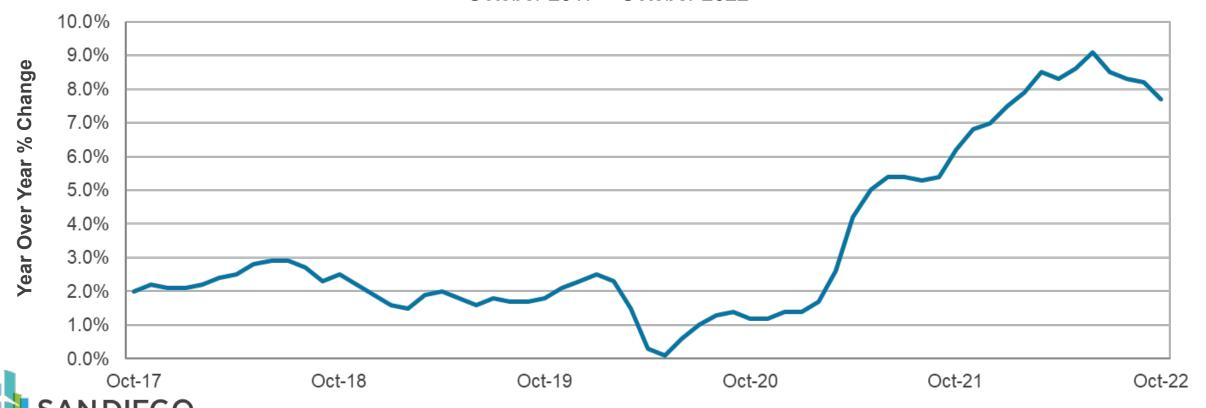
Source: Bloomberg.

Consumer Price Index

The Consumer Price Index (CPI) increased less than expected in October, up 7.7% year-over-year versus consensus expectations for 7.9%, and down from 8.2% in September. The Core CPI, which excludes volatile food and energy components, rose 6.3% year-over-year, down from a 6.6% increase in September. The pace of price gains for food decelerated; however, shelter soared 6.9% year-over-year, accounting for over 40% of the core CPI increase. The Personal Consumption Expenditures (PCE) index rose 6.0% year-over-year in October, versus an upwardly revised 6.3% year-over-year in September. Core PCE increased 5.0% year-over-year in October versus up 5.2% year-over-year in September. Although the pace of inflation is below its recent highs, levels remain well above the Fed's target of around 2%, which is likely to keep the Federal Reserve on the path of tightening monetary policy. If inflation trends continue to decline consistently, the Fed may tighten at a less aggressive pace.

Consumer Price Index (YoY%)

October 2017 – October 2022



Source: Bloomberg.

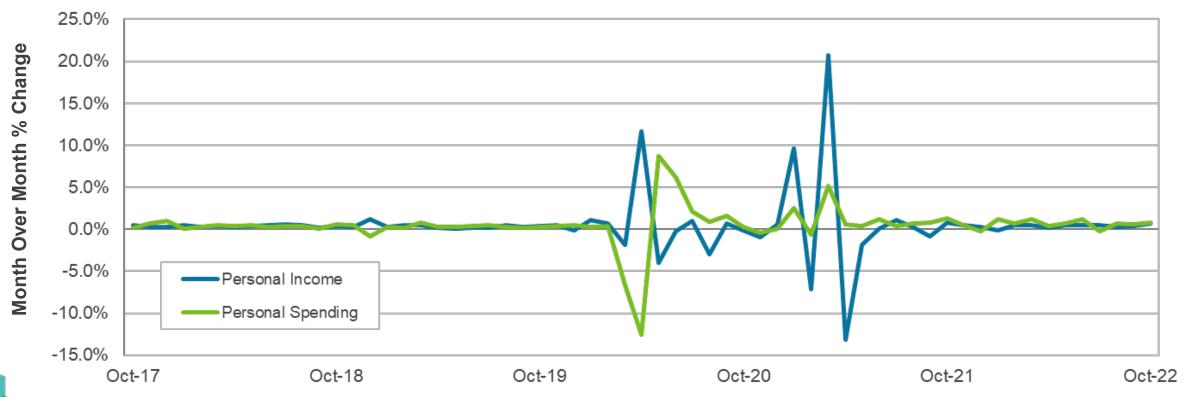
LET'S GO.

Personal Income and Spending

Personal income jumped 0.7% and consumer spending rose 0.8% month-over month in October, up from 0.4% and 0.6% in September. The drop in gasoline prices paired with income increases could provide a catalyst for additional spending power. Real consumer spending, adjusted for inflation, was up 0.5% in October, up from 0.3% in September. Consumers increased their spending on goods and services, with a focus on cars, light trucks and energy products (e.g. gasoline). The personal savings rate dropped to 2.3% in October, the lowest level since 2005, as consumers increasingly turned to accumulated savings and credit cards to finance their spending.

Personal Income and Spending (MoM%)

October 2017 – October 2022



Source: Bloomberg.

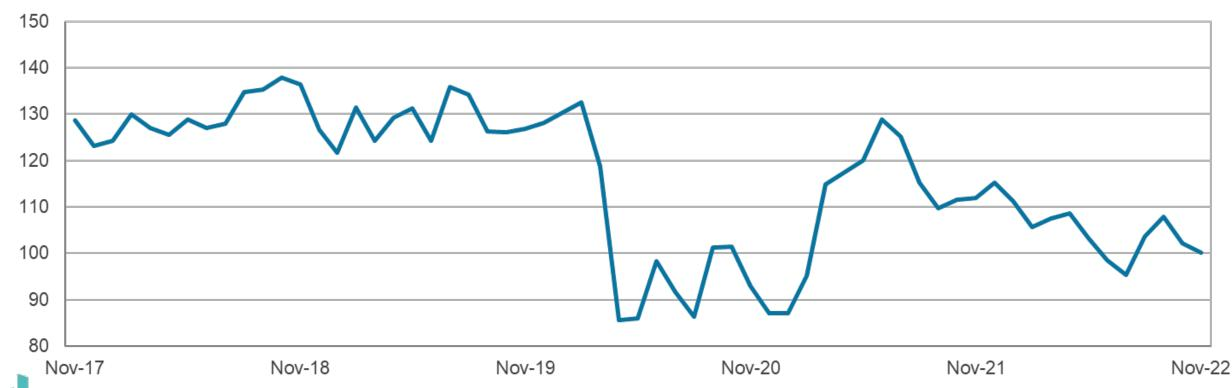
6

Consumer Confidence Index

The Consumer Confidence Index declined to 100.2 in November from a downwardly revised 102.2 in October. The drop resulted from further deterioration of perceptions of current business and labor market conditions, along with a softening of the assessment for the future economic outlook, particularly income expectations. The index is still running above its historical average of around 95.5, however.

Consumer Confidence Index

November 2017 – November 2022



Source: Bloomberg.

Existing Home Sales

Existing home sales slid for the ninth straight month, falling by 5.9% in October to a seasonally adjusted annualized rate of 4.43 million units, the lowest level since mid-2020 and the longest stretch of declines since 2007. Tight inventory levels, higher mortgage rates and elevated prices caused affordability issues for many buyers. The average rate on a 30-year fixed mortgage surged to over 7% recently but settled back to 6.39% in early December, according to Freddie Mac. On a year-over-year basis, sales of existing homes were down 28.4% in October.

U.S. Existing Home Sales (MoM)

October 2012 – October 2022



New Home Sales

New home sales rebounded 7.5% in October to an annualized rate of 632,000 units as sales in the Southern US surged despite higher mortgage rates. On a year-over-year basis, new home sales dropped 5.8%.



October 2012 – October 2022



Crude Oil Prices

U.S. West Texas Intermediate (WTI) crude settled at \$74.25 per barrel on December 6, falling well below its one month average of \$82.16 and its one year average of \$94.02. The price dropped as concerns about global growth weighed on the market, and as the \$60 price cap on seaborne Russian oil exports that took effect on December 5 assuaged concerns about supply disruptions. Meanwhile, OPEC and its allies (i.e. OPEC+) decided to hold production levels steady, locking in the 2 million barrels per day cut that took effect last month, as it faces an uncertain outlook.

West Texas Intermediate Oil Price Per Barrel (WTI Spot)

December 7, 2017 – December 7, 2022

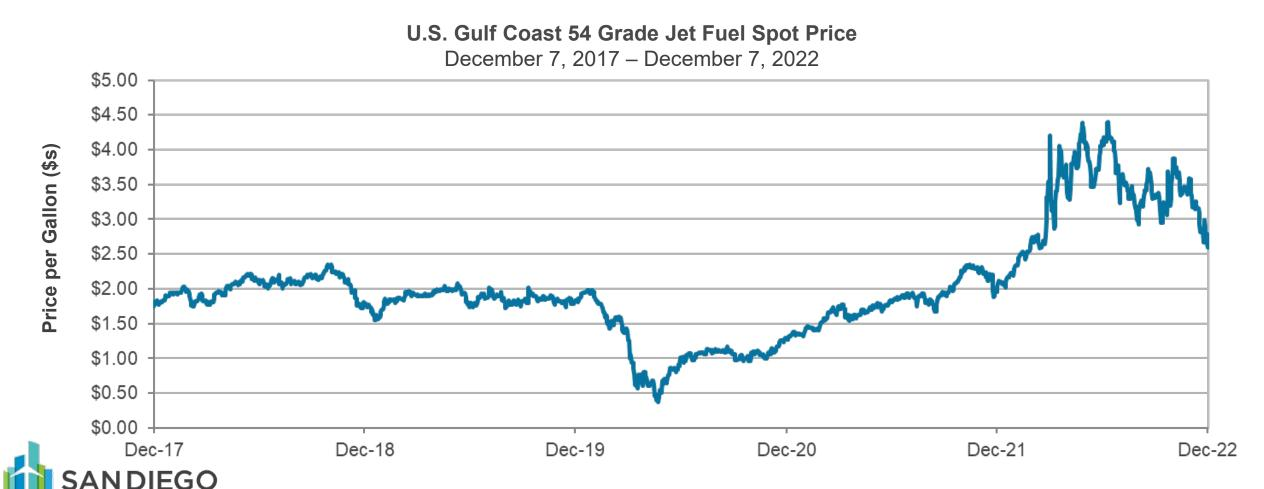




Source: Bloomberg.

Jet Fuel Prices

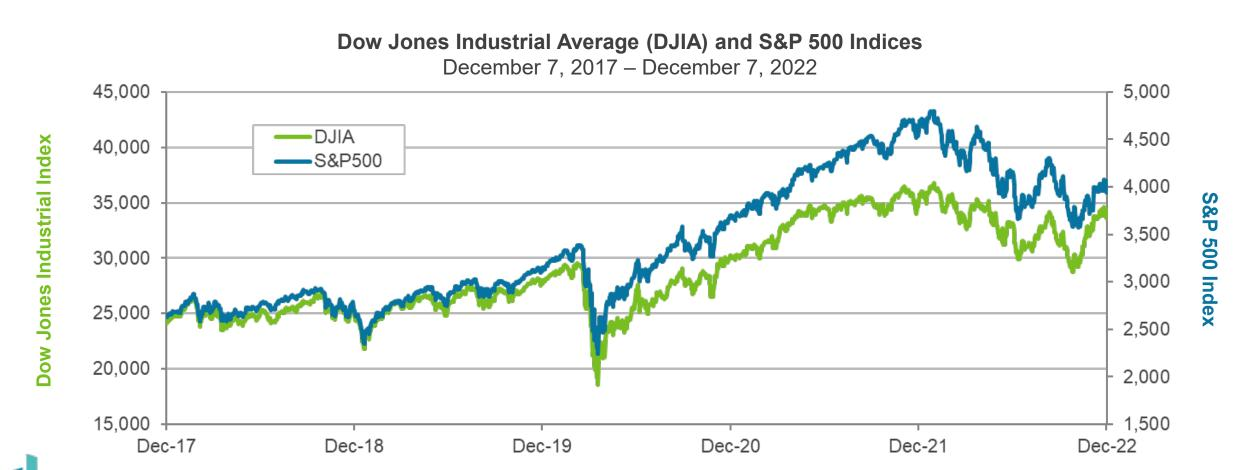
Jet fuel (U.S. Gulf Coast Spot) closed at \$2.60 per gallon on December 6, below its one month average of \$3.02 and its one year average of \$3.28. Jet fuel prices slumped along with crude oil prices recently on a softer global economic outlook.



Source: Bloomberg.

U.S. Equity Markets

Market volatility has increased recently as the Fed hikes interest rates. On a year-to-date basis the S&P and DJIA are down 17.4% and 7.3%, respectively. The tech-heavy NASDAQ Composite index is down 29.7% year-to-date. Equity markets have been under pressure this year as elevated inflation, higher interest rates and geopolitical concerns fueled risk-off sentiment.



Treasury Yield History

Year-to-date, the yield on 5-year Treasuries is 239 basis points higher, while the yield on 2-year Treasuries is about 353 basis points higher.

2- and 5-year U.S. Treasury Yields

December 7, 2021 – December 7, 2022



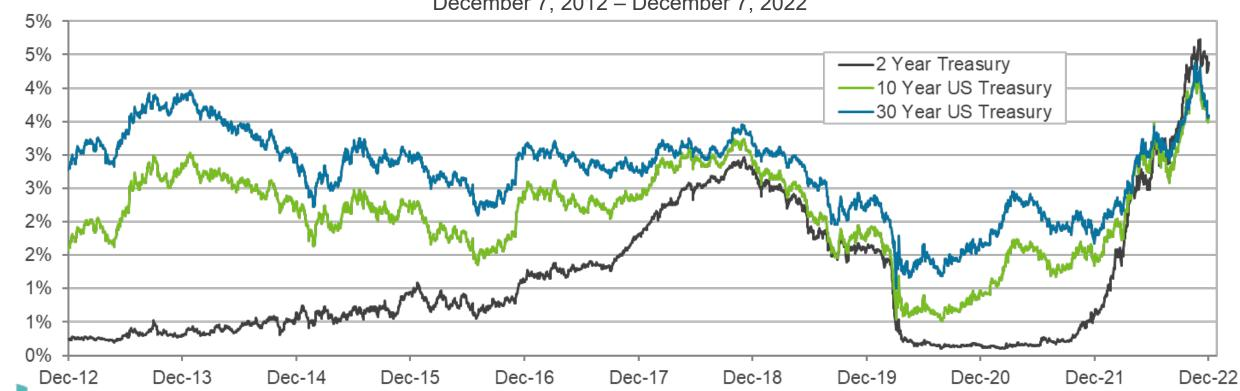


Treasury Yield History

The yield curve inversion increased, with the spread between the 2-year Treasury yield and the 10-year Treasury yield dropping to -82 basis points. This time last year the spread was +78 basis points, below the average spread since 2003 of around +126 basis points. An inversion of the yield curve is a leading indicator that recession risk has increased.



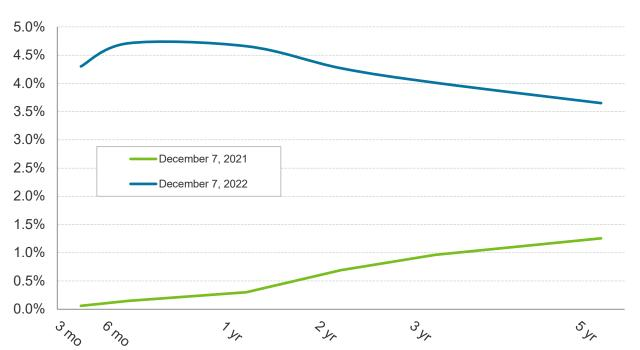
December 7, 2012 – December 7, 2022



U.S. Treasury Yield Curve

Yields are higher across the curve on a year-over-year basis. The 3-month T-bill yield is up 424 basis points, the 2-Year Treasury yield is 358 basis points higher, and the 10-Year Treasury yield is up about 197 basis points, on a year-over-year basis.

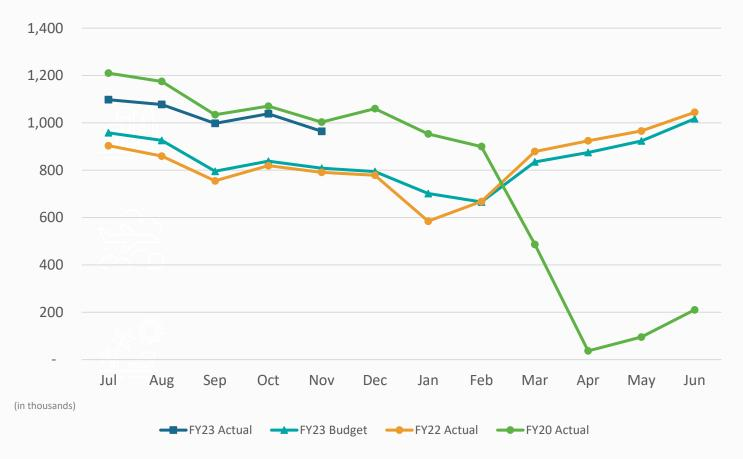
U.S. Treasury Yield Curve
December 7, 2021 versus December 7, 2022



	12/07/2021	12/07/2022	Change
3-Mo.	0.06	4.30	4.24
6-Mo.	0.15	4.71	4.56
1-Yr.	0.30	4.66	4.36
2-Yr.	0.69	4.27	3.58
3-Yr.	0.97	4.01	3.05
5-Yr.	1.26	3.65	2.40
10-Yr.	1.48	3.45	1.97
20-Yr.	1.88	3.68	1.80
30-Yr.	1.80	3.45	1.64



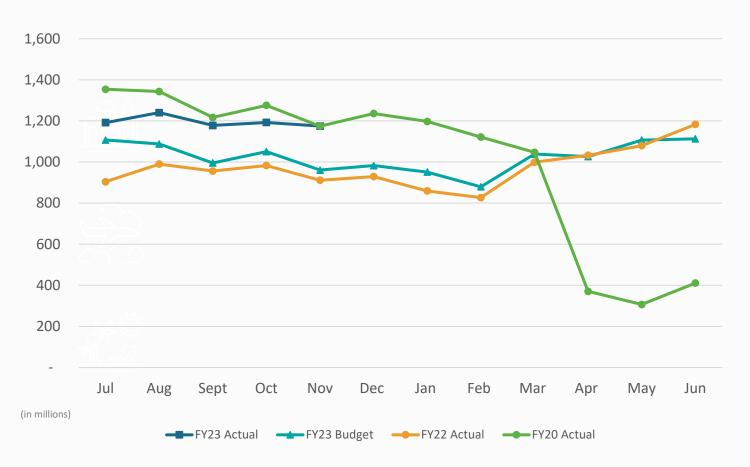
Enplanements







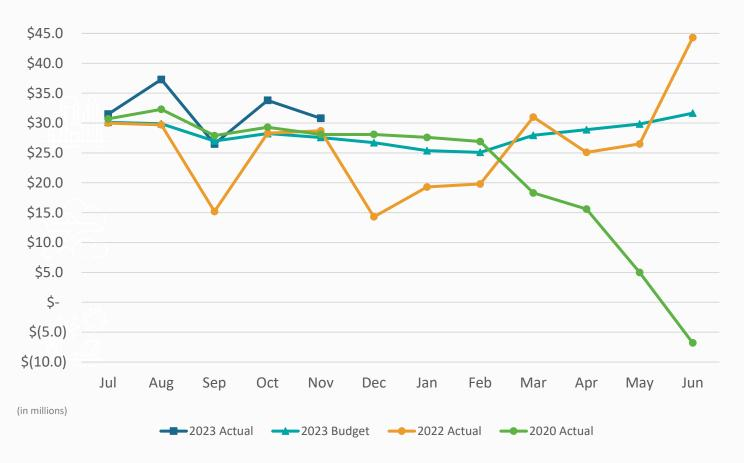
Landed Weights







Total Operating Revenue (Unaudited)



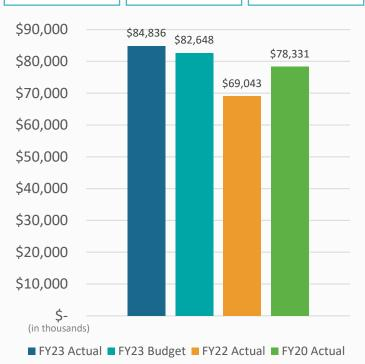




Operating Revenue (Unaudited)

Aviation

FY23 YTD Act Vs. FY23 YTD Budget 2.6% FY23 YTD Act Vs. FY22 YTD Actual 22.9% FY23 YTD Act Vs. FY20 YTD Actual 8.3%



Terminal Concessions

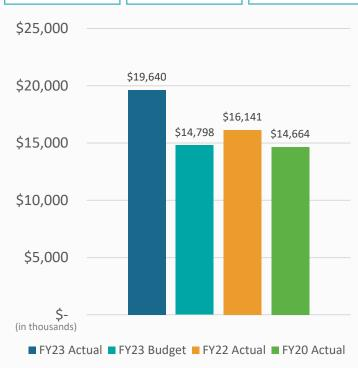
FY23 YTD Act Vs. FY23 YTD Budget 36.1% FY23 YTD Act Vs. FY22 YTD Actual 12.7% FY23 YTD Act Vs. FY20 YTD Actual 1.9%



Rental Car

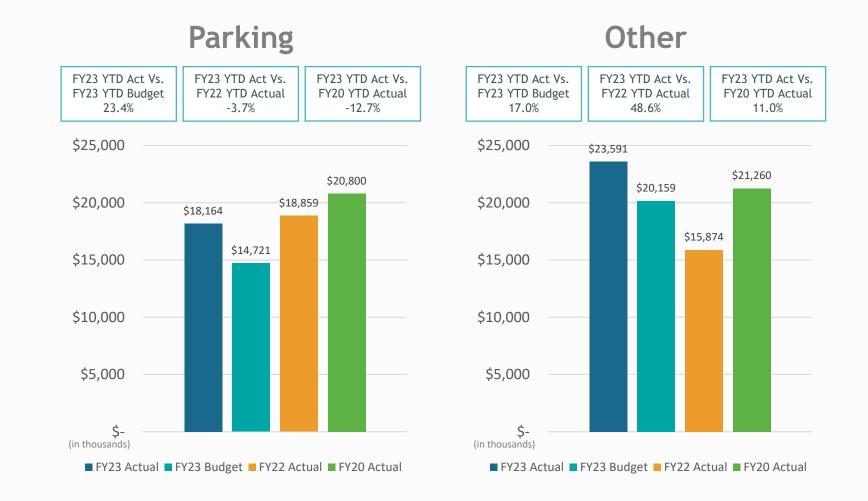
FY23 YTD Act Vs. FY23 YTD Budget 32.7%

FY23 YTD Act Vs. FY22 YTD Actual 21.7% FY23 YTD Act Vs. FY20 YTD Actual 33.9%





Operating Revenue (Unaudited)

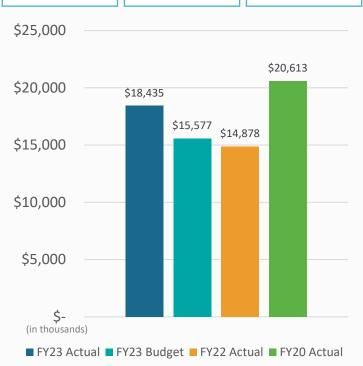




Nonoperating Revenue (Unaudited)

Passenger Facility Charges

FY23 YTD Act Vs. FY23 YTD Budget 18.3% FY23 YTD Act Vs. FY22 YTD Actual 23.9% FY23 YTD Act Vs. FY20 YTD Actual -10.6%



Customer Facility Charges

FY23 YTD Act Vs. FY23 YTD Budget 10.9% FY23 YTD Act Vs. FY22 YTD Actual 15.8% FY23 YTD Act Vs. FY20 YTD Actual -16.9%



Interest Income

FY23 YTD Act Vs. FY23 YTD Budget 20.2%

FY23 YTD Act Vs. FY22 YTD Actual 126.8% FY23 YTD Act Vs. FY20 YTD Actual 63.0%



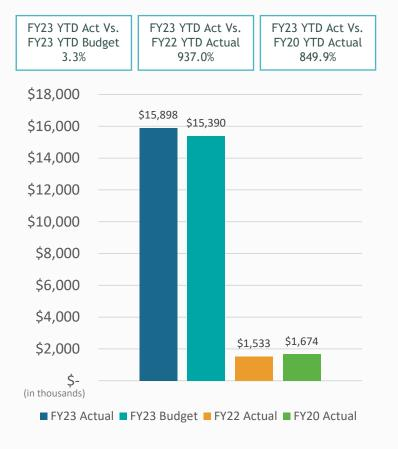


Nonoperating Revenue (Unaudited)

Federal Relief Grants

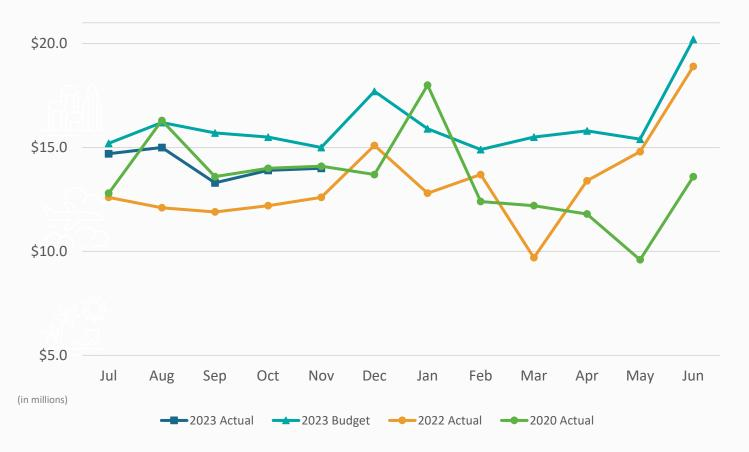


Capital Grant Contributions





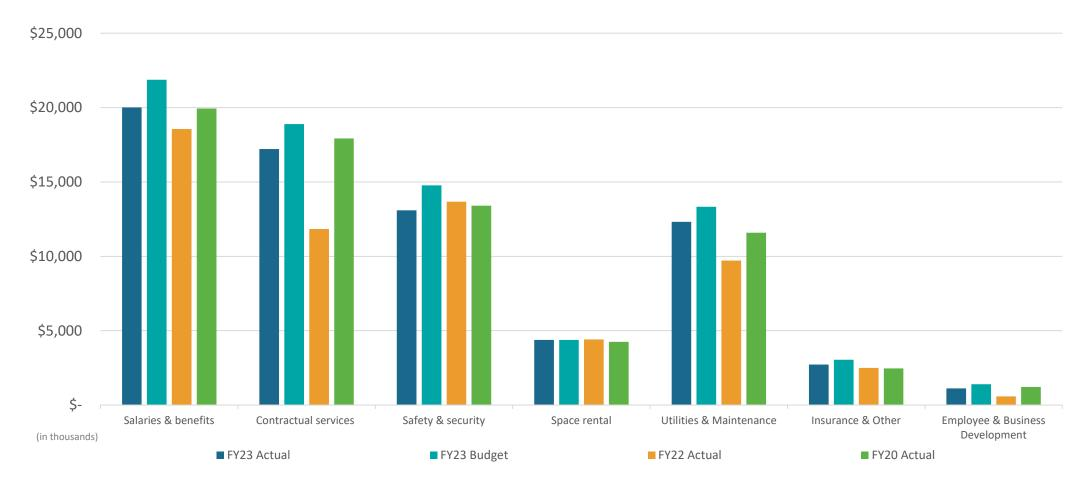
Total Operating Expenses (Unaudited)







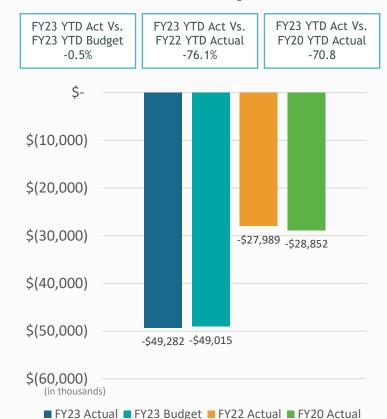
Operating Expenses (Unaudited)



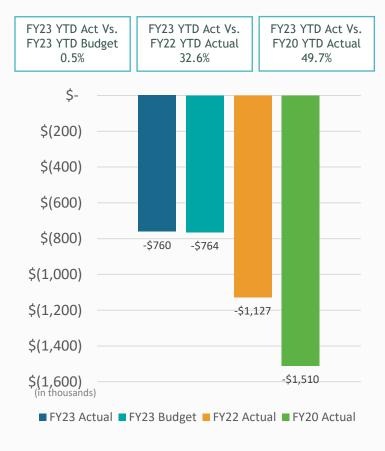


Nonoperating Expense (Unaudited)

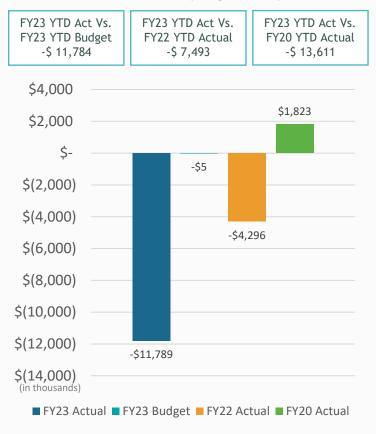
Interest Expense



Quieter Home Program, Net



Other Nonoperating Revenue/(Expense)







Operating Revenues for the Five Months Ended November 30, 2022 (Unaudited)

					ariance	0/	. .		_
				Fa	vorable	%	Prior		Pre-
	Budget	4	Actual	(Unf	avorable)	Change	Year	Pa	ndemic
Aviation	\$ 82,648	\$	84,836	\$	2,188	3%	\$ 69,043	\$	78,331
Terminal concessions	9,999		13,608		3,609	36%	12,077		13,350
Rental car	14,798		19,640		4,842	33%	16,141		14,664
Parking	14,721		18,164		3,443	23%	18,859		20,800
Other operating	20,159		23,591		3,432	17%	15,874		21,260
Total operating revenues	\$ 142,325	\$	159,839	\$	17,514	12%	\$ 131,994	\$	148,405

Variance



Operating Expenses for the Five Months Ended November 30, 2022 (Unaudited)

			Va	riance				
			Fav	orable	%	Prior		Pre-
	 Budget	 Actual	(Unfa	avorable)	Change	 Year	Pa	andemic
Salaries and benefits	\$ 21,868	\$ 20,004	\$	1,864	9%	\$ 18,558	\$	19,936
Contractual services	18,888	17,210		1,678	9%	11,834		17,920
Safety and security	14,767	13,097		1,670	11%	13,674		13,407
Space rental	4,376	4,379		(3)	-	4,409		4,252
Utilities	7,276	6,997		279	4%	5,965		6,076
Maintenance	6,049	5,316		733	12%	3,754		5,514
Equipment and systems	124	92		32	26%	125		139
Materials and supplies	273	278		(5)	(2)%	155		263
Insurance	887	811		76	9%	810		614
Employee development and support	328	280		48	15%	232		493
Business development	1,079	840		239	22%	352		722
Equipment rental and repairs	1,759	1,548		211	12%	1,410		1,454
Total operating expenses	\$ 77,674	\$ 70,852	\$	6,822	9%	\$ 61,278	\$	70,790



Nonoperating Revenues & Expenses for the Five Months Ended November 30, 2022 (Unaudited)

			V	ariance				
			Fa	vorable	%	Prior		Pre-
	 Budget	 Actual	(<u>Unf</u>	avorable)	Change	Year	Pa	ndemic
Passenger facility charges	\$ 15,577	\$ 18,435	\$	2,858	18%	\$ 14,878	\$	20,613
Customer facility charges	13,609	15,096		1,487	11%	13,035		18,175
Federal Relief Grants	-	-		-	-	47,032		-
Quieter Home Program, net	(764)	(760)		4	1%	(1,127)		(1,510)
Interest income	10,032	12,060		2,028	20%	5,317		7,401
Interest expense (net)	(49,015)	(49,282)		(267)	(1)%	(27,989)		(28,852)
Other nonoperating revenue (expense)	 (5)	 (11,789)		(11,784)	-	 (4,296)		1,823
Nonoperating revenue, net	\$ (10,566)	\$ (16,240)	\$	(5,674)	(54)%	\$ 46,850	\$	17,650



Summary of Change in Net Position for the Five Months Ended November 30, 2022 (Unaudited)

				V	arıance				
				Fa	vorable	%	Prior		Pre-
	B	Budget	 Actual	(<u>Unf</u>	avorable)	Change	 Year	Pa	andemic
Total operating revenues	\$	142,325	\$ 159,839	\$	17,514	12%	\$ 131,994	\$	148,405
Total operating expenses		77,674	70,852		6,822	9%	61,278		70,790
Income from operations	\$	64,651	\$ 88,987	\$	24,336	38%	\$ 70,716	\$	77,615
Depreciation		53,151	53,151		-	-	55,909		51,815
Operating income (loss)	\$	11,499	\$ 35,835	\$	24,336	212%	\$ 14,808	\$	25,800
Nonoperating revenue (expense), net		(10,566)	(16,240)		(5,674)	(54)%	46,850		17,650
Capital grant contributions		15,390	15,898		508	3%	1,533		1,674
Change in net position	\$	16,323	\$ 35,493	\$	19,170	117%	\$ 63,191	\$	45,123





Statements of Net Position (Unaudited) As of November 30, 2022 and 2021 (In Thousands)

	14076	illibei
	2022	2021
Assets and Deferred Outflows of Resources		
Current assets	\$ 192,748	\$ 258,514
Cash designated for capital projects and other	69,921	45,117
Restricted assets	2,027,576	627,377
Capital assets, net	2,466,304	2,106,789
Other assets	558,666	388,174
Deferred outflows of resources	23,342	36,416
Total assets and deferred outflows of resources	\$5,338,557	\$3,462,387

November



Statements of Net Position (Unaudited) As of November 30, 2022 and 2021 (In Thousands)

	Nove	ember
	2022	
Liabilities and Deferred Inflows of Resources		
Current liabilities	\$ 120,373	\$ 93,410
Liabilities payable from restricted assets	109,908	72,556
Long term liabilities	3,950,425	2,167,917
Deferred inflows of resources	209,958	176,389
Total liabilities and deferred inflows of resources	\$4,390,663	\$2,510,271
Total net position	\$ 947,894	\$ 952,116

November







Investment Report

Period Ending November 30, 2022

Presented by: Geoff Bryant Manager Airport Finance

December 22, 2022





Section 1

Account Profile

Certification Page

This report is prepared for the San Diego County Regional Airport Authority (the "Authority") in accordance with California Government Code Section 53646, which states that "the treasurer or chief fiscal officer may render a quarterly report to the chief executive officer, the internal auditor, and the legislative body of the local agency within 30 days following the end of the quarter covered by the report."

The investment report was compiled in compliance with California Government Code 53646 and the Authority's approved Investment Policy. All investment transactions made in the Authority's portfolio during this period were made on behalf of the Authority. Sufficient liquidity and anticipated revenue are available to meet expenditure requirements for the next six months.

Scott Brickner, C.P.A.

Vice President, Chief Financial Officer

San Diego County Regional Airport Authority

Nevy Fra

Objectives

Investment Objectives

The San Diego County Regional Airport Authority's investment objectives, in order of priority, are to provide safety to ensure the preservation of capital in the overall portfolio, provide sufficient liquidity for cash needs and a market rate of return consistent with the investment program. In order to achieve these objectives, the portfolio invests in high quality fixed income securities consistent with the investment policy and California Government Code.



Portfolio Characteristics

SDCRAA Consolidated

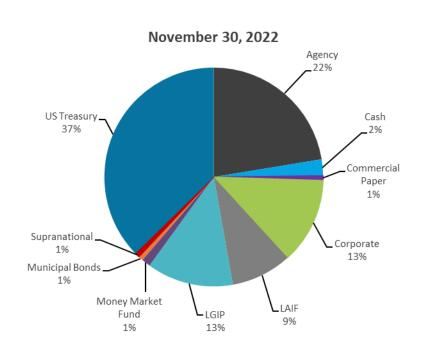
	11/30/2022	10/31/2022	Change
	Portfolio	Portfolio	Portfolio
Average Maturity (yrs)	1.59	1.58	0.01
Average Purchase Yield	2.47%	2.06%	0.41%
Average Market Yield	3.91%	3.79%	0.12%
Average Quality*	AA+/Aa1	AA/Aa1	
Unrealized Gains/Losses	(21,519,503)	(25,811,876)	4,292,373
Total Market Value	712,308,656	653,143,702	59,164,954

^{*}Portfolio is S&P and Moody's, respectively.



Sector Distribution

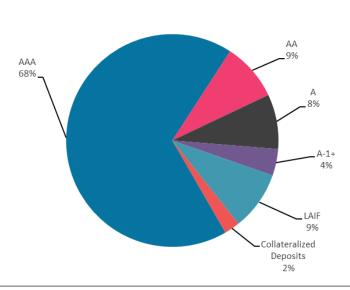
		_		
	November 30,	2022	October 31, 2	022
	Total Market Value	% of Portfolio	Total Market Value	% of Portfolio
Agency	159,410,993	22.4%	128,084,589	19.6%
Cash	16,834,921	2.4%	23,023,424	3.5%
Commercial Paper	4,911,611	0.7%	4,893,694	0.7%
Corporate	90,649,087	12.7%	89,383,429	13.7%
LAIF	63,941,960	9.0%	63,836,865	9.8%
LGIP	91,413,171	12.8%	91,108,186	13.9%
Money Market Fund	9,303,276	1.3%	583,132	0.1%
Municipal Bonds	4,882,442	0.7%	4,850,917	0.7%
Supranational	5,126,959	0.7%	5,094,803	0.8%
US Treasury	265,834,236	37.3%	242,284,664	37.1%
TOTAL	712,308,656	100.0%	653,143,702	100.0%





Quality & Maturity Distribution

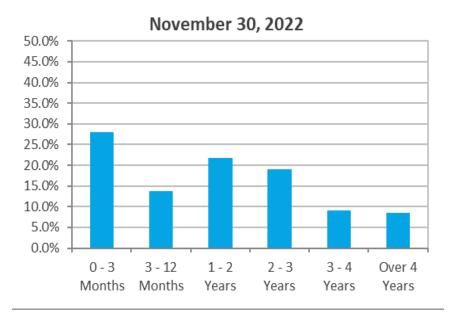
November 30, 2022



Notes:

Security ratings are based on the highest rating provided by Moody's, S&P and Fitch and is presented using the S&P ratings scale.

(1) Includes investments that have split ratings between S&P, Moody's and Fitch.

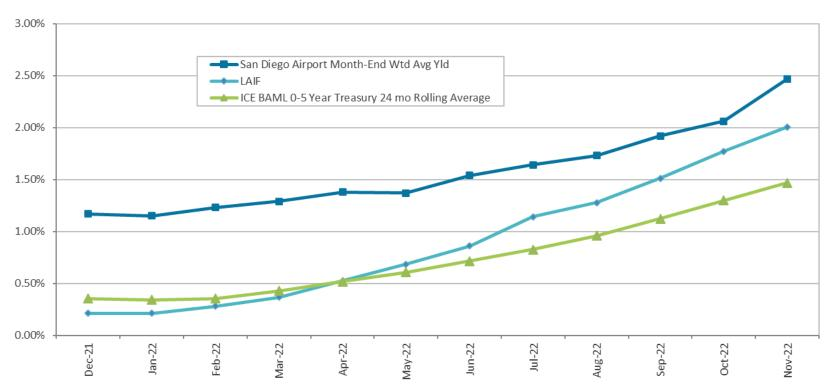


Notes:

(1) The 0-3 category includes investments held in LAIF, CalTrust, and the San Diego County Investment Pool.



Investment Performance







Section 2

Bond Proceeds

Bond and Short-Term Debt Proceeds

Summary of Short-Term Debt and 2014, 2017, 2019, 2020 & 2021 Bond Proceeds (1)

As of November 30, 2022 (in thousands)

		, ,	•			
	2014 Special Facility Revenue Bond	2017, 2019, 2020 & 2021 General Airport Revenue Bonds	2021 Bank of America Revolver	Total Proceeds	Yield	Rating
Project Fund						
Treasuries	-	969,601	-	969,601	0.68%	AAm
LAIF	-	134,310	-	134,310	2.06%	N/R
SDCIP	-	176,407	1,043	177,450	2.22%	AAAf
Money Market Fund	-	105,701	-	105,701	3.44%	AAAm
	-	1,386,019	1,043	1,387,062	1.22%	
Debt Service Reserve	& Coverage Funds					
SDCIP	29,270	39,987	-	69,257	2.22%	AAAf
LAIF	-	144,691	-	144,691	2.06%	N/R
	29,270	184,678	-	213,948	2.11%	
Capitalized Interest Fu	unds					
Treasuries	-	159,273	-	159,273	0.68%	Aam
Money Market Fund	-	40,518	-	40,518	3.44%	AAAm
	-	199,791	-	199,791	1.24%	
TOTAL	29,270	1,770,488	1,043	1,800,802	1.33%	

¹⁾ Bond Proceeds are not included in deposit limits as applied to operating funds. SDCIP Yield as of October 31, 2022.







Section 3

Appendix

Compliance

November 30, 2022

This portfolio is a consolidation of asset	ts managed by Chandler Asset Management and assets managed internally by SDCRAA. Chandler relies on SDCRAA to provide accurate information for reporting assets and producing this compliance statement.	
Category	Standard Standard	Comment
U.S. Treasuries	No limitations; Full faith and credit of the U.S. are pledged for the payment of principal and interest	Complies
Federal Agencies	No limitations; Federal agencies or U.S. government-sponsored enterprise obligations, participations, or other instruments, including those issued or fully guaranteed as to principal and interest by federal agencies or U.S. government sponsored enterprises	Complies
Supranational Obligations	"AA" rating category or higher by a NRSRO; 30% max; 10% max per issuer; USD denominated senior unsecured unsubordinated obligations; Issued or unconditionally guaranteed by IBRD, IFC, or IADB	Complies
Municipal Securities (CA, Other States)	"A" rating category or better by a NRSRO; 20% max; 5% max per issuer; Include obligations of the State of California, and any local agency within the State of California; Bonds of any of the other 49 states in addition to California, including bonds payable solely out of the revenues from a revenue-producing property owned, controlled, or operated by a state, or by a department, board, agency, or authority of any of the other 49 states, in addition to California	Complies
Corporate Medium Term Notes	"A" rating category or better by a NRSRO; 20% max; 5% max per issuer (combined with any other securities from that issuer); Issued by corporations organized and operating within the U.S. or by depository institutions licensed by the U.S. or any state and operating within the U.S.	Complies
Asset-Backed Securities (ABS)	"AA" rating or better by a NRSRO; 10% max (combined ABS/MBS/CMO and Mortgage Pass-Through Securities); 5% max per ABS issuer unless the issuer is U.S. Treasury or Federal Agency/GSE; Asset-Backed Securities from issuers not defined in sections (a) U.S. Treasury and (b) Federal Agency of the Authorized Investments section of the policy	Complies
Mortgage-Backed Securities (MBS), Mortgage Pass- Through Securities, Collateralized Mortgage Obligations (CMO)	"AA" rating or better by a NRSRO; 10% max (combined ABS/MBS/CMO and Mortgage Pass-Through Securities); 5% max per issuer unless the issuer is U.S. Treasury or Federal Agency/GSE; Mortgage-Backed Securities, Mortgage Pass-Through Securities and Collateralized Mortgage Obligations from issuers not defined in sections (a) U.S. Treasury and (b) Federal Agency of the Authorized Investments section of the policy	Complies
Negotiable Certificates of Deposit (NCD)	"A" rating category or better by a NRSRO; 30% max; 5% max per issuer (combined with any other securities from that issuer); Issued by nationally or state-chartered bank, a state or federal savings institution or by a federally licensed or state licensed branch of a foreign bank	Complies
Certificate of Deposit Placement Service (CDARS)	30% max; 3 years max maturity	Complies
Time Deposits/Certificates of Deposit/ Bank Deposit	Bank Deposits, including, demand deposit accounts, savings accounts, market rate accounts, and time certificates of deposits ("TCD") in financial institutions located in California. 20% max; 5% max per TCD issuer in excess of FDIC limit (combined with other securities from that issuer); 3 years max maturity; Financial institutions with net worth of \$10 million and total assets of \$50 million; Deposits in each bank limited to 5% max of the total assets of bank; To be eligible to receive Authority deposits, financial institution must have received a minimum overall satisfactory rating, under the Community Reinvestment Act, for meeting the credit needs of California Communities; Bank Deposits are required to be collateralized as specified by Cal. Gov. Code \$53630 et seq.; Collateralization may be waived for any portion that is covered by FDIC	Complies
Banker's Acceptances	Highest rating category by a NRSRO; 40% max; 5% max per bank; 180 days max maturity	Complies
Commercial Paper	"Prime" quality of the highest rating by a NRSRO; 25% max; 5% max per issuer (combined with any other securities from that issuer); 270 days maturity; Issued by an entity that meets all of the following conditions in either (a) or (b): a. (i) organized and operating within the U.S. as a general corporation; (ii) has total assets > \$500 million; (iii) has "A" rating category or higher by a NRSRO, if issuer has debt other than commercial paper. b. (i) organized within the U.S. as a special purpose corporation, trust, or limited liability company; (ii) has program-wide credit enhancements including, but not limited to, overcollateralization, letters of credit, or a surety bond; (iii) rated "A-1" or higher by a NRSRO.	Complies
Money Market Funds	20% max; 10% max per fund; 5% max of total fund balance; Registered with SEC under Investment Company Act of 1940; Companies shall either: (i) Attain highest rating by two NRSROs; or (ii) Retain an investment adviser registered or exempt from SEC registration with > 5 years experience managing money market mutual funds with AUM >\$500 million	Complies
Local Agency Investment Fund (LAIF)	The market value of the Authority's investment in LAIF may not exceed the current deposit limit for regular LAIF accounts; Pursuant to California Government Code	Complies
San Diego County Investment Pool (SDCIP)	The market value of the Authority's investment in SDCIP may not exceed the current deposit limit for regular LAIF accounts; Pursuant to California Government Code	Complies
Local Government Investment Pool (LGIP)/ CalTRUST	The market value of the Authority's investment in each of the CalTRUST funds may not exceed the current deposit limit for regular LAIF accounts; Pursuant to California Government Code	Complies
Local Government Investment Pool (LGIP)/ Joint Powers Authority (JPA)	AAAm issuer rating; The market value of the Authority's investment in any LGIP may not exceed the LAIF statutory limit; Pursuant to California Government Code	Complies
Repurchase Agreements	"A" rating category or better by a NRSRO; 1 year max maturity; 102% Collateralized with U.S. Treasury or Federal Agency	Complies
Prohibited	Inverse floaters, Range notes, Interest-only strips from a pool of mortgages; Common stocks; Any security that could result in zero or negative interest accrual if held to maturity unless they are securities issued or backed by the U.S. Government under a provision sunsetting January 1, 2026 and the Authority has exhausted all other potential investment options to avoid a zero or negative interest accrual.	Complies
Average Maturity	3 years	Complies
Maximum maturity. SANDIEGO	5 years	Complies

LET'S GO.

SDCRAA Consolidated - Account #10566

CUSIP	Security Description	Par Value/Units	Purchase Date Book Yield	Book Value	Mkt Price Mkt YTM	Market Value Accrued Int.	% of Port. Gain/Loss	Moody/S&P Fitch	Maturity Duration
Agency									
3130A3KM5	FHLB Note	6,000,000.00	08/16/2018	5,924,640.00	99.97	5,998,224.00	0.85%	Aaa / AA+	0.02
	2.500% Due 12/09/2022		2.81%	5,924,640.00	3.64%	71,666.67	73,584.00	NR	0.02
313383QR5	FHLB Note	4,900,000.00	09/11/2018	4,959,045.00	99.30	4,865,670.60	0.69%	Aaa / AA+	0.52
	3.250% Due 06/09/2023		2.97%	4,959,045.00	4.61%	76,086.11	(93,374.40)	NR	0.51
3133EJUS6	FFCB Note	6,000,000.00	02/07/2019	6,078,480.00	98.86	5,931,558.00	0.84%	Aaa / AA+	0.63
	2.875% Due 07/17/2023		2.56%	6,078,480.00	4.73%	64,208.33	(146,922.00)	AAA	0.61
313384JV2	FHLB Discount Note	3,260,000.00	10/27/2022	3,147,530.00	96.98	3,161,385.00	0.44%	P-1 / A-1+	0.67
	4.500% Due 07/31/2023		4.69%	3,161,385.00	4.69%	0.00	0.00	F-1+	0.65
3133EKZK5	FFCB Note	7,000,000.00	08/19/2019	7,012,460.00	97.73	6,840,911.00	0.97%	Aaa / AA+	0.70
	1.600% Due 08/14/2023		1.55%	7,012,460.00	4.91%	33,288.89	(171,549.00)	AAA	0.68
313384LD9	FHLB Discount Note	11,500,000.00	11/17/2022	11,079,186.25	96.51	11,098,247.50	1.56%	P-1 / A-1+	0.75
	4.590% Due 09/01/2023		4.79%	11,098,247.50	4.79%	0.00	0.00	F-1+	0.74
313383YJ4	FHLB Note	7,000,000.00	Various	7,219,535.00	98.86	6,920,242.00	0.98%	Aaa / AA+	0.77
	3.375% Due 09/08/2023		2.65%	7,219,535.00	4.89%	54,468.75	(299,293.00)	NR	0.75
313384ML0	FHLB Discount Note	10,000,000.00	11/17/2022	9,593,666.67	96.10	9,610,277.78	1.35%	P-1 / A-1+	0.84
	4.600% Due 10/02/2023		4.81%	9,610,277.78	4.81%	0.00	0.00	F-1+	0.82
3130A0F70	FHLB Note	6,850,000.00	Various	7,045,064.00	98.56	6,751,161.35	0.96%	Aaa / AA+	1.02
	3.375% Due 12/08/2023		2.75%	7,045,064.00	4.84%	111,098.44	(293,902.65)	AAA	0.97
3130AT7D3	FHLB Note	10,000,000.00	09/01/2022	9,975,600.00	98.75	9,874,550.00	1.40%	Aaa / AA+	1.02
	3.500% Due 12/08/2023		3.70%	9,975,600.00	4.77%	87,500.00	(101,050.00)	NR	0.98
3130AB3H7	FHLB Note	6,800,000.00	Various	6,805,744.00	97.04	6,598,400.40	0.93%	Aaa / AA+	1.27
	2.375% Due 03/08/2024		2.36%	6,805,744.00	4.80%	37,234.72	(207,343.60)	NR	1.22



SDCRAA Consolidated - Account #10566

CUSIP	Security Description	Par Value/Units	Purchase Date Book Yield	Book Value	Mkt Price Mkt YTM	Market Value Accrued Int.	% of Port. Gain/Loss	Moody/S&P Fitch	Maturity Duration
3130A0XE5	FHLB Note	5,000,000.00	06/10/2022	5,035,550.00	98.13	4,906,605.00	0.69%	Aaa / AA+	1.27
	3.250% Due 03/08/2024		2.83%	5,035,550.00	4.78%	37,465.28	(128,945.00)	NR	1.22
3130AT3H8	FHLB Note	5,250,000.00	10/12/2022	5,171,092.50	98.28	5,159,878.50	0.73%	Aaa / AA+	1.27
	3.375% Due 03/08/2024		4.49%	5,171,092.50	4.78%	47,742.19	(11,214.00)	NR	1.22
3133EKNX0	FFCB Note	5,000,000.00	07/19/2019	5,062,250.00	96.62	4,831,165.00	0.69%	Aaa / AA+	1.51
	2.160% Due 06/03/2024		1.89%	5,062,250.00	4.50%	53,400.00	(231,085.00)	AAA	1.44
3130A1XJ2	FHLB Note	8,000,000.00	06/12/2019	8,331,920.00	97.28	7,782,320.00	1.11%	Aaa / AA+	1.54
	2.875% Due 06/14/2024		2.00%	8,331,920.00	4.73%	106,694.44	(549,600.00)	NR	1.46
3135G0V75	FNMA Note	7,350,000.00	07/19/2019	7,310,236.50	95.78	7,039,602.15	1.00%	Aaa / AA+	1.59
	1.750% Due 07/02/2024		1.87%	7,310,236.50	4.53%	53,236.46	(270,634.35)	AAA	1.53
3133ENJ84	FFCB Note	5,500,000.00	08/29/2022	5,487,130.00	98.01	5,390,803.00	0.76%	Aaa / AA+	1.74
	3.375% Due 08/26/2024		3.50%	5,487,130.00	4.57%	48,984.38	(96,327.00)	AAA	1.65
3133XVDG3	FHLB Note	5,000,000.00	09/27/2022	4,990,450.00	99.70	4,984,960.00	0.71%	Aaa / AA+	1.79
	4.375% Due 09/13/2024		4.48%	4,990,450.00	4.55%	47,395.83	(5,490.00)	NR	1.68
3133ENP79	FFCB Note	5,000,000.00	09/29/2022	4,992,050.00	99.56	4,978,070.00	0.70%	Aaa / AA+	1.82
	4.250% Due 09/26/2024		4.33%	4,992,050.00	4.50%	38,368.06	(13,980.00)	NR	1.72
3135G0W66	FNMA Note	5,000,000.00	12/03/2019	4,997,100.00	94.84	4,742,230.00	0.67%	Aaa / AA+	1.88
	1.625% Due 10/15/2024		1.64%	4,997,100.00	4.52%	10,381.94	(254,870.00)	AAA	1.81
3133ENZ94	FFCB Note	10,000,000.00	11/17/2022	9,971,600.00	99.96	9,995,920.00	1.41%	Aaa / AA+	1.97
	4.500% Due 11/18/2024		4.65%	9,971,600.00	4.52%	16,250.00	24,320.00	AAA	1.86
3130AQF40	FHLB Note	8,000,000.00	07/29/2022	7,642,480.00	93.04	7,443,376.00	1.05%	Aaa / AA+	2.06
	1.000% Due 12/20/2024		2.95%	7,642,480.00	4.59%	35,777.78	(199,104.00)	AAA	1.98



SDCRAA Consolidated - Account #10566

CUSIP	Security Description	Par Value/Units	Purchase Date Book Yield	Book Value	Mkt Price Mkt YTM	Market Value Accrued Int.	% of Port. Gain/Loss	Moody/S&P Fitch	Maturity Duration
3137EAEP0	FHLMC Note	6,500,000.00	03/04/2020	6,703,710.00	94.04	6,112,626.00	0.86%	Aaa / AA+	2.21
	1.500% Due 02/12/2025		0.85%	6,703,710.00	4.37%	29,520.83	(591,084.00)	AAA	2.12
3135G03U5	FNMA Note	8,000,000.00	10/27/2022	7,289,600.00	91.58	7,326,624.00	1.03%	Aaa / AA+	2.39
	0.625% Due 04/22/2025		4.44%	7,289,600.00	4.37%	5,416.67	37,024.00	AAA	2.33
				161,826,119.92		158,344,807.28	22.38%	Aaa / AA+	1.30
TOTAL Agend	су	162,910,000.00	3.21%	161,875,647.28	4.63%	1,066,185.77	(3,530,840.00)	AAA	1.25
Cash									
PP2118\$00	U.S. Bank Checking Account	29,358.87	Various	29,358.87	1.00	29,358.87	0.00%	NR / NR	0.00
			0.00%	29,358.87	0.00%	0.00	0.00	NR	0.00
PP2118V\$9	U.S. Bank Checking Account	8,276,450.64	Various	8,276,450.64	1.00	8,276,450.64	1.16%	NR / NR	0.00
			0.00%	8,276,450.64	0.00%	0.00	0.00	NR	0.00
PP2118\$12	U.S. Bank Checking Account	68,379.86	Various	68,379.86	1.00	68,379.86	0.01%	NR / NR	0.00
			0.00%	68,379.86	0.00%	0.00	0.00	NR	0.00
PP2118V\$7	EastWest Bank Deposit Account	8,350,889.40	Various	8,350,889.40	1.00	8,350,889.40	1.17%	NR / NR	0.00
			2.55%	8,350,889.40	2.55%	0.00	0.00	NR	0.00
PP2118V\$8	EastWest Bank Deposit Account	109,842.13	Various	109,842.13	1.00	109,842.13	0.02%	NR / NR	0.00
			2.55%	109,842.13	2.55%	0.00	0.00	NR	0.00
				16,834,920.90		16,834,920.90	2.36%	NR / NR	0.00
TOTAL Cash		16,834,920.90	1.28%	16,834,920.90	1.28%	0.00	0.00	NR	0.00



SDCRAA Consolidated - Account #10566

CUSIP	Security Description	Par Value/Units	Purchase Date Book Yield	Book Value	Mkt Price Mkt YTM	Market Value Accrued Int.	% of Port. Gain/Loss	Moody/S&P Fitch	Maturity Duration
Commercial P	aper								
89233HRU0	Toyota Motor Credit Discount CP	5,000,000.00	10/04/2022	4,876,972.22	98.23	4,911,611.11	0.69%	P-1 / A-1+	0.41
	4.300% Due 04/28/2023		4.46%	4,911,611.11	4.46%	0.00	0.00	F-1	0.40
				4,876,972.22		4,911,611.11	0.69%	P-1 / A-1+	0.41
TOTAL Comm	ercial Paper	5,000,000.00	4.46%	4,911,611.11	4.46%	0.00	0.00	F-1	0.40
Corporate									
24422EUA5	John Deere Capital Corp Note	3,500,000.00	Various	3,422,355.00	99.82	3,493,833.00	0.50%	A2 / A	0.10
	2.700% Due 01/06/2023		3.22%	3,422,355.00	4.42%	38,062.50	71,478.00	Α	0.10
89236TEL5	Toyota Motor Credit Corp Note	2,000,000.00	07/13/2018	1,946,860.00	99.78	1,995,562.00	0.28%	A1 / A+	0.12
	2.700% Due 01/11/2023		3.34%	1,946,860.00	4.61%	21,000.00	48,702.00	A+	0.11
084670BR8	Berkshire Hathaway Callable Note Cont 1/15/2023	2,000,000.00	07/13/2018	1,961,020.00	99.54	1,990,752.00	0.28%	Aa2 / AA	0.29
	2.750% Due 03/15/2023		3.20%	1,961,020.00	4.33%	11,611.11	29,732.00	A+	0.29
037833AK6	Apple Inc Note	2,000,000.00	07/19/2019	2,019,760.00	99.00	1,980,072.00	0.28%	Aaa / AA+	0.42
	2.400% Due 05/03/2023		2.13%	2,019,760.00	4.78%	3,733.33	(39,688.00)	NR	0.42
58933YAF2	Merck & Co Note	3,000,000.00	07/22/2019	3,075,480.00	99.07	2,972,247.00	0.42%	A1 / A+	0.46
	2.800% Due 05/18/2023		2.11%	3,075,480.00	4.82%	3,033.33	(103,233.00)	A+	0.46
931142EK5	Wal-Mart Stores Callable Note Cont 5/26/2023	2,000,000.00	09/27/2018	2,008,020.00	99.24	1,984,778.00	0.28%	Aa2 / AA	0.57
	3.400% Due 06/26/2023		3.31%	2,008,020.00	4.76%	29,277.78	(23,242.00)	AA	0.55
06406FAD5	Bank of NY Mellon Corp Callable Note Cont 6/16/2023	4,000,000.00	Various	3,996,200.00	98.21	3,928,280.00	0.56%	A1 / A	0.71
	2.200% Due 08/16/2023		2.22%	3,996,200.00	4.79%	25,666.66	(67,920.00)	AA-	0.69
857477AM5	State Street Bank Note	2,000,000.00	08/19/2019	2,132,940.00	98.85	1,976,944.00	0.28%	A1 / A	0.97
	3.700% Due 11/20/2023		2.06%	2,132,940.00	4.93%	2,261.11	(155,996.00)	AA-	0.94



SDCRAA Consolidated - Account #10566

CUSIP	Security Description	Par Value/Units	Purchase Date Book Yield	Book Value	Mkt Price Mkt YTM	Market Value Accrued Int.	% of Port. Gain/Loss	Moody/S&P Fitch	Maturity Duration
89236TFS9	Toyota Motor Credit Corp Note	2,000,000.00	02/07/2019	2,025,380.00	98.44	1,968,726.00	0.28%	A1 / A+	1.11
	3.350% Due 01/08/2024		3.07%	2,025,380.00	4.82%	26,613.89	(56,654.00)	A+	1.06
91159HHV5	US Bancorp Callable Note Cont 1/5/2024	2,000,000.00	02/07/2019	2,017,220.00	98.41	1,968,100.00	0.28%	A2 / A+	1.18
	3.375% Due 02/05/2024		3.19%	2,017,220.00	4.78%	21,750.00	(49,120.00)	A+	1.13
023135BW5	Amazon.com Inc Note	5,000,000.00	12/13/2021	4,940,800.00	94.39	4,719,675.00	0.66%	A1/AA	1.45
	0.450% Due 05/12/2024		0.95%	4,940,800.00	4.49%	1,187.50	(221,125.00)	AA-	1.41
14912L6C0	Caterpillar Finance Serv Corp Note	5,000,000.00	12/28/2021	5,266,100.00	98.13	4,906,665.00	0.70%	A2 / A	1.53
	3.300% Due 06/09/2024		1.08%	5,266,100.00	4.58%	78,833.33	(359,435.00)	Α	1.44
438516BW5	Honeywell Intl Callable Note Cont 7/15/2024	4,000,000.00	12/03/2019	4,059,840.00	96.40	3,855,844.00	0.55%	A2 / A	1.71
	2.300% Due 08/15/2024		1.96%	4,059,840.00	4.51%	27,088.89	(203,996.00)	Α	1.64
59217GEP0	Metlife Note	4,000,000.00	01/25/2022	3,918,000.00	92.36	3,694,320.00	0.52%	Aa3 / AA-	1.83
	0.700% Due 09/27/2024		1.49%	3,918,000.00	5.14%	4,977.78	(223,680.00)	AA-	1.77
63743HEY4	National Rural Utilities Note	2,000,000.00	05/16/2022	1,893,360.00	92.89	1,857,808.00	0.26%	A2 / A-	1.88
	1.000% Due 10/18/2024		3.31%	1,893,360.00	5.00%	2,388.89	(35,552.00)	Α	1.82
24422EVY2	John Deere Capital Corp Note	2,000,000.00	01/11/2022	1,989,790.00	93.48	1,869,502.00	0.26%	A2 / A	2.12
	1.250% Due 01/10/2025		1.42%	1,989,790.00	4.52%	9,791.67	(120,288.00)	Α	2.03
69371RQ66	Paccar Financial Corp Note	2,500,000.00	04/18/2022	2,421,150.00	94.47	2,361,627.50	0.33%	A1 / A+	2.19
	1.800% Due 02/06/2025		2.98%	2,421,150.00	4.49%	14,375.00	(59,522.50)	NR	2.09
57636QAN4	MasterCard Inc Callable Note 1x 02/03/2025	3,000,000.00	03/01/2022	3,025,950.00	95.00	2,849,853.00	0.40%	Aa3 / A+	2.26
	2.000% Due 03/03/2025		1.70%	3,025,950.00	4.35%	14,666.67	(176,097.00)	NR	2.16
87612EBL9	Target Corp Callable Note Cont 4/15/25	5,000,000.00	02/01/2022	5,077,959.20	95.11	4,755,315.00	0.67%	A2 / A	2.38
	2.250% Due 04/15/2025		1.75%	5,077,959.20	4.44%	14,375.00	(322,644.20)	Α	2.27
713448CT3	Pepsico Inc. Callable Note Cont 1/30/2025	2,500,000.00	10/31/2022	2,377,925.00	95.94	2,398,482.50	0.34%	A1 / A+	2.42
	2.750% Due 04/30/2025		4.85%	2,377,925.00	4.54%	5,920.14	20,557.50	NR	2.30



SDCRAA Consolidated - Account #10566 For the Month Ending November 30, 2022

CUSIP	Security Description	Par Value/Units	Purchase Date Book Yield	Book Value	Mkt Price Mkt YTM	Market Value Accrued Int.	% of Port. Gain/Loss	Moody/S&P Fitch	Maturity Duration
91159HHZ6	US Bancorp Callable Note Cont 4/11/2025	3,000,000.00	11/16/2021	3,019,200.00	92.84	2,785,065.00	0.39%	A2 / A+	2.45
	1.450% Due 05/12/2025		1.26%	3,019,200.00	4.57%	2,295.83	(234,135.00)	A+	2.36
037833BG4	Apple Inc Note	4,000,000.00	02/07/2022	4,175,880.00	97.16	3,886,492.00	0.55%	Aaa / AA+	2.45
	3.200% Due 05/13/2025		1.80%	4,175,880.00	4.43%	6,400.00	(289,388.00)	NR	2.32
78015K7H1	Royal Bank of Canada Note	5,000,000.00	Various	5,016,340.00	91.60	4,580,020.00	0.65%	A1/A	2.53
	1.150% Due 06/10/2025		1.06%	5,016,340.00	4.71%	27,312.50	(436,320.00)	AA-	2.43
26442UAA2	Duke Energy Progress LLC Callable Note Cont 5/15/25	2,000,000.00	04/21/2022	1,990,440.00	96.55	1,931,070.00	0.27%	Aa3 / A	2.71
	3.250% Due 08/15/2025		3.40%	1,990,440.00	4.62%	19,138.89	(59,370.00)	NR	2.53
89114QCK2	Toronto Dominion Bank Note	5,000,000.00	Various	4,933,570.00	89.32	4,466,145.00	0.63%	A1/A	2.78
	0.750% Due 09/11/2025		1.10%	4,933,570.00	4.90%	8,333.34	(467,425.00)	AA-	2.68
808513BY0	Charles Schwab Corp Callable Note Cont 2/3/2027	2,000,000.00	03/30/2022	1,944,440.00	91.74	1,834,792.00	0.26%	A2 / A	4.26
	2.450% Due 03/03/2027		3.06%	1,944,440.00	4.61%	11,977.78	(109,648.00)	Α	3.94
084664CZ2	Berkshire Hathaway Callable Note Cont 2/15/2027	2,000,000.00	04/21/2022	1,911,920.00	93.08	1,861,588.00	0.26%	Aa2 / AA	4.29
	2.300% Due 03/15/2027		3.28%	1,911,920.00	4.07%	9,711.11	(50,332.00)	A+	4.00
09247XAN1	Blackrock Inc Note	2,000,000.00	05/16/2022	1,972,980.00	95.94	1,918,718.00	0.27%	Aa3 / AA-	4.29
	3.200% Due 03/15/2027		3.51%	1,972,980.00	4.24%	13,511.11	(54,262.00)	NR	3.93
023135CF1	Amazon.com Inc Callable Note Cont 3/13/2027	1,000,000.00	06/10/2022	987,080.00	95.87	958,738.00	0.14%	A1/AA	4.37
	3.300% Due 04/13/2027		3.59%	987,080.00	4.35%	4,400.00	(28,342.00)	AA-	3.99
665859AW4	Northern Trust Company Callable Note Cont	4,000,000.00	08/29/2022	4,004,040.00	97.92	3,916,912.00	0.55%	A2 / A+	4.44
	4/10/2027 4.000% Due 05/10/2027		3.98%	4,004,040.00	4.52%	9,333.33	(87,128.00)	A+	4.01
931142EX7	Wal-Mart Stores Callable Note Cont 09/09/2027	4,500,000.00	09/08/2022	4,505,805.00	99.37	4,471,645.50	0.63%	Aa2 / AA	4.78
	3.950% Due 09/09/2027		3.92%	4,505,805.00	4.10%	40,487.50	(34,159.50)	AA	4.27
				94,037,804.20		90,139,571.50	12.73%	A1 / A+	2.11
TOTAL Corpor	rate	94,000,000.00	2.32%	94,037,804.20	4.59%	509,515.97	(3,898,232.70)	A+	1.98



SDCRAA Consolidated - Account #10566

CUSIP	Security Description	Par Value/Units	Purchase Date Book Yield	Book Value	Mkt Price Mkt YTM	Market Value Accrued Int.	% of Port. Gain/Loss	Moody/S&P Fitch	Maturity Duration
LAIF									
90LAIF\$00	Local Agency Investment Fund State Pool	63,741,479.02	Various	63,741,479.02	1.00	63,741,479.02	8.98%	NR / NR	0.00
			2.06%	63,741,479.02	2.06%	200,480.76	0.00	NR	0.00
				63,741,479.02		63,741,479.02	8.98%	NR / NR	0.00
TOTAL LAIF		63,741,479.02	2.06%	63,741,479.02	2.06%	200,480.76	0.00	NR	0.00
Local Gov Inv	vestment Pool								
90SDCP\$00	County of San Diego Pooled Investment Pool	59,031,663.75	Various	59,031,663.75	1.00	59,031,663.75	8.29%	NR / NR	0.00
			2.22%	59,031,663.75	2.22%	0.00	0.00	AAA	0.00
09CATR\$04	CalTrust Short Term Fund	1,646,555.96	Various	16,437,843.32	9.97	16,416,162.87	2.30%	NR / AA	0.00
			3.93%	16,437,843.32	3.93%	0.00	(21,680.45)	NR	0.00
09CATR\$05	CalTrust Medium Term Fund	1,645,911.79	Various	16,801,923.20	9.70	15,965,344.40	2.24%	NR / A+	0.00
			4.23%	16,801,923.20	4.23%	0.00	(836,578.80)	NR	0.00
				92,271,430.27		91,413,171.02	12.83%	NR / AA-	0.00
TOTAL Local	Gov Investment Pool	62,324,131.50	2.89%	92,271,430.27	2.88%	0.00	(858,259.25)	AAA	0.00
Money Mark	et Fund								
262006307	Dreyfus Gov't Cash Management Money Market Fund	9,303,275.80	Various	9,303,275.80	1.00	9,303,275.80	1.31%	Aaa / AAA	0.00
			3.35%	9,303,275.80	3.35%	0.00	0.00	NR	0.00
				9,303,275.80		9,303,275.80	1.31%	Aaa / AAA	0.00
TOTAL Mone	y Market Fund	9,303,275.80	3.35%	9,303,275.80	3.35%	0.00	0.00	NR	0.00



SDCRAA Consolidated - Account #10566

CUSIP	Security Description	Par Value/Units	Purchase Date Book Yield	Book Value	Mkt Price Mkt YTM	Market Value Accrued Int.	% of Port. Gain/Loss	Moody/S&P Fitch	Maturity Duration
Municipal Bo	nds								
649791PP9	New York St Taxable-GO	5,000,000.00	10/29/2019	5,000,000.00	97.06	4,852,850.00	0.69%	Aa1/AA+	1.21
	2.010% Due 02/15/2024		2.01%	5,000,000.00	4.54%	29,591.67	(147,150.00)	AA+	1.17
				5,000,000.00		4,852,850.00	0.69%	Aa1/AA+	1.21
TOTAL Munic	cipal Bonds	5,000,000.00	2.01%	5,000,000.00	4.54%	29,591.67	(147,150.00)	AA+	1.17
Supranationa	le								
4581X0DZ8	Inter-American Dev Bank Note	5,500,000.00	Various	5,482,110.00	93.12	5,121,765.00	0.72%	Aaa / AAA	1.82
	0.500% Due 09/23/2024		0.61%	5,482,110.00	4.49%	5,194.45	(360,345.00)	NR	1.77
				5,482,110.00		5,121,765.00	0.72%	Aaa / AAA	1.82
TOTAL Supra	national	5,500,000.00	0.61%	5,482,110.00	4.49%	5,194.45	(360,345.00)	NR	1.77
US Treasury									
912828P79	US Treasury Note	6,400,000.00	03/01/2022	6,433,500.00	99.28	6,354,099.20	0.90%	Aaa / AA+	0.25
	1.500% Due 02/28/2023		0.97%	6,433,500.00	4.40%	24,397.79	(79,400.80)	AAA	0.25
9128284D9	US Treasury Note	8,800,000.00	06/29/2022	8,781,781.25	99.33	8,740,855.20	1.23%	Aaa / AA+	0.33
	2.500% Due 03/31/2023		2.78%	8,781,781.25	4.53%	37,472.53	(40,926.05)	AAA	0.33
912828R69	US Treasury Note	8,000,000.00	12/23/2019	7,978,750.00	98.56	7,884,688.00	1.11%	Aaa / AA+	0.50
	1.625% Due 05/31/2023		1.70%	7,978,750.00	4.57%	357.14	(94,062.00)	AAA	0.49
912828T91	US Treasury Note	8,000,000.00	04/21/2022	7,899,062.50	97.23	7,778,752.00	1.09%	Aaa / AA+	0.92
	1.625% Due 10/31/2023		2.47%	7,899,062.50	4.74%	11,132.60	(120,310.50)	AAA	0.89



SDCRAA Consolidated - Account #10566

CUSIP	Security Description	Par Value/Units	Purchase Date Book Yield	Book Value	Mkt Price Mkt YTM	Market Value Accrued Int.	% of Port. Gain/Loss	Moody/S&P Fitch	Maturity Duration
912828U57	US Treasury Note	5,250,000.00	06/10/2022	5,200,576.17	97.43	5,115,264.00	0.72%	Aaa / AA+	1.00
	2.125% Due 11/30/2023		2.79%	5,200,576.17	4.78%	306.49	(85,312.17)	AAA	0.97
912828V80	US Treasury Note	5,650,000.00	Various	5,675,003.91	97.31	5,497,935.90	0.78%	Aaa / AA+	1.17
	2.250% Due 01/31/2024		2.14%	5,675,003.91	4.64%	42,490.15	(177,068.01)	AAA	1.13
91282CBV2	US Treasury Note	8,900,000.00	01/25/2022	8,767,195.31	94.39	8,400,416.30	1.18%	Aaa / AA+	1.38
	0.375% Due 04/15/2024		1.06%	8,767,195.31	4.64%	4,309.41	(366,779.01)	AAA	1.34
9128282N9	US Treasury Note	10,000,000.00	11/17/2022	9,598,437.50	96.15	9,614,840.00	1.36%	Aaa / AA+	1.67
	2.125% Due 07/31/2024		4.60%	9,598,437.50	4.55%	71,025.82	16,402.50	AAA	1.60
9128282U3	US Treasury Note	3,000,000.00	04/21/2022	2,936,718.75	95.60	2,868,048.00	0.40%	Aaa / AA+	1.75
	1.875% Due 08/31/2024		2.81%	2,936,718.75	4.52%	14,295.58	(68,670.75)	AAA	1.68
912828YM6	US Treasury Note	11,700,000.00	06/01/2022	11,360,882.81	94.74	11,084,837.40	1.56%	Aaa / AA+	1.92
	1.500% Due 10/31/2024		2.75%	11,360,882.81	4.39%	15,029.01	(276,045.41)	AAA	1.85
912828YV6	US Treasury Note	8,000,000.00	10/14/2021	8,211,562.50	94.55	7,564,376.00	1.06%	Aaa / AA+	2.00
	1.500% Due 11/30/2024		0.64%	8,211,562.50	4.37%	329.67	(647,186.50)	AAA	1.93
91282CDN8	US Treasury Note	8,000,000.00	01/11/2022	7,948,750.00	93.54	7,483,440.00	1.06%	Aaa / AA+	2.04
	1.000% Due 12/15/2024		1.22%	7,948,750.00	4.34%	36,939.89	(465,310.00)	AAA	1.97
912828Z52	US Treasury Note	6,000,000.00	09/29/2021	6,150,000.00	94.04	5,642,346.00	0.80%	Aaa / AA+	2.17
	1.375% Due 01/31/2025		0.62%	6,150,000.00	4.28%	27,574.73	(507,654.00)	AAA	2.09
912828ZC7	US Treasury Note	6,000,000.00	02/01/2022	5,951,953.13	93.32	5,599,218.00	0.79%	Aaa / AA+	2.25
	1.125% Due 02/28/2025		1.39%	5,951,953.13	4.27%	17,154.70	(352,735.13)	AAA	2.17
912828ZF0	US Treasury Note	6,000,000.00	09/09/2021	5,989,687.50	91.88	5,512,734.00	0.77%	Aaa / AA+	2.33
	0.500% Due 03/31/2025		0.55%	5,989,687.50	4.19%	5,109.89	(476,953.50)	AAA	2.27
912828ZT0	US Treasury Note	6,000,000.00	09/09/2021	5,925,234.38	90.73	5,444,064.00	0.76%	Aaa / AA+	2.50
	0.250% Due 05/31/2025		0.59%	5,925,234.38	4.19%	41.21	(481,170.38)	AAA	2.44



SDCRAA Consolidated - Account #10566

CUSIP	Security Description	Par Value/Units	Purchase Date Book Yield	Book Value	Mkt Price Mkt YTM	Market Value Accrued Int.	% of Port. Gain/Loss	Moody/S&P Fitch	Maturity Duration
91282CEY3	US Treasury Note	10,000,000.00	11/17/2022	9,681,250.00	97.11	9,710,940.00	1.38%	Aaa / AA+	2.62
	3.000% Due 07/15/2025		4.28%	9,681,250.00	4.17%	113,315.22	29,690.00	AAA	2.46
91282CAB7	US Treasury Note	5,000,000.00	10/12/2021	4,891,601.56	90.30	4,515,235.00	0.63%	Aaa / AA+	2.67
	0.250% Due 07/31/2025		0.83%	4,891,601.56	4.12%	4,177.99	(376,366.56)	AAA	2.60
91282CFE6	US Treasury Note	5,000,000.00	10/12/2022	4,841,210.94	97.41	4,870,510.00	0.69%	Aaa / AA+	2.71
	3.125% Due 08/15/2025		4.32%	4,841,210.94	4.14%	45,855.98	29,299.06	AAA	2.54
91282CAJ0	US Treasury Note	9,000,000.00	10/14/2021	8,795,390.63	89.98	8,098,596.00	1.14%	Aaa / AA+	2.75
	0.250% Due 08/31/2025		0.85%	8,795,390.63	4.14%	5,718.23	(696,794.63)	AAA	2.68
9128285C0	US Treasury Note	3,000,000.00	05/02/2022	3,003,398.44	97.07	2,911,992.00	0.41%	Aaa / AA+	2.84
	3.000% Due 09/30/2025		2.96%	3,003,398.44	4.11%	15,329.67	(91,406.44)	AAA	2.67
91282CAT8	US Treasury Note	7,000,000.00	07/28/2021	6,891,718.75	89.63	6,273,750.00	0.88%	Aaa / AA+	2.92
	0.250% Due 10/31/2025		0.62%	6,891,718.75	4.06%	1,498.62	(617,968.75)	AAA	2.85
912828M56	US Treasury Note	8,500,000.00	10/05/2022	8,026,523.44	94.91	8,067,698.50	1.13%	Aaa / AA+	2.96
	2.250% Due 11/15/2025		4.18%	8,026,523.44	4.09%	8,453.04	41,175.06	AAA	2.82
91282CBC4	US Treasury Note	7,000,000.00	07/28/2021	6,917,148.44	89.53	6,266,911.00	0.88%	Aaa / AA+	3.09
	0.375% Due 12/31/2025		0.65%	6,917,148.44	4.02%	10,985.05	(650,237.44)	AAA	3.00
91282CBH3	US Treasury Note	7,000,000.00	07/28/2021	6,910,312.50	89.17	6,241,760.00	0.88%	Aaa / AA+	3.17
	0.375% Due 01/31/2026		0.66%	6,910,312.50	4.05%	8,773.78	(668,552.50)	AAA	3.08
91282CBQ3	US Treasury Note	9,000,000.00	10/14/2021	8,820,703.13	89.29	8,035,668.00	1.13%	Aaa / AA+	3.25
	0.500% Due 02/28/2026		0.97%	8,820,703.13	4.05%	11,436.46	(785,035.13)	AAA	3.16
91282CBT7	US Treasury Note	7,500,000.00	08/13/2021	7,489,453.13	89.93	6,744,435.00	0.95%	Aaa / AA+	3.33
	0.750% Due 03/31/2026		0.78%	7,489,453.13	4.01%	9,581.04	(745,018.13)	AAA	3.23
91282CCF6	US Treasury Note	7,500,000.00	08/13/2021	7,482,128.91	89.39	6,704,295.00	0.94%	Aaa / AA+	3.50
	0.750% Due 05/31/2026		0.80%	7,482,128.91	4.03%	154.53	(777,833.91)	AAA	3.39



SDCRAA Consolidated - Account #10566

CUSIP	Security Description	Par Value/Units	Purchase Date Book Yield	Book Value	Mkt Price Mkt YTM	Market Value Accrued Int.	% of Port. Gain/Loss	Moody/S&P Fitch	Maturity Duration
9128287B0	US Treasury Note	5,000,000.00	10/27/2022	4,604,882.81	93.02	4,650,975.00	0.66%	Aaa / AA+	3.58
	1.875% Due 06/30/2026		4.22%	4,604,882.81	3.98%	39,232.34	46,092.19	AAA	3.38
91282CCP4	US Treasury Note	6,000,000.00	09/09/2021	5,952,890.63	88.59	5,315,388.00	0.75%	Aaa / AA+	3.67
	0.625% Due 07/31/2026		0.79%	5,952,890.63	4.00%	12,533.97	(637,502.63)	AAA	3.55
91282CCW9	US Treasury Note	7,000,000.00	09/28/2021	6,913,046.88	88.81	6,216,875.00	0.87%	Aaa / AA+	3.75
	0.750% Due 08/31/2026		1.01%	6,913,046.88	3.99%	13,342.54	(696,171.88)	AAA	3.62
91282CCZ2	US Treasury Note	8,000,000.00	11/01/2021	7,874,062.50	89.08	7,126,560.00	1.00%	Aaa / AA+	3.84
	0.875% Due 09/30/2026		1.21%	7,874,062.50	3.97%	11,923.08	(747,502.50)	AAA	3.69
91282CDG3	US Treasury Note	8,000,000.00	11/30/2021	7,991,562.50	89.80	7,183,752.00	1.01%	Aaa / AA+	3.92
	1.125% Due 10/31/2026		1.15%	7,991,562.50	3.96%	7,707.18	(807,810.50)	AAA	3.76
91282CDK4	US Treasury Note	6,750,000.00	03/30/2022	6,390,087.89	90.13	6,083,964.00	0.85%	Aaa / AA+	4.00
	1.250% Due 11/30/2026		2.47%	6,390,087.89	3.94%	231.80	(306,123.89)	AAA	3.83
91282CDQ1	US Treasury Note	4,900,000.00	05/16/2022	4,562,933.59	89.95	4,407,701.90	0.62%	Aaa / AA+	4.09
	1.250% Due 12/31/2026		2.85%	4,562,933.59	3.94%	25,631.79	(155,231.69)	AAA	3.89
912828V98	US Treasury Note	5,500,000.00	09/29/2022	5,093,300.78	93.54	5,144,650.50	0.73%	Aaa / AA+	4.21
	2.250% Due 02/15/2027		4.11%	5,093,300.78	3.93%	36,317.93	51,349.72	AAA	3.93
91282CEN7	US Treasury Note	10,000,000.00	09/01/2022	9,702,734.38	95.41	9,540,620.00	1.34%	Aaa / AA+	4.42
	2.750% Due 04/30/2027		3.45%	9,702,734.38	3.89%	23,549.72	(162,114.38)	AAA	4.09
91282CEW7	US Treasury Note	5,000,000.00	10/12/2022	4,807,421.90	97.40	4,869,920.00	0.69%	Aaa / AA+	4.58
	3.250% Due 06/30/2027		4.16%	4,807,421.90	3.87%	68,002.72	62,498.10	AAA	4.15
91282CFB2	US Treasury Note	10,000,000.00	11/17/2022	9,476,562.50	95.28	9,528,120.00	1.35%	Aaa / AA+	4.67
	2.750% Due 07/31/2027		3.98%	9,476,562.50	3.86%	91,915.76	51,557.50	AAA	4.28
91282CFH9	US Treasury Note	6,000,000.00	09/27/2022	5,708,203.13	96.95	5,816,718.00	0.82%	Aaa / AA+	4.75
	3.125% Due 08/31/2027		4.23%	5,708,203.13	3.83%	47,651.93	108,514.87	AAA	4.33



SDCRAA Consolidated - Account #10566

CUSIP	Security Description	Par Value/Units	Purchase Date Book Yield	Book Value	Mkt Price Mkt YTM	Market Value Accrued Int.	% of Port. Gain/Loss	Moody/S&P Fitch	Maturity Duration
				277,637,625.07		264,912,948.90	37.32%	Aaa / AA+	2.69
TOTAL US Tr	reasury	283,350,000.00	2.10%	277,637,625.07	4.20%	921,286.98	(12,724,676.17)	AAA	2.57
				731,011,737.40		709,576,400.53	100.00%	Aa1/AA+	1.59
TOTAL PORT	FOLIO	707,963,807.22	2.47%	731,095,903.65	3.91%	2,732,255.60	(21,519,503.12)	AAA	1.51
TOTAL MARI	KET VALUE PLUS ACCRUALS					712,308,656.13			



Transactions Ledger

SDCRAA Consolidated - Account #10566

November 1, 2022 through November 30, 2022

Transaction Type	Settlement Date	CUSIP	Quantity	Security Description	Price	Acq/Disp Yield	Amount	Interest Pur/Sold	Total Amount	Gain/Loss
ACQUISITION	S									
Purchase	11/03/2022	713448CT3	2,500,000.00	Pepsico Inc. Callable Note Cont 1/30/2025 2.75% Due: 04/30/2025	95.117	4.85%	2,377,925.00	572.92	2,378,497.92	0.00
Purchase	11/18/2022	313384LD9	11,500,000.00	FHLB Discount Note 4.59% Due: 09/01/2023	96.341	4.79%	11,079,186.25	0.00	11,079,186.25	0.00
Purchase	11/18/2022	313384ML0	10,000,000.00	FHLB Discount Note 4.6% Due: 10/02/2023	95.937	4.81%	9,593,666.67	0.00	9,593,666.67	0.00
Purchase	11/18/2022	3133ENZ94	10,000,000.00	FFCB Note 4.5% Due: 11/18/2024	99.716	4.65%	9,971,600.00	0.00	9,971,600.00	0.00
Purchase	11/18/2022	9128282N9	10,000,000.00	US Treasury Note 2.125% Due: 07/31/2024	95.984	4.60%	9,598,437.50	63,519.02	9,661,956.52	0.00
Purchase	11/18/2022	91282CEY3	10,000,000.00	US Treasury Note 3% Due: 07/15/2025	96.813	4.28%	9,681,250.00	102,717.39	9,783,967.39	0.00
Purchase	11/18/2022	91282CFB2	10,000,000.00	US Treasury Note 2.75% Due: 07/31/2027	94.766	3.98%	9,476,562.50	82,201.09	9,558,763.59	0.00
	Subtotal		64,000,000.00	-			61,778,627.92	249,010.42	62,027,638.34	0.00
TOTAL ACQUI	SITIONS		64,000,000.00				61,778,627.92	249,010.42	62,027,638.34	0.00



Transactions Ledger

SDCRAA Consolidated - Account #10566

November 1, 2022 through November 30, 2022

Transaction Type	Settlement Date	CUSIP	Quantity	Security Description	Price	Acq/Disp Yield	Amount	Interest Pur/Sold	Total Amount	Gain/Loss
DISPOSITIONS	S									
Maturity	11/03/2022	00440EAU1	2,000,000.00	Chubb INA Holdings Inc Callable Note Cont 9/3/2022 2.875% Due: 11/03/2022	100.000		2,000,000.00	0.00	2,000,000.00	44,820.00
Maturity	11/30/2022	912828M80	8,000,000.00	US Treasury Note 2% Due: 11/30/2022	100.000		8,000,000.00	0.00	8,000,000.00	(79,062.50)
	Subtotal		10,000,000.00				10,000,000.00	0.00	10,000,000.00	(34,242.50)
TOTAL DISPOS	SITIONS		10,000,000.00				10,000,000.00	0.00	10,000,000.00	(34,242.50)



Transactions Ledger for Bonds

SDCRAA Consolidated Bond Reserves - Account #10592

October 1, 2022 through October 31, 2022

Transaction Type	Settlement Date	CUSIP	Quantity	Security Description	Price	Acq/Disp Yield	Amount	Interest Pur/Sold	Total Amount	Gain/Loss
ACQUISITIONS										
Security Contribution	11/23/2022	31846V807	10,000,000.00	First American Government Obligation Funds			10,000,000.00	0.00	10,000,000.00	0.00
Security Contribution	11/23/2022	31846V807	20,000,000.00	First American Government Obligation Funds			20,000,000.00	0.00	20,000,000.00	0.00
Security Contribution	11/30/2022	31846V807	9,047,000.00	First American Government Obligation Funds			9,047,000.00	0.00	9,047,000.00	0.00
Security Contribution	11/30/2022	31846V807	38,438,000.00	First American Government Obligation Funds			38,438,000.00	0.00	38,438,000.00	0.00
	Subtotal		77,485,000.00				77,485,000.00	0.00	77,485,000.00	0.00
TOTAL ACQUIS	ITIONS		77,485,000.00				77,485,000.00	0.00	77,485,000.00	0.00



Transactions Ledger for Bonds

SDCRAA Consolidated Bond Reserves - Account #10592

November 1, 2022 through November 30, 2022

Transaction Type	Settlement Date	CUSIP	Quantity	Security Description	Price	Acq/Disp Yield	Amount	Interest Pur/Sold	Total Amount	Gain/Loss
DISPOSITIONS										
Maturity	11/30/2022		9,047,000.00	US Treasury Note			9,047,000.00	0.00	9,047,000.00	17,830.37
Maturity	11/30/2022		38,438,000.00	US Treasury Note			38,438,000.00	0.00	38,438,000.00	75,755.92
	Subtotal		47,485,000.00	•		_	47,485,000.00	0.00	47,485,000.00	95,586.29
Security Withdrawal	11/16/2022	31846V807	65,542,116.00	First American Government Obligation Funds			65,542,116.00	0.00	65,542,116.00	0.00
Security Withdrawal	11/23/2022	90SDCP\$00	10,000,000.00	County of San Diego Pooled Investment Pool			10,000,000.00	0.00	10,000,000.00	0.00
Security Withdrawal	11/23/2022	90SDCP\$00	20,000,000.00	County of San Diego Pooled Investment Pool			20,000,000.00	0.00	20,000,000.00	0.00
Security Withdrawal	11/29/2022	31846V807	18,882,731.00	First American Government Obligation Funds			18,882,731.00	0.00	18,882,731.00	0.00
	Subtotal		114,424,847.00				114,424,847.00	0.00	114,424,847.00	0.00
TOTAL DISPOS	ITIONS		161,909,847.00				161,909,847.00	0.00	161,909,847.00	95,586.29



Important Disclosures

2022 Chandler Asset Management, Inc, An Independent Registered Investment Adviser.

Information contained herein is confidential. Prices are provided by IDC, an independent pricing source. In the event IDC does not provide a price or if the price provided is not reflective of fair market value, Chandler will obtain pricing from an alternative approved third party pricing source in accordance with our written valuation policy and procedures. Our valuation procedures are also disclosed in Item 5 of our Form ADV Part 2A.

Performance results are presented gross-of-advisory fees and represent the client's Total Return. The deduction of advisory fees lowers performance results. These results include the reinvestment of dividends and other earnings. Past performance may not be indicative of future results. Therefore, clients should not assume that future performance of any specific investment or investment strategy will be profitable or equal to past performance levels. All investment strategies have the potential for profit or loss. Economic factors, market conditions or changes in investment strategies, contributions or withdrawals may materially alter the performance and results of your portfolio.

Index returns assume reinvestment of all distributions. Historical performance results for investment indexes generally do not reflect the deduction of transaction and/or custodial charges or the deduction of an investment management fee, the incurrence of which would have the effect of decreasing historical performance results. It is not possible to invest directly in an index.

Source ice Data Indices, LLC ("ICE"), used with permission. ICE permits use of the ICE indices and related data on an "as is" basis; ICE, its affiliates and their respective third party suppliers disclaim any and all warranties and representations, express and/or implied, including any warranties of merchantability or fitness for a particular purpose or use, including the indices, index data and any data included in, related to, or derived therefrom. Neither ICE data, its affiliates or their respective third party providers guarantee the quality, adequacy, accuracy, timeliness or completeness of the indices or the index data or any component thereof, and the indices and index data and all components thereof are provided on an "as is" basis and licensee's use it at licensee's own risk. ICE data, its affiliates and their respective third party do not sponsor, endorse, or recommend chandler asset management, or any of its products or services.

This report is provided for informational purposes only and should not be construed as a specific investment or legal advice. The information contained herein was obtained from sources believed to be reliable as of the date of publication, but may become outdated or superseded at any time without notice. Any opinions or views expressed are based on current market conditions and are subject to change. This report may contain forecasts and forward-looking statements which are inherently limited and should not be relied upon as indicator of future results. Past performance is not indicative of future results. This report is not intended to constitute an offer, solicitation, recommendation or advice regarding any securities or investment strategy and should not be regarded by recipients as a substitute for the exercise of their own judgment.

Fixed income investments are subject to interest, credit and market risk. Interest rate risk: the value of fixed income investments will decline as interest rates rise. Credit risk: the possibility that the borrower may not be able to repay interest and principal. Low rated bonds generally have to pay higher interest rates to attract investors willing to take on greater risk. Market risk: the bond market in general could decline due to economic conditions, especially during periods of rising interest rates.

Ratings information have been provided by Moody's, S&P and Fitch through data feeds we believe to be reliable as of the date of this statement, however we cannot guarantee its accuracy.

Security level ratings for U.S. Agency issued mortgage-backed securities ("MBS") reflect the issuer rating because the securities themselves are not rated. The issuing U.S. Agency guarantees the full and timely payment of both principal and interest and carries a AA+/Aaa/AAA by S&P, Moody's and Fitch respectively.



Benchmark Disclosures

ICE BofA 0-5 Yr US Treasury Index

The ICE BofA 0-5 Year US Treasury Index tracks the performance of US Dollar denominated Sovereign debt publicly issued by the US government in its domestic market with maturities less than five years. Qualifying securities must have at least 18 months to maturity at point of issuance, at least one month and less than five years remaining term to final maturity, a fixed coupon schedule and a minimum amount outstanding of \$1 billion.





Revolving Credit Facility Balances

 Initial Draw made on August 12, 2021, Balances and Rate shown at November 2022 month end. Balances have been utilized to fund preliminary spending on the New T1 project

SERIES	Month End Balance	RATE	MONTHLY INTEREST And FEES	FY 2023 INTEREST and FEES	
AMT	40,100,000	2.35%	78,529	389,920	
Non-AMT	40,000,000	2.35%	78,333	389,920	
UNUTILIZED BALANCE	119,900,000	0.00%		-	
TOTAL	\$ 200,000,000		\$ 156,863	\$ 779,840	





Item No. 5

Executive Committee Staff Report

Meeting Date: December 22, 2022

Subject:

Pre-Approval of Travel Requests and Approval of Business and Travel Expense Reimbursement Requests for Board Members, the President/CEO, the Chief Auditor and General Counsel

Recommendation:

Pre-approve Travel Requests and approve Business and Travel Expense Reimbursement Requests.

Background/Justification:

Authority Policy 3.30 (3)(b) and (4) require that travel and business expense reimbursements of Board Members, the President/CEO, the Chief Auditor and the General Counsel be approved or pre-approved by the Executive Committee and presented to the Board for its information at its next regularly scheduled meeting.

On August 22, 2022, the Executive Committee pre-approved set dollar amounts for routine, in-town business expenses to be used during Fiscal Year 2023 for the President/CEO, General Counsel and Chief Auditor as authorized in Policy 3.30(3)(b)(i)(C).

The attached reports are being presented to comply with the requirements of Policy 3.30.

Fiscal Impact:

Funds for Business and Travel expenses are included in the FY 2023 Operating Budget.

Executive Committee Staff ReportMeeting Date: December 22, 2022

Page 2 of 2

Authority	Strategies	/Focus Areas:
-----------	-------------------	---------------

This item supports one or more of the following (select at least one under each area):
Strategies
Community Customer Employee Financial Operations Strategy Strategy Strategy Strategy
Focus Areas
Advance the Airport Transform the Development Plan Customer Journey Ongoing Business
Environmental Review:
A. CEQA: This Board action is not a project that would have a significant effect on the environment as defined by the California Environmental Quality Act ("CEQA"), as amended. 14 Cal. Code Regs. §15378. This Board action is not a "project" subject to CEQA. Cal. Pub. Res. Code §21065.
B. California Coastal Act Review: This Board action is not a "development" as defined by the California Coastal Act. Cal. Pub. Res. Code §30106.
C. NEPA: This Board action is not a project that involves additional approvals or actions by the Federal Aviation Administration ("FAA") and, therefore, no formal review under the National Environmental Policy Act ("NEPA") is required.
Application of Inclusionary Policies:
Not applicable.
Prepared by:
Tony R. Russell Director, Board Services/Authority Clerk

OUT OF TOWN TRAVEL REQUESTS

Kim Becker

SAN DIEGO COUNTY REGIONAL AIRPORT AUTHORITY OUT-OF-TOWN TRAVEL REQUEST

GENERAL INSTRUCTIONS:

- A. All out-of-town travel requests must conform to applicable provisions of Policy 3.30.
- B. Once traveler completes form, submit to the traveler's Administrator for approval (for Board Members, President/CEO, General Counsel and Chief Auditor, Administrator is Board Executive Committee).

TRAVELER INFORM	ATION:					
Traveler Name:	Kimberly J. Becker	•	D	epartment:	Executive, B	3U6
Position:	☐ Board Member		☐ General	Counsel	☐ Chief Audit	tor
	☐ All Other Authority	Employees				
DATE OF REQUEST	11/21/2022	DATE OF DEPARTUR	RE/RETURN:	02/07/202	23 / 02/10/2	2023
DESTINATION / BUS	INESS PURPOSE:					
Destination: Sar	nta Monica, CA	Business Meeting	Purpose: ACI	CEO Forum	ı & Winter Boar	rd
PROJECTED OUT-O	F-TOWN TRAVEL EX	PENSES:				
A. Transporta	ation Costs:					
 Airfare 	check box for busine	ss class or equivalent (interna	tional only)	\$	***	
Rental				\$	400.00	
	Transportation (Taxi, (Gas, Parking/Tolls, Mi			\$	100.00 160.00	
B. Lodging	Gas, Parking/Tolls, IVII	leage)		\$	1,200.00	
	Incidental Expenses	(Per Diem)		\$	296.00	
	and Conference Fees			\$	1,095.00	
E. Entertainn		/CL EVDENOCO		\$	2.054.00	
1017	AL PROJECTED TRAV	EL EXPENSES		Þ	2,851.00	
CERTIFICATION	BY TRAVELER					
	w, I certify the followin	a.				
		n travel expenses confo	rm to Policy 3.3	0. are reaso	onable and dire	ectly
	ority business; and		,			,
2. I have attended	d training regarding my	responsibilities pursuar	nt to Policy 3.30	within the p	ast two years.	
T 1 0: 1	1/2 7	(1) Dr			2010-	
Travelers Signature:	7200	83/	Di	ate:	2422	
CERTIFICATION	BY ADMINISTRA	TOR (If Administrator i	is Executive Co	mmittee. Cle	erk certifies bel	low.)
	w, I certify the followin					,
		el request and made inqu	uiries to determi	ne that the	out-of-town trav	vel
		elated to and necessary				
business and r	easonable in comparis	on to the anticipated ber	nefits to the Aut	hority; and		
I have attended	d training regarding my	responsibilities pursuar	nt to Policy 3.30	within the p	ast two years.	
Administrator's Signa	ature:			Date:		
AUTHORITY CLE		ON ON BEHALF OF		E COMMI	TTEE	
Ι,			, certify that th	is documen	t was approved	b
	(Name of Clerk)					
by the Evecutive Cor	mmittee at its		mac	etina		

(Meeting Date)



Tuesday, February 7, 2023

12:00 PM - 1:00 PM Executive Committee Lunch with Conference Look-Ahead Invite Only

1:30 PM - 3:00 PM Past ACI-NA Chairs and Executive Committee Meeting Invite Only

Exec-to-Exec Meeting ACI-NA and WBP/Associates Board Executive Committee Members Only 3:30 PM - 4:30 PM

6:00 PM Executive Committee and Past ACI-NA Chairs Dinner Invite Only

Wednesday, February 8, 2023

9:00 AM - 12:00 PM Strategic Dialogue Sessions with Dr. Laila Rach /

ACI-NA Board of Directors Meeting 1:00 PM - 2:00 PM


Governance Review Committee Meeting with Board of Directors 2:00 PM - 3:30 PM

3:45 PM - 5:15 PM Governance Review Committee Meeting Invite Only V

2:00 PM - 5:45 PM Networking Time

Welcome Reception with Open Bar 5:45 PM - 7:00 PM .

7:00 PM ACI-NA Political Action Committee (PAC) Dinner Separate Registration Required Contact Amanda LaJoie at alajoie@airportscouncil.org for additional information.





Thursday, February 9, 2023

U.S. Small Airports Committee Meeting 8:00 AM - 10:30 AM

8:30 AM - 10:30 AM **Canadian Small Airport Caucus Meeting** Canadian Airports Only

8:30 AM - 10:30 AM **Canadian Large Airport Caucus Meeting** Canadian Airports Only

8:30 AM - 10:30 AM U.S. Medium Hub Committee Meeting Airports Only

U.S. Large Hub Committee Meeting Airports Only 8:30 AM - 10:30 AM

WBP/Associates Board of Directors Meeting 9:00 AM - 11:00 AM

Airports Only Session 10: 45 AM - 11:45 AM

Canadian Policy Council and Membership Meeting 12:00 PM - 1:30 PM

U.S. Policy Council Meeting 12:00 PM - 1:30 PM

1:45 PM - 2:30 PM Joint Canadian and U.S. Policy Council Meeting

Networking Time

6:00 PM - 7:00 PM **Networking Reception**


Sponsored by SSP America

Friday, February 10, 2023

2:30 PM - 6:00 PM

Airport Tour 8:00 AM

Executive Committee Meeting 8:30 AM - 11:30 AM



Casey Diane

From:

Gil Cabrera < gil@cabrerafirm.com>

Sent:

Tuesday, November 22, 2022 7:18 AM

To:

Casey Diane

Subject:

Re: Kim Becker - Travel Approval Request

Approved.

Gil Cabrera, Esq.
The Cabrera Firm, APC
600 West Broadway, Suite 700
San Diego, CA 92101
v. 619.500.4880
f. 619.785.3380
e. gil@cabrerafirm.com
www.cabrerafirm.com

Sent from my iPad

CONFIDENTIAL

This e-mail was sent by a law firm and may contain information that is privileged or confidential. If you are not the intended recipient, please delete the e-mail and any attachments without reading, printing, copying or forwarding it, and please notify us.

On Nov 21, 2022, at 2:07 PM, Casey Diane <dcasey@san.org> wrote:

Hi Gil,

Because of the timing of this conference, the next Executive/Finance Committee Meeting (12/22), and the early-bird registration deadline, may I ask you to pre-approve Kim's attendance at this ACI CEO Forum in Santa Monica in February? If you approve, you can send me a note through email. I will still submit this for Board approval at the December Executive/Finance Committee Meeting.

Thanks and take care, Di

Diane Casey
Executive Assistant
Office 619.400.2445 | Cell 609.440.7479
dcasey@san.org

SAN DIEGO COUNTY REGIONAL AIRPORT AUTHORITY OUT-OF-TOWN TRAVEL REQUEST

GENERAL INSTRUCTIONS:

- A. All out-of-town travel requests must conform to applicable provisions of Policy 3.30.
- B. Once traveler completes form, submit to the traveler's Administrator for approval (for Board Members, President/CEO, General Counsel and Chief Auditor, Administrator is Board Executive Committee).

TRAVELER INFORM	ATION:				
Traveler Name:	Kimberly J. Becker		De	epartment:	Executive, BU6
Position:	☐ Board Member	□ President/CEO	☐ General (-	☐ Chief Auditor
	☐ All Other Authority I	Employees			
	_ / iii outoi / idutonej i	zmpio) ooo			
DATE OF REQUEST:	11/29/2022	DATE OF DEPARTUR	E/RETURN:	03/11/2023	/ 03/15/2023
DESTINATION / BUS	INESS PURPOSE:				
Destination: Tok	yo, Japan		Purpose: Visit IAL Air Service		ade Mission to
PROJECTED OUT-O	F-TOWN TRAVEL EXP	ENSES:		·	ting the state of
A. Transporta	ation Costs:				
	☐ check box for business	class or equivalent (internati	onal only)	\$	4,000.00
Rental		class of equivalent (internal	onar only)	\$	-1,000.00
N. Contraction of the Contractio	Transportation <i>(Taxi, TI</i>	NC Train Bus)			200.00
	Gas, Parking/Tolls, Mile			\$	200.00
B. Lodging	ous, r arking rolls, who	ugo)		\$	900.00
	Incidental Expenses (P	Per Diem)		\$ \$ \$ \$ \$	500.00
	nd Conference Fees	And the second s		\$	2,500.00
E. Entertainm	nent			\$	
TOTA	L PROJECTED TRAVE	L EXPENSES		\$	8,100.00
The above-liste related to Author	w, I certify the following: ed projected out-of-town ority business; and d training regarding my r	travel expenses confor	t to Policy 3.30		
Travoloro digitataro.					
By my signature below 1. I have reviewed and identified e business and re	by ADMINISTRATOW, I certify the following: this out-of-town travel expenses are directly related training regarding my relature:	request and made inqui ated to and necessary f n to the anticipated ben	iries to determine for the advance efits to the Auth	ne that the ou ment of the A nority; and	ut-of-town travel Authority's
	RK CERTIFICATIO	N ON BEHALF OF	EXECUTIVI		TEE
1			, certify that thi	s document v	was approved
	(Name of Clerk)		, Jointy trial till	o document	iras approvou
by the Evecutive Cor	1		mee	tina	

(Meeting Date)

Casey Diane

From:

Kim Soto < KSoto@sandiego.org>

Sent:

Monday, November 28, 2022 1:28 PM

To:

Casey Diane

Subject:

RE: [EXTERNAL] Lt. Governor's Trade Mission / Visit California's CEO Mission to Japan

PROGRAM UPDATE

Hoping the info below will work for you. This is what we have for now. we'll just have to work on flight info. Let me know if this will suffice for now.

Dear Industry Colleagues,

We are excited to confirm your attendance at Lt. Governor's Trade Mission / Visit California's CEO Mission to Japan March $12^{th} - 15^{th}$, 2023. We really appreciate you finding time in your busy schedules to participate with the Lt. Governor Kounalakis, GO-BIZ team and many other California business leaders in this program. Final delegation roster is attached.

We are working closely with the Governor's Office and GO-BIZ team on being integrated in overall business delegation while moving forward tourism-related agenda. Our preliminary tourism track itinerary will include roundtable discussion with Japan Association of Travel Agents (JATA) Outbound Travel Committee members, lunch with key airline executives, interviews with top consumer and trade media, educational panel including top Japanese industries, and a "Taste of California" VIP reception and dinner for the entire California business delegation and Japanese trade, media and business leaders.

Preliminary Schedule (for flight ticket booking purposes):

Saturday, March 11

Departure California for Tokyo, suggested airport Haneda Intl' Airport

Sunday, March 12

Afternoon:

Arrival in Tokyo, check-in into The Okura Tokyo hotel

Evening:

Welcome reception for the entire California business delegation

Monday, March 13 (organized by GO-BOZ)

Morning:

Official welcome by Lt. Governor Kounalakis and GO-BIZ Director Dee Dee Myers

Doing Business in Japan briefings

Afternoon:

Participation in Climate Summit Presentations/Meetings

Market briefing by U.S. Embassy

Evening:

Evening event at Ambassador Rahm Emanuel Residence

Tuesday, March 14 (organized by Visit California)

Morning:

Roundtable discussion with JATA Outbound Travel Committee

Afternoon:

Lunch with airline executives

Visit California press conference Tourism CEO 1-1 media interviews

Evening:

"Taste of California" VIP Reception and Dinner

(organized by Visit California in partnership with California Wine Institute and California Department of Food & Agriculture for the entire California business delegation and their key

Japanese clients)

Wednesday, March 15 (organized by Visit California)

Morning:

Breakfast and educational panel with Japanese influencers

Potential preview of consumer activation

Noon:

California CEO delegate lunch

Afternoon:

Departures to California

Hotel Information:

A delegate room block has been secured at The Okura Tokyo, a premier hotel in the heart of Tokyo.

Prestige Room Upper Floor (34th and 35th floors)

JPY41,800 per room per night (approx. \$288.27)

*These rates include service charge, taxes, and daily breakfast (western buffet in Orchid Restaurant, Japanese breakfast at Japanese restaurant, French at Nouvelle Epoque, or room service)

Please contact Marjorie Dewey with our Japan office to secure your room. Deadline to secure accommodations is December 15th, 2022.

Participation Payment:

The delegate fee is \$2,500. Visit California will be generating invoices for your participation fees in the next 2 weeks.

We will be sending regular updates as we develop the schedule further. In the meantime, do let us know if you have any questions.

Warm regards, Leona

Leona Reed

Associate Vice President, Global Marketing

VISIT CALIFORNIA

D: 916.319.5434 • C: 916.715.6657

555 Capitol Mall, Suite 1100 • Sacramento, CA 95814

industry.visitcalifornia.com

Amy Gonzalez

SAN DIEGO COUNTY REGIONAL AIRPORT AUTHORITY OUT-OF-TOWN TRAVEL REQUEST

GENERAL INSTRUCTIONS:

- A. All out-of-town travel requests must conform to applicable provisions of Policy 3.30.
- B. Once traveler completes form, submit to the traveler's Administrator for approval (for Board Members, President/CEO, General Counsel and Chief Auditor, Administrator is Board Executive Committee).

TRAVELER INFORMA	ATION:			•		
Traveler Name:	Amy Gonzalez		D	epartment:	15	
Position:	☐ Board Member	☐ President/CEO	⊠ General	Counsel	□ Chief Auditor	
	☐ All Other Authority	y Employees				
DATE OF REQUEST:	11/9/2022	DATE OF DEPARTUR	(E/RETURN:	1/18/2022	2 / 1/21/2022	
DESTINATION / BUS	INESS PURPOSE:		`			
Destination: Orlan	do, FL	Business	Purpose: ACI-	NA – Winte	r Steering Group	
PROJECTED OUT-OR	F-TOWN TRAVEL EX	PENSES:				
A. Transporta		and the second s	t t t -)	¢	500	
Airfare Rental		ess class or equivalent (internati	onai oniy)	\$		
	Transportation <i>(Taxi</i> ,			\$ 100		
 Auto (B. Lodging 	Gas, Parking/Tolls, M	ileage)		\$ \$	900	
C. Meals and	Incidental Expenses	(<u>Per Diem</u>)	\$ 100 \$ \$			
D. Seminar aE. Entertainm	nd Conference Fees					
	L PROJECTED TRAV	/EL EXPENSES	\$ 1,600			
related to Author	w, I certify the followin d projected out-of-tow ority business; and	g: /n travel expenses confor / responsibilities pursuan	•			
Travelers Signature:	Any L	•	Da	ate:	10/2022	
By my signature below 1. I have reviewed and identified e business and re	w, I certify the following this out-of-town trave xpenses are directly re easonable in comparis	TOR (If Administrator is g: el request and made inquelated to and necessary to the anticipated benoresponsibilities pursuant	iries to determin for the advance refits to the Autl	ne that the o ment of the hority; and	out-of-town travel Authority's	
Administrator's Signa	ture:			Date: _		
AUTHORITY CLE	RK CERTIFICATI	ON ON BEHALF OF	EXECUTIV	E COMMI	TTEE	
<u>l, </u>	(Name of Clark)		, certify that thi	is document	t was approved	
by the Executive Con			mee			

(Meeting Date)

BUSINESS EXPENSE REQUESTS

Johanna Schiavoni

SAN DIEGO COUNTY REGIONAL AIRPORT AUTHORITY 2022

MONTHLY MILEAGE and PARKING FEE REIMBURSEMENT REPORT

EMPLOYEE N	NAME		PERIOD COVERED						
Johanna S	chiavoni _		05/12/2022 - 09/15/2022						
DEPARTMEN	IT/DIVISION								
Board Serv	vices - 2								
Date	Miles driven	Destination and purpose of trip	Parking fees & other transportation co	sts paid	5\$\$				
5/12/22	8.60	Mileage to and from Board meeting	g/Budget Workshop						
5/23/22	8.60	Mileage to and from Finance Com	mittee						
6/2/22	8.60	Mileage to and from Board Meetin	lg						
6/9/22	4.80	Mileage to and from EDC annual	dinner at Petco Park						
7/7/22	8.60	Mileage to and from Board meeting	g						
8/22/22	8.60	Mileage to and from Finance Corn							
8/27/22	9.60	Mileage to and from Labor dinner							
8/29/22	8.60	Mileage to and from Finance Com	mittee						
9/1/22	8.60	Mileage to and from Board meetin	g						
9/15/22	4.80	Mileage to and from Circulate Awa	ards @ Natural History Museum						
SUBTOTAL	79.40			SUBTOTAL	-1-31				

Computation of Reimbursement

			79.40
REIMBURSEMENT RATE: (see below) *	Rate as of July 2022	Х	0.625
TOTAL MILEAGE REIMBURSEMENT			49.63
PARKING FEES/TOLL CHARGES (ATTACH RECEIPTS)			-
TOTAL REIMBURSEMENT REQUESTED		\$	49.63
I acknowledge that I have read, understand and agree to *Authority Policy 3.30 - Business Expense Reimbursement Policy and that any purchases/claims that are not allowed will be my responsibility. I further certify that this report of business expenses were incurred in connection with official Authority business and is true and correct. Business Expense Reimbursement Policy 3.30			
SIGNATURE OF EMPLOYEE	DEPT./DIV. HEAD APPR	201/41	

^{*}This form reflects corrected total miles driven and updated rated as of July 2022.

SAN DIEGO COUNTY REGIONAL AIRPORT AUTHORITY

2022

MONTHLY MILEAGE and PARKING FEE REIMBURSEMENT REPORT

EMPLOYEE NA	ME		PERIOD COVERED	,				
Johanna S	chiavoni		5/12/2022-9/15/2022					
DEPARTMENT	DIVISION							
Board				<u>/</u>				
Date	Miles driven	Destination and purpose of trip	Parking fees & other transportation costs paid	\$\$\$				
5/12/22	8.60	Mileage to and from Board meeting	/Budget Workshop					
5/23/22	8.60	Mileage to and from Finance Comm	nittee					
6/2/22	8.60	Mileage to and from Board meeting						
6/9/22	4.80	Mileage to and from EDC annual di	nner at Petco Park					
7/7/22	8.60	Mileage to and from Board meeting						
8/22/22	8.60	Mileage to and from Finance Comm	nittee					
8/27/22	9.60	Mileage to and fom Labor dinner @	SheratonMarina					
8/29/22	8.60	Mileage to and from Finance Comm	nittee					
9/1/22	8.60	Mileage to and from Board meeting	ng					
9/15/22	4.80	Mileage to and from Circulate Awar	ds @Natural History Museum					
			× ×					
			P'					
		Y						
SUBTOTAL	79.40		SUBTOTAL					

Computation of Reimbursement

			34.40
REIMBURSEMENT RATE: (see below) *	Rate as of January 2022 X		0.585
TOTAL MILEAGE REIMBURSEMENT			20.12
PARKING FEES/TOLL CHARGES (ATTACH RECEIPTS)			170
TOTAL REIMBURSEMENT REQUESTED		\$	20.12
		PER	
I acknowledge that I have read, understand and agree to *Authority Policy 3.30 - Business Expense Reimbursement Policy and that any purchases/claims that are not allowed will be my responsibility. I further certify that this report of business expenses were incurred in connection with official Authority business and is true and correct.	This report was previously approve		t the
Business Expense Reimbursement Policy 3.30 Sharka Selliaroni	October 24, 2022 Executive Fin Meeting with incorrect total miles calculation and outdated mileag	dri	iven

TRAVEL EXPENSE REIMBURSEMENT

Kim Becker

SAN DIEGO COUNTY REGIONAL AIRPORT AUTHORITY

TRAVEL EXPENSE REIMBURSEMENT REPORT - Board Members, President/CEO, General Counsel, Chief Auditor

(To be completed within 30 days from travel return date for domestic travel; 45 days for international travel)

Refer to Authority Policy 3.30 - Business and Travel Expense Reimbursement Policy, outlining appropriate reimbursable expenses. Attach all required supporting documentation. All receipts must be detailed (credit card receipts do not provide sufficient detail). Any special items should be explained in the space provided

	nd Travel Expense Reimbur	sement		Bus	inss and Trav	rei Keimburs		eiries	
Employee/Trip Information	Kind I B			_		. D	Date:		
Name:	Kimberly J. Becker 11/10/2022	·····		Dept: Return Date:	6 - Executiv	e Division		eport Due:	12/15/22
Departure Date: Destination:	Washington, DC		· '	teturn Date.	11/13/2022	-	, ,	eport Due.	12/13/22
Business Purpose:	U.S. Travel Fall Board Mtg	& GAC Directo	ors Meeting			,			
Expense items not included				Emplo	yee Paid Ex	penses			TOTAL
	Expenses	11/10/22	11/11/22	11/12/22	11/13/22	11/14/22	11/15/22	11/16/22	
		Thursday	Friday	Saturday	Sunday	Monday	Tuesday	Wednesday	
Air Fare, Railroad, Bus	490.60	348.60		_			(\$22.00)		326.60
Conference Fees				, ,					-
Rental Car									-
Gas									-
Parking & Tolls									
Mileage - Attach mileage for	m								-
Taxi / TNC / Shuttle Fare		32.26			14.65	13.93			60.84
Lodging		 		 	212.65				212.65
Telephone, Internet and Fax	-							<u> </u>	
Laundry Miscellaneous:				-					
		 							
Note - K. Becker added on personal ti Attached is the mock TT ticket for wha		1	L	L	L	L	Asia	L	
nave been for the SAN to DCA to SAN airfare. The difference is \$22.00 to be Becker.	roundtrip								\$ 600.09
Secret.	J 435.00								\$ 000.03
	GSA Per Diem for Domestic	_			State Per Die				
Per	Diem Rates the Same For DC &	11/10/22	11/11/22	11/12/22	11/13/22	11/14/22	11/15/22	11/16/22	
	Philadelphia	Thursday	Friday	Saturday	Sunday	Monday	Tuesday	Wednesday	
Breakfast	\$18.00	18.00			-	18.00	18.00		54.00
Lunch	\$20.00	20.00					20.00		40.00
Dinner	\$36.00	36.00							36.00
Incidentals	\$5.00	5.00				5.00	5.00	ļ	15.00
Total M&IE	\$79.00	1							
Total Meal and Incidental Ex	eption Above Per Diem Rate	\$ 79.00	\$ -	•	s -	\$ 23.00	\$ 43.00		445.00
		η <i>13.00</i>		ΙΨ -	ΙΨ -	φ 25.00	\$ 43.00		145.00
Explanation: Substantiation for	exception should be attached		Trip Grand	Total Advance (Atta	cn copy of Autho	onty cneck)			1,235.69
		1	Less Expen	ses Prepaid	by Authority				490.60
			Due Travel	er - if positive	amount, prepa	re check requ	est		
			Due Author		e, attach chec				\$ 745.09
D					end this report t				
By signing below, TRAVELER: Reimbursement Policy; (b) cert	. ,		•					Programme Control of the Control	ness: and
(c) understands that any purch									
reasonable inquiry, that expens under Authority Policy 3.30.	ses approved in this report w	ere reasonable	e, necessary	, directly rela	ted to the Au	thority's busin	ness, and tha	at they are rei	mbursable
Prepared By:	Diane Casey	1		Ext.:	2445			-	
Traveler's Signature:	Kny 3	620	2	Date:	Le	116/2	2	•	
ΔLITH	ORITY CLERK CERTIFICAT	ION ON BEH	ALF OF FXF	CUTIVE CO	MMITTEE (T	o be comple	ted by Clerk	c)	
1	hereby certify								
Clerk Signature:				Date:					

NTRAVELTRUST

Traveltrust 374 North Coast Highway 101 Encinitas, CA 92024 760-635-1700

For a single calendar entry click here Travel Itinerary

One way Anfore SAN to Philadelphia

Passenger Names

BECKER/KIMBERLY JANE - 06

Traveltrust Business Hours are Monday-Friday 5am -5pm Pacific

Agency Reference Number: HUUBUT

CHECK IN FOR FLIGHT 24 HOURS PRIOR TO DEPARTURE

Please review your itinerary and report any discrepancies to Traveltrust within 24hrs of receipt

Travel requirements are being updated constantly, please be sure to check with your airline or CDC.gov for the latest in travel requirements and restrictions.

American Airlines - Flight Number 1621

Departure: Thu, 11/10/2022 6:35 AM Departure City: San Diego, CA (SAN) Departing Terminal: TERMINAL 2

Status: Confirmed

Arrival: Thu, 11/10/2022 2:42 PM Arrival City: Philadelphia, PA (PHL)

Arrival Terminal:

Class of Service: V - ECONOMY

Equipment: 32Q Meal: Refreshment

Travel Time: 5 hour(s) 7 minute(s)

Add flight to Calendar Baggage Info Weather CHECK IN

Seat Assignments: BECKER/KIMBERLY JANE - 19D

AISLE SEAT CONFIRMED FREQUENT FLYER NUMBER

Invoice Detail

Name: BECKER/KIMBERLY JANE

American Airlines Ticket: 0017870031606

Invoice Number: 5640002

Service Fee: 8900828246565 Service Fee: 8900841472912 Issue Date: 10/7/2022

Issue Date: 11/8/2022

Issue Date: 11/8/2022

See Exchange Detail

Amount: \$0.00

Amount: \$30.00

Amount: \$30.00

Total Fare: USD \$60.00

Confirmation: HUUCFE

Your total has been charged to American Express ending In 1013

Exchange Detail

New Ticket Number:

0017870031606

Issue Date: 11/8/2022

Original Ticket Number:

0017862753173

New Airfare: \$490.60

Original Airfare: -\$525.21

Airline Change Fee: \$0.00 Amount Charged: \$0.00

General Remarks

THIS TICKET IS NON-REFUNDABLE AND MUST BE USED FOR

THE FLIGHTS BOOKED. IF THE RESERVATION IS NOT USED

OR CANCELLED, BEFORE THE DEPARTURE OF YOUR FLIGHTS

IT MAY HAVE NO VALUE. CONTACT TRAVELTRUST BEFORE

YOUR OUTBOUND FLIGHT TO CHANGE IF NECESSARY. PER MANDATORY IATA RESOLUTION 830D

YOUR CONTACT DETAILS HAVE BEEN GIVEN

TO THE AIRLINES FOR FLIGHT MODIFICATIONS ONLY

Thank you for choosing Traveltrust! TSA Guidance: a government issued photo id is needed for check-in. Please allow minimum 3-hour check-in for international flights and 2 hours for Domestic. For Additional security information visit www.tsa.gov. For EMERGENCY AFTER-HOURS ASSISTANCE FROM ANYWHERE, PLEASE CALL 1-682-990-7183. VIT Code is HSJE72. Each call is billed at \$35 Domestic + ticketing fees, \$45 International + ticketing and international fees.

Subject:

FW: Your trip confirmation (PHL - SAN)

Kim paid for this one way face pensonally

American Airlines



Issued: November 5, 2022



Your trip confirmation and receipt



Save time with the American app

Get now!

Record Locator: QGNSUD

We charged \$348.60 to your card ending in 0764 for your ticket purchase.

You can check in via the American app 24 hours before your flight and get your mobile boarding pass.

Manage your trip

Tuesday, November 15, 2022

PHL

ORD

Seat:

20C

12:30 pm → 1:58 pm

Economy (N) Class:

Meals:

Philadelphia

Chicago O'Hare

AA 554

ORD

SAN

3:42 PM

 \rightarrow

6:02 PM

Chicago O'Hare

San Diego

Seat:

14D

Class:

Economy (N)

Meals: Food for

purchase

AA 1168

Earn up to \$200 Back Plus 40,000 bonus miles. Terms Apply.

Learn more



Your purchase

KIMBERLY BECKER

AAdvantage® #:

New ticket

Ticket #: 0012348654034

[\$302.33 + Taxes and fees \$46.27]

\$348.60

Total cost

\$348.60

Your payment

MasterCard (ending 0764)

\$348.60

Total paid

\$348.60

Bag information

Checked bags

Online*

Airport

Casey Diane

Subject:

FW: SDCRAA - Kim Becker - Flight Information

Thanks, Diane. Here's the quote for the mock trip...I'll ticket the other real trip.

Scott

Mock Ticket
for original mit
dates and location
11/13 - 11/15/22
Son - DEA - SAN

Booking Reference	RPHRGM
Names	BECKER, KIMBERLY JANE (FF: AAMTJ4330 - AS92304343 - DL2078329006 - HA303212088 - NH4342059703 - UAJF258808 - WN473348610)

AIR								
	ACCEPTANCE OF THE PROPERTY OF						Seat Number:	
					Destination: Phoenix Sky Harbor Intl, Phoenix (PHX), AZ -	Arriving: Sun 13 Nov 09:05AM	Type:	Boeing 737-800
	Flight	Class:	From: SAN Diego	Leaving: Sun 13			Operated By:	American Airlines
American Airlines 🔪	Number AA0625	M- Economy	(CAN) CA	Nov 06:41AM			Flying Time:	01h24m
					Terminal 4		Stops:	-
				*			Carrier Ref:	YBBVXS
					×		Status:	Confirmed
AIR								
							Seat Number:	
	Flight C Number AA0295 Ec	Class: M- Economy	From: Phoenix Sky Harbor Intl, Phoenix (PHX), AZ - Terminal 4	Leaving: Sun 13 Nov 09:40AM	Ronald Sun Reagan Nov	Arriving: Sun 13 Nov 03:55PM	Type:	Airbus A321neo Jet
American Airlines							Operated By:	American Airlines
							Flying Time:	04h15m
			Terrimal 4				Stops:	-
			Carrie Ref:			Carrier	YBBVXS	
							Status:	Confirmed
AIR								
		X 2					Seat Number:	
		*	From:		Destination:		Type:	Airbus A321
American Airlines	Flight	Class:	Washington Ronald	Leaving: Tue 15	Dallas Dallas/Fort	Arriving: Tue 15	Operated By:	American Airlines
American Airlines 🔪	Number AA2817	Economy	Reagan National, Washington	Nov 03:28PM	Worth Intl, Dallas (DFW),	Nóv 06:05PM	Flying Time:	03h37m
			(DCA), VA		TX		Stops:	-
			(DCA), VA				Carrier Ref:	YBBVXS
							Status:	Confirmed
AIR								

							Seat Number:				
			From:		Destination:	Amirina	Type:	Airbus A321neo Jet			
American Airlines	Flight Number	Class: N-	Dallas Dallas/Fort Worth Intl,	Leaving: Tue 15 Nov	SAN Diego (SAN), CA -	Arriving: Tue 15 Nov	Operated By:	American Airlines			
AmericanAmines	AA1243	Economy	Dallas (DFW), TX	06:55PM	Terminal 2	08:02PM	Flying Time:	03h07m			
			(DIVV), IX			Stops:	-				
							Carrier Ref:	YBBVXS			
							Status:	Confirmed			
Fare		USI	USD 716.28								
Taxes		USI	USD 100.92								
Total		USI	D 817.20								
Cancellation Policy	Cancellation Policy		Non Refundable.								
Changes Before Departure		Contract of the Contract of th	Changes Permitted For Reissue.								
Changes After Departure		Cha	Changes Permitted For Reissue.								
Last Day To Purchase			Last day to purchase 07oct/2359								
Minimum Stay				No restrictions.							
Maximum Stay		No	Restrictions.								

TRAVELTRUST

Scott Mackerley
Director, Travel Services, West

Note - original aintare son - oca - son \$ 817.20 - kim's charted destination for pursonal by of the \$ 839,20 \$ 22,00 - kin owes to



HILTON DC NATIONAL MALL 480 L'ENFANT PLAZA SW WASHINGTON, DC 20024

United States of America

TELEPHONE 202-484-1000 • FAX 202-869-1952

Reservations

www.hilton.com or 1 800 HILTONS

BECKER, KIMBERLY

UNITED STATES OF AMERICA

Room No:

14106/K1DRI

Arrival Date:

11/13/2022 2:56:00 PM 11/14/2022 9:25:00 AM

Departure Date: Adult/Child:

1/0

Cashier ID:

DMOON6

Room Rate:

184.99

AL:

HH#

922017961 SILVER

VAT#

Folio No/Che

167789 A

Confirmation Number: 3297728578

HILTON DC NATIONAL MALL 11/14/2022 9:25:00 AM

11/14/2022	IVIC 0704	DIVIOUNU	023206		(02.12.03)	40.00
11/14/2022	MC *0764	DMOON6	629268		(\$212.65)	V
11/13/2022	ROOM TAX	SMORRIS ON25	628946	\$27.66		
11/13/2022	GUEST ROOM	SMORRIS ON25	628946	\$184.99		
DATE	DESCRIPTION	ID	REF NO	CHARGES	CREDIT	BALANCE

BALANCE

\$0.00

Hilton Honors(R) stays are posted within 72 hours of checkout. To check your earnings or book your next stay at more than 6,500+ hotels and resorts in 119 countries, please visit Honors.com

Thank you for choosing Hilton. You'll get more when you book directly with us - more destinations, more points, and more value. Book your next stay at hilton.com.

CREDIT CARD DETAIL

APPR CODE

75790Z

MERCHANT ID

000100682400

CARD NUMBER

MC *0764

EXP DATE

02/25

TRANSACTION ID

629268

TRANS TYPE

Sale

11/10 - Transportation Home to Ampade

Subject:

FW: Your ride with Cameron on November 10

From: no-reply@lyftmail.com <no-reply@lyftmail.com> on behalf of Lyft Receipts <no-reply@lyftmail.com>

Sent: Thursday, November 10, 2022 5:05:36 AM

To: Becker Kim <kbecker@san.org>

Subject: Your ride with Cameron on November 10



NOVEMBER 10, 2022 AT 4:13 AM

Thanks for riding with Cameron!

100% of tips go to drivers. Add a tip

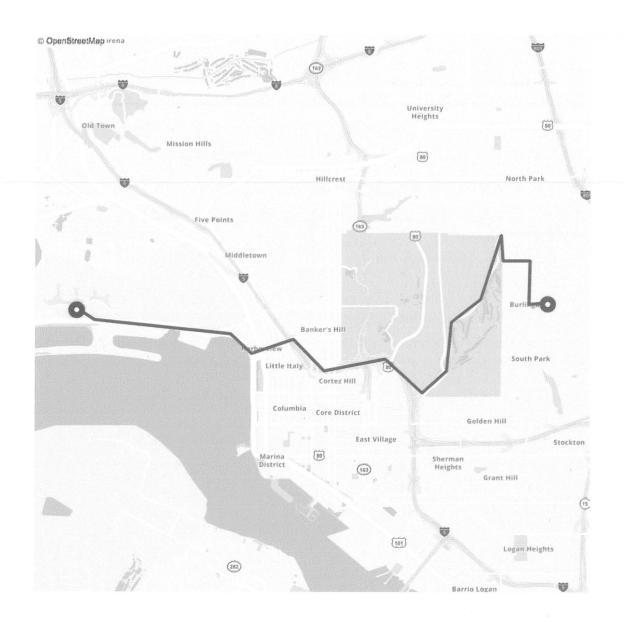
Lyft fare (6.54mi, 11m 15s)	\$22.58
Service Fee, includes a \$0.50 Lyft California Driver	\$4.30
Benefits Fee	,
Tip	\$5.38



PayPal account

\$32.26

The fare above includes any other Fees and Other Charges, as applicable.



- Pickup 4:13 AM
 3138 Laurel St, San Diego, CA
- Drop-off 4:24 AM3835 N Harbor Dr, San Diego, CA

Trip Purpose: To phl for us travel

Expense Code: TO AIRPORT

Favorite driver

11/13 - TRAISporteton Amport to Hatel

Casey Diane

From:

no-reply@lyftmail.com on behalf of Lyft Receipts <no-reply@lyftmail.com>

Sent:

Monday, November 14, 2022 10:41 AM

To:

Becker Kim

Subject:

Your ride with Maurice on November 13



NOVEMBER 13, 2022 AT 3:28 PM

Thanks for riding with Maurice!

100% of tips go to drivers. Add a tip

Lyft fare (2.16mi, 10m 39s) DC City Fee Tip \$10.99

\$0.66

\$3.00

≥ PayPal account

\$14.65



Pickup 3:28 PM

50 Massachusetts Ave NE, Washington, DC

☐ Drop-off 3:39 PM

490 Lenfant Plz SW, Washington, DC

Tip driver

11/14 - Transportection Hotel to Tran Station

Casey Diane

From:

Kim Becker <kbeckersj@yahoo.com>

Sent:

Monday, November 14, 2022 11:51 AM

To:

Casey Diane

Subject:

Fwd: Your Monday afternoon trip with Uber

Updated Uber receipt

Begin forwarded message:

From: Uber Receipts <noreply@uber.com>
Date: November 14, 2022 at 2:43:49 PM EST

To: kbeckersj@yahoo.com

Subject: Your Monday afternoon trip with Uber

Uber

Total **\$13.93** November 14, 2022

Total

\$13.93

Trip fare

\$8.08

Subtotal

\$8.08

\$1.68

Temporary Fuel Surcharge ②

\$0.55

Tips \$3.00 \$0.62

DC Fee 🔞

Payments

VISA

Visa ••••1275

\$13.93

11/14/22 2:43 PM

Receipt ID # 358000b6-3e33-4572-81ca-ff495c278fc3

Download PDF

You rode with Asim

4.98 🛊 Rating

Has passed a multi-step safety screen

Issued on behalf of Asim

When you ride with Uber, your trips are insured in case of a covered accident. Learn more >

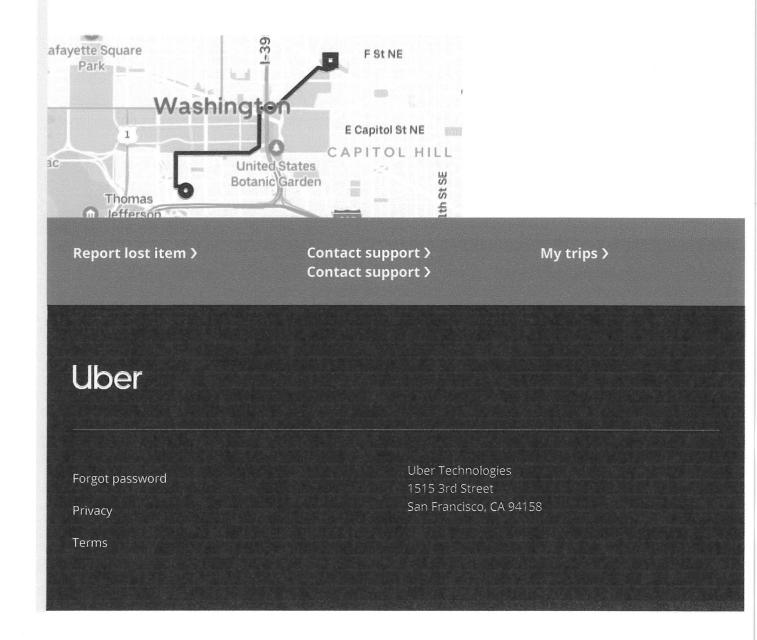
UberX 1.88 miles | 9 min

1:47 PM

480 L'Enfant Plz SW, Washington DC, DC 20024, US

1:56 PM

48 Massachusetts Ave Ne, Washington, DC 20002, US



FY 2022 Per Diem Rates for District of Columbia, District of Columbia

Meals & Incidentals (M&IE) Breakdown

Washington DC (also the cities of Alexandria, Falls Church and Fairfax, and the counties of District of Columbia Arlington and Fairfax, in Virginia; and the \$79 \$18 \$20 \$36 \$5 \$59.25 counties of Montgomery and Prince George's in Maryland)	Primary Destination	County	M&IE Total	Continental Breakfast/Breakfast	Lunch	Dinner	Incidental Expenses	First & LastDay of Travel
counties of Montgomery and Prince George's		Falls Church and Fairfax, and the counties of						
	District of Columbia	counties of Montgomery and Prince George's	\$79	\$18	\$20	\$36	\$5	\$59.25

FY 2022 Per Diem Rates for Philadelphia, Pennsylvania

Meals & Incidentals (M&IE) Breakdown

Primary Destination	County	M&IE Total	Continental Breakfast/Breakfast	Lunch	Dinner	Incidental Expenses	First & LastDay of Travel
Philadelphia	Philadelphia	\$79	\$18	\$20	\$36	\$5	\$59.25

SAN DIEGO COUNTY REGIONAL AIRPORT AUTHORITY OUT-OF-TOWN TRAVEL REQUEST

GENERAL	INICTOI	ICTIONS:
CHINELIAI	111/12/11/11	11 11 11 11 11 11

- A. All out-of-town travel requests must conform to applicable provisions of Policy 3.30.
- B. Once traveler completes form, submit to the traveler's Administrator for approval (for Board Members, President/CEO, General Counsel and Chief Auditor, Administrator is Board Executive Committee).

TRAVELER INFORMA	TION:				
Traveler Name: Position:	Kimberly J. Becker ☐ Board Member ☐ All Other Authority	☑ President/CEO Employees	D □ General		Executive, BU6 Chief Auditor
DATE OF REQUEST:	09/28/2022	DATE OF DEPARTUR	RE/RETURN:	11/13/202	22 / 11/15/2022
DESTINATION / BUSI	NESS PURPOSE:				
Destination: Was	hington, DC		Purpose: U.S. ectors' Meeting	Travel Fall	Board Mtg and
PROJECTED OUT-OF	-TOWN TRAVEL EXF	PENSES:			
RentalOther T	in check box for busines		tional only)	\$ \$	100.00
B. Lodging C. Meals and D. Seminar ar E. Entertainme	Incidental Expenses (Per Diem)		\$ \$ \$	1,000.00 240.00 2,140.00
related to Autho 2. I have attended	v, I certify the following d projected out-of-town rity business; and	g: n travel expenses confo responsibilities pursuar	nt to Policy 3.30	within the p	_
By my signature below 1. I have reviewed and identified ex business and re	v, I certify the following this out-of-town travel openses are directly re asonable in compariso	request and made inqualitied to and necessary on to the anticipated being responsibilities pursuar	is Executive Co uiries to determi for the advance nefits to the Aut	mmittee, Cleane that the ement of the hority; and	out-of-town travel Authority's
Administrator's Signa	ture:			Date:	
AUTHORITY CLE	RK CERTIFICATION	ON ON BEHALF OF	EXECUTIV	E COMMI	TTEE
I, Arely Valenzuela, As	ssitant Authority Clerk	I	, certify that th	is documen	t was approved
by the Executive Com	(Name of Clerk) nmittee at its	10/24/2022 (Meeting Date)	mee	eting.	



FALL 2022 GATEWAY AIRPORTS COUNCIL MEETING

Monday, November 14, 2022 | 10:00 a.m. - 2:00 p.m. ET

Hilton Washington DC Nationa Mall The Wharf

Level: Lobby, Room: Archives Room
480 L'Efant Plaza SW, Washington, DC 20024

MEETING OPENING

- I. Welcome and Opening Remarks
- II. Review Outcomes from Last Meeting

POLICY COMMITTEE

- III. AIP Reforms for FAA Reauthorization
- IV. Sustainable Travel Coalition
 - a. Building an industry narrative
- V. Policies for FAA reauthorization

EMERGING ISSUES FORUM

- VI. FAA Land use
- VII. Eployee Screening
- VIII. AMT bonds

APPROVAL OF 2023-2024 GAC LEADERSHIP SLATE

IX. Chair, Policy Committee Chair, Emerging Issues Chair

DIRECTOR'S CLOSED SESSION

ESSENI MARCHINE

U.S. Travel Board Meeting Program

Washington, DC

@ Back to U.S. Travel Board Meeting

PROGRAM

The meeting will take place at the Hilton Washington DC National Mall The Wharf (480 L'Enfant Plaza SW Washington, DC 20024); however, the Monday evening events will take place just steps away from the front door of the Hilton at the International Spy Museum (700 L'Enfant Plaza SW, Washington, DC 20024).

For travel planning purposes, we offer the following preliminary schedule. Committee and council meetings are open only to members of the respective committees/councils.

Updated October 11

Monday, November 14

9:30 a.m.-7:15 p.m. | Registration

10:00 a.m.-2:00 p.m. | Gateway Airports Council Meeting (with working lunch)

1:00-2:30 p.m. | Governance Committee Meeting

3:00-4:30 p.m. | Emerging Travel Leaders Meeting

3:00-5:00 p.m. | Executive Committee Meeting

5:45-6:30 p.m. | New Directors Reception (offsite)

6:30-7:15 p.m. | Hall of Leaders Awards Reception (offsite)

7:15-8:45 p.m. | Hall of Leaders Awards Dinner (offsite)

8:45-9:30 p.m. | Hall of Leaders Awards Dessert Reception (offsite)

Tuesday, November 15

7:00 a.m.-12:00 p.m. | Registration 7:00-8:00 a.m. | Continental Breakfast 8:00 a.m.-12:15 p.m. | Board Meeting 12:15-1:00 p.m. | Buffet Lunch 1:00-2:30 p.m. | Allied Advisory Group Meeting U.S. TRAVEL

BOARD Meetings

CONTACT US

Delisa Selwitz

For program questions

202.408.8422

Email >

Registrar

For registration or hotel questions

202.408.8422

Email >

Judith Harris

For membership questions

202,218,3628

Email >

Malcolm Smith

For sponsorship questions

202.408.2141

Email >

SAVE THE DATE

> 2022 Meetings

SAN DIEGO COUNTY REGIONAL AIRPORT AUTHORITY

TRAVEL EXPENSE REIMBURSEMENT REPORT - Board Members, President/CEO, General Counsel, Chief Auditor (To be completed within 30 days from travel return date for domestic travel; 45 days for international travel)

Refer to Authority Policy 3.30 - Business and Travel Expense Reimbursement Policy, outlining appropriate reimbursable expenses. Attach all required supporting documentation. All receipts must be detailed (credit card receipts do not provide sufficient detail). Any special items should be explained in the space provided below

Employee/Trip Information								Date:		
Name:	Kimberly J. E	Becker			Dept:	6 - Executiv	e Division			
Departure Date:	12/1/2022			F	eturn Date:			F	Report Due:	1/1/23
Destination:	Oakland, CA			•				•		
Business Purpose:	CAC Board of	f Directors Meet	ing		·					
		Authority								
Expense items not included	in Per Diem	Prepaid			Emplo	yee Paid Ex	penses			TOTAL
		Expenses						r		
			12/1/22	12/2/22	12/3/22	12/4/22	12/5/22	12/6/22	12/7/22	
	waren a kanadan a sana a		Thursday	Friday	Saturday	Sunday	Monday	Tuesday	Wednesday	
Air Fare, Railroad, Bus		102.97								
Conference Fees			ner o o o o o o o o de protecto de							
Rental Car										
Gas								****		_
Parking & Tolls										_
Mileage - Attach mileage for	rm							-		-
Taxi / TNC / Shuttle Fare			26.97							26.97
Lodging			217.33							217.33
Telephone, Internet and Fax	X									_
Laundry										-
Miscellaneous:										-
			-					L		
		\$ 102.97								\$ 244.30
	es (M&IE)	above per diem do not include ti after 9:00 a.m.	ne meal for r	eimburseme	nt below. Or	dent below). In first travel d	If a meal is pay, only inclu	ide lunch an		
	es (M&IE)	do not include the	ne meal for r	eimburseme	nt below. On aclude break	dent below). In first travel d	If a meal is pay, only inclunt if flight retu	provided by a lide lunch and lunch specified by a lide lunch and lunch and l	d dinner if flig	
	es (M&IE)	do not include the after 9:00 a.m.	ne meal for r	eimburseme	nt below. On aclude break	dent below). n first travel d fast and lunc	If a meal is pay, only inclunt if flight retu	provided by a lide lunch and lunch specified by a lide lunch and lunch and l	d dinner if flig	
	GSA Per Dien	do not include the after 9:00 a.m.	ne meal for r On last trave	eimburseme el day, only ir	nt below. On aclude break	dent below). In first travel diffast and lunci	If a meal is pay, only inclunifilight retu	provided by a ude lunch and rms before 6	d dinner if flig :00 p.m.	
	GSA Per Dien Enter Daily Per	do not include the after 9:00 a.m.	ne meal for r On last trave	eimburseme el day, only ir 12/2/22	us Dept of	dent below). In first travel diffast and lunch State Per Die	If a meal is p ay, only inclu n if flight retu m for Interna 12/5/22	provided by a side lunch and ms before 6 stional 12/6/22	d dinner if flig :00 p.m. 12/7/22	
Expense	GSA Per Dien Enter Dally Per Diem Rate	do not include the after 9:00 a.m.	ne meal for r On last trave	eimburseme el day, only ir 12/2/22	us Dept of	dent below). In first travel diffast and lunch State Per Die	If a meal is p ay, only inclu n if flight retu m for Interna 12/5/22	provided by a side lunch and ms before 6 stional 12/6/22	d dinner if flig :00 p.m. 12/7/22	
Expense Breakfast Lunch Dinner	GSA Per Dien Enter Daily Per Diem Rate \$17.00 \$18.00 \$34.00	do not include the after 9:00 a.m.	ne meal for r On last trave	eimburseme el day, only ir 12/2/22	us Dept of	dent below). In first travel diffast and lunch State Per Die	If a meal is p ay, only inclu n if flight retu m for Interna 12/5/22	provided by a side lunch and ms before 6 stional 12/6/22	d dinner if flig :00 p.m. 12/7/22	ht departs
Breakfast Lunch Dinner Incidentals	GSA Per Dien Enter Daily Per Diem Rate \$17.00 \$18.00 \$34.00 \$5.00	do not include the after 9:00 a.m.	ne meal for r On last trave	eimburseme el day, only ir 12/2/22 Friday	us Dept of	dent below). In first travel diffast and lunch State Per Die	If a meal is p ay, only inclu n if flight retu m for Interna 12/5/22	provided by a side lunch and ms before 6. stional 12/6/22	d dinner if flig :00 p.m. 12/7/22	th departs
Breakfast Lunch Dinner Incidentals Total M&IE	GSA Per Dien Enter Daily Per Diem Rate \$17.00 \$18.00 \$34.00 \$5.00 \$74.00	do not include the after 9:00 a.m.	ne meal for r On last trave	eimburseme el day, only ir 12/2/22	us Dept of	dent below). In first travel diffast and lunch State Per Die	If a meal is p ay, only inclu n if flight retu m for Interna 12/5/22	provided by a side lunch and ms before 6. stional 12/6/22	d dinner if flig :00 p.m. 12/7/22	th departs
Breakfast Lunch Dinner Incidentals Total M&IE Approved Meal Exc	GSA Per Dien Enter Daily Per Diem Rate \$17.00 \$18.00 \$5.00 \$74.00 seption Above P	do not include the after 9:00 a.m.	12/1/22 Thursday	eimburseme el day, only ir 12/2/22 Friday 5.00	nt below. On aclude break US Dept of 12/3/22 Saturday	dent below). In first travel defast and lunch State Per Die 12/4/22 Sunday	If a meal is p ay, only inclu n if flight retu m for Interna 12/5/22	provided by a side lunch and ms before 6. stional 12/6/22	d dinner if flig :00 p.m. 12/7/22	
Breakfast Lunch Dinner Incidentals Total M&IE	GSA Per Dien Enter Daily Per Diem Rate \$17.00 \$18.00 \$5.00 \$74.00 seption Above P	do not include the after 9:00 a.m.	ne meal for r On last trave	eimburseme el day, only ir 12/2/22 Friday	us Dept of	dent below). In first travel diffast and lunch State Per Die	If a meal is p ay, only inclu n if flight retu m for Interna 12/5/22	provided by a side lunch and ms before 6. stional 12/6/22	d dinner if flig :00 p.m. 12/7/22	th departs
Breakfast Lunch Dinner Incidentals Total M&IE Approved Meal Exc	GSA Per Dien Enter Daily Per Diem Rate \$17.00 \$18.00 \$34.00 \$5.00 \$74.00 Seption Above Per Enter Daily Per Diem Rate	do not include the after 9:00 a.m. In for Domestic Per Diem Rate 1	12/1/22 Thursday	12/2/22 Friday 5.00 Trip Grand	us Dept of 12/3/22 Saturday	dent below). In first travel differs and lunch State Per Die 12/4/22 Sunday	If a meal is p ay, only inclu- n if flight return or for Internative Monday	provided by a side lunch and ms before 6. stional 12/6/22	d dinner if flig :00 p.m. 12/7/22	
Breakfast Lunch Dinner Incidentals Total M&IE Approved Meal Exc	GSA Per Dien Enter Daily Per Diem Rate \$17.00 \$18.00 \$34.00 \$5.00 \$74.00 Seption Above Per Enter Daily Per Diem Rate	do not include the after 9:00 a.m. In for Domestic Per Diem Rate 1	12/1/22 Thursday	12/2/22 Friday 5.00 Trip Grand Less Casn A	us Dept of 12/3/22 Saturday \$ - Total	dent below). In first travel different t	If a meal is p ay, only inclu- n if flight return or for Internative Monday	provided by a side lunch and ms before 6. stional 12/6/22	d dinner if flig :00 p.m. 12/7/22	10.00 357.27
Breakfast Lunch Dinner Incidentals Total M&IE Approved Meal Exc	GSA Per Dien Enter Daily Per Diem Rate \$17.00 \$18.00 \$34.00 \$5.00 \$74.00 Seption Above Per Enter Daily Per Diem Rate	do not include the after 9:00 a.m. In for Domestic Per Diem Rate 1	12/1/22 Thursday	12/2/22 Friday 5.00 \$ 5.00 Trip Grand Less Cash A	us Dept of 12/3/22 Saturday \$ - Total Quartee (Attages Prepaid	dent below). In first travel defast and lunch State Per Die 12/4/22 Sunday \$	If a meal is pay, only incluing if flight return if flight return for International 12/5/22 Monday	provided by a side lunch and the lunch and t	d dinner if flig :00 p.m. 12/7/22	10.00 - 10.00
Breakfast Lunch Dinner Incidentals Total M&IE Approved Meal Exc	GSA Per Dien Enter Daily Per Diem Rate \$17.00 \$18.00 \$34.00 \$5.00 \$74.00 Seption Above Per Enter Daily Per Diem Rate	do not include the after 9:00 a.m. In for Domestic Per Diem Rate 1	12/1/22 Thursday	12/2/22 Friday 5.00 Trip Grand Less Cash A Less Expens	us Dept of 12/3/22 Saturday \$ - Total Advance (Attases Prepaid er - if positive	dent below). In first travel defast and lunch State Per Die 12/4/22 Sunday \$	If a meal is pay, only incluing if flight return if flight return for International 12/5/22 Monday Only check)	provided by a side lunch and the lunch and t	d dinner if flig :00 p.m. 12/7/22	10.00 357.27
Breakfast Lunch Dinner Incidentals Total M&IE Approved Meal Exc	GSA Per Dien Enter Daily Per Diem Rate \$17.00 \$18.00 \$34.00 \$5.00 \$74.00 Seption Above Per Enter Daily Per Diem Rate	do not include the after 9:00 a.m. In for Domestic Per Diem Rate 1	12/1/22 Thursday	12/2/22 Friday 5.00 Trip Grand Less Cash A Less Expens	us Dept of 12/3/22 Saturday \$ - Total Advance (Attases Prepaid er - if positive ity - if negative	dent below). In first travel defast and lunch State Per Die 12/4/22 Sunday \$	If a meal is pay, only incluing if flight return if flight return for International 12/5/22 Monday Only check) Only check require check require check require check requires the same and	provided by a side lunch and the lunch and t	d dinner if flig :00 p.m. 12/7/22 Wednesday	10.00 357.27
Breakfast Lunch Dinner Incidentals Total M&IE Approved Meal Exc Total Meal and Incidental Exc	GSA Per Dien Enter Daily Per Diem Rate \$17.00 \$18.00 \$34.00 \$74.00 seption Above P Kpenses or exception should	do not include the after 9:00 a.m. In for Domestic Per Diem Rate 1	12/1/22 Thursday 5.00	12/2/22 Friday 5.00 \$ 5.00 Trip Grand Less Cash A Less Expension Due Traveled Due Author	US Dept of 12/3/22 Saturday \$ - Total Advance (Atta ses Prepaid er - if positive ity - if negativ Note: Se	dent below). In first travel defast and lunch State Per Die 12/4/22 Sunday Sunday Sunday Act copy of Authority amount, prepare, attach checend this report	If a meal is pay, only incluing if flight return for International 12/5/22 Monday Mon	provided by a pr	d dinner if flig :00 p.m. 12/7/22 Wednesday	10.00 357.27
Breakfast Lunch Dinner Incidentals Total M&IE Approved Meal Exc Total Meal and Incidental Ex Explanation: Substantiation for	GSA Per Dien Enter Dally Per Diem Rate \$17.00 \$18.00 \$34.00 \$5.00 \$74.00 ception Above Per Expenses or exception should	do not include the after 9:00 a.m. In for Domestic Per Diem Rate 1 Id be attached	12/1/22 Thursday 5.00 \$ 5.00	12/2/22 Friday 5.00 \$ 5.00 Trip Grand Less Expen: Due Travele Due Author	us Dept of 12/3/22 Saturday \$ - Total Tot	dent below). In first travel of fast and lunch State Per Die 12/4/22 Sunday \$	If a meal is pay, only incluing if flight return if flight return for International 12/5/22 Monday Mo	est DCRAA even if the amoss and Trave	d dinner if flig :00 p.m. 12/7/22 Wednesday	10.00
Breakfast Lunch Dinner Incidentals Total M&IE Approved Meal Exc Total Meal and Incidental Ex Explanation: Substantiation for By signing below, TRAVELER Reimbursement Policy; (b) cer (c) understands that any purcheasonable inquiry, that expen	GSA Per Dien Enter Dally Per Diem Rate \$17.00 \$18.00 \$34.00 \$5.00 \$74.00 ception Above Per Expenses or exception should tifies that this repasses/claims the	do not include the after 9:00 a.m. In for Domestic Per Diem Rate 1 Id be attached ges understand eport is true and at are not allowed.	12/1/22 Thursday 5.00 \$ 5.00	12/2/22 Friday 5.00 \$ 5.00 Trip Grand Less Casn A Less Expense Due Author	us Dept of 12/3/22 Saturday \$ - Total Advance (Atta ser - if positive ity - if negative Note: Se sund by Auff expenses we ensibility. By	dent below). In first travel of fast and lunch fast and fast and fast and fast fast fast fast fast fast fast fast	If a meal is pay, only incluing if flight return if fligh	est DCRAA even if the amos and Trave with official A	d dinner if fligicoo p.m. 12/7/22 Wednesday bunt is \$0. Expense Authority busintifies, based of	10.00 -10.00 357.27 102.97 \$ 254.30
Breakfast Lunch Dinner Incidentals Total M&IE Approved Meal Exc Total Meal and Incidental Ex Explanation: Substantiation for By signing below, TRAVELER Reimbursement Policy; (b) cer (c) understands that any purch- reasonable inquiry, that expen-	GSA Per Dien Enter Dally Per Diem Rate \$17.00 \$18.00 \$34.00 \$5.00 \$74.00 ception Above Per Expenses or exception should tifies that this repasses/claims the	do not include the after 9:00 a.m. In for Domestic Per Diem Rate 1 Id be attached ges understand eport is true and at are not allower in this report were	12/1/22 Thursday 5.00 \$ 5.00	12/2/22 Friday 5.00 \$ 5.00 Trip Grand Less Casn A Less Expense Due Author	st below. On aclude break US Dept of 12/3/22 Saturday \$ - Total Avorance (Atta ses Prepaid er - if positive ity - if negativ Note: So bund by Auff expenses we naibility. By directly relative	state Per Die 12/4/22 Sunday \$	If a meal is pay, only incluing if flight return if fligh	est DCRAA even if the amos and Trave with official A	d dinner if fligicoo p.m. 12/7/22 Wednesday bunt is \$0. Expense Authority busintifies, based of	10.00 -10.00 357.27 102.97 \$ 254.30
Breakfast Lunch Dinner Incidentals Total M&IE Approved Meal Exc Total Meal and Incidental Ex Explanation: Substantiation for By signing below, TRAVELER Reimbursement Policy; (b) cer (c) understands that any purch reasonable inquiry, that expen under Authority Policy 3.30. Prepared By:	GSA Per Dien Enter Dally Per Diem Rate \$17.00 \$18.00 \$34.00 \$5.00 \$74.00 ception Above Per Expenses or exception should tifies that this repasses/claims the	do not include the after 9:00 a.m. In for Domestic Per Diem Rate 1 Id be attached ges understand eport is true and at are not allowed.	12/1/22 Thursday 5.00 \$ 5.00	12/2/22 Friday 5.00 \$ 5.00 Trip Grand Less Casn A Less Expense Due Author	Saturday Total Avance (Atta ser - if positive ity - if negative ity - if negative expenses we assibility. By directly rela	dent below). In first travel of fast and lunch fast and fast and fast and fast fast fast fast fast fast fast fast	If a meal is pay, only incluing if flight return if fligh	est DCRAA even if the amos and Trave with official A	d dinner if fligicoo p.m. 12/7/22 Wednesday bunt is \$0. Expense Authority busintifies, based of	10.00 -10.00 357.27 102.97 \$ 254.30
Breakfast Lunch Dinner Incidentals Total M&IE Approved Meal Exc Total Meal and Incidental Ex Explanation: Substantiation for By signing below, TRAVELER Reimbursement Policy; (b) cer (c) understands that any purch reasonable inquiry, that expen under Authority Policy 3.30. Prepared By:	GSA Per Dien Enter Dally Per Diem Rate \$17.00 \$18.00 \$34.00 \$5.00 \$74.00 ception Above Per Expenses or exception should tifies that this repasses/claims the	do not include the after 9:00 a.m. In for Domestic Per Diem Rate 1 Id be attached ges understand eport is true and at are not allower in this report were	12/1/22 Thursday 5.00 \$ 5.00	12/2/22 Friday 5.00 \$ 5.00 Trip Grand Less Casn A Less Expense Due Author	st below. On aclude break US Dept of 12/3/22 Saturday \$ - Total Avorance (Atta ses Prepaid er - if positive ity - if negativ Note: So bund by Auff expenses we naibility. By directly relative	state Per Die 12/4/22 Sunday \$	If a meal is pay, only incluing if flight return if fligh	est DCRAA even if the amos and Trave with official A	d dinner if fligicoo p.m. 12/7/22 Wednesday bunt is \$0. Expense Authority busintifies, based of	10.00 -10.00 357.27 102.97 \$ 254.30
Breakfast Lunch Dinner Incidentals Total M&IE Approved Meal Exc Total Meal and Incidental Ex Explanation: Substantiation for By signing below, TRAVELER Reimbursement Policy; (b) cer (c) understands that any purch reasonable inquiry, that expenunder Authority Policy 3.30. Prepared By: Traveler's Signature:	GSA Per Dien Enter Dally Per Diem Rate \$17.00 \$18.00 \$34.00 \$5.00 \$74.00 Experion Above Per Expenses or exception should tifies that this releases/claims the ses approved in	do not include the after 9:00 a.m. In for Domestic Per Diem Rate Id be attached ges understand eport is true and at are not allowed in this report wer Diane Casey	12/1/22 Thursday 5.00 \$ 5.00	12/2/22 Friday 5.00 \$ 5.00 Trip Grand Less Casn A Less Expense Due Author being to be be all claimed eveler's respo	Saturday Solution of the control of	state Per Die State Per Die 12/4/22 Sunday \$ - Inch copy or Authority amount, prepare, attach chece and this report in control Policy 3 Inch copy of Authority amount, prepare, attach chece and this report in courted in a signing below the die to the Au 2445	If a meal is pay, only incluin if flight return for International 12/5/22 Monday Mond	est DCRAA even if the amos and Trave with official A	d dinner if flig 200 p.m. 12/7/22 Wednesday Wednesday Expense Authority busin tfiles, based cat they are rei	10.00 -10.00 357.27 102.97 \$ 254.30
Breakfast Lunch Dinner Incidentals Total M&IE Approved Meal Exc Total Meal and Incidental Ex Explanation: Substantiation for By signing below, TRAVELER Reimbursement Policy; (b) cer (c) understands that any purch reasonable inquiry, that expenunder Authority Policy 3.30. Prepared By: Traveler's Signature:	GSA Per Dien Enter Dally Per Diem Rate \$17.00 \$18.00 \$34.00 \$5.00 \$74.00 Experion Above Per Expenses Or exception should tifies that this releases/claims that see approved in	do not include the after 9:00 a.m. In for Domestic Per Diem Rate Id be attached ges understand eport is true and at are not allowed this report wer Diane Casey CERTIFICATION	12/1/22 Thursday 5.00 \$ 5.00 \$ 000 S 5.00 \$ 5.00 The properties of the propertie	12/2/22 Friday 5.00 \$ 5.00 Trip Grand Less Casn A Less Expense Due Author being to be be all claimed e veler's respo e, necessary	Saturday Solution of the control of	state Per Die State Per Die 12/4/22 Sunday \$ - Inch copy or Authority amount, prepare, attach chece and this report in signing below ited to the Au 2445 2445	If a meal is pay, only incluin if flight return for International 12/5/22 Monday Mond	est DCRAA even if the amos and Trave with official A FRATOR cerness, and the esteed by Cleri	d dinner if flig 200 p.m. 12/7/22 Wednesday Wednesday Expense Authority busin tfiles, based cat they are rei	10.00 -10.00 357.27 102.97 \$ 254.30
Breakfast Lunch Dinner Incidentals Total M&IE Approved Meal Exc Total Meal and Incidental Ex Explanation: Substantiation for By signing below, TRAVELER Reimbursement Policy; (b) cer (c) understands that any purch reasonable inquiry, that expenunder Authority Policy 3.30. Prepared By: Traveler's Signature: AUTH	GSA Per Dien Enter Dally Per Diem Rate \$17.00 \$18.00 \$34.00 \$5.00 \$74.00 Experion Above Per Expenses Or exception should tifies that this releases/claims that see approved in	do not include the after 9:00 a.m. In for Domestic Per Diem Rate Id be attached ges understand eport is true and at are not allowed this report wer Diane Casey CERTIFICATION thereby certify the	12/1/22 Thursday 5.00 \$ 5.00 \$ 000 BEH at this docur	12/2/22 Friday 5.00 \$ 5.00 Trip Grand Less Casn A Less Expense Due Author being to be be all claimed e veler's respo e, necessary	See Prepaid See Pr	state Per Die State Per Die 12/4/22 Sunday \$ - Inch copy or Authority amount, prepare, attach chece and this report in signing below ited to the Au 2445 2445	If a meal is pay, only incluin if flight return for International 12/5/22 Monday Mond	est DCRAA Poen if the amount official A FRATOR cerness, and the	d dinner if flig 200 p.m. 12/7/22 Wednesday Wednesday Expense Authority busin tfiles, based cat they are rei	10.00 357.2 102.9 \$ 254.3

TRAVELTRUST

Traveltrust 374 North Coast Highway 101 Encinitas, CA 92024 760-635-1700

For a single calendar entry click here **Travel Itinerary**

Passenger Names

BECKER/KIMBERLY JANE - 06

Traveltrust Business Hours are Monday-Friday 5am -5pm Pacific

Agency Reference Number: AVSHNI

CHECK IN FOR FLIGHT 24 HOURS PRIOR TO DEPARTURE

Please review your itinerary and report any discrepancies to Traveltrust within 24hrs of receipt

Travel requirements are being updated constantly, please be sure to check with your airline or CDC.gov for the latest in travel requirements and restrictions.

Southwest Airlines - Flight Number 0399

Departure: Thu, 12/1/2022 3:05 PM Departure City: San Diego, CA (SAN)

Departing Terminal: TERMINAL 1

Status: Confirmed

Arrival: Thu, 12/1/2022 4:30 PM Arrival City: Oakland, CA (OAK)

Arrival Terminal: TERMINAL 2 - L J WILSON

Class of Service: J - ECONOMY

Equipment: 73W

Travel Time: 1 hour(s) 25 minute(s)

Add flight to Calendar

Baggage Info Weather

0112.0

Seat Assignments:

FREQUENT FLYER NUMBER

Southwest Airlines - Flight Number 0600

Departure: Fri, 12/2/2022 3:10 PM Departure City: Oakland, CA (OAK)

Departing Terminal: TERMINAL 2 - L J WILSON

Status: Confirmed

Arrival: Fri, 12/2/2022 4:40 PM

Arrival City: San Diego, CA (SAN) **Arrival Terminal: TERMINAL 1**

Class of Service: A - ECONOMY

Confirmation: 2JFUWL

Confirmation: 2JFUWL

Travel Time: 1 hour(s) 30 minute(s)

Add flight to Calendar Baggage Info

Equipment: 73W

Weather

Seat Assignments:

FREQUENT FLYER NUMBER

Invoice Detail

Name: BECKER/KIMBERLY JANE

Southwest

Airlines Ticket: 5267793524716

Invoice Number: 5635519

Service Fee: 8900828122324

Issue Date: 10/5/2022

See Exchange Detail

Amount: \$42.97

Issue Date: 10/5/2022

Amount: \$30.00

Early Bird Check In 1 333333333 1 050CT22

Amount: \$30.00 Total Fare:USD \$102.97

Your total has been charged to American Express ending In 1013

Exchange Detail

New Ticket Number: **Original Ticket Number:**

General Remarks

5267793524716 5268992722439

Issue Date: 10/5/2022

New Airfare: \$187.97

Original Airfare: -\$145.00 Airline Change Fee: \$0.00

Amount Charged: \$42.97

THIS TICKET IS NON-REFUNDABLE AND MUST BE USED FOR

THE FLIGHTS BOOKED. IF THE RESERVATION IS NOT USED

OR CANCELLED. BEFORE THE DEPARTURE OF YOUR FLIGHTS

IT MAY HAVE NO VALUE. CONTACT TRAVELTRUST BEFORE

YOUR OUTBOUND FLIGHT TO CHANGE IF NECESSARY.

PER MANDATORY IATA RESOLUTION 830D

YOUR CONTACT DETAILS HAVE BEEN GIVEN

TO THE AIRLINES FOR FLIGHT MODIFICATIONS ONLY

Thank you for choosing Traveltrust! TSA Guidance: a government issued photo id is needed for check-in. Please allow minimum 3-hour check-in for international flights and 2 hours for Domestic. For Additional security information visit www.tsa.gov. For EMERGENCY AFTER-HOURS ASSISTANCE FROM ANYWHERE, PLEASE CALL 1-682-990-7183. VIT Code is HSJE72. Each call is billed at \$35 Domestic + ticketing fees, \$45 International + ticketing and international fees.



Hyatt Unbound Oakland 2455 Broadway Oakland, CA 94612 Tel: 510-216-1500

kisseluptownoakland.com

INVOICE

Kim Becker

United States

Confirmation No.

Group Name

4214667101

Ca Airports Council

Room No.

6606

Arrival

12-01-22

Departure

12-02-22

Folio Window 1

Folio No

16083

Group Name	Ca Airports Council		Folio No.	16083	
Date	Description		Ch	arges	Credits
12-01-22	Accommodation		. 1	89.00	
12-01-22	Occupancy Tax 14%			26.46	
12-01-22	CA Tourism Tax 0.195%			0.37	
12-01-22	Oakland Tourism Assessment Fee			1.50	
12-02-22	Master Card	XXXXXXXXXXXXX0764 XX/XX			217.33
	Tota	ı	2	217.33	217.33
Guest Signature	Bala	nçe		0.00	

I agree that my liability for this bill is not waived and I agree to be held personally liable in the event that the indicated person, company or association fails to pay for any part or

World of Hyatt Summary

the full amount of these charges.

Membership:

Membership: Bonus Codes:

Qualifying Nights:

Eligible Spend:

189.00

XXXXXX805Q

Redemption Eligible: 0.00

Summary Invoice, please see front desk for eligible details.

WE HOPE YOU ENJOYED YOUR STAY WITH US!

Subject:

Lyft Receipt - Becker

1:43 4

... 5G

<

Dec 01, 2022 at 5:02 PM

\$26.97

Thanks for riding with Hamid



Your Trip

	1 Airport Dr
1	Oakland
	2417 Broadway
	Oakland

Pickup 5:02 PM

Drop-off 5:24 PM

Payment

\$26.97

Lyft fare (12.94mi, 21m 35s)	\$19.37
Service Fee, includes a \$0.30 Lyft California Driver Benefits Fee	\$3.60
Increase Tip	\$4.00



FY 2022 Per Diem Rates for Oakland, California

Meals & Incidentals (M&IE) Breakdown

Primary Destination	County	M&IE Total	Continental Breakfast/Breakfast	Lunch	Dinner	Incidental Expenses	First & LastDay of Travel
Oakland	Alameda	\$74	\$17	\$18	\$34	\$5	\$55.50

SAN DIEGO COUNTY REGIONAL AIRPORT AUTHORITY OUT-OF-TOWN TRAVEL REQUEST

GENERAL INSTRUCTIONS:

- A. All out-of-town travel requests must conform to applicable provisions of Policy 3.30.
- B. Once traveler completes form, submit to the traveler's Administrator for approval (for Board Members, President/CEO, General Counsel and Chief Auditor, Administrator is Board Executive Committee).

TRAVELER INFORMA	ATION:					
Traveler Name: Position:	Kimberly J. Becker ☐ Board Member ☐ All Other Authority	☑ President/CEO Employees	☐ General C	partment: Counsel	Executive, Bl ☐ Chief Audito	-
DATE OF REQUEST:	09/08/2022	DATE OF DEPARTUR	RE/RETURN:	12/01/202	22 / 12/02/20	022
DESTINATION / BUSI Destination: Oak		Business	Purpose: CAC	Board of D	Directors Meeting	9
PROJECTED OUT-OF	-TOWN TRAVEL EXP	ENSES:				-
 Rental Other I Auto (I B. Lodging C. Meals and D. Seminar a E. Entertainm TOTA 	☐ check box for business Car Fransportation (Taxi, T Gas, Parking/Tolls, Mile Incidental Expenses (I nd Conference Fees sent L PROJECTED TRAVI	eage) Per Diem)	tional only)	\$ \$ \$ \$ \$ \$ \$ \$	200.00 100.00 300.00 50.00	
The above-liste related to Author	w, I certify the following d projected out-of-towr prity business; and	j: n travel expenses confo responsibilities pursual				otly
Travelers Signature:	Kimberly J. Becker		Da	te: Se	ep 8, 2022	
By my signature below 1. I have reviewed and identified e business and re	w, I certify the following I this out-of-town travel expenses are directly re easonable in compariso	OR (If Administrator): I request and made inquidated to and necessary on to the anticipated be responsibilities pursual	uiries to determin for the advance nefits to the Auth	ne that the ment of the nority; and	out-of-town trav Authority's	
Administrator's Signa	ature:			Date:		William 1870 1870 1870
AUTHORITY CLE	RK CERTIFICATION	ON ON BEHALF O	F EXECUTIVE	E COMM	ITTEE	
	(Name of Clerk)		, certify that thi		it was approved	
• •	named and the state of the stat	(Meeting Date)				



SCHEDULE

California Airports Council - Board of Directors Meeting

Kissel Uptown Oakland

2455 Broadway Oakland, CA 510.216.1500

THURSDAY, DECEMBER 1ST

5:45 P.M. Meet in hotel lobby and walk to dinner

Location TBA

6 P.M. Dinner

Location TBA

FRIDAY, DECEMBER 2ND The Showroom – Kissel Uptown Oakland

8:30 A.M. Breakfast

9:00 A.M. CAC Meeting

Business Casual Attire

12:30 P.M. Adjournment and Lunch

to 1 P.M.



DRAFT - Board Meeting Agenda

Thursday, January 5, 2023 9:00 A.M.

San Diego International Airport SDCRAA Administration Building Third Floor – Board Room 3225 N. Harbor Drive San Diego, California 92101

Board Members

Gil Cabrera (Chair)
Mary Casillas Salas (Vice Chair)
Paul McNamara
Paul Robinson
Esther C. Sanchez
Johanna Schiavoni
James Sly
Nora E. Vargas
Marni von Wilpert

Ex-Officio Board Members

Col. Thomas M. Bedell Gustavo Dallarda Gayle Miller

President/CEOKimberly J. Becker

Live webcasts of Authority Board meetings can be accessed at http://www.san.org/Airport-Authority/Meetings-Agendas/Authority-Board

This Agenda contains a brief general description of each item to be considered. The indication of a recommended action does not indicate what action (if any) may be taken. *Please note that agenda items may be taken out of order.* If comments are made to the Board without prior notice or are not listed on the Agenda, no specific answers or responses should be expected at this meeting pursuant to State law.

Staff Reports and documentation relating to each item of business on the Agenda are on file in Board Services and are available for public inspection.

NOTE: Pursuant to Authority Code Section 2.15, all Lobbyists shall register as an Authority Lobbyist with the Authority Clerk within ten (10) days of qualifying as a lobbyist. A qualifying lobbyist is any individual who receives \$100 or more in any calendar month to lobby any Board Member or employee of the Authority for the purpose of influencing any action of the Authority. To obtain Lobbyist Registration Statement Forms, contact the Board Services/Authority Clerk Department.

PLEASE COMPLETE A SPEAKER SLIP PRIOR TO THE COMMENCEMENT OF THE MEETING AND SUBMIT IT TO THE AUTHORITY CLERK. PLEASE REVIEW THE POLICY FOR PUBLIC PARTICIPATION IN BOARD AND BOARD COMMITTEE MEETINGS (PUBLIC COMMENT) LOCATED AT THE END OF THE AGENDA.

The Authority has identified a local company to provide oral interpreter and translation services for public meetings. If you require oral interpreter or translation services, please telephone the Board Services /Authority Clerk Department with your request at (619) 400-2400 at least three (3) working days prior to the meeting.

CALL TO ORDER:

PLEDGE OF ALLEGIANCE:

ROLL CALL:

PRESENTATIONS:

REPORTS FROM BOARD COMMITTEES, AD HOC COMMITTEES, AND CITIZEN COMMITTEES AND LIAISONS:

• AUDIT COMMITTEE:

Committee Members: Casillas Salas, Schiavoni, Sly, Vann (Chair), Newsom, Wong Nickerson

• CAPITAL IMPROVEMENT PROGRAM OVERSIGHT COMMITTEE:

Committee Members: McNamara, Schiavoni, von Wilpert (Chair)

• EXECUTIVE PERSONNEL AND COMPENSATION COMMITTEE:

Committee Members: Cabrera, McNamara, Robinson (Chair), Vargas

• FINANCE COMMITTEE:

Committee Members: McNamara, Schiavoni (Chair), Sly, von Wilpert

ADVISORY COMMITTEES

• AUTHORITY ADVISORY COMMITTEE:

Liaison: Casillas Salas (Primary), Robinson

• ARTS ADVISORY COMMITTEE:

Liaison: Schiavoni

LIAISONS

• CALTRANS:

Liaison: Dallarda

INTER-GOVERNMENTAL AFFAIRS:

Liaison: Cabrera

• MILITARY AFFAIRS:

Liaison: Bedell

PORT:

Liaisons: Cabrera (Primary), Robinson, Vargas

• WORLD TRADE CENTER:

Representatives: Robert H. Gleason

BOARD REPRESENTATIVES (EXTERNAL)

• SANDAG BOARD OF DIRECTORS:

Representative: Cabrera (Primary), Robinson

• SANDAG TRANSPORTATION COMMITTEE:

Representatives: Schiavoni (Primary), Sly

CHAIR REPORT:

PRESIDENT/CEO REPORT:

NON-AGENDA PUBLIC COMMENT:

Non-Agenda Public Comment is reserved for members of the public wishing to address the Board on matters for which another opportunity to speak **is not provided on the Agenda**, and which is within the jurisdiction of the Board. Please submit a completed speaker slip to the Authority Clerk. *Each individual speaker is limited to three (3) minutes. Applicants, groups and jurisdictions referring items to the Board for action are limited to five (5) minutes.*

Note: Persons wishing to speak on specific items should reserve their comments until the specific item is taken up by the Board.

CONSENT AGENDA (ITEMS 1-10):

The consent agenda contains items that are routine in nature and non-controversial. Some items may be referred by a standing Board Committee or approved as part of the budget process. The matters listed under 'Consent Agenda' may be approved by one motion. Any Board Member may remove an item for separate consideration. Items so removed will be heard before the scheduled New Business Items, unless otherwise directed by the Chair.

1. APPROVAL OF MINUTES:

RECOMMENDATION: Approve the minutes of the December 1, 2022, Board meeting.

2. ACCEPTANCE OF BOARD AND COMMITTEE MEMBERS WRITTEN REPORTS ON THEIR ATTENDANCE AT APPROVED MEETINGS AND PRE-APPROVAL OF ATTENDANCE AT OTHER MEETINGS NOT COVERED BY THE CURRENT RESOLUTION:

RECOMMENDATION: Accept the reports and pre-approve Board Member attendance at other meetings, trainings and events not covered by the current resolution.

(Board Services: Tony R. Russell, Director/Authority Clerk)

3. AWARDED CONTRACTS AND APPROVED CHANGE ORDERS FROM NOVEMBER 7, 2022, THROUGH DECEMBER 4, 2022, AND REAL PROPERTY AGREEMENTS GRANTED AND ACCEPTED FROM NOVEMBER 7, 2022, THROUGH DECEMBER 4, 2022:

RECOMMENDATION: Receive the Report.

(Procurement: Jana Vargas, Procurement Director)

4. APPROVE AND AUTHORIZE THE PRESIDENT/CEO TO RENEW REMOTE
MONITORING TERMINAL EASEMENTS LOCATED ON PRIVATE RESIDENTIAL
PROPERTIES, AS SUBJECT TO THE STATE OF CALIFORNIA PUBLIC UTILITIES CODE,
TITLE 21 VARIANCE REQUIREMENTS FOR THE SAN DIEGO INTERNATIONAL
AIRPORT

RECOMMENDATION: Adopt Resolution No. 2023-0000, approving and authorizing the President/CEO to renew Remote Monitoring Terminal Easements located on private residential properties, as subject to the State of California Public Utilities Code, Title 21 Variance requirements for the San Diego International Airport. (Planning & Environmental Affairs: Brendan Reed, Director)

CLAIMS

5. REJECT CLAIM OF CAROL TULLER:

RECOMMENDATION: Adopt Resolution No. 2023-0000, rejecting the claim of Carol Tuller.

(Legal: Amy Gonzalez, General Counsel)

6. REJECT CLAIM OF GLORIA WETZEL:

RECOMMENDATION: Adopt Resolution No. 2023-0000, rejecting the claim of Gloria Wetzel.

(Legal: Amy Gonzalez, General Counsel)

COMMITTEE RECOMMENDATIONS

CONTRACTS AND AGREEMENTS

7. APPROVE AND AUTHORIZE AN INCREASE IN THE PRESIDENT/CEO'S CHANGE ORDER AUTHORITY AND INCREASE THE CONTRACT DURATION FOR SASSAFRAS STREET WIDENING PROJECT AT SAN DIEGO INTERNATIONAL AIRPORT

RECOMMENDATION: Adopt Resolution No. 2023-0000, approving and authorizing an increase in the President/CEO's change order authority from \$103,680 to an amount not to exceed \$630,000 and an increase in the contract duration from 413 calendar days to 530 calendar days for Project No. 104205, Sassafras Street Widening Project at San Diego International Airport.

(Airport Design Construction: Bob Bolton, Director)

CONTRACTS AND AGREEMENTS AND/OR AMENDMENTS TO CONTRACTS AND AGREEMENTS EXCEEDING \$1 MILLION

8. APPROVE AND AUTHORIZE THE PRESIDENT/CEO TO EXECUTE THREE ON-CALL MATERIALS TESTING, SPECIAL INSPECTION, AND GEOTECHNICAL ENGINEERING SUPPORT SERVICES AGREEMENTS WITH WSP USA ENVIRONMENT & INFRASTRUCTURE, INCORPORATED AND RESCIND RESOLUTION NO. 2022-0040 RECOMMENDATION: Adopt Resolution No. 2023-0000, rescinding Resolution 2022-0040, and approving and authorizing the President/CEO to execute an On-Call Materials Testing, Special Inspection, and Geotechnical Engineering Support Services Agreement with WSP USA Environment & Infrastructure, Incorporated, for a term of three (3) years, with the option for two (2) one-year extensions at the sole discretion of the President/CEO, in an amount not-to-exceed \$5,000,000 in support of the Capital Improvement Program, the New Terminal 1 (New T1) Program, and other sustainability and facility operations initiatives at San Diego International Airport. (Airport Design Construction: Bob Bolton, Director)

9.	AWARD A CONTRACT TO FOR QUIETER HOME PROGRAM PHASE 12,
	GROUP 6, PROJECT NO. 381206 SIXTY-TWO (62) NON-HISTORIC SINGLE-FAMILY
	AND MULTI-FAMILY UNITS ON THREE (3) RESIDENTIAL PROPERTIES LOCATED
	EAST AND WEST OF THE SAN DIEGO INTERNATIONAL AIRPORT
	RECOMMENDATION: Adopt Resolution No. 2023-0000 awarding a contract to in
	the amount of \$ for Phase 12, Group 6, Project No. 381206 of the San Diego
	County Regional Airport Authority's Quieter Home Program
	(Planning & Environmental Affairs: Brendan Reed, Director)

10. APPROVE AND AUTHORIZE THE PRESIDENT/CEO TO EXECUTE TWO ON-CALL INDUSTRIAL HYGIENE SERVICES AGREEMENTS; ONE WITH AURORA INDUSTRIAL HYGIENE, INC., AND ONE WITH TETRA TECH

RECOMMENDATION: Adopt Resolution No. 2023-0000, approving and authorizing the President/CEO to execute On-Call Industrial Hygiene Service Agreements to a pool of two (2) contractors, Aurora Industrial Hygiene and Tetra Tech, Inc. for a combined total amount not to exceed One Million Five Hundred Thousand Dollars (\$1,500,000.00) for a three (3) year term with an option for two (2) one-year extensions at the sole discretion of the President/CEO.

(Planning & Environmental Affairs: Brendan Reed, Director)

PUBLIC HEARINGS:

OLD BUSINESS:

NEW BUSINESS:

11. JANUARY 2023 LEGISLATIVE REPORT AND 2023 LEGISLATIVE AGENDA:

RECOMMENDATION: Adopt Resolution No. 2023-0000, approving the January 2023 Legislative Report and 2023 Legislative Agenda.

(Government Relations: Matt Harris, Director)

CLOSED SESSION:

12. CONFERENCE WITH LEGAL COUNSEL – EXISTING LITIGATION:

(Paragraph (1) of subdivision (d) of Cal. Gov. Code §54956.9) Name of Case: Future DB, International, Inc v. San Diego County Regional Airport Authority, San Diego Superior Court Case No. 37-2018-00001531-CU-CR-CTL

13. CONFERENCE WITH LEGAL COUNSEL - ANTICIPATED LITIGATION:

(Significant exposure to litigation pursuant to paragraph (2) of subdivision (d) of Cal. Gov Code §54956.9)

Navy Boat Channel Environmental Remediation Number of potential cases: 1

REPORT ON CLOSED SESSION:

GENERAL COUNSEL REPORT:

BUSINESS AND TRAVEL EXPENSE REIMBURSEMENT REPORTS FOR BOARD MEMBERS, PRESIDENT/CEO, CHIEF AUDITOR AND GENERAL COUNSEL WHEN ATTENDING CONFERENCES, MEETINGS, AND TRAINING AT THE EXPENSE OF THE AUTHORITY:

BOARD COMMENT:

ADJOURNMENT:

Policy for Public Participation in Board, Airport Land Use Commission (ALUC), and Committee Meetings (Public Comment)

- 1) Persons wishing to address the Board, ALUC, and Committees shall submit a speaker slip to the Clerk prior to the initiation of the portion of the agenda containing the item to be addressed (e.g., Public Comment and General Items). Failure to submit a speaker slip shall not preclude testimony, if permission to address the Board is granted by the Chair.
- 2) The Public Comment Section at the beginning of the agenda is reserved for persons wishing to address the Board, ALUC, and Committees on any matter for which another opportunity to speak is not provided on the Agenda, and on matters that are within the jurisdiction of the Board.
- 3) Persons wishing to speak on specific items listed on the agenda will be afforded an opportunity to speak during the presentation of individual items. Persons wishing to speak on specific items should reserve their comments until the specific item is taken up by the Board, ALUC and Committees.
- 4) If many persons have indicated a desire to address the Board, ALUC and Committees on the same issue, then the Chair may suggest that these persons consolidate their respective testimonies. Testimony by members of the public on any item shall be limited to three (3) minutes per individual speaker and five (5) minutes for applicants, groups and referring jurisdictions.
- 5) Pursuant to Authority Policy 1.33 (8), recognized groups must register with the Authority Clerk prior to the meeting.

After a public hearing or the public comment portion of the meeting has been closed, no person shall address the Board, ALUC, and Committees without first obtaining permission to do so.

Additional Meeting Information

NOTE: This information is available in alternative formats upon request. To request an Agenda in an alternative format, or to request a sign language or oral interpreter, or an Assistive Listening Device (ALD) for the meeting, please telephone the Authority Clerk's Office at (619) 400-2550 at least three (3) working days prior to the meeting to ensure availability.

For your convenience, the agenda is also available to you on our website at www.san.org.

For those planning to attend the Board meeting, parking is available in the public parking lot located directly to the East of the Administration Building across Winship Lane. Bring your ticket to the third-floor receptionist for validation.

You may also reach the SDCRAA Building by using public transit via the San Diego MTS System, Route 992. For route and fare information, please call the San Diego MTS at (619) 233-3004 or 511.



DRAFT - Airport Land Use Commission Agenda

Thursday, January 5, 2023 9:00 A.M. or immediately following the Board Meeting

San Diego International Airport SDCRAA Administration Building Third Floor – Board Room 3225 N. Harbor Drive San Diego, California 92101

Board Members

Gil Cabrera (Chair)
Mary Casillas Salas (Vice Chair)
Paul McNamara
Paul Robinson
Esther C Sanchez
Johanna Schiavoni
James Sly
Nora E. Vargas
Marni von Wilpert

Ex-Officio Board Members

Col. Thomas M. Bedell Gustavo Dallarda Gayle Miller

President/CEO

Kimberly J. Becker

Live webcasts of Authority Board meetings can be accessed at http://www.san.org/Airport-Authority/Meetings-Agendas/ALUC

Pursuant to California Public Utilities Code §§ 21670-21679.5, the Airport Land Use Commission ("Commission") is responsible for coordinating the airport planning of public agencies within San Diego County. The Commission has the legal responsibility to formulate airport land use compatibility plans ("ALUCPs") that will (a) provide for the orderly growth of each public airport and the areas surrounding the airport within the County and (b) safeguard the general welfare of the inhabitants within the vicinity of each airport and the public in general. Pursuant to §21670.3, the San Diego County Regional Airport Authority serves as the Commission.

This Agenda contains a brief general description of each item to be considered. The indication of a recommended action does not indicate what action (if any) may be taken. **Please note that agenda items may be taken out of order.** If comments are made to the Commission without prior notice or are not listed on the Agenda, no specific answers or responses should be expected at this meeting pursuant to State law.

Staff Reports and documentation relating to each item of business on the Agenda are on file in Board Services and are available for public inspection.

NOTE: Pursuant to Authority Code Section 2.15, all Lobbyists shall register as an Authority Lobbyist with the Authority Clerk within ten (10) days of qualifying as a lobbyist. A qualifying lobbyist is any individual who receives \$100 or more in any calendar month to lobby any Commission Member or employee of the Authority for the purpose of influencing any action of the Authority. To obtain Lobbyist Registration Statement Forms, contact the Board Services/Authority Clerk Department.

PLEASE COMPLETE A SPEAKER SLIP PRIOR TO THE COMMENCEMENT OF THE MEETING AND SUBMIT IT TO THE AUTHORITY CLERK. PLEASE REVIEW THE POLICY FOR PUBLIC PARTICIPATION IN BOARD AND BOARD COMMISSION MEETINGS (PUBLIC COMMENT) LOCATED AT THE END OF THE AGENDA.

The Authority has identified a local company to provide oral interpreter and translation services for public meetings. If you require oral interpreter or translation services, please telephone the Board Services /Authority Clerk Department with your request at (619) 400-2400 at least three (3) working days prior to the meeting.

CALL TO ORDER:

PLEDGE OF ALLEGIANCE:

ROLL CALL:

NON-AGENDA PUBLIC COMMENT:

Non-Agenda Public Comment is reserved for members of the public wishing to address the Commission on matters for which another opportunity to speak **is not provided on the Agenda**, and which is within the jurisdiction of the Commission. Please submit a completed speaker slip to the Authority Clerk. *Each individual speaker is limited to three (3) minutes. Applicants, groups and jurisdictions referring items to the Commission for action are limited to five (5) minutes.*

Note: Persons wishing to speak on specific items should reserve their comments until the specific item is taken up by the Commission

CONSENT AGENDA (ITEMS 1-2):

The consent agenda contains items that are routine in nature and non-controversial. Some items may be referred by a standing Board Committee or approved as part of the budget process. The matters listed under 'Consent Agenda' may be approved by one motion. Any Commission Member may remove an item for separate consideration. Items so removed will be heard before the scheduled New Business Items, unless otherwise directed by the Chair.

1. APPROVAL OF MINUTES:

RECOMMENDATION: Approve the minutes of the December 1, 2022, regular meeting.

CONSISTENCY DETERMINATIONS

2. REPORT OF DETERMINATIONS OF CONSISTENCY WITH AIRPORT LAND USE COMPATIBILITY PLANS: GILLESPIE FIELD ALUCP, 9224 FAIREN LANE, CITY OF SANTEE; 381 TOWN CENTER PARKWAY, CITY OF SANTEE; SAN DIEGO INTERNATIONAL AIRPORT AND NAVAL AIR STATION NORTH ISLAND ALUCPS, GENERAL PLAN UPDATE WITH MAXIMUM BUILDING HEIGHT INCREASES, CITY OF NATIONAL CITY:

RECOMMENDATION: Receive the report.

(Planning & Environmental Affairs: Ralph Redman, Manager, Airport Planning)

PUBLIC HEARINGS:

DRAFT - Airport Land Use Commission Agenda

Page 3 of 4

Thursday, January 5, 2023

OLD BUSINESS:

NEW BUSINESS:

COMMISSION COMMENT:

ADJOURNMENT:

Policy for Public Participation in Board, Airport Land Use Commission (ALUC), and Committee Meetings (Public Comment)

- 1) Persons wishing to address the Board, ALUC, and Committees shall submit a speaker slip prior to the initiation of the portion of the agenda containing the item to be addressed (e.g., Public Comment and General Items). Failure to submit a speaker slip shall not preclude testimony, if permission to address the Board is granted by the Chair.
- 2) The Public Comment Section at the beginning of the agenda is reserved for persons wishing to address the Board, ALUC, and Committees on any matter for which another opportunity to speak is not provided on the Agenda, and on matters that are within the jurisdiction of the Board.
- 3) Persons wishing to speak on specific items listed on the agenda will be afforded an opportunity to speak during the presentation of individual items. Persons wishing to speak on specific items should reserve their comments until the specific item is taken up by the Board, ALUC and Committees.
- 4) If many persons have indicated a desire to address the Board, ALUC and Committees on the same issue, then the Chair may suggest that these persons consolidate their respective testimonies. Testimony by members of the public on any item shall be limited to three (3) minutes per individual speaker and five (5) minutes for applicants, groups and referring jurisdictions.
- 5) Pursuant to Authority Policy 1.33 (8), recognized groups must register with the Authority Clerk prior to the meeting.

After a public hearing or the public comment portion of the meeting has been closed, no person shall address the Board, ALUC, and Committees without first obtaining permission to do so.

Additional Meeting Information

Note: This information is available in alternative formats upon request. To request an Agenda in an alternative format, or to request a sign language or oral interpreter, or an Assistive Listening Device (ALD) for the meeting, please telephone the Authority Clerk's Office at (619) 400-2550 at least three (3) working days prior to the meeting to ensure availability.

For your convenience, the agenda is also available to you on our website at www.san.org.

For those planning to attend the Commission meeting, parking is available in the public parking lot located directly to the East of the Administration Building across Winship Lane. Bring your ticket to the third-floor receptionist for validation.

You may also reach the SDCRAA Building by using public transit via the San Diego MTS System, Route 992. For route and fare information, please call the San Diego MTS at (619) 233-3004 or 511.