SAN DIEGO COUNTY REGIONAL AIRPORT AUTHORITY

C. April Boling
Chairman

Greg Cox

Jim Desmond Mark Kersey Robert T. Lloyd Paul Robinson Johanna S. Schiavoni Michael Schumacher Mark B. West

Revised 4/17/19 EXECUTIVE/FINANCE COMMITTEE and SPECIAL BOARD MEETING

AGENDA

Monday, April 22, 2019 9:00 A.M.

San Diego International Airport
SDCRAA Administration Building -- Third Floor
Board Room
3225 N. Harbor Drive
San Diego, CA 92101

Ex-Officio Board Members

Cory Binns Col. Charles B. Dockery Jacqueline Wong-Hernandez

President / CEOKimberly J. Becker

This Agenda contains a brief general description of each item to be considered. The indication of a recommended action does not indicate what action (if any) may be taken. If comments are made to the Committee without prior notice or are not listed on the Agenda, no specific answers or responses should be expected at this meeting pursuant to State law. *Please note that agenda items may be taken out of order.*

Staff Reports and documentation relating to each item of business on the Agenda are on file with the Board Services department and are available for public inspection.

***NOTE:** This Committee Meeting also is noticed as a Special Meeting of the Board to (1) foster communication among Board members in compliance with the Brown Act; and (2) preserve the advisory function of the Committee.

Board members who are not members of this Committee may attend and participate in Committee discussions. Since sometimes more than a quorum of the Board may be in attendance, to comply with the Brown Act, this Committee meeting also is noticed as a Special Meeting of the Board.

To preserve the proper function of the Committee, only members officially assigned to this Committee are entitled to vote on any item before the Committee. This Committee only has the power to review items and make recommendations to the Board. Accordingly, this Committee cannot, and will not, take any final action that is binding on the Board or the Authority, even if a quorum of the Board is present.

PLEASE COMPLETE A "REQUEST TO SPEAK" FORM PRIOR TO THE COMMENCEMENT OF THE MEETING AND SUBMIT IT TO THE AUTHORITY CLERK. PLEASE REVIEW THE POLICY FOR PUBLIC PARTICIPATION IN BOARD AND BOARD COMMITTEE MEETINGS (PUBLIC COMMENT) LOCATED AT THE END OF THE AGENDA.



Executive/Finance Committee Agenda Monday, April 22, 2019 Page 2 of 5

CALL TO ORDER:

PLEDGE OF ALLEGIANCE:

ROLL CALL:

Executive Committee

Committee Members: Boling (Chairman), Robinson, Schumacher

Finance Committee

Committee Members: Cox (Chairman), Lloyd, Schiavoni, West

NON-AGENDA PUBLIC COMMENT

Non-Agenda Public Comment is reserved for members of the public wishing to address the Committee on matters for which another opportunity to speak **is not provided on the Agenda**, and which is within the jurisdiction of the Committee. Please submit a completed speaker slip to the Authority Clerk. *Each individual speaker is limited to three (3) minutes. Applicants, groups and jurisdictions referring items to the Board for action are limited to five (5) minutes.*

Note: Persons wishing to speak on specific items should reserve their comments until the specific item is taken up by the Committee.

NEW BUSINESS:

1. APPROVAL OF MINUTES:

RECOMMENDATION: Approve the minutes of the March 25, 2019 regular meeting.

FINANCE COMMITTEE NEW BUSINESS:

2. REVIEW OF THE UNAUDITED FINANCIAL STATEMENTS FOR THE NINE MONTHS ENDED MARCH 31, 2019:

RECOMMENDATION: Forward to the Board with a recommendation for acceptance.

Presented by: Kathy Kiefer, Senior Director, Finance and Asset Management

3. REVIEW OF THE AUTHORITY'S INVESTMENT REPORT AS OF MARCH 31, 2019:

Presented by: Geoff Bryant, Manager, Airport Finance

EXECUTIVE COMMITTEE NEW BUSINESS:

4. PRE-APPROVAL OF TRAVEL REQUESTS AND APPROVAL OF BUSINESS AND TRAVEL EXPENSE REIMBURSEMENT REQUESTS FOR BOARD MEMBERS, THE PRESIDENT/CEO, THE CHIEF AUDITOR AND GENERAL COUNSEL:

RECOMMENDATION: Pre-approve travel requests and approve Business and Travel Expense Reimbursement Requests.

Presented by: Tony R. Russell, Director, Board Services/Authority Clerk

REVIEW OF FUTURE AGENDAS:

- 5. REVIEW OF THE DRAFT AGENDA FOR THE MAY 2, 2019 BOARD MEETING: Presented by: Kimberly J. Becker, President/CEO
- 6. REVIEW OF THE DRAFT AGENDA FOR THE MAY 2, 2019 AIRPORT LAND USE COMMISSION MEETING:

Presented by: Kimberly J. Becker, President/CEO

CLOSED SESSION:

7. CONFERENCE WITH LEGAL COUNSEL – ANTICIPATED LITIGATION:

(Significant exposure to litigation pursuant to paragraph (2) of subdivision (d) of Cal. Gov. Code §54956.9)

Number of potential cases: 1

8. CONFERENCE WITH REAL PROPERTY NEGOTIATORS: (Cal. Gov. Code §54956.8)

Property: Airline Operating and Lease Agreement - San Diego International Airport.

Agency Negotiator: Kimberly Becker, Scott Brickner, John Dillon, Kathy Kiefer, Amy Gonzalez.

Negotiating Parties: Alaska Airlines, Allegiant Airlines, American Airlines, British Airways, Delta Airlines, FedEx, JetBlue Airlines, Southwest Airlines, United Airlines.

Under Negotiation: price and terms of payment.

 CONFERENCE WITH LABOR NEGOTIATOR: (Labor negotiations pursuant to Cal. Gov. Code §54957.6)

Authority Designated Negotiators: Kimberly Becker, Amy Gonzalez; Lee Kaminetz; Angela Shafer-Payne; Scott Brickner; Kurt Gering; Rod Betts, Paul Pleven Sullivan & Connaughton LLP.

Employee Organization: Teamsters 911

The purpose of this closed session meeting is to review the Authority's position and instruct the Authority's designated representatives in negotiations with the recognized employee organization on employee benefits.

Executive/Finance Committee Agenda Monday, April 22, 2019 Page 4 of 5

REPORT ON CLOSED SESSION:

COMMITTEE MEMBER COMMENTS:

ADJOURNMENT:

Policy for Public Participation in Board, Airport Land Use Commission (ALUC), and Committee Meetings (Public Comment)

- 1) Persons wishing to address the Board, ALUC, and Committees shall complete a "Request to Speak" form prior to the initiation of the portion of the agenda containing the item to be addressed (e.g., Public Comment and General Items). Failure to complete a form shall not preclude testimony, if permission to address the Board is granted by the Chair.
- 2) The Public Comment Section of the agenda is reserved for persons wishing to address the Board, ALUC, and Committees on any matter for which another opportunity to speak is not provided on the Agenda, and on matters that are within the jurisdiction of the Board.
- 3) Persons wishing to speak on specific items listed on the agenda will be afforded an opportunity to speak during the presentation of individual items. Persons wishing to speak on specific items should reserve their comments until the specific item is taken up by the Board, ALUC and Committees.
- 4) If many persons have indicated a desire to address the Board, ALUC and Committees on the same issue, then the Chair may suggest that these persons consolidate their respective testimonies. Testimony by members of the public on any item shall be limited to three (3) minutes per individual speaker and five (5) minutes for applicants, groups and referring jurisdictions.
- 5) Pursuant to Authority Policy 1.33 (8), recognized groups must register with the Authority Clerk prior to the meeting.
- 6) After a public hearing or the public comment portion of the meeting has been closed, no person shall address the Board, ALUC, and Committees without first obtaining permission to do so.

Additional Meeting Information

NOTE: This information is available in alternative formats upon request. To request an Agenda in an alternative format, or to request a sign language or oral interpreter, or an Assistive Listening Device (ALD) for the meeting, please telephone the Authority Clerk's Office at (619) 400-2400 at least three (3) working days prior to the meeting to ensure availability.

For your convenience, the agenda is also available to you on our website at www.san.org.

For those planning to attend the Board meeting, parking is available in the public parking lot located directly in front of the SDCRAA Administration Building. Bring your ticket to the third floor receptionist for validation.

You may also reach the SDCRAA Administration Building by using public transit via the San Diego MTS system, Route 992. For route and fare information, please call the San Diego MTS at (619) 233-3004 or 511.

DRAFT

SAN DIEGO COUNTY REGIONAL AIRPORT AUTHORITY EXECUTIVE AND FINANCE COMMITTEE MEETING MINUTES MONDAY, MARCH 25, 2019 BOARD ROOM

<u>CALL TO ORDER:</u> Chairman Boling called the Executive and Finance Committee Meeting to order at 9:01 a.m., on Monday, March 25, 2019, in the Board Room of the San Diego International Airport, Administration Building, 3225 N Harbor Drive, San Diego, CA 92101.

PLEDGE OF ALLEGIANCE: Board Member West led the Pledge of Allegiance.

ROLL CALL:

Executive Committee

Present: Committee Members: Boling (Chairman), Robinson,

Schumacher

Absent: Committee Members: None

Finance Committee

Present: Committee Members: Lloyd, Schiavoni, West

Absent: Committee Members: Cox

Also Present: Angela Shafer-Payne, Vice President/COO; Amy Gonzalez, General

Counsel; Tony R. Russell, Director, Board Services/Authority Clerk;

Martha Morales, Assistant Authority Clerk I

NON-AGENDA PUBLIC COMMENT:

BRAD BARNUM, SAN DIEGO, representing Associated General Contractors, spoke in opposition of a Project Labor Agreement and requested the consideration of a workshop.

PETE SAUCEDO, SPRING VALLEY, representing Associated General Contractors, spoke in opposition of government mandated Project Labor Agreements.

NEW BUSINESS:

1. APPROVAL OF MINUTES:

RECOMMENDATION: Approve the minutes of the February 25, 2019 regular meeting.

ACTION: Moved by Board Member Robinson and seconded by Board Member Schumacher to approve staff's recommendation. Motion carried unanimously.

FINANCE COMMITTEE NEW BUSINESS:

2. REVIEW OF THE UNAUDITED FINANCIAL STATEMENTS FOR THE EIGHT MONTHS ENDED FEBRUARY 28, 2019:

Kathy Kiefer, Senior Director, Finance and Asset Management, provided a presentation on the Review of the Unaudited Financial Statements for the Eight Months Ended February 28, 2019, that included Enplanements, Gross Landing Weight Units, Operating Revenue, Operating Expenses, Net Operating Income, Nonoperating Revenue & Expenses, and Statements of Net Position.

3. REVIEW OF THE AUTHORITY'S INVESTMENT REPORT AS OF FEBRUARY 28, 2019:

Geoff Bryant, Manager, Airport Finance, provided a presentation on the Authority's Investment Report as of February 28, 2019, that included Portfolio Characteristics, Sector Distribution, Quality & Maturity Distribution, Investment Performance, and Bond Proceeds.

EXECUTIVE COMMITTEE NEW BUSINESS:

4. PRE-APPROVAL OF TRAVEL REQUESTS AND APPROVAL OF BUSINESS AND TRAVEL EXPENSE REIMBURSEMENT REQUESTS FOR BOARD MEMBERS, THE PRESIDENT/CEO, THE CHIEF AUDITOR AND GENERAL COUNSEL:

RECOMMENDATION: Pre-approve Travel Requests and approve Business and Travel Expense Reimbursement Requests.

ACTION: Moved by Board Member Robinson and seconded by Board Member Schumacher to approve staff's recommendation. Motion carried unanimously.

REVIEW OF FUTURE AGENDAS

5. REVIEW OF THE DRAFT AGENDA FOR THE APRIL 4, 2019 BOARD MEETING:

Angela Shafer-Payne, Vice President/COO, provided an overview of the draft agenda for the April 4, 2019, Board meeting. She requested that two New Business items would be added for the 1) Adoption of a Resolution and Authorizing the President/CEO to Negotiate and Execute a Third Amendment to the Rental Car Center Bus Operations Agreement with SP Plus; and 2) Airport Development Plan Update with Possible Action Regarding a Project Labor Agreement.

6. REVIEW OF THE DRAFT AGENDA FOR THE APRIL 4, 2019 AIRPORT LAND USE COMMISSION MEETING:

Angela Shafer-Payne, Vice President/COO, provided an overview of the draft agenda for the April 4, 2019 ALUC meeting. She requested that Item 3, Consistency Determination - Fallbrook Community Airpark Airport Land Use Compatibility Plan - Peppertree Park Villages 9 & 10 would be removed from the draft agenda.

In response to Chairman Boling's inquiry regarding whether the item pulled was being delayed for a period of time, Dennis Probst, Vice President/CDO, stated that the County and the Developer are hoping to agree on a development plan that would be deemed consistent and that if they are successful, the item would come back as part of a report of consistency.

WORKSHOP

7. REVIEW PROPOSED AMENDMENTS TO AUTHORITY CODES AND POLICIES:

Tony R. Russell, Director, Board Services/Authority Clerk, provided a presentation with a summary of the amendments to Authority Codes 1.03, 1.12, 1.18, 2.06, 2.09, 6.01, 7.02, 7.03, 7.04, 7.05, 7.06, 7.07, 7.08, 7.09, 7.10, 7.11, 7.30, 7.41, 8.12, and Policies 1.03, 1.32, 1.50, 2.01, 4.40, as well as repealing Code 7.40. Mr. Russell stated that Article 9 regarding Ground Transportation is being held until the Ground Transportation Ad Hoc Committee completes their work and once that is ready to be presented; any remaining Codes and Policies would be presented at the same time.

At Board Member Schiavoni's request, Amy Gonzalez, General Counsel, stated she would provide all Board Members with the Schedule of Fines identified in Code 6.01.

Chairman Boling requested that the remaining Codes and Policies be presented when they are ready.

RECOMMENDATION: Review proposed amendments, provide possible direction to staff, and forward to the Board with a recommendation for approval.

ACTION: Moved by Board Member Robinson and seconded by Board Member Schumacher to approve staff's recommendation. Motion carried unanimously.

<u>CLOSED SESSION:</u> The Committee recessed into Closed Session at 9:41 a.m. to discuss Items 8 and 9.

8. CONFERENCE WITH LEGAL COUNSEL - ANTICIPATED LITIGATION:

(Significant exposure to litigation pursuant to paragraph (2) of subdivision (d) of Cal. Gov. Code §54956.9)

Number of potential cases: 1

9. CONFERENCE WITH REAL PROPERTY NEGOTIATORS:

Property: Airline Operating and Lease Agreement - San Diego International Airport Agency Negotiator: Kim Becker, Scott Brickner, John Dillon, Kathy Kiefer, Amy Gonzalez Negotiating Parties: Alaska Airlines, Allegiant Airlines, American Airlines, British Airways, Delta Airlines, FedEx, JetBlue Airlines, Southwest Airlines, United Airlines

Under Negotiation: price and terms of payment

DRAFT - Executive/Finance Committee Meeting Minutes Monday, March 25, 2019 Page 4 of 4

REPORT ON CLOSED SESSION: The Board adjourned out of Closed Session at 10:30 a.m. There was no reportable action.

COMMITTEE MEMBER COMMENTS: None.

ADJOURNMENT: The meeting adjourned at 10:30 a.m.

APPROVED BY A MOTION OF THE SAN DIEGO COUNTY REGIONAL AIRPORT AUTHORITY EXECUTIVE COMMITTEE THIS 22ND DAY OF APRIL, 2019.

	ATTEST:
APPROVED AS TO FORM:	TONY R. RUSSELL DIRECTOR, BOARD SERVICES/ AUTHORITY CLERK
AMY GONZALEZ GENERAL COUNSEL	

SAN DIEGO COUNTY REGIONAL AIRPORT AUTHORITY Statements of Revenues, Expenses, and Changes in Net Position For the Month Ended March 31, 2019 (Unaudited)

Part				Variance Favorable	%	Dulou
Departing revenues:		Budget	Actual			
Autonome	Operating revenues:		7100001	(Gillarorabio)		Tour
Altrard parking Fees 268,639 288,859 20,265 284, 20,267 33 284,6713 284,	•					
All control parking Fees	Landing fees	\$ 2,297,656	\$ 2,043,734	\$ (253,922)	(11)%	\$ 1.368.347
Building rentals 5,987,327 5,886,388 (118,339) (2)% 2,746,806 CUPPS Support Charges 114,720 114,723 3 - 17,7212 CUbre avaitor revenue 114,076 114,723 3 - 17,7212 CUbre avaitor revenue 114,076 114,723 3 - 17,7212 CUbre avaitor revenue 114,076 114,723 3,573 2% 14,886 14,888 14,888 14,888 14,888 14,888 14,888 14,888 14,888 14,888 18,987 18,987 2% 2,494,781 18,987 2,4	Aircraft parking Fees					
Security surcharge						
CUPPS Support Charges						
Cheer aviation revenue					-	
Terminal rono-airline	,,		•		18%	
Terminal concessions	Terminal rent non-airline		•			
Rental car license fees	Terminal concessions		·			
Renate care recovery	Rental car license fees					
License fees other	Rental car center cost recovery					
Parting revenue 3,970,758 3,886,291 (84,467) (2)% 3,796,893 Ground transportation permits and citations 1,300,149 1,370,793 70,844 5% 784,841 670 784,441 784,481 78						
Ground transportation permits and citations 1,300,149 1,370,793 70,644 5% 784,841 Ground rentals 1,661,336 1,730,610 69,274 4% 1,648,488 Cher operating revenue 63,761 136,103 72,342 113% 126,356 Total operating revenues 24,694,014 23,771,910 (92,104) (4)% 21,754,610 Operating expenues: Salaries and benefits 3,932,306 3,828,309 103,997 3% 5,049,889 Contractual services 4,102,202 3,741,228 360,974 9% 3,896,134 Safety and security 2,566,879 2,553,482 33,397 1% 3,006,653 Space rental 49,063 484,055 16,010 1,001 1,001 1,001 1,001 1,001 1,001 1,001 1,001 1,001 1,001 1,001 1,001 1,001 1,007 1,001 1,002 1,001 1,007 1,001 1,007 1,001 1,007 1,001 1,007	Parking revenue	·				
Ground rentals 1,681,336 1,730,610 69,274 4% 1,648,488 Grant reimbursements 81,050 30,799 50,515 62,79 24,600 Other operating revenue 63,761 138,103 72,342 113% 126,356 Total operating revenues 24,694,014 23,771,910 932,100 (4)% 21,754,610 Operating expenses: 3323,006 3,828,309 103,997 3% 5,049,889 Contractual services 41,02,202 3,741,228 33,397 1% 3,966,53 Safety and security 2,586,879 2,553,482 33,397 1% 3,966,53 Space rental 4849,663 848,055 1,008 - 848,547 Utilities 1,040,848 1,007,930 32,918 16% 1,070,031 Maintenance 1,186,177 974,274 211,903 18% 1,222,646 Equipment and systems 20,572 41,482 (20,910) (102)% 61,747 Materials and supplies 57,226 3						
Grant reimbursements 81,050 30,799 (50,251) (62)% 24,800 Other operating revenue 63,761 136,103 72,342 113% 126,365 Total operating revenues 24,694,014 23,771,910 (92,104) (4)% 21,754,610 Operating expenses: Salaries and benefits 3,932,306 3,828,309 103,997 3% 5,049,889 Contractual services 4,102,202 3,741,228 360,974 9% 3,806,535 Safety and security 2,568,879 2,553,482 33,397 1% 3,066,535 Space rental 484,063 1,007,930 32,918 1% 1,070,031 Maintenance 1,186,177 974,274 211,903 18% 1,022,484 Equipment and systems 20,572 41,482 (20,910) (102)% 61,747 Materials and supplies 57,226 32,94 25,132 4% 55,968 Insurance 94,646 91,171 3,475 4% 16,262 <						
Other operating revenues 63,761 136,103 72,342 113% 126,366 Total operating revenues 24,694,014 23,771,910 (922,104) (4)% 21,754,610 Operating expenses: Salaries and benefits 3,932,306 3,828,309 103,997 3% 5,049,889 Contractual services 4,102,202 3,741,228 360,974 9% 3,936,635 Space rental 849,063 848,055 1,008 1,08 4,007,030 32,918 16% 1,070,031 Maintenance 1,186,177 974,274 211,903 18% 1,222,464 Equipment and systems 20,572 41,482 (20,910) (102)% 61,776 Materials and supplies 57,226 32,094 25,132 44% 55,696 Insurance 94,646 91,171 3,475 4% 142,628 Employee development and support 198,088 115,975 82,113 41% 100,822 Eugipment rentals and repairs 367,616 374,888	Grant reimbursements					
Total operating revenues 24,694,014 23,771,910 (922,104) (4% 21,754,610 Operating expenses: Salaries and benefits 3,932,306 3,828,309 103,997 3% 5,049,889 Contractual services 4,102,202 3,741,228 360,974 9% 3,896,134 Safety and security 2,586,879 2,553,482 33,397 1% 3,046,537 Space rental 849,063 848,055 1,008 - 848,647 Utilities 1,104,048 1,007,930 32,918 16% 1,070,031 Maintenance 1,186,177 974,274 211,903 18% 1,222,464 Equipment and systems 20,572 41,482 (20,010) (102)% 61,747 Materials and supplies 57,226 32,094 25,132 44% 55,696 Insurance 9,65 1,616 9,837 7,542 52% 442,628 Buisness development and support 145,261 69,837 75,424 52% 142,628 Equipme	Other operating revenue					
Salaries and benefits 3,932,306 3,828,309 103,997 3% 5,049,889 Contractual services 4,102,202 3,741,228 360,974 9% 3,896,134 Safety and security 2,586,879 2,553,482 333,37 1% 3,306,653 Space rental 849,063 848,055 1,008 - 848,547 Utilities 1,040,848 1,007,930 32,918 16% 1,070,031 Maintenance 1,186,177 974,274 211,903 18% 1,222,464 Equipment and systems 20,572 41,482 (20,910) (102)% 61,747 Materials and supplies 57,226 32,094 25,132 44% 55,696 Insurance 94,646 91,171 3,475 4% 87,166 Employee development and support 145,261 69,837 75,424 52% 144,2628 Business development end support 198,088 115,975 82,113 41% 100,882 Equipment rentals and repairs 367,616 374,468 (6,852) (2)% 321,423 Total operating expenses 4,455,943 4,743,471 287,528 6,602,336 (6,002,336) (7,306,336) (7,306,336) (7,306,336) (7,306,336) (7,306,336,336) (7,306,336,336) (7,306,336,336,336) (7,306,336,336,336) (7,306,336,336,336) (7,306,336,336,336) (7,306,336,336,336,336,336,336,336,336,336	Total operating revenues					
Salaries and benefits 3,932,306 3,828,309 103,997 3% 5,049,889 Contractual services 4,102,202 3,741,228 360,974 9% 3,886,134 Safety and security 2,586,879 2,553,482 33,397 1% 3,306,653 Space rental 849,063 848,055 1,008 - 848,654 Utilities 1,040,848 1,007,930 32,918 16% 1,070,031 Maintenance 1,186,177 974,274 211,903 18% 1,222,464 Equipment and systems 20,572 41,482 (20,910) (102)% 61,747 Materials and supplies 57,226 32,094 25,132 44% 87,156 Employee development and support 145,261 69,837 75,424 52% 142,628 Business development 198,088 115,975 82,113 41% 100,882 Equipment rentals and repairs 367,616 374,468 (6,852) (2)% 321,423 Total operating revenue (expenses) 4,8						
Contractual services 4,102,202 3,741,228 360,974 9% 3,896,134 Safety and security 2,566,879 2,553,482 33,397 1% 3,096,653 Space rental 849,063 848,055 1,008 - 848,547 Utilifies 1,040,848 1,007,930 32,918 16% 1,070,031 Maintenance 1,186,177 974,274 211,903 18% 1,222,464 Equipment and systems 20,572 41,482 (20,910) (102)% 61,747 Materials and supplies 57,226 32,094 25,132 44% 56,596 Insurance 94,646 91,171 3,475 4% 87,156 Employee development and support 145,261 69,837 75,424 52% 142,628 Business development 198,088 115,975 82,113 41% 100,882 Equipment rentals and repairs 367,616 374,468 (6,852) (2)% 32,1423 Total operating expenses 4,458,884 13,678,30	· · · · · · · · · · · · · · · · · · ·					
Safety and security 2,586,879 2,553,422 33,397 1% 3,306,653 Space rental 849,063 848,055 1,008 - 848,547 Utilities 1,040,848 1,007,930 32,918 16% 1,070,031 Maintenance 1,186,177 974,274 211,903 18% 1,222,464 Equipment and systems 20,572 41,482 (20,910) (102)% 61,747 Materials and supplies 57,226 32,094 25,132 44% 55,596 Insurance 94,646 91,171 3,475 4% 87,156 Employee development and support 145,281 69,837 75,424 52% 142,6288 Business development 198,088 115,975 82,113 41% 100,882 Equipment rentals and repairs 367,616 374,488 (6,852) (2)% 321,423 Total operating expenses 41,580,884 13,678,305 902,579 6% 16,163,250 Operaciting revenue (expenses): 57 4						5,049,889
Space rental 849,063 848,055 1,008 848,547 Utilities 1,040,848 1,007,930 32,918 16% 1,070,031 Maintenance 1,186,177 974,274 211,903 18% 1,202,464 Equipment and systems 20,572 41,482 (20,910) (102)% 61,747 Materials and supplies 57,226 32,094 25,132 44% 55,696 Insurance 94,646 91,171 3,475 4% 87,156 Employee development and support 198,088 115,975 82,113 41% 100,882 Equipment rentals and repairs 367,616 374,468 (6,852) (2)% 321,423 Total operating expenses 14,580,884 13,678,305 902,579 6% 16,163,250 Depreciation 9,705,092 9,705,092 - - 11,594,296 Operating income (loss) 408,038 388,513 (19,525) 5% (6,002,936) Nonoperating revenue (expenses): 20,000 27,000					9%	3,896,134
Utilities 1,040,848 1,007,930 32,918 16% 1,070,031 Maintenance 1,186,177 974,274 211,903 18% 1,222,464 Equipment and systems 20,572 41,482 (20,910) (102)% 61,747 Materials and supplies 57,226 32,094 25,132 44% 55,696 Insurance 94,646 91,171 3,475 4% 87,156 Employee development and support 145,261 69,837 75,424 52% 142,628 Business development 198,088 11,575 82,113 41% 100,882 Equipment rentals and repairs 367,616 374,468 (6,852) (2)% 321,423 Total operating expenses 14,580,884 13,678,305 902,579 6% 16,163,250 Depreciation 9,705,092 9,705,092 - - - 11,594,296 Operating income (loss) 408,038 388,513 (19,525) 5% (6,002,336) Nonoperating revenue (expenses) <					1%	3,306,653
Maintenance 1,186,177 974,274 211,903 18% 1,222,464 Equipment and systems 20,572 41,482 (20,910) (102)% 61,747 Materials and supplies 57,226 32,094 25,132 44% 55,696 Insurance 94,646 91,171 3,475 4% 87,156 Employee development and support 145,261 69,837 75,424 52% 142,628 Business development 198,088 115,975 82,113 41% 100,882 Equipment rentals and repairs 367,616 374,468 (6,852) (2)% 321,423 Total operating expenses 145,580,884 13,678,305 902,579 6% 16,163,250 Depreciation 9,705,092 9,705,092 - - 11,594,296 Operating income (loss) 408,038 388,513 (19,525) 5% (6,002,936) Nonoperating revenue (expenses): 20 - - 11,594,296 Customer facility charges (Rental Car Center) 3,749,651	·				-	848,547
Equipment and systems 20,572 41,482 (20,910) (102)% 61,747 Materials and supplies 57,226 32,094 25,132 44% 55,696 Insurance 94,646 91,171 3,475 4% 87,156 Employee development and support 145,261 69,837 75,424 52% 142,628 Business development 198,088 115,975 82,113 44% 100,882 Equipment rentals and repairs 367,616 374,468 (6,852) (2)% 321,423 Total operating expenses 14,580,884 13,678,305 902,579 6% 16,163,250 Depreciation 9,705,092 9,705,092 - - - 11,594,296 Operating income (loss) 408,038 388,513 (19,525) 5% (6,002,936) Nonoperating revenue (expenses): Passenger facility charges 4,455,943 4,743,471 287,528 6% 4,634,846 Customer facility charges (Rental Car Center) 3,749,651 3,753,278 3,6						
Materials and supplies 57,226 32,094 25,132 44% 55,696 Insurance 94,646 91,171 3,475 4% 87,156 Employee development and support 145,261 69,837 75,424 52% 142,628 Business development 198,088 115,975 82,113 41% 100,882 Equipment rentals and repairs 367,616 374,468 (6,852) (2)% 321,423 Total operating expenses 14,580,884 13,678,305 902,579 6% 16,163,250 Depreciation 9,705,092 9,705,092 - - 11,594,296 Operating income (loss) 408,038 388,513 (19,525) 5% 16,002,936 Nonoperating revenue (expenses): V V 287,528 6% 4,634,846 Customer facility charges (Rental Car Center) 3,749,651 3,753,278 3,627 0% 3,623,398 Quieter Home Program (366,560) (278,067) 88,493 (24)% (537,378) Interest					18%	1,222,464
Insurance						
Employee development and support 145,261 69,837 75,424 52% 142,628 Business development 198,088 115,975 82,113 41% 100,882 Equipment rentals and repairs 367,616 374,468 (6,852) (2)% 321,423 Total operating expenses 14,580,884 13,678,305 902,579 6% 16,163,250 Depreciation 9,705,092 9,705,092 - - 11,594,296 Operating income (loss) 408,038 388,513 (19,525) 5% (6,002,936) Nonoperating revenue (expenses): 8,455,943 4,743,471 287,528 6% 4,634,846 Customer facility charges (Rental Car Center) 3,749,651 3,753,278 3,627 0% 3,623,398 Quieter Home Program (366,560) (278,067) 88,493 (24)% (537,378) Interest income 1,150,812 1,330,004 179,192 16% 1,387,206 BAB interest rebate 385,935 390,515 4,580 1% 6,208,378) <						55,696
Business development 198,088 115,975 82,113 41% 100,882 Equipment rentals and repairs 367,616 374,468 (6,852) (2)% 321,423 Total operating expenses 14,580,884 13,678,305 902,579 6% 16,163,250 Depreciation Operating income (loss) 9,705,092 9,705,092 - - 11,594,296 Operating revenue (expenses): 408,038 388,513 (19,525) 5% (6,002,936) Nonoperating revenue (expenses): 4,455,943 4,743,471 287,528 6% 4,634,846 Customer facility charges (Rental Car Center) 3,749,651 3,753,278 3,627 0% 3,623,398 Quieter Home Program (366,560) (278,067) 88,493 (24)% (537,378) Interest income 1,150,812 1,330,004 179,192 16% 1,387,206 BAB interest rebate 385,935 390,515 4,580 1% (6,208,378) Bond amortization costs 473,366 473,366 - - 487,117					4%	87,156
Equipment rentals and repairs 367,616 374,468 (6,852) (2)% 321,423 Total operating expenses 14,580,884 13,678,305 902,579 6% 16,163,250 Depreciation 9,705,092 9,705,092 - 11,594,296 Operating income (loss) 408,038 388,513 (19,525) 5% (6,002,936) Nonoperating revenue (expenses): Passenger facility charges 4,455,943 4,743,471 287,528 6% 4,634,846 Customer facility charges (Rental Car Center) 3,749,651 3,753,278 3,627 0% 3,623,398 Quieter Home Program (366,560) (278,067) 88,493 (24)% (537,378) Interest income 1,150,812 1,330,004 179,192 16% 1,387,206 BAB interest rebate 385,935 390,515 4,580 1% 388,849 Interest expense (6,679,433) (6,721,541) (42,108) 1% (6,208,378) Bond amortization costs 473,366 473,366 - 487,117 Other nonoperating income (expenses) - 1,872,672 1,872,672 322,129 Nonoperating revenue, net 3,169,714 5,563,698 2,393,984 76% 4,097,789 Capital grant contributions 203,778 474,445 270,667 133% 527,793 Capital grant contributions 203,778 474,445 270,667 133% 527,793						142,628
Depreciation	·					100,882
Depreciation				(6,852)	(2)%	
Operating income (loss) 408,038 388,513 (19,525) 5% (6,002,936) Nonoperating revenue (expenses): Passenger facility charges 4,455,943 4,743,471 287,528 6% 4,634,846 Customer facility charges (Rental Car Center) 3,749,651 3,753,278 3,627 0% 3,623,398 Quieter Home Program (366,560) (278,067) 88,493 (24)% (537,378) Interest income 1,150,812 1,330,004 179,192 16% 1,387,206 BAB interest rebate 385,935 390,515 4,580 1% 388,849 Interest expense (6,679,433) (6,721,541) (42,108) 1% (6,208,378) Bond amortization costs 473,366 473,366 - - 487,117 Other nonoperating income (expenses) - 1,872,672 1,872,672 - 322,129 Nonoperating revenue, net 3,169,714 5,563,698 2,393,984 76% 4,097,789 Change in net position before capital grant contributions 3,577,752 5,952,211 <td>Total operating expenses</td> <td>14,580,884</td> <td>13,678,305</td> <td>902,579</td> <td>6%</td> <td>16,163,250</td>	Total operating expenses	14,580,884	13,678,305	902,579	6%	16,163,250
Operating income (loss) 408,038 388,513 (19,525) 5% (6,002,936) Nonoperating revenue (expenses): Passenger facility charges 4,455,943 4,743,471 287,528 6% 4,634,846 Customer facility charges (Rental Car Center) 3,749,651 3,753,278 3,627 0% 3,623,398 Quieter Home Program (366,560) (278,067) 88,493 (24)% (537,378) Interest income 1,150,812 1,330,004 179,192 16% 1,387,206 BAB interest rebate 385,935 390,515 4,580 1% 388,849 Interest expense (6,679,433) (6,721,541) (42,108) 1% (6,208,378) Bond amortization costs 473,366 473,366 - - 487,117 Other nonoperating income (expenses) - 1,872,672 1,872,672 - 322,129 Nonoperating revenue, net 3,169,714 5,563,698 2,393,984 76% 4,097,789 Change in net position before capital grant contributions 3,577,752 5,952,211 <td>Depreciation</td> <td>9 705 092</td> <td>9 705 092</td> <td></td> <td></td> <td>11 504 206</td>	Depreciation	9 705 092	9 705 092			11 504 206
Nonoperating revenue (expenses): Passenger facility charges 4,455,943 4,743,471 287,528 6% 4,634,846 Customer facility charges (Rental Car Center) 3,749,651 3,753,278 3,627 0% 3,623,398 Quieter Home Program (366,560) (278,067) 88,493 (24)% (537,378) Interest income 1,150,812 1,330,004 179,192 16% 1,387,206 BAB interest rebate 385,935 390,515 4,580 1% 388,849 Interest expense (6,679,433) (6,721,541) (42,108) 1% (6,208,378) Bond amortization costs 473,366 473,366 - - 487,117 Other nonoperating income (expenses) - 1,872,672 1,872,672 - 322,129 Nonoperating revenue, net 3,169,714 5,563,698 2,393,984 76% 4,097,789 Change in net position before capital grant contributions 3,577,752 5,952,211 2,374,459 (66)% (1,905,147) Capital grant contributions 203,778 474,445 270,667 133% 527,793	•			(19 525)	50/	
Passenger facility charges 4,455,943 4,743,471 287,528 6% 4,634,846 Customer facility charges (Rental Car Center) 3,749,651 3,753,278 3,627 0% 3,623,398 Quieter Home Program (366,560) (278,067) 88,493 (24)% (537,378) Interest income 1,150,812 1,330,004 179,192 16% 1,387,206 BAB interest rebate 385,935 390,515 4,580 1% 388,849 Interest expense (6,679,433) (6,721,541) (42,108) 1% (6,208,378) Bond amortization costs 473,366 473,366 - - 487,117 Other nonoperating income (expenses) - 1,872,672 1,872,672 - 322,129 Nonoperating revenue, net 3,169,714 5,563,698 2,393,984 76% 4,097,789 Change in net position before capital grant contributions 3,577,752 5,952,211 2,374,459 (66)% (1,905,147) Capital grant contributions 203,778 474,445 270,667 133% 527,793	operating moonie (1999)	400,000	300,313	(13,323)	J /0	(0,002,930)
Passenger facility charges 4,455,943 4,743,471 287,528 6% 4,634,846 Customer facility charges (Rental Car Center) 3,749,651 3,753,278 3,627 0% 3,623,398 Quieter Home Program (366,560) (278,067) 88,493 (24)% (537,378) Interest income 1,150,812 1,330,004 179,192 16% 1,387,206 BAB interest rebate 385,935 390,515 4,580 1% 388,849 Interest expense (6,679,433) (6,721,541) (42,108) 1% (6,208,378) Bond amortization costs 473,366 473,366 - - 487,117 Other nonoperating income (expenses) - 1,872,672 1,872,672 - 322,129 Nonoperating revenue, net 3,169,714 5,563,698 2,393,984 76% 4,097,789 Change in net position before capital grant contributions 3,577,752 5,952,211 2,374,459 (66)% (1,905,147) Capital grant contributions 203,778 474,445 270,667 133% 527,793	Nonoperating revenue (expenses):					
Customer facility charges (Rental Car Center) 3,749,651 3,753,278 3,627 0% 3,623,398 Quieter Home Program (366,560) (278,067) 88,493 (24)% (537,378) Interest income 1,150,812 1,330,004 179,192 16% 1,387,206 BAB interest rebate 385,935 390,515 4,580 1% 388,849 Interest expense (6,679,433) (6,721,541) (42,108) 1% (6,208,378) Bond amortization costs 473,366 473,366 - - 487,117 Other nonoperating income (expenses) - 1,872,672 - 322,129 Nonoperating revenue, net 3,169,714 5,563,698 2,393,984 76% 4,097,789 Change in net position before capital grant contributions 3,577,752 5,952,211 2,374,459 (66)% (1,905,147) Capital grant contributions 203,778 474,445 270,667 133% 527,793		4.455.943	4.743.471	287.528	6%	4 634 846
Quieter Home Program (366,560) (278,067) 88,493 (24)% (537,378) Interest income 1,150,812 1,330,004 179,192 16% 1,387,206 BAB interest rebate 385,935 390,515 4,580 1% 388,849 Interest expense (6,679,433) (6,721,541) (42,108) 1% (6,208,378) Bond amortization costs 473,366 473,366 - - 487,117 Other nonoperating income (expenses) - 1,872,672 - 322,129 Nonoperating revenue, net 3,169,714 5,563,698 2,393,984 76% 4,097,789 Change in net position before capital grant contributions 3,577,752 5,952,211 2,374,459 (66)% (1,905,147) Capital grant contributions 203,778 474,445 270,667 133% 527,793						
Interest income 1,150,812 1,330,004 179,192 16% 1,387,206 BAB interest rebate 385,935 390,515 4,580 1% 388,849 Interest expense (6,679,433) (6,721,541) (42,108) 1% (6,208,378) Bond amortization costs 473,366 473,366 - - 487,117 Other nonoperating income (expenses) - 1,872,672 - 322,129 Nonoperating revenue, net 3,169,714 5,563,698 2,393,984 76% 4,097,789 Change in net position before capital grant contributions 3,577,752 5,952,211 2,374,459 (66)% (1,905,147) Capital grant contributions 203,778 474,445 270,667 133% 527,793						
BAB interest rebate 385,935 390,515 4,580 1% 388,849 Interest expense (6,679,433) (6,721,541) (42,108) 1% (6,208,378) Bond amortization costs 473,366 473,366 - - 487,117 Other nonoperating income (expenses) - 1,872,672 - 322,129 Nonoperating revenue, net 3,169,714 5,563,698 2,393,984 76% 4,097,789 Change in net position before capital grant contributions 3,577,752 5,952,211 2,374,459 (66)% (1,905,147) Capital grant contributions 203,778 474,445 270,667 133% 527,793	<u> </u>					
Interest expense (6,679,433) (6,721,541) (42,108) 1% (6,208,378) Bond amortization costs 473,366 473,366 - - 487,117 Other nonoperating income (expenses) - 1,872,672 1,872,672 - 322,129 Nonoperating revenue, net 3,169,714 5,563,698 2,393,984 76% 4,097,789 Change in net position before capital grant contributions 3,577,752 5,952,211 2,374,459 (66)% (1,905,147) Capital grant contributions 203,778 474,445 270,667 133% 527,793						
Bond amortization costs 473,366 473,366 - - 487,117 Other nonoperating income (expenses) - 1,872,672 1,872,672 - 322,129 Nonoperating revenue, net 3,169,714 5,563,698 2,393,984 76% 4,097,789 Change in net position before capital grant contributions 3,577,752 5,952,211 2,374,459 (66)% (1,905,147) Capital grant contributions 203,778 474,445 270,667 133% 527,793						
Other nonoperating income (expenses) - 1,872,672 1,872,672 - 322,129 Nonoperating revenue, net 3,169,714 5,563,698 2,393,984 76% 4,097,789 Change in net position before capital grant contributions 3,577,752 5,952,211 2,374,459 (66)% (1,905,147) Capital grant contributions 203,778 474,445 270,667 133% 527,793	·	'	, , , , , , , , , , , , , , , , , , , ,	(12,100)	-	
Nonoperating revenue, net 3,169,714 5,563,698 2,393,984 76% 4,097,789 Change in net position before capital grant contributions 3,577,752 5,952,211 2,374,459 (66)% (1,905,147) Capital grant contributions 203,778 474,445 270,667 133% 527,793		-		1.872.672	_	
Change in net position before capital grant contributions 3,577,752 5,952,211 2,374,459 (66)% (1,905,147) Capital grant contributions 203,778 474,445 270,667 133% 527,793		3,169,714			76%	
Capital grant contributions 203,778 474,445 270,667 133% 527,793						
	Capital grant contributions					
	Change in net position	\$ 3,781,530				

SAN DIEGO COUNTY REGIONAL AIRPORT AUTHORITY Statements of Revenues, Expenses, and Changes in Net Position For the Nine Months Ended March 31, 2019 and 2018 (Unaudited)

			Variance Favorable	%		Prior
• 1	Budget	Actual	(Unfavorable)	Change		Year
Operating revenues:						
Aviation revenue:						
Landing fees	\$ 20,442,335	\$ 20,426,922	\$ (15,413)	-	\$	19,724,591
Aircraft parking fees	2,417,345	2,604,789	187,444	8%		2,400,421
Building rentals	52,592,796	52,283,306	(309,490)	(1)%		44,585,140
Security surcharge	26,263,352	25,385,582	(877,770)	(3)%		24,689,065
CUPPS Support Charges	1,033,521	1,033,904	383	-		1,051,880
Other aviation revenue	136,099	140,177	4,078	3%		137,768
Terminal rent non-airline	1,610,799	1,629,916	19,117	1%		1,499,674
Terminal concessions	20,619,863	21,713,299	1,093,436	5%		20,784,380
Rental car license fees	21,864,232	24,143,996	2,279,764	10%		21,972,884
Rental car center cost recovery	1,434,710	1,496,969	62,259	4%		1,043,594
License fees other	4,329,201	4,895,123	565,922	13%		4,156,716
Parking revenue	34,368,650	34,267,169	(101,481)	-		31,558,162
Ground transportation permits and citations	10,821,934	11,920,704	1,098,770	10%		7,090,013
Ground rentals	14,972,797	15,694,676	721,879	5%		15,105,457
Grant reimbursements	387,950	403,314	15,364	4%		376,143
Other operating revenue	577,337	1,361,578	784,241	136%		1,102,179
Total operating revenues	213,872,921	219,401,424	5,528,503	3%		197,278,067
On smalling any arrange						
Operating expenses:	20.700.004	05 074 000	754.005	00/		04.000 =00
Salaries and benefits	36,726,904	35,971,909	754,995	2%		34,966,739
Contractual services	36,998,343	36,469,805	528,538	1%		33,260,532
Safety and security	24,722,250	23,618,906	1,103,344	4%		22,842,924
Space rental	7,643,063	7,641,645	1,418	-		7,643,121
Utilities	10,121,553	10,219,136	(97,583)	(1)%		9,179,810
Maintenance	9,752,362	9,342,154	410,208	4%		8,623,562
Equipment and systems	227,028	220,249	6,779	3%		281,941
Materials and supplies	399,142	388,570	10,572	3%		432,248
Insurance	963,631	925,719	37,912	4%		836,397
Employee development and support	817,855	751,638	66,217	8%		892,980
Business development	2,418,909	2,076,090	342,819	14%		1,884,705
Equipment rentals and repairs	2,663,213	 2,712,766	(49,553)	(2)%		2,250,306
Total operating expenses	133,454,253	 130,338,587	3,115,666	2%		123,095,265
Depreciation	86,295,227	 86,295,227	_	-		77,527,375
Operating income (loss)	(5,876,559)	2,767,610	8,644,169	147%		(3,344,573)
Nonoperating revenue (expenses):						
Passenger facility charges	34,088,447	36,145,239	2,056,792	6%		33,168,525
Customer facility charges (Rental Car Center)	30,354,558	30,827,702	473,144	2%		29,869,387
Quieter Home Program	(2,738,842)	(2,404,654)	334,188	12%		(1,392,196)
Interest income	10,609,087	12,107,761	1,498,674	14%		9,622,638
BAB interest rebate	3,473,414	3,514,631	41,217	1%		
Interest expense	(59,674,159)	(60,140,024)	(465,865)			3,499,643
Bond amortization costs	4,277,912		(400,000)	(1)%		(56,116,900)
Other nonoperating income (expenses)	4,277,912	4,277,912 5,082,961	5,082,961	-		4,246,093
Nonoperating revenue, net	20,390,417	 29,411,528	9,021,111	4.40/		(3,455,794)
Change in net position before capital grant contributions	14,513,858	 32,179,138	17,665,280	44% (122)%	_	19,441,396 16,096,823
Capital grant contributions	7,169,297	7,502,207	332,910	(122)% 5%		7,723,796
Change in net position	\$ 21,683,155	 39,681,345	\$ 17,998,190	83%	-\$	23,820,619
similar in the beaution	¥ 21,000,100	 00,001,040	Ψ 11,000,100	JJ /0	-	£0,0£0,013

SAN DIEGO COUNTY REGIONAL AIRPORT AUTHORITY Statements of Net Position as of March 31, 2019 (Unaudited)

ASSETS

	M	larch
	2019	2018
Current assets:		
Cash and investments (1)	\$ 136,378,334	\$ 85,876,126
Tenant lease receivable, net of allowance		
of 2019: (\$208,649) and 2018: (\$211,892)	12,050,333	9,415,227
Grants receivable	6,607,983	6,273,705
Notes receivable-current portion	1,903,323	1,801,694
Prepaid expenses and other current assets	10,554,484	9,761,265
Total current assets	167,494,457	113,128,018
Cash designated for capital projects and other ⁽¹⁾	28,135,430	24,610,281
Restricted assets:		
Cash and investments:		
Bonds reserve (1)	62,346,162	60 770 649
Passenger facility charges and interest unapplied ⁽¹⁾		60,779,648
	89,485,827	76,166,824
Customer facility charges and interest unapplied (1)	41,224,593	42,054,465
SBD Bond Guarantee (1)	4,000,000	4,000,000
Bond proceeds held by trustee (1)	226,378,966	338,150,447
Passenger facility charges receivable	6,895,539	5,468,199
Customer facility charges receivable	4,229,174	4,057,955
OCIP insurance reserve Total restricted assets	5,326,794	5,136,856
Total restricted assets	439,887,055	535,814,394
Noncurrent assets:		
Capital assets:		
Land and land improvements	135,086,591	126,034,611
Runways, roads and parking lots	680,828,283	648,682,083
Buildings and structures	1,687,242,800	1,431,853,621
Machinery and equipment	58,520,827	55,102,150
Vehicles	25,107,675	18,756,547
Office furniture and equipment	37,324,789	36,410,392
Works of art	12,567,380	10,065,769
Construction-in-progress	163,671,685	315,464,726
	2,800,350,030	
Less accumulated depreciation	(1,079,267,158)	
Total capital assets, net	1,721,082,872	1,670,633,279
Other assets:		,
Notes receivable - long-term portion	29,922,385	31,901,475
Investments-long-term portion (1)	159,923,455	170,891,346
Net OPEB Asset	394,547	170,091,340
Security deposit	130,611	349,943
Total other assets	190,370,998	203,142,764
Deferred outflows of resources:		-
Deferred pension outflows	23,454,393	21,160,914
Deferred OPEB outflows	924,189	-
Deferred POB outflows	505,326	-
Total assets and deferred outflows of resources	\$ 2,571,854,720	\$ 2,568,489,650

⁽¹⁾ Total cash and investments, \$747,872,770 for 2019 and \$802,529,138 for 2018

SAN DIEGO COUNTY REGIONAL AIRPORT AUTHORITY Statements of Net Position as of March 31, 2019 (Unaudited)

LIABILITIES AND NET POSITION

	Ma	arch	
	2019		2018
Current liabilities:			
Accounts payable and accrued liabilities	\$ 56,342,088	\$	61,912,911
Deposits and other current liabilities	8,847,399		11,802,627
Total current liabilities	65,189,487		73,715,538
Current liabilities - payable from restricted assets:			
Current portion of long-term debt	22,865,000		17,070,000
Accrued interest on bonds and variable debt	19,617,037		19,850,503
Total liabilities payable from restricted assets	42,482,037		36,920,503
Long-term liabilities:			
Variable debt	20,163,000		26,448,000
Other long-term liabilities	8,951,123		7,826,543
Long term debt - bonds net of amortized premium	1,560,167,785		1,594,335,093
Net pension liability	 18,373,190		18,743,453
Total long-term liabilities	1,607,655,098		1,647,353,089
Total liabilities	1,715,326,622		1,757,989,130
Deferred inflows of resources:			
Deferred pension inflows	6,235,495		3,506,867
Deferred OPEB inflows	507,578		-
Deferred POB inflows	178,971		, . -
Total liabilities and deferred inflows of resources	\$ 1,722,248,666	\$	1,761,495,997
Net Position:			
Invested in capital assets, net of related debt	337,304,541		363,654,790
Other restricted	213,508,089		194,800,869
Unrestricted:	, ,		, ,
Designated	28,135,430		24,610,281
Undesignated	270,657,994		223,927,713
Total Net Position	\$ 849,606,054	\$	806,993,653



Authority Detail Income Statement - Supplemental Schedule San Diego County Regional Airport Authority

Print Date: 4/9/2019
Print Time: 10:32:47AM
Report ID: GL0012

For the nine months ended March 31, 2019

(Unaudited)

			- Month to Date					Year to Date		
			Variance					Variance		
	Budget	Actual	Favorable (Unfavorable)	Variance Percent	Prior Year Actual	Budget	Actual	Favorable (Unfavorable)	Variance Percent	Prior Year Actual
Landing Fees 41112 - I anding Fees - Signatory	\$2.306.886	\$2.051.198	\$(255.687)	(11)	\$1.368.347	\$20.600.721	\$20.576.468	\$(24.253)	C	\$19 770 811
41113 - Landing Fee Rebate	(9,230)	(7,464)	1,766	19	0	(158,386)	(149,546)	8,840	o	(46,220)
Total Landing Fees	2,297,655	2,043,734	(253,921)	(11)	1,368,347	20,442,335	20,426,923	(15,412)	0	19,724,590
Aircraft Parking Fees 41150 - Terminal Aircraft Parking	228,051	238,180	10,129	4	226,455	2,052,463	2,143,621	91,158	4	2,028,029
41155 - Remote Aircraft Parking	40,542	50,678	10,135	25	40,259	364,882	461,168	96,286	26	372,392
Total Aircraft Parking Fees	268,594	288,858	20,264	8	266,713	2,417,346	2,604,789	187,443	 &	2,400,421
Building and Other Rents	6 677 881	F 541 530	(66 340)	ξ	980 720 7	40 94E 73E	40 704 662	(64 474)	c	40 000 4
41Z10 - Tellilliai Relit	1,00,776,0	987 748	(51,006)	(-)	4,074,000	49,043,733	700,4900	(51,174)	> §	43,669,137
41215 - rederal Inspection Services	409,440	357,448	(088,10)	(13)	766,10	2,747,001	2,488,744	(258,317)	(a) 	/15,983
Total Building and Other Rents	5,987,326	5,868,989	(118,338)	(2)	4,956,243	52,592,796	52,283,305	(309,491)	Ξ	44,585,140
Security Surcharge										
41310 - Airside Security Charges	684,973	309,971	(375,001)	(22)	664,639	6,171,570	5,796,633	(374,937)	(9)	5,963,575
41320 - Terminal Security Charge	2,231,335	1,731,337	(499,998)	(22)	2,084,167	20,091,782	19,588,949	(502,834)	(3)	18,725,490
Total Security Surcharge	2,916,307	2,041,308	(874,999)	(30)	2,748,806	26,263,352	25,385,582	(877,770)	(3)	24,689,065
CUPPS Support Charges	114 720	114 723	eri	c	117 212	1 033 591	1 033 904	383		1 051 880
Total CUPPS Support Charges	114,720	114,723	6	0	117,212	1,033,521	1,033,904	383	0	1,051,880
Other Aviation Revenue 43100 - Fuel Franchise Fees	14,076	16,620	2,544	18	14,888	136,099	140,177	4,078	ო	137,768
Total Other Aviation Revenue	14,076	16,620	2,544	192	14,888	136,099	140,177	4,078	က	137,768
Non-Airline Terminal Rents 45010 - Terminal Rent - Non-Airline	174,165	177,743	3,578	2	178,856	1,610,799	1,629,916	19,117	~	1,499,674
Total Non-Airline Terminal Rents	174,165	177,743	3,578	2	178,856	1,610,799	1,629,916	19,117	1	1,499,674

Page 1 of 11

Page 2 of 11

San Diego County Regional Airport Authority Authority Detail Income Statement - Supplemental Schedule

Print Date: 4/9/2019
Print Time: 10:32:47AM
Report ID: GL0012

For the nine months ended March 31, 2019

			- Month to Date					- Vear to Date		
			Variance Favorable	Variance	Prior Year			Variance Favorable	Variance	Prior Year
	Budget	Actual	(Unfavorable)	Percent	Actual	Budget	Actual	(Unfavorable)	Percent	Actual
Concession Revenue										
45111 - Term Concessions-Food & Bev	\$1,117,295	\$1,192,464	\$75,169	7	\$1,184,278	\$9,207,201	\$10,081,411	\$874,209	6	\$9,083,883
45112 - Terminal Concessions - Retail	677,229	692,047	14,819	2	661,560	5,698,801	5,962,815	264,013	2	5,662,779
45113 - Term Concessions - Other	290,744	266,737	(24,007)	(8)	222,568	2,106,670	2,059,401	(47,269)	(2)	2,570,181
45114 - Term Concessions Space Rents	76,765	78,832	2,068	3	74,418	690,882	709,492	18,610	က	675,532
45115 - Term Concessions Cost Recovery	132,230	121,371	(10,859)	(8)	118,116	1,215,272	1,148,652	(66,619)	(2)	1,119,130
45116 - Rec Distr Center Cost Recovery	135,195	133,303	(1,893)	Ξ	132,513	1,203,054	1,201,805	(1,248)	0	1,172,539
45117 - Concessions Marketing Program	58,895	63,177	4,283	7	61,328	497,983	549,723	51,740	10	500,336
45120 - Rental car license fees	2,713,313	2,784,220	706'02	က	2,711,495	21,864,232	24,143,996	2,279,765	10	21,972,884
45121 - Rental Car Center Cost Recover	159,412	161,246	1,834	-	142,209	1,434,710	1,496,969	62,260	4	1,043,594
45130 - License Fees - Other	483,037	571,943	88,906	18	413,680	4,329,201	4,895,123	565,922	13	4,156,716
Total Concession Revenue	5,844,113	6,065,340	221,227	4	5,722,165	48,248,007	52,249,388	4,001,381	8	47,957,575
Parking and Ground Transportat					ŕ		,			
45210 - Parking	3,970,758	3,886,291	(84,467)	(2)	3,796,893	34,368,650	34,267,169	(101,481)	0	31,558,162
45220 - AVI fees	1,284,737	1,314,540	29,802	2	723,469	10,507,558	11,575,364	1,067,806	10	6,726,998
45240 - Ground Transportation Pe	0	39,446	39,446	0	38,777	153,000	163,380	10,380	7	184,028
45250 - Citations	15,412	16,807	1,395	6	22,595	161,376	181,960	20,584	13	178,987
Total Parking and Ground Transportat	5,270,907	5,257,084	(13,824)	0	4,581,734	45,190,584	46,187,873	997,289	2	38,648,175
Ground Rentals										
45310 - Ground Rental Fixed - N	1,661,336	1,730,611	69,275	4	1,648,488	14,972,797	15,694,676	721,879	2	15,105,457
Total Ground Rentals	1,661,336	1,730,611	69,275	4	1,648,488	14,972,797	15,694,676	721,879	5	15,105,457
Grant Reimbursements		000		Ċ	0		0	C	Ć	
45410 - TSA Reimbursements	74,800	24,800	0	>	24,800	719,200	718,200	0	0	719,200
45420 - Planning Grants	56,250	5,999	(50,251)	(68)	0	168,750	184,114	15,364	6	156,943
Total Grant Reimbursements	81,050	30,799	(50,251)	(62)	24,800	387,950	403,314	15,364	4	376,143

Page 3 of 11

San Diego County Regional Airport Authority Authority Detail Income Statement - Supplemental Schedule

Print Date: 4/9/2019
Print Time: 10:32:47AM
Report ID: GL0012

For the nine months ended March 31, 2019

			- Month to Date					Year to Date	111111111111111111111111111111111111111	
			Variance Favorable	-	Prior Year			Variance Favorable	Variance	4
	Budget	Actual	(Unfavorable)	Percent	Actual	Budget	Actual	(Unfavorable)	Percent	Actual
Other Operating Revenue										
45510 - Finger Printing Fee	\$18,926	\$20,927	\$2,001	7	\$20,221	\$170,332	\$197,599	\$27,267	16	\$194,088
45520 - Utilities Reimbursements	17,120	17,117	(3)	0	16,613	154,084	154,057	(27)	0	149,517
45530 - Miscellaneous Other Reve	4,274	2,050	(2,224)	(52)	2,635	38,463	205,537	167,074	434	293,596
45535 - Innovation Lab Revenue	0	0	0	0	0	0	200	200	0	0
45540 - Service Charges	7,314	49,034	41,720	220	67,212	65,825	439,992	374,167	268	291,641
45550 - Telecom Services	0	26,229	26,229	0	0	0	183,878	183,878	0	0
45570 - FBO Landing Fees	16,128	20,745	4,616	29	19,675	145,153	176,535	31,382	22	169,857
45580 - Equipment Rental	0	0	0	0	0	3,480	3,480	0	0	3,480
Total Other Operating Revenue	63,762	136,102	72,340	113	126,357	577,337	1,361,578	784,241	136	1,102,178
Total Operating Revenue	24,694,013	23,771,910	(922,102)	(4)	21,754,611	213,872,923	219,401,425	5,528,501	၉	197,278,066
ersonnel Expenses										
Salaries										
51110 - Salaries & Wages	2,950,039	2,395,529	554,510	19	3,500,020	27,761,833	22,380,238	5,381,595	19	21,681,106
51210 - Paid Time Off	29,167	249,431	(220,265)	(755)	374,102	262,500	2,644,896	(2,382,395)	(808)	2,631,418
51220 - Holiday Pay	0	0	0	0	56,164	0	605,920	(605,920)	0	611,966
51240 - Other Leave With Pay	0	5,100	(5,100)	0	18,018	0	87,525	(87,525)	0	99,730
51250 - Special Pay	0	15,711	(15,711)	0	16,368	0	220,749	(220,749)	0	146,033
Total Salaries	2,979,205	2,665,772	313,434	1	3,964,671	28,024,333	25,939,327	2,085,006	7	25,170,252
52110 - Overtime	87,606	58,156	29,450	34	111,644	500,395	608,426	(108,031)	(22)	539,274

Page 4 of 11

San Diego County Regional Airport Authority Authority Detail Income Statement - Supplemental Schedule

Print Date: 4/9/2019
Print Time: 10:32:47AM
Report ID: GL0012

For the nine months ended March 31, 2019

								1	****************	
			Variance					Variance		1
			Favorable		Prior Year			Favorable	Variance	Prior Year
	Budget	Actual	(Unfavorable)	Percent	Actual	Budget	Actual	(Unfavorable)	Percent	Actual
Benefits										
54110 - FICA Tax ·	\$222,801	\$205,674	\$17,127	80	\$304,261	\$2,135,989	\$1,895,580	\$240,409	=	\$1,828,477
54120 - Unemployment Insurance-S	0	0	0	0	0	0	10,526	(10,526)	0	33,636
54130 - Workers Compensation Ins	24,400	14,026	10,375	43	21,629	215,507	141,333	74,174	34	138,957
54135 - Workers Comp Incident Expense	0	15,609	(15,609)	0	7,362	0	(7,467)	7,467	0	60,616
54210 - Medical Insurance	376,115	363,298	12,817	3	324,271	3,307,790	3,100,725	207,064	. 0	2,857,279
54220 - Dental Insurance	28,150	26,687	1,463	2	26,076	246,737	230,649	16,088	7	229,550
54230 - Vision Insurance	3,471	3,256	215	9	3,260	31,223	29,133	2,091	7	28,800
54240 - Life Insurance	9,974	7,232	2,742	27	8,932	89,561	74,839	14,721	16	77,544
54250 - Short Term Disability	10,906	9,522	1,384	13	10,406	96,652	91,480	5,171	2	91,463
54310 - Retirement	746,477	720,856	25,621	က	711,924	6,924,677	6,715,162	209,515	က	4,863,451
54312 - Pension - GASB 68	0	0	0	0	0	0	455,924	(455,924)	0	2,010,451
54314 - OPEB - GASB 75	0	0	0	0	0	0	(185,435)	185,435	0	0
54315 - Retiree Health Benefits	13,016	12,800	216	7	178,767	589,049	569,359	19,690	က	1,589,050
54410 - Taxable Benefits	0	6,243	(6,243)	0	0	0	24,457	(24,457)	0 ,	(4,233)
54430 - Accrued Vacation	0	109,596	(109,596)	0	67,227	0	166,009	(166,009)	0	21,728
54440 - Relocation	0	20,594	(20,594)	0	0	0	37,950	(37,950)	0	73,425
Total Benefits	1,435,310	1,515,393	(80,083)	(9)	1,664,115	13,637,184	13,350,225	286,960	2	13,900,196
Cap Labor/Burden/OH Recharge				Ó		1			Ş	
54510 - Capitalized Labor Recha	(521,376)	(93,011)	(428,365)	(82)	(170,913)	(4,981,857)	(961,626)	(4,020,231)	(81)	(1,078,052)
54515 - Capitalized Burden Rech	0	(45,270)	45,270	0	(65,937)	0	(425,769)	425,769	0	(445,354)
54599 - OH Contra	0	(216,224)	216,224	0	(369,463)	0	(2,023,499)	2,023,499	0	(2,665,062)
Total Cap Labor/Burden/OH Recharge	(521,376)	(354,504)	(166,872)	(32)	(606,313)	(4,981,857)	(3,410,893)	(1,570,963)	(32)	(4,188,468)
QHP Labor/Burden/OH Recharge	(40,430)	(26 663)	(94 775)	(45)	(44 345)	(453 159)	(080 080)	(044 070)	(47)	(208 842)
54520 - OHP Labor Recharge	(40,430)	(20,003)	(011,12)	(c+)	(0+0,1+)	(400,104)	(242,000)	(211,012)	(1+)	(210,002)
54525 - QHP Burden Recharge	0	(13,087)	13,087	0	(17,476)	0	(113,264)	113,264	0	(92,824)
54526 - QHP OH Contra Acct	0	(14,743)	14,743	0	(25,411)	0	(154,245)	154,245	0	(145,697)
Total QHP Labor/Burden/OH Recharge	(48,438)	(54,493)	6,055	12	(84,232)	(453,152)	(509,589)	56,436	12	(447,033)

Page 5 of 11

Authority Detail Income Statement - Supplemental Schedule For the nine months ended March 31, 2019 San Diego County Regional Airport Authority

Print Date: 4/9/2019
Print Time: 10:32:47AM
Report ID: GL0012

		Variance Prior Year	Actual	
		Variance	Percent	
Year to Date	Variance	Favorable	(Unfavorable)	
			Actual	
			Budget	
1		Prior Year	Actual	
		Variance	Percent	
- Month to Date	Variance	Favorable	(Unfavorable) Percent	
			Actual	
			Budget	

			- Month to Date					- Vear to Date		1
			Variance	Variance	Drior Year			Variance	Variance	Drior Voor
	Budget	Actual	Favorable (Unfavorable)	Percent	Actual	Budget	Actual	Favorable (Unfavorable)	Variance	Prior rear Actual
MM&JS Labor/Burden/OH Recharge					-					
54530 - MM & JS Labor Recharge	\$0	\$(2,014)	\$2,014	0	\$(1,025)	\$0	\$(7,688)	\$7,688	0	\$(15,006)
54531 - Joint Studies - Labor	0	0	0	0	1,025	0	2,102	(2,102)	0	7,525
54535 - MM & JS Burden Recharge	0	0	0	0	(427)	0	(743)	743	0	(3,037)
54536 - Maintenance-Burden	0	0	0	0	427	0	743	(743)	0	3,037
Total MM & JS Labor/Burden/OH Recharge	0	(2,014)	2,014	0	0	0	(5,586)	5,586	0	(7,481)
fotal Personnel Expenses	3,932,307	3,828,310	103,997	3	5,049,885	36,726,903	35,971,910	754,993	2	34,966,739
on-Personnel Expenses										
Contract Services										
61100 - Temporary Staffing	13,617	25,465	(11,848)	(87)	30,672	318,446	462,970	(144,524)	(45)	319,534
61110 - Auditing Services	0	0	0	0	0	102,900	102,900	0	0	107,900
61120 - Legal Services	20,000	37,500	12,500	25	121,598	540,000	430,978	109,022	20	434,250
61130 - Services - Professional	1,038,473	1,135,671	(97,198)	(6)	1,025,831	9,915,907	8,833,130	1,082,777	7	8,154,231
61150 - Outside Svs - Other	369,762	363,290	6,472	7	290,276	3,499,628	2,986,739	512,889	15	2,789,475
61160 - Services - Custodial	2,731,384	2,261,326	470,058	17	2,481,585	23,523,118	23,777,304	(254, 186)	<u>E</u>	21,704,434
61190 - Receiving & Dist Cntr Services	141,714	140,975	739	Ψ.	139,584	1,260,995	1,262,924	(1,929)	0	1,234,115
61990 - OH Contra	(242,748)	(222,998)	(19,750)	(8)	(193,411)	(2,162,651)	(1,387,140)	(775,511)	(36)	(1,483,407)
Total Contract Services	4,102,201	3,741,229	360,973	6	3,896,135	36,998,343	36,469,805	528,538	-	33,260,532
Safety and Security										
61170 - Services - Fire, Police,	529,738	534,285	(4,547)	(1)	513,513	4,825,861	4,916,281	(90,420)	(2)	4,540,723
61180 - Services - SDUPD-Harbor	1,591,536	1,465,736	125,799	80	2,363,382	15,437,895	14,494,018	943,878	9	14,255,778
61185 - Guard Services	286,437	354,612	(68,175)	(24)	305,586	2,885,994	2,918,726	(32,732)	(1)	2,842,924
61188 - Other Safety & Security Serv	179,167	198,848	(19,681)	(11)	124,171	1,572,500	1,289,881	282,619	18	1,203,499
Total Safety and Security	2,586,877	2,553,482	33,396	 	3,306,652	24,722,251	23,618,906	1,103,345	4	22,842,925
Space Rental 62100 - Rent	849,063	848,055	1,008	0	848,547	7,643,063	7,641,645	1,418	0	7,643,121
Total Space Rental	849,063	848,055	1,008	0	848,547	7,643,063	7,641,645	1,418	0	7,643,121

Page 6 of 11

Authority Detail Income Statement - Supplemental Schedule San Diego County Regional Airport Authority For the nine months ended March 31, 2019

Print Date: 4/9/2019
Print Time: 10:32:47AM
Report ID: GL0012

(Unaudited)

			Month to Date		,					
			World to Date					rear to Date		
			variance Favorable	Variance	Prior Year			Variance Favorable	Variance	Prior Year
	Budget	Actual	(Unfavorable)	Percent	Actual	Budget	Actual	(Unfavorable)	Percent	Actual
Utilities										
63100 - Telephone & Other Commun	\$47,707	\$44,368	\$3,339	7	\$49,557	\$428,547	\$399,052	\$29,495	7	\$385,453
63110 - Utilities - Gas & Electr	890,559	861,101	29,458	လ	918,028	8,774,797	8,856,018	(81,221)	(1)	7,936,307
63120 - Utilities - Water	102,582	102,582	0	0	102,640	918,209	964,895	(46,686)	(2)	859,090
63190 - OH Contra	0	(120)	120	0	(194)	0	(828)	829	0	(1,040)
Total Utilities	1,040,848	1,007,931	32,917	ا ا	1,070,031	10,121,552	10,219,135	(97,583)	(£)	9,179,809
Maintenance										
64100 - Facilities Supplies	53,984	43,679	10,305	19	105,756	435,383	528,051	(92,667)	(21)	591,275
64110 - Maintenance - Annual R	809,388	778,404	30,984	4	1,138,109	7,235,456	7,152,503	82,953	· -	6,681,318
64122 - Contractor Labor	0	0	0	0	0	0	0	0	0	164
64123 - Contractor Burden	0	0	0	0	0	0	0	0	0	209
64124 - Maintenance-Overhead	0	13	(13)	0	13	0	2,644	(2,644)	0	1,461
64125 - Major Maintenance - Mat	293,305	133,392	159,914	22	(70,710)	1,666,023	1,282,466	383,556	23	1,000,671
64127 - Contract Overhead (co	0	0	0	0	0	0	0	0	0	461
64130 - Remediation	0	0	0	0	0	0	0	0	0	(19)
64140 - Refuse & Hazardous Waste	29,500	18,787	10,713	36	49,296	415,500	376,490	39,010	6	348,022
Total Maintenance	1,186,177	974,275	211,902	18	1,222,464	9,752,361	9,342,154	410,207	4	8,623,562
Equipment and Systems 65100 - Forningent & Systems	21.958	42.962	(21.004)	(96)	63,009	236.547	222.824	13.723	Ç	283.330
65101 - OH Contra	(1,386)	(1,480)	94		(1,262)	(9,519)	(2,575)	(6,944)	(23)	(1,389)
Total Equipment and Systems	20,572	41,482	(20,910)	(102)	61,747	227,028	220,249	6,779	 က	281,942
Materials and Supplies				i						
65110 - Office & Operating Suppl	35,370	15,862	19,508	22	44,042	320,913	296,404	24,509	8	346,184
65120 - Safety Equipment & Suppl	20,731	15,328	5,403	56	7,405	83,781	102,743	(18,962)	(23)	60,949
65130 - Tools - Small	4,167	2,679	1,488	36	6,317	38,000	12,250	25,750	89	45,776
65199 - OH Contra	(3,043)	(1,775)	(1,268)	(42)	(2,067)	(43,552)	(22,827)	(20,725)	(48)	(20,661)
Total Materials and Supplies	57,225	32,094	25,131	44	55,697	399,142	388,570	10,572	က	432,247

ataSource: ARP

Page 7 of 11

Authority Detail Income Statement - Supplemental Schedule San Diego County Regional Airport Authority For the nine months ended March 31, 2019

Print Date: 4/9/2019
Print Time: 10:32:47AM
Report ID: GL0012

			Month to Date					Verifie Date		
			Variance Favorable	Variance	Prior Year			real to Date Variance Favorable	Variance	Prior Year
	Budget	Actual	(Unfavorable)	Percent	Actual	Budget	Actual	(Unfavorable)	Percent	Actual
Insurance										
67170 - Insurance - Property	\$54,700	\$52,678	\$2,022	4	\$43,466	\$492,300	\$474,098	\$18,202	4	\$388,375
67171 - Insurance - Liability	12,180	11,825	355	က	11,825	109,620	106,425	3,195	က	106,423
67172 - Insurance - Public Offic	15,485	15,033	452	က	15,034	140,315	135,805	4,510	က	136,256
67173 - Insurance Miscellaneous	12,281	11,636	645	5	16,832	221,396	209,391	12,005	2	205,343
Total Insurance	94,646	91,172	3,474	4	87,156	963,631	925,719	37,912	4	836,397
Employee Development and Suppo										
66120 - Awards - Service	30,035	3,435	26,600	89	22,949	62,415	59,914	2,502	4	45,767
66130 - Book & Periodicals	5,553	3,572	1,981	36	8,100	43,702	31,824	11,878	27	36,315
66220 - Permits/Certificates/Lic	753	2,847	(2,094)	(278)	6,368	117,916	906'06	27,010	23	137,078
66260 - Recruiting	200	(19,300)	19,800	3,960	2,254	23,000	8,520	14,480	63	113,168
66280 - Seminars & Training	53,846	26,246	27,600	51	62,822	233,637	244,522	(10,885)	(5)	208,367
66290 - Transportation	12,112	11,645	466	4	11,195	111,716	100,501	11,215	10	98,232
66299 - OH Contra	(3,498)	0	(3,498)	(100)	(1,593)	(34,265)	(23,541)	(10,725)	(31)	(23,767)
66305 - Travel-Employee Developm	37,542	28,782	8,760	23	19,399	167,926	162,393	5,533	က	177,065
66310 - Tuition	3,333	5,899	(2,566)	(77)	4,491	35,001	23,250	11,751	34	35,483
66320 - Uniforms	5,084	6,710	(1,626)	(32)	6,643	56,807	53,349	3,458	9	65,272
Total Employee Development and Suppo	145,259	69,836	75,423	52	142,629	817,856	751,638	66,218	8	892,980
Business Development							•			
66100 - Advertising	31,835	(292)	32,600	102	(6,046)	807,450	782,968	24,482	က	452,085
66110 - Allowance for Bad Debts	850	0	850	100	292	7,500	2,001	5,499	73	(4,967)
66200 - Memberships & Dues	38,414	40,185	(1,772)	(2)	33,210	388,316	345,507	42,809	7	382,575
66230 - Postage & Shipping	1,886	621	1,265	29	5,596	17,229	15,935	1,294	8	18,079
66240 - Promotional Activities	87,487	45,283	42,204	48	57,795	986,163	694,398	291,765	30	884,247
66250 - Promotional Materials	6,516	7,046	(530)	(8)	က	44,001	47,794	(3,793)	(6)	26,035
66300 - Travel-Business Developm	31,100	23,604	7,496	24	9,557	168,250	187,487	(19,237)	(11)	126,651
Total Business Development	198,088	115,974	82,113	41	100,882	2,418,909	2,076,090	342,819	41	1,884,704

Page 8 of 11

Authority Detail Income Statement - Supplemental Schedule San Diego County Regional Airport Authority

Print Date: 4/9/2019
Print Time: 10:32:47AM
Report ID: GL0012

For the nine months ended March 31, 2019

			- Month to Date -					- Year to Date		
	\$0.00 \$0.00	- C- + C-	Variance Favorable	Variance	Prior Year	7		Variance Favorable	Variance	Prior Year
	nafinna	Actual	(Olliavorable)	1 21 22 1	Actual	nagona	Actual	(Untavorable)	Leiceill	Actual
Equipment Rentals and Repairs										
66140 - Computer Licenses & Agre	\$78,704	\$48,525	\$30,179	38	\$79,356	\$328,963	\$262,090	\$66,873	20	\$191,450
66150 - Equipment Rental/Leasing	15,594	19,586	(3,992)	(26)	17,868	172,538	220,183	(47,645)	(28)	183,749
66160 - Tenant Improvements	65,000	149,694	(84,694)	(130)	73,646	540,000	670,842	(130,842)	(24)	434,818
66270 - Repairs - Office Equipme	238,245	156,664	81,581	34	158,428	1,813,312	1,673,269	140,043	. ∞	1,542,110
66279 - OH Contra	(29,927)	(1)	(29,926)	(100)	(7,875)	(191,600)	(113,618)	(77,982)	(41)	(101,821)
Total Equipment Rentals and Repairs	367,615	374,468	(6,852)	(2)	321,424	2,663,213	2,712,765	(49,552)	(2)	2,250,306
otal Non-Personnel Expenses	10,648,571	9,849,997	798,574	7	11,113,363	96,727,348	94,366,676	2,360,672	2	88,128,527
Total Departmental Expenses before	14,580,878	13,678,307	902,571	9	16,163,249	133,454,251	130,338,586	3,115,665	2	123,095,265
Depreciation and Amortization 69110 - Depreciation Expense	9,705,092	9,705,092	0	0	11,594,296	86,295,227	86,295,227	0	0	77,527,375
Total Depreciation and Amortization	9,705,092	9,705,092	0	0	11,594,296	86,295,227	86,295,227	0	0	77,527,375
on-Operating Revenue/(Expense)										
Passenger Facility Charges 71110 - Passenger Facility Charg	4,455,943	4,743,471	287,529	9	4,634,846	34,088,447	36,145,239	2,056,792	9	33,168,525
Total Passenger Facility Charges	4,455,943	4,743,471	287,529	9	4,634,846	34,088,447	36,145,239	2,056,792	9	33,168,525
Customer Facility Charges 71120 - Customer facility charges (Con	3,749,651	3,753,278	3,627	0	3,623,398	30,354,558	30,827,702	473,144	2	29,869,387
Total Customer Facility Charges	3,749,651	3,753,278	3,627	0	3,623,398	30,354,558	30,827,702	473,144	2	29,869,387

Page 9 of 11

San Diego County Regional Airport Authority Authority Detail Income Statement - Supplemental Schedule

Print Date: 4/9/2019
Print Time: 10:32:47AM
Report ID: GL0012

For the nine months ended March 31, 2019

			· Month to Date		111111111111111111111111111111111111111			- Year to Date		
			Variance Favorable	Variance	Prior Year			Variance Favorable	Variance	Prior Year
	Budget	Actual	(Unfavorable)	Percent	Actual	Budget	Actual	(Unfavorable)	Percent	Actual
Quiter Home Program	,									
71212 - Quieter Home - Labor	\$(45,800)	\$(26,663)	\$19,137	42	\$(41,345)	\$(412,600)	\$(242,080)	\$170,520	41	\$(208,512)
71213 - Quieter Home - Burden	0	(13,087)	(13,087)	0	(17,476)	0	(113,264)	(113,264)	0	(92,824)
71214 - Quieter Home - Overhead	0	(14,743)	(14,743)	0.	(25,411)	0	(154,245)	(154,245)	0	(145,697)
71215 - Quieter Home - Material	(1,787,003)	(1,117,830)	669,173	37	(1,344,909)	(13,031,609)	(10,465,467)	2,566,142	20	(5,429,165)
71216 - Quieter Home Program	1,466,243	898,725	(567,518)	(38)	912,960	10,755,367	8,661,110	(2,094,257)	(19)	4,560,973
71217 - Contract Labor	0	0	0	0	(29)	0	0	0	0	(604)
71218 - Contractor Burden	0	0	0	0	(37)	0	0	0	0	(492)
71222 - Contractor Labor	0	0	.0	0	(2,537)	0	0	0	0	(15,695)
71223 - Contractor Burden	0	0	0	0	(3,229)	0	0	0	0	(19,976)
71224 - Joint Studies Overhead	0	0	0	0	(1,538)	0	(164)	(164)	0	(5,916)
71225 - Joint Studies - Material	0	(4,468)	(4,468)	0	(6,880)	(20,000)	(90,736)	(40,736)	(81)	(7,205)
71226 - Contractor Overhead	0	0	0	0	(6,948)	0	192	192	0	(26,806)
Total Quiter Home Program	(366,560)	(278,065)	88,495	24	(537,380)	(2,738,842)	(2,404,654)	334,188	12	(1,392,196)
Interest Income	ţ									
71310 - Interest - Investments	1,001,410	776,748	(224,662)	(22)	644,273	9,262,071	6,793,917	(2,468,154)	(27)	4,763,613
71340 - Interest - Note Receivab	149,402	149,402	0	0	158,131	1,347,016	1,347,016	0	0	1,422,784
71350 - Interest - Other	0	(1,627)	(1,627)	0	(1,010)	0	(4,916)	(4,916)	0	(2,705)
71361 - Interest Income - 2010 Bonds	0	123,199	123,199	0	80,338	0	1,049,023	1,049,023	0	558,082
71363 - Interest Income - 2013 Bonds	0	68,054	68,054	0	43,070	0	628,726	628,726	0	379,765
71364 - Interest Income - 2017 Bond A	0	132,861	132,861	0	412,575	0	1,615,349	1,615,349	0	2,121,380
71365 - Interest Income - 2014 Bond A	0	81,367	81,367	0	49,829	0	678,646	678,646	0	379,719
Total Interest Income	1,150,812	1,330,003	179,191	16	1,387,206	10,609,087	12,107,760	1,498,673	14	9,622,637
Interest income BAB's rebate 71362 - BAB interest rebate	385,935	390,515	4,580	~	388,849	3,473,414	3,514,631	41,216	τ-	3,499,643
Total Interest income BAB's rebate	385,935	390,515	4,580	-	388,849	3,473,414	3,514,631	41,216	-	3,499,643

Page 10 of 11

Authority Detail Income Statement - Supplemental Schedule San Diego County Regional Airport Authority

Print Date: 4/9/2019
Print Time: 10:32:47AM
Report ID: GL0012

For the nine months ended March 31, 2019

(Unaudited)

			Month to Date					Vear to Date		
			Variance					Variance		
			Favorable	Variance	Prior Year			Favorable	Variance	Д
	Budget	Actual	(Unfavorable)	Percent	Actual	Budget	Actual	(Unfavorable)	Percent	Actual
Interest Expense										-
71411 - Interest Expense- 2010 Bonds	\$(2,481,737)	\$(2,481,737)	\$0	0	\$(2,521,646)	\$(22,335,636)	\$(22,335,636)	\$0	0	\$(22,694,811)
71412 - Interest Expense 2013 Bonds	(1,514,513)	(1,514,513)	0	0	(1,521,979)	(13,630,613)	(13,630,613)	0	0	(13,697,813)
71413 - Interest Expense 2014 Bond A	(1,355,869)	(1,349,970)	5,899	0	(1,361,768)	(12,202,821)	(12,149,734)	53,087	0	(12,255,908)
71414 - Interest Expense 2017 Bond A	(1,192,792)	(1,192,792)	0	0	(1,211,442)	(10,314,451)	(10,735,125)	(420,674)	(4)	(9,610,771)
71420 - Interest Expense-Variable Debt	(46,103)	(46,971)	(898)	(2)	(47,835)	(414,928)	(388,212)	26,716	, 0	(416,151)
71430 - LOC Fees - C/P	(31,814)	(83,333)	(51,518)	(162)	(26,281)	(286,330)	(410,379)	(124,049)	(43)	(306,980)
71450 - Trustee Fee Bonds	(4,380)	0	4,380	100	(2,292)	(8,760)	(3,270)	5,490	63	(3,342)
71451 - Program Fees - Variable Debt	. O	0	0	0	0	(2,000)	0	2,000	100	(3,300)
71458 - Capitalized Interest	0	0	0	0	544,911	0	0	0	0	4,847,402
71460 - Interest Expense - Other	0	0	0	0	(000)	0	(11,435)	(11,435)	0	(1,483,723)
71461 - Interest Expense - Cap Leases	(52,226)	(52,226)	0	0	(54,045)	(475,620)	(475,620)	0	0	(491,503)
Total Interest Expense	(6,679,434)	(6,721,541)	(42,107)	Ξ	(6,208,375)	(59,674,159)	(60,140,024)	(465,865)	(3)	(56,116,900)
Amortization										
69210 - Amortization - Premium	473,366	473,366	0	0	487,117	4,277,912	4,277,912	0	0	4,246,093
Total Amortization	473,366	473,366	0	0	487,117	4,277,912	4,277,912	0	0	4,246,093
Other Non-Operating Income (Expense)										
71510 - Legal Settlement Income	0	0	0	0	31,078	0	0	0	0	58,394
71520 - Fixed Asset Disposal-Gain	0	0	0	0	0	0	60,000	000'09	0	0
71530 - Gain/Loss On Investments	0	1,872,516	1,872,516	0	284,186	0	4,951,100	4,951,100	0	(3,548,408)
71540 - Discounts Earned	0	0	0	0	3,470	0	6,561	6,561	0	9,222
71620 - Other non-operating revenue (e	0	156	156	0	7,528	0	65,300	65,300	0	41,550
71630 - Other Non-Operating Expe	0	0	0	0	(4,033)	0	0	0	0	(16,752)
73300 - DMJM and Auth OH Clearin	0	0	0	0	(100)	0	0	0	0	200
Total Other Non-Operating Income (Expense	0	1,872,672	1,872,672	0	322,130	0	5,082,960	5,082,960	0	(3,455,793)
otal Non-Operating Revenue/(Expense)	3,169,712	5,563,698	2,393,986	26	(4,097,792)	20,390,417	29,411,525	9,021,109	44	(19,441,396)
Capital Grant Contribution 72100 - AIP Grants	203,778	474,445	270,667	133	527,793	7,169,297	7,502,207	332,910	S	7,723,796
Total Capital Grant Contribution	203,778	474,445	270,667	133	527,793	7,169,297	7,502,207	332,910	5	7,723,796
otal Expenses Net of Non-Operating Revenue/	20,912,481	17,345,257	3,567,224	11	23,131,960	192,189,764	179,720,081	12,469,684	9	173,457,448
Approach (Loss)	3,781,532	6,426,654	2,645,122	70	(1,377,349)	21,683,159	39,681,344	17,998,185	83	23,820,618

ata Date: 4/9/2019 9:53:59AM hataSource: ARP

Page 11 of 11

Authority Detail Income Statement - Supplemental Schedule San Diego County Regional Airport Authority

Print Date: 4/9/2019
Print Time: 10:32:47AM
Report ID: GL0012

For the nine months ended March 31, 2019

	Month to Date		Month to Date					Year to Date	***************************************	
			Variance					Variance		
			Favorable	Variance	Prior Year			Favorable	Variance	Prior Year
	Budget	Actual	Actual (Unfavorable) Percent	Percent	Actual	Budget	Actual	(Unfavorable)	Percent	Actual
Equipment Outlay										
73200 - Equipment Outlay Expendi	\$(32,750)	\$0	\$32,750	100	\$(70,019)	\$(725,219)	\$(148,924)	\$576,295	79	\$(325,790)
73299 - Capitalized Equipment Co	0	0	0	0	70,019	0	148,924	148,924	0	325,790
Total Equipment Outlay	(32,750)	0	32,750	100	0	(725,219)	0	725,219	100	0

ITEM 2



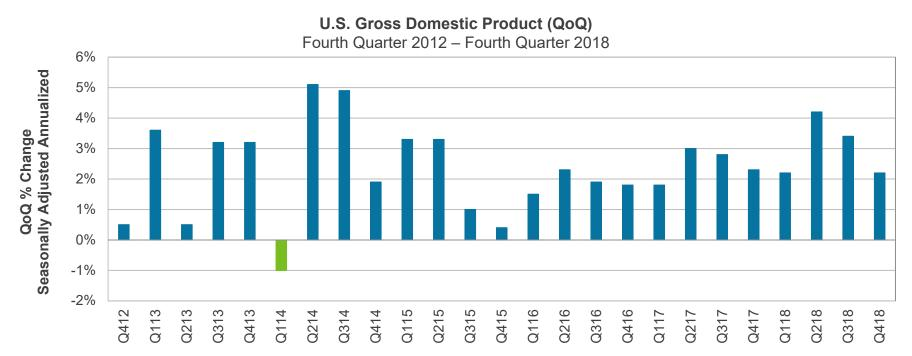
Review of the Unaudited Financial Statements for the Nine Months Ended March 31, 2019 and 2018

Presented by:
Scott Brickner
Chief Financial Officer
Kathy Kiefer
Senior Director, Finance & Asset Management

April 22, 2019

Fourth Quarter GDP

Fourth quarter GDP growth was revised down as expected to an annualized rate of 2.2%, from the advance estimate of 2.6%. This follows GDP growth of 3.4% in the third quarter and 4.2% in the second quarter. The consensus forecast calls for a more pronounced slowdown in economic growth in the first quarter of 2019 to 1.5%. Overall, GDP growth is expected to slow this year to 2.0%-2.5% from 2.9% last year, according to the consensus.



Source: Bloomberg.

2

Initial Claims For Unemployment

For the week ending March 30, initial jobless claims fell by 10,000 to 202,000. The 4-week moving average fell by 4,000 to 213,500. Initial jobless claims reflect strong demand for labor and are consistent with a healthy labor market.

Initial Jobless Claims and 4-Week Moving Average

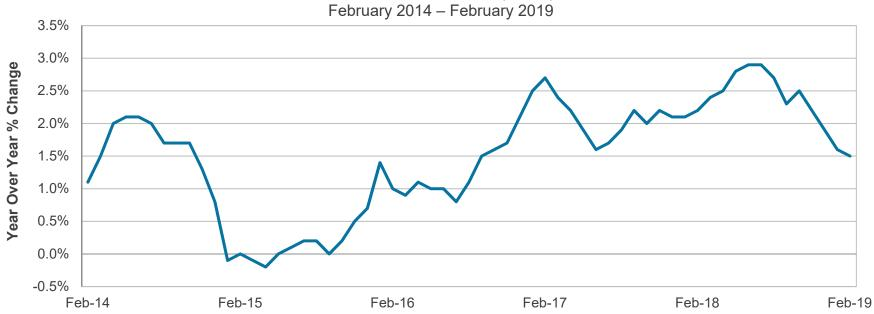


Source: Bloomberg.

Consumer Price Index

Inflationary pressures remain muted. The Consumer Price Index (CPI) was up just 1.5% year-over-year in February, versus up 1.6% year-over-year in January. Core CPI (CPI less food and energy) was up 2.1% year-over-year in February, versus up 2.2% year-over-year in January.

Consumer Price Index (YoY%)

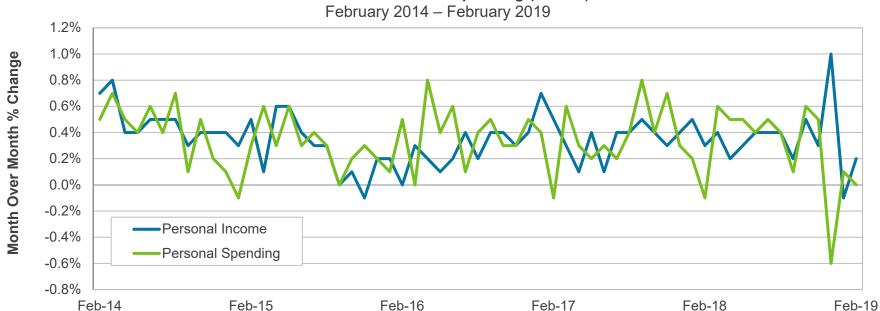


Source: Bloomberg.

Personal Income and Spending

Personal income rose by just 0.2% in February, slightly below expectations, following a 0.1% decline in January. Consumer spending increased 0.1% in January, missing expectations of 0.3%. Consumer spending data for February remains delayed due to the government shutdown. Personal income and spending trends appear modest.

Personal Income and Spending (MoM%)

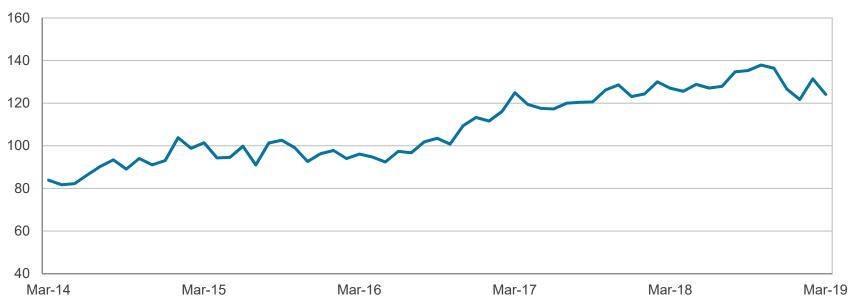


Consumer Confidence Index

The Consumer Confidence Index eased to 124.1 in March from a very strong level of 131.4 in February, missing expectations. Consumers were less upbeat about the labor market in the latest survey, potentially because of the weak headline non-farm payrolls report in February.

Consumer Confidence Index

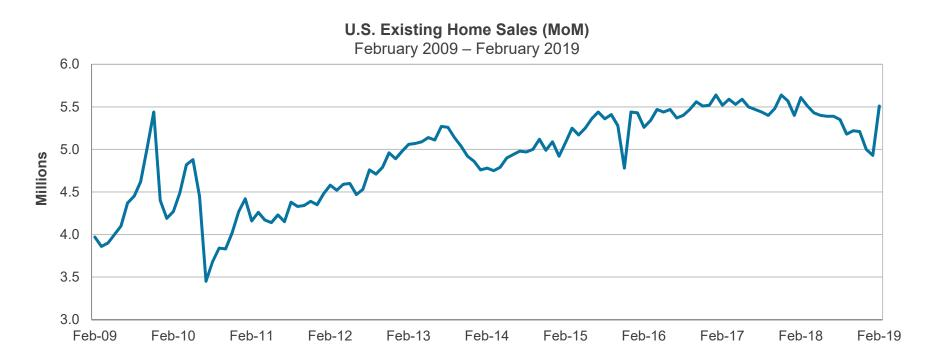
March 2014 - March 2019



Source: Bloomberg.

Existing Home Sales

Existing home sales rose 11.8% in February to a seasonally adjusted rate of 5.510 million units. On a year-over-year basis, sales of existing homes were down 1.8% in February.



- 1

New Home Sales

New home sales rose 4.9% in February to an annualized rate of 667,000 units, exceeding expectations. On a year-over-year basis, new home sales were roughly flat.



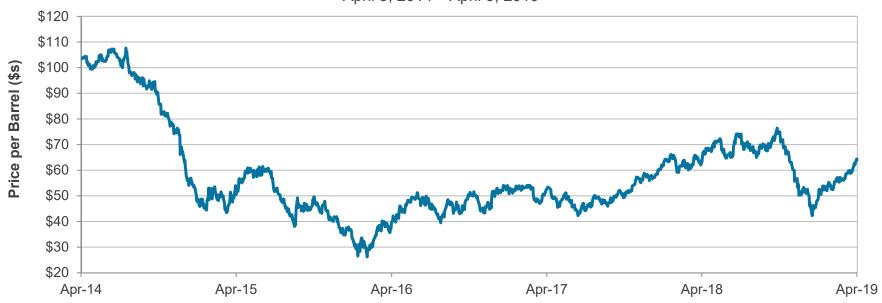
8

Crude Oil Prices

U.S. West Texas Intermediate (WTI) crude settled at \$63.98 per barrel on April 9, above its one month average of \$60.52 and its one year average of \$63.01. Oil prices fell precipitously in the fourth quarter of 2018 due in part to dollar strength, concerns about slower-than-expected global demand, and rising supply. Prices have been steadily climbing higher this year.

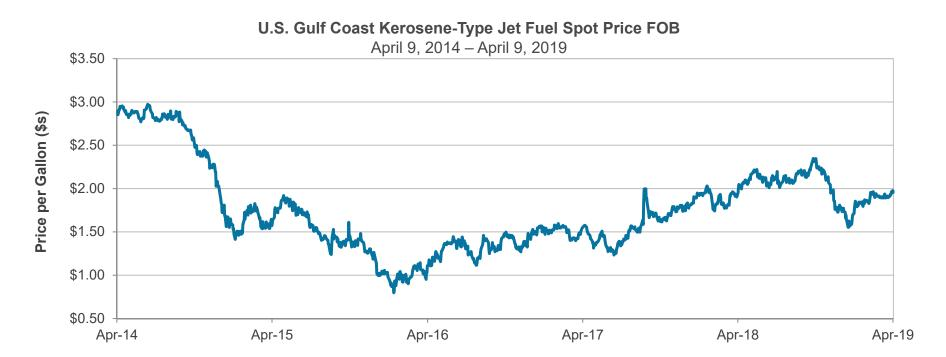
West Texas Intermediate Oil Price Per Barrel (WTI Spot)

April 9, 2014 – April 9, 2019



Jet Fuel Prices

Jet fuel (U.S. Gulf Coast Spot) closed at \$1.956 per gallon on April 9, which was above its one month average of \$1.918 but below its one year average of \$2.016.



Source: Bloomberg.

U.S. Equity Markets

Year-to-date, the DJIA and S&P 500 indices are up 12.1% and 14.8%, respectively.

Dow Jones Industrial Average (DJIA) and S&P 500 Indices



Source: Bloomberg.

Treasury Yield History

The yield on 5-year Treasuries is currently about 5 basis points below the yield on 2-year Treasuries. This portion of the yield curve has been inverted since December 2018. Notably, the yield on 5-year Treasuries is also currently below the yield on 3-month T-bills. We believe the current flatness of the curve reflects a high level of market participants' nervousness about the outlook for economic growth.





Treasury Yield History

The Treasury yield curve has flattened with short-term rates higher and long-term rates lower on a year-over-year basis. Rate hikes by the Federal Reserve have put upward pressure on shorter-term rates, while slower global economic growth, subdued inflation expectations, and a flight to quality have put downward pressure on longer-term rates. An inversion of the yield curve in which the 10-year Treasury yield is lower than the 3-month T-bill is generally viewed as a powerful predictive signal of an upcoming recession. However, our 6-month economic forecast does not call for a recession.

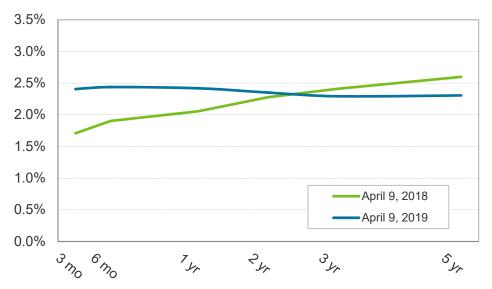
2-, 10- and 30-year U.S. Treasury YieldsApril 9, 2009 – April 10, 2019



U.S. Treasury Yield Curve

Year-over-year, the spread between 2-year and 10-year Treasuries has compressed to about 15 basis points from about 50 basis points at this time last year. Since 2000, the average spread between 2-year and 10-year Treasuries has been roughly 140 basis points. The Fed has raised the fed funds target rate by 175 basis points since March 15, 2017 (most recently in December 2018), which has fueled an increase in short-term rates. Meanwhile, low inflation expectations and concerns about global economic growth have kept downward pressure on long-term rates.

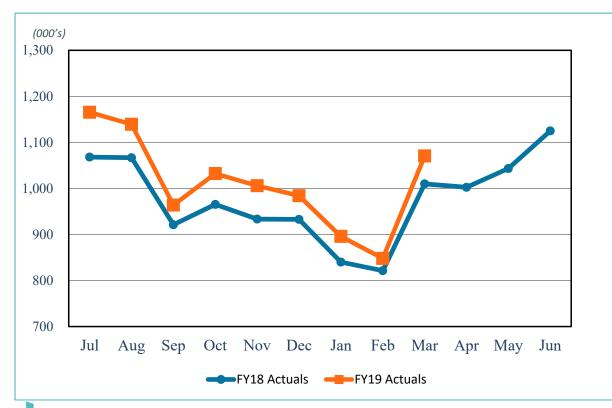
U.S. Treasury Yield Curve April 9, 2018 versus April 9, 2019

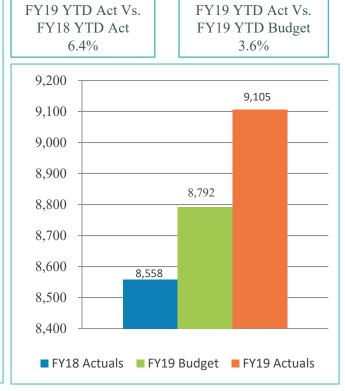


	4/9/2018	4/9/2019	Change
3-Mo.	1.71%	2.41%	0.70%
6-Mo.	1.90%	2.44%	0.54%
1-Yr.	2.06%	2.42%	0.36%
2-Yr.	2.28%	2.35%	0.07%
3-Yr.	2.41%	2.29%	(0.12%)
5-Yr.	2.60%	2.31%	(0.29%)
10-Yr.	2.78%	2.50%	(0.28%)
30-Yr.	3.01%	2.91%	(0.10%)

Source: Bloomberg.

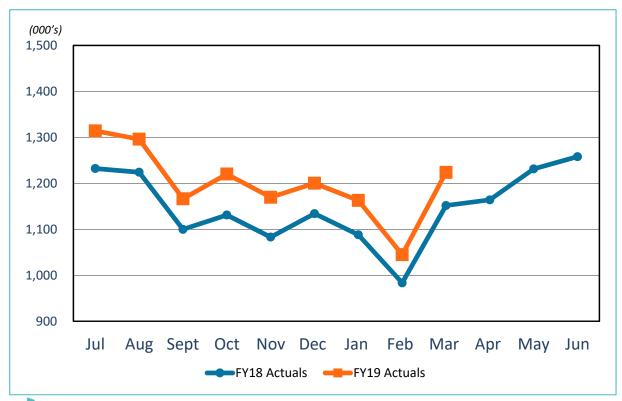
Enplanements







Gross Landing Weight Units (000 lbs)



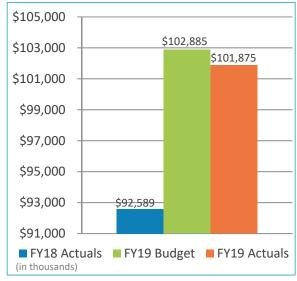




Operating Revenue (Unaudited)

Aviation

FY19 YTD Act Vs. FY18 YTD Act 10.0% FY19 YTD Act Vs. FY19 YTD Budget -1.0%

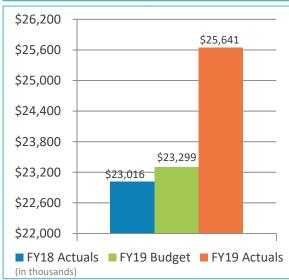


Terminal Concessions

FY19 YTD Act Vs FY18 YTD Act 4.5%	FY19 YTD Act Vs. FY19 YTD Budget 5.3%					
\$21,900						
\$21,700	\$21,713					
\$21,500						
\$21,300						
\$21,100						
\$20,900 \$20,	.784					
\$20,700	\$20,620					
\$20,500						
■ FY18 Actuals ■ FY19 Budget ■ FY19 Actuals (in thousands)						

Rental Car

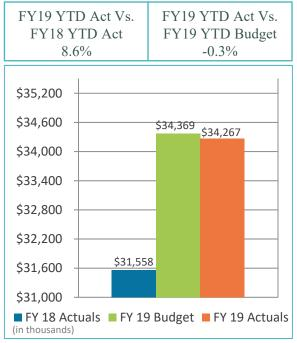
FY19 YTD Act Vs.	FY19 YTD Act Vs.
FY18 YTD Act	FY19 YTD Budget
11.4%	10.1%



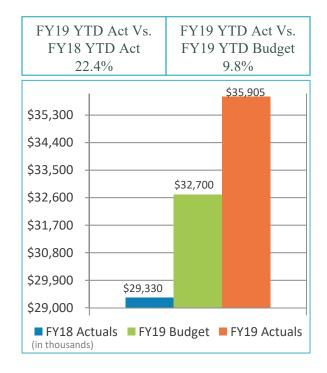


Operating Revenue (Unaudited)

Parking Revenue

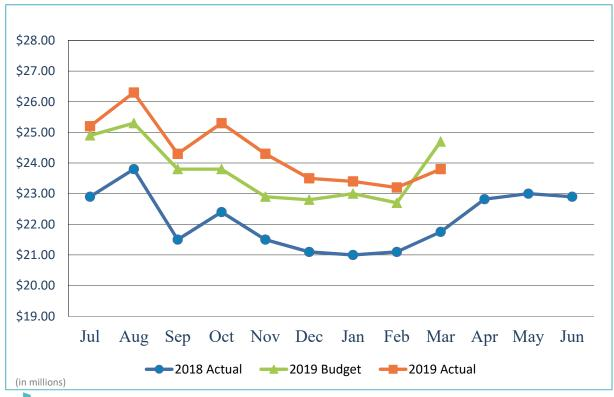


Other



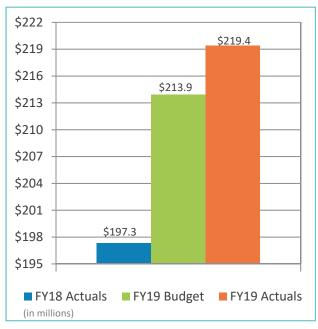


Total Operating Revenue (Unaudited)





FY19 YTD Act Vs. FY19 YTD Budget 2.6%



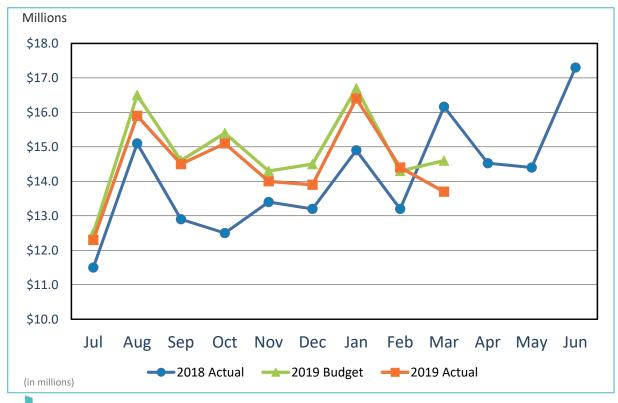


Operating Revenues for the Nine Months Ended March 31, 2019 (Unaudited)

(In thousands)	 Budget	Actual	Fa	ariance vorable avorable)	% Change	Prior Year
Aviation	\$ 102,885	\$ 101,875	\$	(1,010)	(1)%	\$ 92,589
Terminal concessions	20,620	21,713		1,093	5%	20,784
Rental car	23,299	25,641		2,342	10%	23,016
Parking	34,369	34,267		(102)	-	31,558
Other operating	32,700	35,905		3,205	10%	29,330
Total operating revenues	\$ 213,873	\$ 219,401	\$	5,528	3%	\$ 197,277

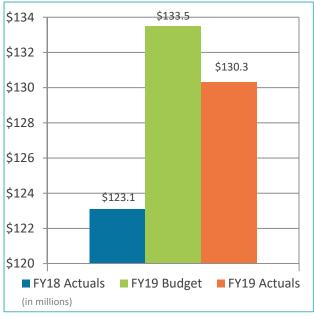


Total Operating Expenses (Unaudited)





FY19 YTD Act Vs. FY19 YTD Budget 2.4%





Operating Expenses for the Nine Months Ended March 31, 2019 (Unaudited)

			Variance		
			Favorable	%	Prior
(In thousands)	Budget	Actual	(Unfavorable)	Change	Year
Salaries and benefits	\$ 36,72	7 \$ 35,972	\$ 755	2%	\$ 34,967
Contractual services	36,99	8 36,470	528	1%	33,261
Safety and security	24,72	2 23,619	1,103	4%	22,843
Space rental	7,64	3 7,642	1	-	7,643
Utilities	10,12	2 10,219	(97)	(1)%	9,180
Maintenance	9,75	9,342	410	4%	8,624
Equipment and systems	22	7 220	7	3%	282
Materials and supplies	39	9 389	10	3%	432
Insurance	96	4 926	38	4%	836
Employee development and support	81	8 752	66	8%	893
Business development	2,41	9 2,076	343	14%	1,885
Equipment rental and repairs	2,66	3 2,713	(50)	(2)%	2,250
Total operating expenses	\$ 133,45	4 \$ 130,340	\$ 3,114	2%	\$ 123,096



Net Operating Income (Loss) Summary for the Nine Months Ended March 31, 2019 (Unaudited)

(In thousands)	 Budget			Variance Favorable (Unfavorable)		% Change	Prior Year
Total operating revenues	\$ 213,873	\$	219,401	\$	5,528	3%	\$ 197,277
Total operating expenses	133,454		130,340		3,114	2%	123,096
Income from operations	80,419		89,061		8,642	11%	74,181
Depreciation	 86,295		86,295		<u>-</u>	-	77,527
Operating income (loss)	\$ (5,876)	\$	2,766	\$	8,642	147%	\$ (3,346)



Nonoperating Revenues & Expenses for the Nine Months Ended March 31, 2019 (Unaudited)

(In thousands)	E	Budget	 Actual	Fa	ariance vorable avorable)	% Change	Prior Year
Passenger facility charges	\$	34,088	\$ 36,145	\$	2,057	6%	\$ 33,169
Customer facility charges (Rental Car Center)		30,355	30,828		473	2%	29,869
Quieter Home Program , net		(2,739)	(2,405)		334	12%	(1,392)
Interest income		10,609	12,108		1,499	14%	9,623
Interest expense (net)		(51,923)	(52,347)		(424)	(1)%	(48,371)
Other nonoperating revenue (expense)		-	5,083		5,083	-	(3,456)
Nonoperating revenue, net		20,390	29,412		9,022	44%	19,442
Change in net position before grant contributions		14,514	32,178		17,664	122%	16,096
Capital grant contributions		7,169	7,502		333	5%	 7,724
Change in net position	\$	21,683	39,680	\$	17,997	83%	\$ 23,820





Statements of Net Position (Unaudited) As of March 31, 2019 and 2018 (In Thousands)

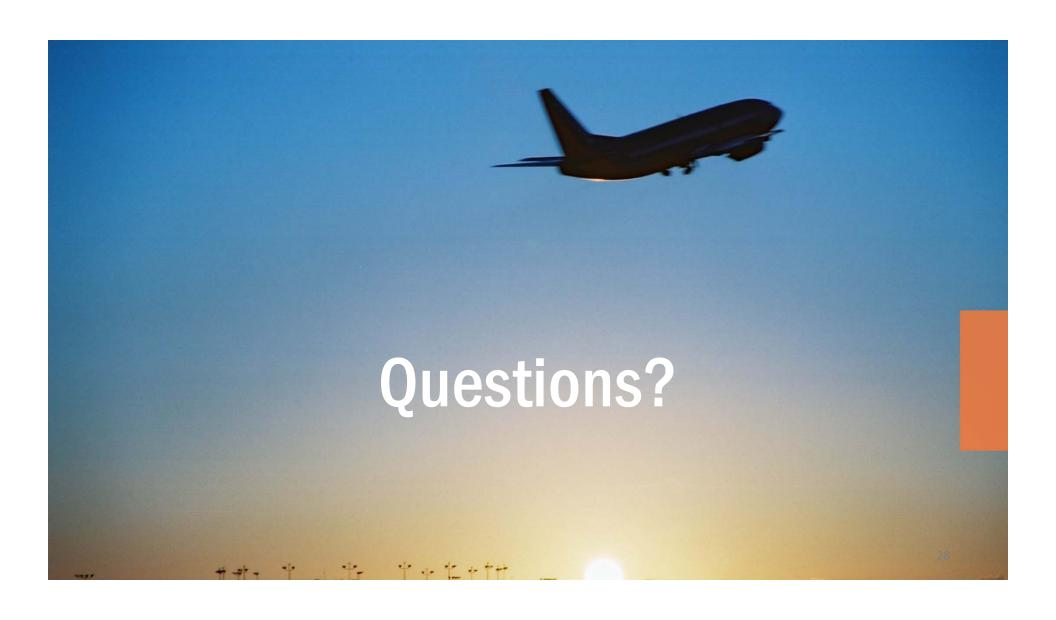
	2019	2018
Assets and Deferred Outflows of Resources		
Current assets	\$ 167,494	\$ 113,128
Cash designated for capital projects and other	28,135	24,610
Restricted assets	439,887	535,814
Capital assets, net	1,721,083	1,670,633
Other assets	190,371	203,143
Deferred outflows of resources	 24,884	21,161
Total assets and deferred outflows of resources	\$ 2,571,854	\$ 2,568,489



Statements of Net Position (Unaudited) As of March 31, 2019 and 2018 (In Thousands)

	2019	2018
Liabilities and Deferred Inflows of Resources		
Current liabilities	\$ 65,189	\$ 73,716
Liabilities payable from restricted assets	42,482	36,921
Long term liabilities	1,607,655	1,647,353
Deferred inflows of resources	 6,922	 3,506
Total liabilities and deferred inflows of resources	\$ 1,722,248	\$ 1,761,496
Total net position	\$ 849,606	\$ 806,993





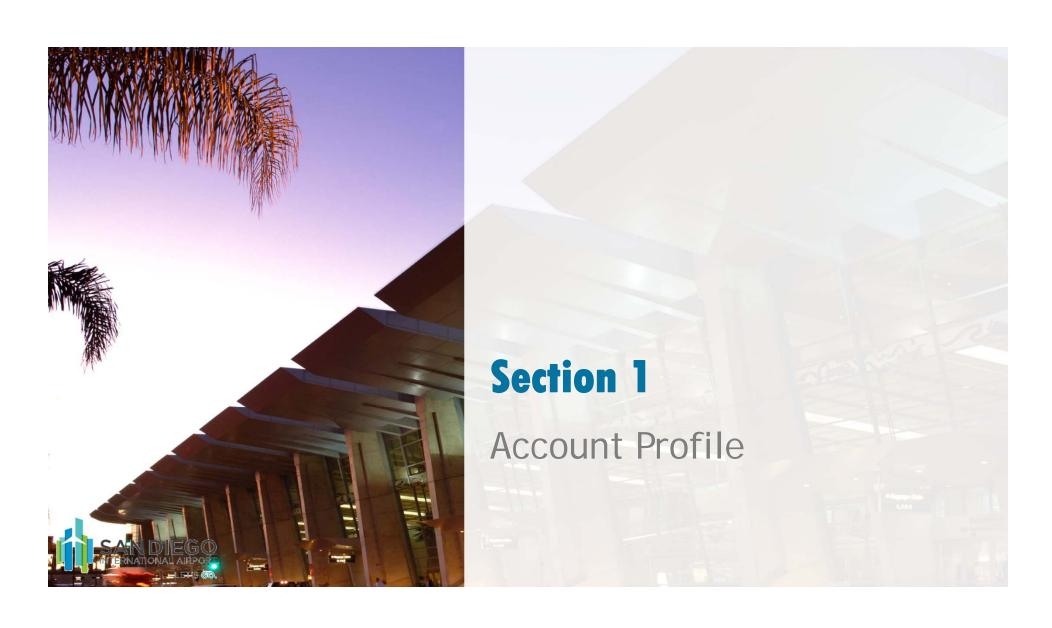


Investment Report

Period Ending
March 31, 2019

April 22, 2019





Certification Page

This report is prepared for the San Diego County Regional Airport Authority (the "Authority") in accordance with California Government Code Section 53646, which states that "the treasurer or chief fiscal officer may render a quarterly report to the chief executive officer, the internal auditor, and the legislative body of the local agency within 30 days following the end of the quarter covered by the report."

The investment report was compiled in compliance with California Government Code 53646 and the Authority's approved Investment Policy. All investment transactions made in the Authority's portfolio during this period were made on behalf of the Authority. Sufficient liquidity and anticipated revenue are available to meet expenditure requirements for the next six months.

Scott Brickner, C.P.A.

Vice President, Chief Financial Officer

San Diego County Regional Airport Authority

levet the



Objectives

Investment Objectives

The San Diego County Regional Airport Authority's investment objectives, in order of priority, are to provide safety to ensure the preservation of capital in the overall portfolio, provide sufficient liquidity for cash needs and a market rate of return consistent with the investment program. In order to achieve these objectives, the portfolio invests in high quality fixed income securities consistent with the investment policy and California Government Code.



Portfolio Characteristics

SDCRAA Consolidated

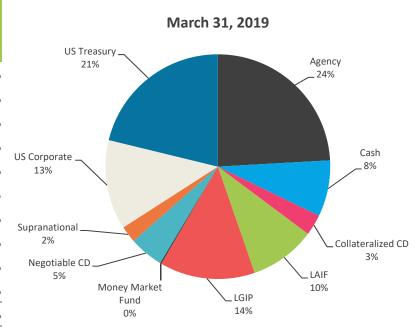
	3/31/2019	12/31/2018	Change
	Portfolio	Portfolio	Portfolio
Average Maturity (yrs)	1.37	1.34	0.03
Average Purchase Yield	2.14%	2.06%	0.08%
Average Market Yield	2.34%	2.47%	(0. 13%)
Average Quality*	AA/Aa1	AA/Aa1	AA/Aa1
Unrealized Gains/Losses	904,041	(1,852,433)	2,756,474
Total Market Value	525,891,977	514,663,100	11,228,877

^{*}Portfolio is S&P and Moody's, respectively.



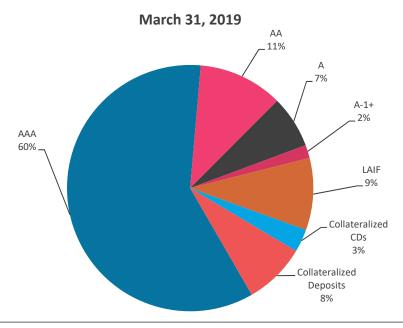
Sector Distribution

	March 31, 20)19	December 31,	2018
	Total Market Value	% of Portfolio	Total Market Value	% of Portfolio
Agency	126,777,162	24.1%	110,479,799	21.5%
Cash	42,788,751	8.1%	46,426,216	9.0%
Collateralized CD	15,848,128	3.0%	15,773,350	3.1%
LAIF	49,774,342	9.5%	49,459,857	9.6%
LGIP	72,252,787	13.7%	71,263,475	13.8%
Money Market Fund	1,049,365	0.2%	127,317	0.0%
Negotiable CD	25,877,283	4.9%	30,822,080	6.0%
Supranational	12,541,510	2.4%	12,463,177	2.4%
US Corporate	67,691,572	12.9%	67,350,124	13.1%
US Treasury	111,291,077	21.2%	110,497,705	21.5%
TOTAL	525,891,977	100.0%	514,663,100	100.0%

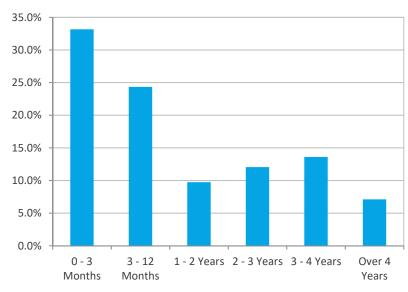




Quality & Maturity Distribution







Notes:

Security ratings are based on the highest rating provided by Moody's, S&P and Fitch and is presented using the S&P ratings scale.

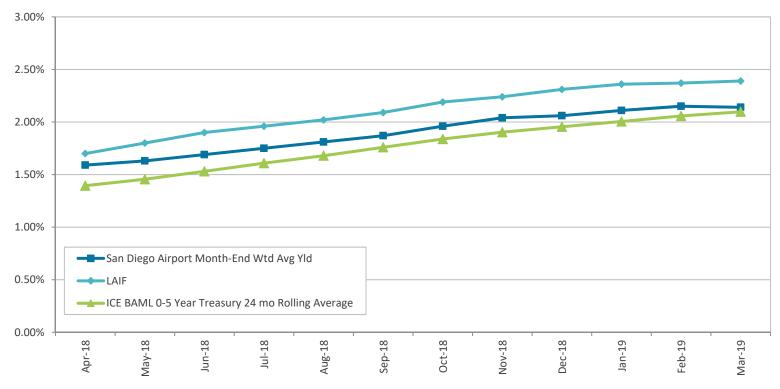
(1) Includes investments that have split ratings between S&P, Moody's and Fitch.

Notes:

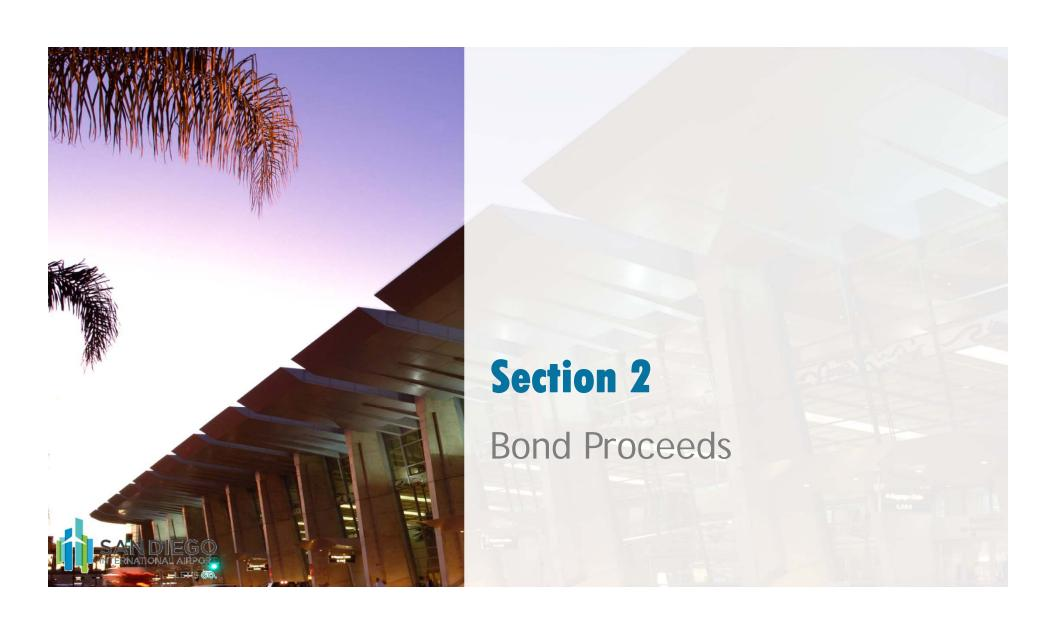
 The 0-3 category includes investments held in LAIF, CalTrust, and the San Diego County Investment Pool.



Investment Performance







Bond Proceeds


Summary of 2010, 2013, 2014 & 2017 Bond Proceeds (1)

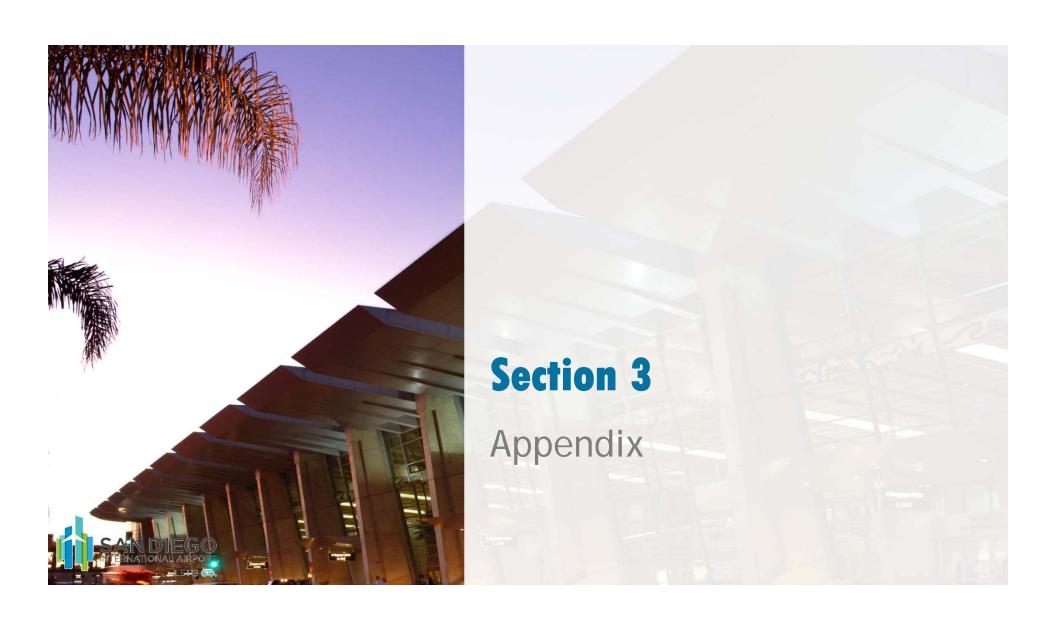
As of March 31, 2019 (in thousands)

	2014 Special Facility Revenue Bond	2010, 2013 and 2017 General Airport Revenue Bonds	Total Bond Proceeds	Yield	Rating
Project Fund					
LAIF	-	8,637	8,637	2.44%	N/R
SDCIP	-	46,312	46,312	2.40%	AAAf
Money Market Fund	-	322	322	2.36%	AAAm
	-	55,271	55,271	2.41%	_
Debt Service Reserve & Co	overage Funds				
SDCIP	29,372	80,171	109,543	2.40%	AAAf
Torrey Pines Bank CD	-	22,128	22,128	2.00%	N/R
	29,372	102,299	131,671	2.33%	
TOTAL	29,372	157,570	186,942	2.35%	

⁽¹⁾ Bond Proceeds are not included in deposit limits as applied to operating funds. SDCIP Yield as of February 28, 2019







Compliance

March 31, 2019

This portfolio is a consolidation of assets managed by Chandler Asset Management and assets managed internally by SDCRAA. Chandler relies on SDCRAA to provide accurate information for reporting assets and producing this compliance statement.

Category	Standard Sta	Comment
Treasury Issues	No Limit	Complies
Agency Issues	No Limit	Complies
Supranationals	"AA" rated or better by a Nationally Recognized Statistical Rating Organization ("NRSRO"); 30% maximum; 10% max per issuer; U.S. dollar denominated senior unsecured unsubordinated obligations issued or unconditionally guaranteed by the International Bank for Reconstruction and Development ("IBRD"), the International Finance Corporation ("IFC") or the Inter-American Development Bank ("IADB")	Complies
Municipal Issues	"A" rated or better by a NRSRO; 20% maximum; 5% max per issuer	Complies
Banker's Acceptances	"A-1" rated or equivalent or highest category by a NRSRO; 40% maximum; 5% max per bank; 180 days max maturity	Complies
Commercial Paper	"A-1" rated or equivalent by a NRSRO; or "A" rated issuer or equivalent by a NRSRO, if any long-term debt; 25% maximum; 5% max per issuer (combined with any other securities from that issuer); 270 days max maturity; Entity organized and operating in the U.S. as a general corporation and has total assets >\$500 million; or Entity is organized within the U.S. as a special purpose corporation, trust, or limited liability company and has credit enhancements including, but not limited to, over collateralization, letters of credit, or surety bond.	Complies
Negotiable Certificates of Deposit ("NCD")	"A" rated issuer or better by a NRSRO; 30% maximum; 5% max per issuer (combined with any other securities from that issuer); Issued by nationally or state-chartered bank, a state or federal savings institution or by a federally licensed or state licensed branch of a foreign bank.	Complies
Time Deposits/Certificates of Deposit/ Bank Deposit	Bank Deposits, including, demand deposit accounts, savings accounts, market rate accounts, and time certificates of deposits ("TCD") in financial institutions located in California. 20% maximum; 5% max per TCD issuer in excess of FDIC limit (combined with other securities from that issuer); 3 years max maturity; Financial institutions with net worth of \$10 million and total assets of \$50 million; Deposits in each bank limited to 5% max of the total assets of bank; To be eligible to receive Authority deposits, financial institution must have received a minimum overall satisfactory rating, under the Community Reinvestment Act, for meeting the credit needs of California Communities; Bank Deposits are required to be collateralized as specified by Cal. Gov. Code §53630 et seq.; Collateralization may be waived for any portion that is covered by FDIC	Complies
Medium Term Notes	"A" rated or better by a NRSRO; 20% maximum; 5% max per issuer (combined with any other securities from that issuer); Issued by corporations organized and operating within the U.S. or by depository institutions licensed by the U.S.	Complies
Money Market Funds	Highest rating or "AAA" rated by two NRSROs; or SEC registered investment adviser with assets under management in excess of \$500 million and experience greater than 5 years; 20% maximum; 10% per fund; 5% max of total fund balance	Complies
Repurchase Agreements	"A" rated or better by a NRSRO; 1 year max maturity; U.S. Treasury or Federal Agency collateral only	Complies
Local Agency Investment Fund (LAIF)	Max program limit for LAIF; Pursuant to California Gov. Code Section 16429.1	Complies
San Diego County Investment Pool (SDCIP)	Max program limit for LAIF	Complies
Local Government Investment Pool (LGIP)	Max program limit for LAIF	Complies
Prohibited	Inverse floaters, Range notes, Interest-only strips from mortgaged backed securities; Common stocks; Zero interest accrual securities	Complies
Average Maturity	3 years	Complies
Maximum maturity	5 years	Complies



SDCRAA Consolidated - Account #10566

CUSIP	Security Description	Par Value/Units	Purchase Date Book Yield	Book Value	Mkt Price Mkt YTM	Market Value Accrued Int.	% of Port. Gain/Loss	Moody/S&P Fitch	Maturity Duration
Agency									
3137EADK2	FHLMC Note	5,000,000.00	07/08/2016	5,064,250.00	99.60	4,979,900.00	0.95%	Aaa / AA+	0.34
	1.250% Due 08/01/2019		0.82%		2.46%	10,416.67	(84,350.00)	AAA	0.33
3135G0N33	FNMA Note	7,800,000.00	08/02/2016	7,786,896.00	99.47	7,758,753.60	1.48%	Aaa / AA+	0.34
	0.875% Due 08/02/2019		0.93%		2.46%	11,185.42	(28,142.40)	AAA	0.33
3130A8Y72	FHLB Note	12,000,000.00	10/21/2016	11,948,160.00	99.45	11,934,348.00	2.27%	Aaa / AA+	0.35
	0.875% Due 08/05/2019		1.03%		2.47%	16,333.33	(13,812.00)	AAA	0.34
3135G0P49	FNMA Note	13,500,000.00	09/06/2016	13,477,860.00	99.40	13,419,364.50	2.55%	Aaa / AA+	0.41
	1.000% Due 08/28/2019		1.06%		2.45%	11,625.00	(58,495.50)	AAA	0.41
3130A9EP2	FHLB Note	10,000,000.00	10/07/2016	9,972,700.00	99.31	9,930,500.00	1.89%	Aaa / AA+	0.49
	1.000% Due 09/26/2019		1.09%		2.45%	1,388.89	(42,200.00)	AAA	0.48
3135G0T29	FNMA Note	13,035,000.00	02/28/2017	13,003,050.30	99.17	12,926,666.12	2.46%	Aaa / AA+	0.92
	1.500% Due 02/28/2020		1.58%		2.43%	17,923.13	(76,384.18)	AAA	0.90
313378J77	FHLB Note	3,000,000.00	05/16/2017	3,025,080.00	99.45	2,983,554.00	0.57%	Aaa / AA+	0.95
	1.875% Due 03/13/2020		1.57%		2.46%	2,812.50	(41,526.00)	NR	0.93
313370US5	FHLB Note	5,000,000.00	10/30/2018	4,997,450.00	100.66	5,033,075.00	0.96%	Aaa / AA+	1.45
	2.875% Due 09/11/2020		2.90%		2.41%	7,986.11	35,625.00	AAA	1.41
3135G0U84	FNMA Note	5,000,000.00	10/30/2018	4,996,750.00	100.84	5,042,215.00	0.97%	Aaa / AA+	1.59
	2.875% Due 10/30/2020		2.91%		2.32%	59,895.83	45,465.00	AAA	1.52
313371U79	FHLB Note	4,500,000.00	11/29/2018	4,523,220.00	101.21	4,554,279.00	0.87%	Aaa / AA+	1.70
	3.125% Due 12/11/2020		2.86%		2.39%	42,968.75	31,059.00	AAA	1.63
3130AF5B9	FHLB Note	4,500,000.00	10/22/2018	4,493,385.00	101.72	4,577,499.00	0.88%	Aaa / AA+	2.54
	3.000% Due 10/12/2021		3.05%		2.30%	63,375.00	84,114.00	NR	2.40



SDCRAA Consolidated - Account #10566

CUSIP	Security Description	Par Value/Units	Purchase Date Book Yield	Book Value	Mkt Price Mkt YTM	Market Value Accrued Int.	% of Port. Gain/Loss	Moody/S&P Fitch	Maturity Duration
3130AEBM1	FHLB Note	7,150,000.00	Various	7,131,662.00	101.37	7,247,826.30	1.39%	Aaa / AA+	3.20
	2.750% Due 06/10/2022		2.82%		2.30%	60,626.05	116,164.30	NR	3.02
313383WD9	FHLB Note	4,000,000.00	09/27/2018	4,019,040.00	102.74	4,109,756.00	0.78%	Aaa / AA+	3.45
	3.125% Due 09/09/2022		3.00%		2.29%	7,638.89	90,716.00	AAA	3.25
3130A3KM5	FHLB Note	6,000,000.00	08/16/2018	5,924,640.00	100.78	6,046,590.00	1.16%	Aaa / AA+	3.70
	2.500% Due 12/09/2022		2.81%		2.28%	46,666.67	121,950.00	NR	3.48
313383QR5	FHLB Note	4,900,000.00	09/11/2018	4,959,045.00	103.75	5,083,750.00	0.98%	Aaa / AA+	4.19
	3.250% Due 06/09/2023		2.97%		2.31%	49,544.44	124,705.00	NR	3.87
3133EJUS6	FFCB Note	6,000,000.00	02/07/2019	6,078,480.00	102.19	6,131,664.00	1.17%	Aaa / AA+	4.30
	2.875% Due 07/17/2023		2.56%		2.33%	35,458.33	53,184.00	AAA	4.00
313383YJ4	FHLB Note	7,000,000.00	Various	7,219,535.00	104.61	7,322,357.00	1.40%	Aaa / AA+	4.44
	3.375% Due 09/08/2023		2.65%		2.28%	15,093.75	102,822.00	NR	4.11
3130A0F70	FHLB Note	6,850,000.00	Various	7,045,064.00	104.55	7,161,558.55	1.38%	Aaa / AA+	4.69
	3.375% Due 12/08/2023		2.75%		2.34%	72,567.19	116,494.55	AAA	4.29
						126,243,656.07	24.11%	Aaa / AA+	1.92
TOTAL Agenc	у	125,235,000.00	1.98%	125,666,267.30	2.39%	533,505.95	577,388.77	Aaa	1.81
Cash									
PP2118\$00	U.S. Bank Checking Account	46,977.04	Various	46,977.04	1.00	46,977.04	0.01%	NR / NR	0.00
			0.00%		0.00%	0.00	0.00	NR	0.00
PP2118V\$7	EastWest Bank Deposit Account	25,379,873.05	Various	25,379,873.05	1.00	25,379,873.05	4.83%	NR / NR	0.00
			2.47%		2.47%	0.00	0.00	NR	0.00



SDCRAA Consolidated - Account #10566

CUSIP	Security Description	Par Value/Units	Purchase Date Book Yield	Book Value	Mkt Price Mkt YTM	Market Value Accrued Int.	% of Port. Gain/Loss	Moody/S&P Fitch	Maturity Duration
Cash									
PP2118V\$8	EastWest Bank Deposit Account	106,932.81	Various	106,932.81	1.00	106,932.81	0.02%	NR / NR	0.00
			1.81%		1.81%	0.00	0.00	NR	0.00
PP2118V\$9	U.S. Bank Checking Account	17,254,967.47	Various	17,254,967.47	1.00	17,254,967.47	3.28%	NR / NR	0.00
			0.00%		0.00%	0.00	0.00	NR	0.00
						42,788,750.37	8.14%	NR / NR	0.00
TOTAL Cash		42,788,750.37	1.47%	42,788,750.37	1.47%	0.00	0.00	NR	0.00
Collateralized	l CD								
PP2118V\$5	EastWest Bank Collateralized CD	10,659,654.37	Various	10,659,654.37	100.00	10,659,654.37	2.03%	NR / NR	0.27
	1.550% Due 07/07/2019		1.56%		1.56%	452.68	0.00	NR	0.27
PP2118\$02	EastWest Bank Collateralized CD	5,185,066.13	Various	5,185,066.13	100.00	5,185,066.13	0.99%	NR / NR	0.57
	2.600% Due 10/24/2019		2.60%		2.60%	2,954.78	0.00	NR	0.56
						15,844,720.50	3.01%	NR / NR	0.37
TOTAL Collat	eralized CD	15,844,720.50	1.90%	15,844,720.50	1.90%	3,407.46	0.00	NR	0.36
				, ,		,			
LAIF									
90LAIF\$00	Local Agency Investment Fund State Pool	49,482,485.75	Various	49,482,485.75	1.00	49,482,485.75	9.46%	NR / NR	0.00
	- ,		2.44%		2.44%	291,856.47	0.00	NR	0.00
						49,482,485.75	9.46%	NR / NR	0.00
TOTAL LAIF		49,482,485.75	2.44%	49,482,485.75	2.44%	291,856.47	0.00	NR	0.00
		, ,				•			



SDCRAA Consolidated - Account #10566

CUSIP	Security Description	Par Value/Units	Purchase Date Book Yield	Book Value	Mkt Price Mkt YTM	Market Value Accrued Int.	% of Port. Gain/Loss	Moody/S&P Fitch	Maturity Duration
Local Gov Inve	estment Pool								
90SDCP\$00	County of San Diego Pooled Investment Pool	56,423,809.00	Various 2.40%	56,423,809.00	1.00 2.40%	56,423,809.00 0.00	10.73% 0.00	NR / NR AAA	0.00 0.00
09CATR\$04	CalTrust Short Term Fund	1,578,163.29	Various	15,797,456.63	10.03	15,828,977.77	3.01%	NR / AA	0.00
			2.51%		2.51%	72,252,786.77	31,521.14 13.74 %	NR NR / AA	0.00
TOTAL Local (Gov Investment Pool	58,001,972.29	2.42%	72,221,265.63	2.42%	0.00	31,521.14	Aaa	0.00
Money Marke	et Fund Fl								
262006307	Dreyfus Gov't Cash Management Money Market Fund	1,049,365.24	Various 2.09%	1,049,365.24	1.00 2.09%	1,049,365.24 0.00	0.20% 0.00	Aaa / AAA NR	0.00 0.00
TOTAL Mone	y Market Fund Fl	1,049,365.24	2.09%	1,049,365.24	2.09%	1,049,365.24 0.00	0.20% 0.00	Aaa / AAA NR	0.00 0.00
Negotiable CD									
06417GUE6	Bank of Nova Scotia Yankee CD 1.910% Due 04/05/2019	4,000,000.00	04/06/2017 1.91%	4,000,000.00	99.99 2.94%	3,999,412.00 37,775.56	0.77% (588.00)	Aa2 / A+ NR	0.01 0.01
86563YVN0	Sumitomo Mitsui Bank NY Yankee CD	3,000,000.00	05/04/2017	3,000,000.00	99.95	2,998,629.00	0.58%	A1 / A	0.09
83050FXT3	2.050% Due 05/03/2019 Skandinav Enskilda BK NY Yankee CD 1.840% Due 08/02/2019	5,750,000.00	2.05% 08/04/2017 1.86%	5,747,757.50	2.53% 99.74 2.60%	25,454.17 5,734,883.25 17,045.56	(1,371.00) 1.09% (12,874.25)	A Aa3 / A+ AA-	0.09 0.34 0.34



SDCRAA Consolidated - Account #10566

CUSIP	Security Description	Par Value/Units	Purchase Date Book Yield	Book Value	Mkt Price Mkt YTM	Market Value Accrued Int.	% of Port. Gain/Loss	Moody/S&P Fitch	Maturity Duration
Negotiable CD									
89114MNQ6	Toronto Dominion Bank Yankee CD 3.090% Due 12/02/2019	5,000,000.00	11/29/2018 3.09%	5,000,000.00	100.00 3.09%	5,000,000.00 52,358.33	0.96% 0.00	P-1 / A-1+ F-1+	0.67 0.66
90333VK82	US Bank National Association Negotiable CD 2.450% Due 02/28/2020	4,000,000.00	02/28/2019	4,000,000.00	100.00	4,000,000.00 8,711.11	0.76%	P-1 / A-1+ F-1+	0.92
87019U6D6	Swedbank Inc Negotiable CD 2.270% Due 11/16/2020	4,000,000.00	11/17/2017	4,000,000.00	99.22	3,968,712.00 34,302.22	0.76% (31,288.00)	Aa3 / AA- AA-	1.63 1.60
TOTAL Negoti	· ·	25,750,000.00	2.28%	25,747,757.50	2.74%	25,701,636.25 175,646.95	4.92% (46,121.25)	Aa2 / AA AA	0.61
						·	. , ,		
Supranational									
459058FZ1	Intl. Bank Recon & Development Note 1.875% Due 04/21/2020	3,000,000.00	04/28/2017 1.64%	3,020,550.00	99.41 2.44%	2,982,384.00 25,000.00	0.57% (38,166.00)	Aaa / AAA AAA	1.06 1.03
45950KCM0	International Finance Corp Note 2.250% Due 01/25/2021	2,125,000.00	02/13/2018 2.43%	2,113,992.50	99.77 2.38%	2,120,070.00 8,765.63	0.40% 6,077.50	Aaa / AAA NR	1.82 1.76
4581X0CV8	Inter-American Dev Bank Note 1.250% Due 09/14/2021	2,500,000.00	04/03/2018 2.66%	2,385,100.00	97.45 2.33%	2,436,142.50 1,475.69	0.46% 51,042.50	Aaa / NR NR	2.46 2.39
459058FY4	Intl. Bank Recon & Development Note 2.000% Due 01/26/2022	3,000,000.00	03/16/2018 2.73%	2,920,650.00	99.19 2.30%	2,975,817.00 10,833.33	0.57% 55,167.00	Aaa / NR AAA	2.83 2.71
4581X0CN6	Inter-American Dev Bank Note 1.750% Due 04/14/2022	2,000,000.00	09/27/2018 3.03%	1,914,620.00	98.24 2.35%	1,964,786.00 16,236.11	0.38% 50,166.00	Aaa / AAA AAA	3.04 2.91
TOTAL Suprar	national	12,625,000.00	2.45%	12,354,912.50	2.36%	12,479,199.50 62,310.76	2.38% 124,287.00	Aaa / AAA Aaa	2.20 2.12



SDCRAA Consolidated - Account #10566

CUSIP	Security Description	Par Value/Units	Purchase Date Book Yield	Book Value	Mkt Price Mkt YTM	Market Value Accrued Int.	% of Port. Gain/Loss	Moody/S&P Fitch	Maturity Duration
US Corporate									
89236TDE2	Toyota Motor Credit Corp Note	1,500,000.00	10/14/2016	1,498,590.00	99.84	1,497,582.00	0.29%	Aa3 / AA-	0.14
	1.400% Due 05/20/2019		1.44%		2.58%	7,641.67	(1,008.00)	A+	0.14
89236TBP9	Toyota Motor Credit Corp Note	1,000,000.00	10/14/2016	1,016,700.00	99.86	998,591.00	0.19%	Aa3 / AA-	0.30
	2.125% Due 07/18/2019		1.50%		2.59%	4,309.03	(18,109.00)	A+	0.29
06406HCW7	Bank of New York Callable Note Cont 8/11/2019	2,000,000.00	12/12/2016	2,022,140.00	99.85	1,997,004.00	0.38%	A1/A	0.45
	2.300% Due 09/11/2019		1.88%		2.64%	2,555.56	(25,136.00)	AA-	0.44
46625HKA7	JP Morgan Chase Callable Note Cont 12/23/2019	3,500,000.00	05/15/2017	3,509,345.00	99.64	3,487,232.00	0.67%	A2 / A-	0.82
	2.250% Due 01/23/2020		2.15%		2.71%	14,875.00	(22,113.00)	AA-	0.79
166764BP4	Chevron Corp Note	3,500,000.00	05/15/2017	3,509,660.00	99.46	3,481,030.00	0.66%	Aa2 / AA	0.93
	1.991% Due 03/03/2020		1.89%		2.59%	5,419.94	(28,630.00)	NR	0.91
30231GAG7	Exxon Mobil Corp Callable Note Cont 2/6/2020	3,000,000.00	07/28/2017	3,011,430.00	99.40	2,981,940.00	0.57%	Aaa / AA+	0.93
	1.912% Due 03/06/2020		1.76%		2.57%	3,983.33	(29,490.00)	NR	0.91
69371RN93	Paccar Financial Corp Note	1,000,000.00	04/03/2018	997,270.00	100.33	1,003,252.00	0.19%	A1 / A+	1.92
	2.800% Due 03/01/2021		2.90%		2.62%	2,333.33	5,982.00	NR	1.85
911312BP0	UPS Note	2,280,000.00	11/14/2017	2,276,397.60	99.12	2,259,851.64	0.43%	A1 / A+	2.01
	2.050% Due 04/01/2021		2.10%		2.51%	23,370.00	(16,545.96)	NR	1.93
369550BE7	General Dynamics Corp Note	3,000,000.00	06/11/2018	2,988,090.00	100.90	3,027,096.00	0.58%	A2 / A+	2.12
	3.000% Due 05/11/2021		3.14%		2.56%	35,000.00	39,006.00	NR	2.01
02665WBF7	American Honda Finance Note	2,000,000.00	07/02/2018	1,915,520.00	97.72	1,954,438.00	0.37%	A2 / A	2.28
	1.650% Due 07/12/2021		3.13%		2.69%	7,241.67	38,918.00	NR	2.21
594918BP8	Microsoft Callable Note Cont 7/8/21	3,000,000.00	09/15/2017	2,954,280.00	97.61	2,928,339.00	0.56%	Aaa / AAA	2.36
	1.550% Due 08/08/2021		1.96%		2.60%	6,845.83	(25,941.00)	AA+	2.28



SDCRAA Consolidated - Account #10566

CUSIP	Security Description	Par Value/Units	Purchase Date Book Yield	Book Value	Mkt Price Mkt YTM	Market Value Accrued Int.	% of Port. Gain/Loss	Moody/S&P Fitch	Maturity Duration
69371RP42	Paccar Financial Corp Note	3,000,000.00	08/16/2018	3,005,220.00	101.20	3,036,090.00	0.58%	A1 / A+	2.36
	3.150% Due 08/09/2021		3.09%		2.62%	13,650.00	30,870.00	NR	2.25
74005PAZ7	Praxair Note	1,800,000.00	04/03/2018	1,802,340.00	100.90	1,816,223.40	0.35%	A2 / A	2.42
	3.000% Due 09/01/2021		2.96%		2.61%	4,500.00	13,883.40	NR	2.31
69353REY0	PNC Bank Callable Note Cont 11/09/2021	2,000,000.00	07/13/2018	1,953,160.00	99.37	1,987,376.00	0.38%	A2 / A	2.70
	2.550% Due 12/09/2021		3.28%		2.79%	15,866.67	34,216.00	A+	2.56
459200JQ5	IBM Corp Note	2,000,000.00	08/16/2018	1,960,160.20	99.13	1,982,630.01	0.38%	A1 / A	2.83
	2.500% Due 01/27/2022		3.12%		2.82%	8,888.89	22,469.81	Α	2.69
037833AY6	Apple Inc Note	4,000,000.00	09/15/2017	4,008,680.00	99.00	3,960,156.00	0.76%	Aa1/AA+	2.87
	2.150% Due 02/09/2022		2.10%		2.51%	12,422.22	(48,524.00)	NR	2.74
74005PBA1	Praxair Callable Note Cont 11/15/2021	1,000,000.00	06/11/2018	974,800.00	99.98	999,844.00	0.19%	A2 / A	2.88
	2.450% Due 02/15/2022		3.18%		2.45%	3,130.56	25,044.00	NR	2.75
69353RFB9	PNC Bank Callable Note Cont 1/18/2022	2,000,000.00	06/11/2018	1,950,240.00	99.86	1,997,298.00	0.38%	A2 / A	2.89
	2.625% Due 02/17/2022		3.35%		2.67%	6,416.67	47,058.00	A+	2.75
68389XBB0	Oracle Corp Callable Note Cont 3/15/2022	3,000,000.00	07/02/2018	2,920,290.00	99.65	2,989,371.00	0.57%	A1 / AA-	3.13
	2.500% Due 05/15/2022		3.24%		2.62%	28,333.33	69,081.00	Α	2.96
00440EAU1	Chubb INA Holdings Inc Callable Note Cont 9/3/2022	2,000,000.00	09/27/2018	1,955,180.00	100.80	2,015,984.00	0.39%	A3 / A	3.60
	2.875% Due 11/03/2022		3.47%		2.63%	23,638.89	60,804.00	Α	3.21
24422EUA5	John Deere Capital Corp Note	3,500,000.00	Various	3,422,355.00	99.81	3,493,332.50	0.67%	A2 / A	3.77
	2.700% Due 01/06/2023		3.22%		2.75%	22,312.50	70,977.50	Α	3.53
89236TEL5	Toyota Motor Credit Corp Note	2,000,000.00	07/13/2018	1,946,860.00	100.18	2,003,676.00	0.38%	Aa3 / AA-	3.79
	2.700% Due 01/11/2023		3.34%		2.65%	12,000.00	56,816.00	A+	3.55
44932HAH6	IBM Credit Corp Note	2,000,000.00	09/11/2018	1,972,280.00	100.75	2,015,012.00	0.38%	A1 / A	3.86
	3.000% Due 02/06/2023		3.34%		2.79%	9,166.67	42,732.00	Α	3.60



Holdings Report

SDCRAA Consolidated - Account #10566

For the Month Ending March 31, 2019

CUSIP	Security Description	Par Value/Units	Purchase Date Book Yield	Book Value	Mkt Price Mkt YTM	Market Value Accrued Int.	% of Port. Gain/Loss	Moody/S&P Fitch	Maturity Duration
084670BR8	Berkshire Hathaway Callable Note Cont 1/15/2023 2.750% Due 03/15/2023	2,000,000.00	07/13/2018 3.20%	1,961,020.00	100.60 2.58%	2,011,936.00 2,444.44	0.38% 50,916.00	Aa2 / AA A+	3.96 3.58
931142EK5	Wal-Mart Stores Callable Note Cont 5/26/2023 3.400% Due 06/26/2023	2,000,000.00	09/27/2018 3.31%	2,008,020.00	102.96 2.64%	2,059,260.00 17,944.44	0.39% 51,240.00	Aa2 / AA AA	4.24 3.83
02665WCJ8	American Honda Finance Note 3.450% Due 07/14/2023	2,000,000.00	09/11/2018 3.42%	2,002,420.00	102.76 2.76%	2,055,164.00 14,758.33	0.39% 52,744.00	A2 / A NR	4.29 3.94
89236TFS9	Toyota Motor Credit Corp Note 3.350% Due 01/08/2024	2,000,000.00	02/07/2019 3.07%	2,025,380.00	102.71 2.74%	2,054,242.00 15,447.22	0.39% 28,862.00	Aa3 / AA- A+	4.78 4.36
91159HHV5	US Bancorp Callable Note Cont 1/5/2024 3.375% Due 02/05/2024	2,000,000.00	02/07/2019 3.19%	2,017,220.00	102.34 2.84%	2,046,864.00 10,687.50	0.39% 29,644.00	A1 / A+ AA-	4.85 4.36
097023CC7	Boeing Co Callable Note Cont 2/1/2024 2.800% Due 03/01/2024	3,200,000.00	02/27/2019 2.91%	3,183,392.00	100.13 2.77%	3,204,124.80 11,448.89	0.61% 20,732.80	A2 / A A	4.92 4.48
TOTAL US Cor	porate	67,280,000.00	2.75%	66,768,439.80	2.65%	67,344,939.35 346,632.58	12.87% 576,499.55	A1 / A+ A+	2.72 2.55
US Treasury									
912828G61	US Treasury Note 1.500% Due 11/30/2019	13,400,000.00	12/05/2016 1.46%	13,416,750.00	99.38 2.45%	13,316,250.00 67,368.13	2.54% (100,500.00)	Aaa / AA+ AAA	0.67 0.66
912828H52	US Treasury Note 1.250% Due 01/31/2020	7,000,000.00	01/09/2017 1.53%	6,940,820.31	99.03 2.43%	6,931,911.00 14,502.76	1.32% (8,909.31)	Aaa / AA+ AAA	0.84 0.82
912828XE5	US Treasury Note 1.500% Due 05/31/2020	5,000,000.00	05/11/2017 1.58%	4,987,695.31	98.96 2.41%	4,948,045.00 25,137.36	0.95% (39,650.31)	Aaa / AA+ AAA	1.17 1.14
912828XM7	US Treasury Note 1.625% Due 07/31/2020	5,400,000.00	07/28/2017 1.56%	5,410,968.75	99.00 2.39%	5,345,789.40 14,544.20	1.02% (65,179.35)	Aaa / AA+ AAA	1.34 1.31



Holdings Report

SDCRAA Consolidated - Account #10566

For the Month Ending March 31, 2019

CUSIP	Security Description	Par Value/Units	Purchase Date Book Yield	Book Value	Mkt Price Mkt YTM	Market Value Accrued Int.	% of Port. Gain/Loss	Moody/S&P Fitch	Maturity Duration
9128283G3	US Treasury Note	7,700,000.00	11/20/2017	7,683,156.25	99.06	7,627,512.20	1.46%	Aaa / AA+	1.63
	1.750% Due 11/15/2020		1.83%		2.34%	50,996.55	(55,644.05)	AAA	1.58
912828P87	US Treasury Note	8,500,000.00	10/13/2017	8,331,992.19	97.80	8,313,068.00	1.58%	Aaa / AA+	1.92
	1.125% Due 02/28/2021		1.73%		2.30%	8,315.22	(18,924.19)	AAA	1.88
912828Q37	US Treasury Note	3,500,000.00	10/25/2017	3,431,230.47	98.02	3,430,819.00	0.65%	Aaa / AA+	2.00
	1.250% Due 03/31/2021		1.84%		2.27%	119.54	(411.47)	AAA	1.96
912828WG1	US Treasury Note	7,700,000.00	11/20/2017	7,789,632.81	99.93	7,694,586.90	1.48%	Aaa / AA+	2.08
	2.250% Due 04/30/2021		1.90%		2.28%	72,745.86	(95,045.91)	AAA	2.00
912828D72	US Treasury Note	8,500,000.00	10/13/2017	8,560,761.72	99.37	8,446,543.50	1.61%	Aaa / AA+	2.42
	2.000% Due 08/31/2021		1.81%		2.27%	14,782.61	(114,218.22)	AAA	2.34
912828T67	US Treasury Note	7,700,000.00	11/20/2017	7,492,761.72	97.48	7,505,998.50	1.43%	Aaa / AA+	2.59
	1.250% Due 10/31/2021		1.96%		2.26%	40,414.36	13,236.78	AAA	2.51
912828WZ9	US Treasury Note	2,750,000.00	11/17/2017	2,720,781.25	98.54	2,709,718.00	0.52%	Aaa / AA+	3.08
	1.750% Due 04/30/2022		2.00%		2.24%	20,228.37	(11,063.25)	AAA	2.96
912828SV3	US Treasury Note	8,200,000.00	12/05/2017	8,080,843.75	98.54	8,079,886.40	1.55%	Aaa / AA+	3.13
	1.750% Due 05/15/2022		2.09%		2.24%	54,308.01	(957.35)	AAA	3.00
912828XW5	US Treasury Note	8,200,000.00	12/05/2017	8,063,546.88	98.49	8,076,360.40	1.54%	Aaa / AA+	3.25
	1.750% Due 06/30/2022		2.13%		2.23%	36,073.20	12,813.52	AAA	3.13
912828L24	US Treasury Note	8,200,000.00	12/05/2017	8,101,984.38	98.81	8,102,625.00	1.54%	Aaa / AA+	3.42
	1.875% Due 08/31/2022		2.14%		2.24%	13,369.57	640.62	AAA	3.28



Holdings Report

SDCRAA Consolidated - Account #10566

For the Month Ending March 31, 2019

CUSIP	Security Description	Par Value/Units	Purchase Date Book Yield	Book Value	Mkt Price Mkt YTM	Market Value Accrued Int.	% of Port. Gain/Loss	Moody/S&P Fitch	Maturity Duration
912828L57	US Treasury Note	10,500,000.00	01/19/2018	10,204,277.34	98.37	10,328,556.00	1.96%	Aaa / AA+	3.50
	1.750% Due 09/30/2022		2.39%		2.24%	502.05	124,278.66	AAA	3.37
						110,857,669.30	21.16%	Aaa / AA+	2.19
TOTAL US Tre	easury	112,250,000.00	1.87%	111,217,203.13	2.31%	433,407.79	(359,533.83)	Aaa	2.11
						524,045,209.10	100.00%	Aa1 / AA	1.37
TOTAL PORT	FOLIO	510,307,294.15	2.14%	523,141,167.72	2.34%	1,846,767.96	904,041.38	Aaa	1.30
TOTAL MARKET VALUE PLUS ACCRUALS						525,891,977.06			



Transactions Ledger

SDCRAA Consolidated - Account #10566

January 1, 2019 through March 31, 2019

Transaction Type	Settlement Date	CUSIP	Quantity	Security Description	Price	Acq/Disp Yield	Amount	Interest Pur/Sold	Total Amount	Gain/Loss
ACQUISITION	S									
Purchase	01/17/2019	313383YJ4	4,650,000.00	FHLB Note 3.375% Due: 09/08/2023	103.012	2.68%	4,790,058.00	56,235.94	4,846,293.94	0.00
Purchase	02/08/2019	3130A0F70	2,000,000.00	FHLB Note 3.375% Due: 12/08/2023	103.487	2.60%	2,069,740.00	11,250.00	2,080,990.00	0.00
Purchase	02/08/2019	313383YJ4	2,350,000.00	FHLB Note 3.375% Due: 09/08/2023	103.382	2.59%	2,429,477.00	33,046.88	2,462,523.88	0.00
Purchase	02/08/2019	3133EJUS6	6,000,000.00	FFCB Note 2.875% Due: 07/17/2023	101.308	2.56%	6,078,480.00	10,062.50	6,088,542.50	0.00
Purchase	02/11/2019	89236TFS9	2,000,000.00	Toyota Motor Credit Corp Note 3.35% Due: 01/08/2024	101.269	3.07%	2,025,380.00	6,141.67	2,031,521.67	0.00
Purchase	02/11/2019	91159HHV5	2,000,000.00	US Bancorp Callable Note Cont 1/5/2024 3.375% Due: 02/05/2024	100.861	3.19%	2,017,220.00	1,312.50	2,018,532.50	0.00
Purchase	02/28/2019	90333VK82	4,000,000.00	US Bank National Association Negotiable CD 2.45% Due: 02/28/2020	100.000	2.45%	4,000,000.00	0.00	4,000,000.00	0.00
Purchase	03/01/2019	097023CC7	3,200,000.00	Boeing Co Callable Note Cont 2/1/2024 2.8% Due: 03/01/2024	99.481	2.91%	3,183,392.00	3,982.22	3,187,374.22	0.00
	Subtotal		26,200,000.00	-			26,593,747.00	122,031.71	26,715,778.71	0.00
TOTAL ACQUI	SITIONS		26,200,000.00				26,593,747.00	122,031.71	26,715,778.71	0.00



Transactions Ledger

SDCRAA Consolidated - Account #10566

January 1, 2019 through March 31, 2019

Transaction Type	Settlement Date	CUSIP	Quantity	Security Description	Price	Acq/Disp Yield	Amount	Interest Pur/Sold	Total Amount	Gain/Loss
DISPOSITIONS	S									
Maturity	01/15/2019	94974BFQ8	4,600,000.00	Wells Fargo Corp Note 2.15% Due: 01/15/2019	100.000		4,600,000.00	0.00	4,600,000.00	-65,642.00
Maturity	02/07/2019	06427KRC3	5,000,000.00	Bank of Montreal Yankee CD 1.88% Due: 02/07/2019	100.000		5,000,000.00	0.00	5,000,000.00	0.00
Maturity	02/28/2019	17275RBB7	3,000,000.00	Cisco Systems Note 1.6% Due: 02/28/2019	100.000		3,000,000.00	0.00	3,000,000.00	-9,900.00
Maturity	02/28/2019	90333VXB1	4,000,000.00	US Bank National Association Negotiable CD 2.05% Due: 02/28/2019	100.000		4,000,000.00	79,950.00	4,079,950.00	0.00
	Subtotal		16,600,000.00	-			16,600,000.00	79,950.00	16,679,950.00	-75,542.00
TOTAL DISPOS	SITIONS		16,600,000.00				16,600,000.00	79,950.00	16,679,950.00	-75,542.00



Transactions Ledger for Bonds

SDCRAA Consolidated Bond Reserves - Account #10592

January 1, 2019 through March 31, 2019

Transaction Type	Settlement Date	CUSIP	Quantity	Security Description	Price	Acq/Disp Yield	Amount	Interest Pur/Sold	Total Amount	Gain/Loss
DISPOSITIONS	S									
Security Withdrawal	02/08/2019	90SDCP\$00	7,663,685.00	County of San Diego Pooled Investment Pool	1.000		7,663,685.00	0.00	7,663,685.00	0.00
Security Withdrawal	02/08/2019	90SDCP\$00	1,645,911.00	County of San Diego Pooled Investment Pool	1.000		1,645,911.00	0.00	1,645,911.00	0.00
Security Withdrawal	03/20/2019	31846V336	11,140,400.00	First American Government Obligation Funds	1.000		11,140,400.00	0.00	11,140,400.00	0.00
	Subtotal		20,449,996.00	-			20,449,996.00	0.00	20,449,996.00	0.00
TOTAL DISPOS	SITIONS		20,449,996.00				20,449,996.00	0.00	20,449,996.00	0.00



Important Disclosures

2019 Chandler Asset Management, Inc, An Independent Registered Investment Adviser.

Information contained herein is confidential. Prices are provided by IDC, an independent pricing source. In the event IDC does not provide a price or if the price provided is not reflective of fair market value, Chandler will obtain pricing from an alternative approved third party pricing source in accordance with our written valuation policy and procedures. Our valuation procedures are also disclosed in Item 5 of our Form ADV Part 2A.

Performance results are presented gross-of-advisory fees and represent the client's Total Return. The deduction of advisory fees lowers performance results. These results include the reinvestment of dividends and other earnings. Past performance may not be indicative of future results. Therefore, clients should not assume that future performance of any specific investment or investment strategy will be profitable or equal to past performance levels. All investment strategies have the potential for profit or loss. Economic factors, market conditions or changes in investment strategies, contributions or withdrawals may materially alter the performance and results of your portfolio.

Index returns assume reinvestment of all distributions. Historical performance results for investment indexes generally do not reflect the deduction of transaction and/or custodial charges or the deduction of an investment management fee, the incurrence of which would have the effect of decreasing historical performance results. It is not possible to invest directly in an index.

Source ice Data Indices, LLC ("ICE"), used with permission. ICE permits use of the ICE indices and related data on an "as is" basis; ICE, its affiliates and their respective third party suppliers disclaim any and all warranties and representations, express and/or implied, including any warranties of merchantability or fitness for a particular purpose or use, including the indices, index data and any data included in, related to, or derived therefrom. Neither ICE data, its affiliates or their respective third party providers guarantee the quality, adequacy, accuracy, timeliness or completeness of the indices or the index data or any component thereof, and the indices and index data and all components thereof are provided on an "as is" basis and licensee's use it at licensee's own risk. ICE data, its affiliates and their respective third party do not sponsor, endorse, or recommend chandler asset management, or any of its products or services.

This report is provided for informational purposes only and should not be construed as a specific investment or legal advice. The information contained herein was obtained from sources believed to be reliable as of the date of publication, but may become outdated or superseded at any time without notice. Any opinions or views expressed are based on current market conditions and are subject to change. This report may contain forecasts and forward-looking statements which are inherently limited and should not be relied upon as indicator of future results. Past performance is not indicative of future results. This report is not intended to constitute an offer, solicitation, recommendation or advice regarding any securities or investment strategy and should not be regarded by recipients as a substitute for the exercise of their own judgment.

Fixed income investments are subject to interest, credit and market risk. Interest rate risk: the value of fixed income investments will decline as interest rates rise. Credit risk: the possibility that the borrower may not be able to repay interest and principal. Low rated bonds generally have to pay higher interest rates to attract investors willing to take on greater risk. Market risk: the bond market in general could decline due to economic conditions, especially during periods of rising interest rates.

Ratings information have been provided by Moody's, S&P and Fitch through data feeds we believe to be reliable as of the date of this statement, however we cannot guarantee its accuracy.

Security level ratings for U.S. Agency issued mortgage-backed securities ("MBS") reflect the issuer rating because the securities themselves are not rated. The issuing U.S. Agency guarantees the full and timely payment of both principal and interest and carries a AA+/Aaa/AAA by S&P, Moody's and Fitch respectively.




Benchmark Disclosures

ICE BAML 0-5 Yr US Treasury Index

The ICE BAML 0-5 Year US Treasury Index tracks the performance of US Dollar denominated Sovereign debt publicly issued by the US government in its domestic market with maturities less than three years. Qualifying securities must have at least 18 months to maturity at point of issuance, at least one month and less than five years remaining term to final maturity, a fixed coupon schedule and a minimum amount outstanding of \$1 billion. (Index: GVQA. Please visit www.mlindex.ml.com for more information)





Revised 4/17/19

SAN DIEGO COUNTY REGIONAL AIRPORT AUTHORITY

Item No.

Meeting Date: APRIL 22, 2019

EXECUTIVE COMMITTEE

Subject:

Pre-Approval of Travel Requests and Approval of Business and Travel Expense Reimbursement Requests for Board Members, the President/CEO, the Chief Auditor and General Counsel

Recommendation:

Pre-approve Travel Requests and approve Business and Travel Expense Reimbursement Requests.

Background/Justification:

Authority Policies 3.30 (2)(b) and (4)(b) require that business expenses reimbursements of Board Members, the President/CEO, the Chief Auditor and the General Counsel be approved by the Executive Committee and presented to the Board for its information at its next regularly scheduled meeting.

Authority Policy 3.40 (2)(b) and (3)(b) require that travel expense reimbursements of Board Members, the President/CEO, the Chief Auditor and the General Counsel be approved by the Executive Committee and presented to the Board for its information at its next regularly scheduled meeting.

The attached reports are being presented to comply with the requirements of Policies 3.30 and 3.40.

Fiscal Impact:

Funds for Business and Travel expenses are included in the FY 2018-2019 Budget.

Environmental Review:

- A. This Board action is not a project that would have a significant effect on the environment as defined by the California Environmental Quality Act (CEQA), as amended. 14 Cal. Code Regs. §15378. This Board action is not a "project" subject to CEQA. Cal. Pub. Res. Code §21065.
- B. California Coastal Act Review: This Board action is not a "development" as defined by the California Coastal Act. Cal. Pub. Res. Code §30106.

Page 2 of 2

Application of Inclusionary Policies:

Not applicable.

Prepared by:

TONY R. RUSSELL DIRECTOR, BOARD SERVICES/AUTHORITY CLERK

TRAVEL REQUEST

LEE PARRAVANO

SAN DIEGO COUNTY REGIONAL AIRPORT AUTHORITY <u>OUT-OF-TOWN TRAVEL REQUEST</u>

GENERAL INSTRUCTIONS:

- A. All travel requests must conform to applicable provisions of Policies 3.30 and 3.40.
- B. Personnel traveling at Authority expense shall, consistent with the provisions of Policies <u>3.30</u> and <u>3.40</u>, use the most economical means available to affect the travel.

1. TRAVELER: Travelers Name:	Lee	Parravano			Dept:	16
Position:	☐ Board Member	Fresident/CEO	Gen. Counsel		Chief /	Auditor
	All other Authority e	mployees (does not a	require executive committe	ee administra	tor approv	al)
2. DATE OF RE	EQUEST: 4/4/2019	PLANNED DATE OF	DEPARTURE/RETURN:	6/9/2019	/ 6/12	/2019
of paper as n Destination: Explanation earn 21 hou 4. PROJECTED A. TRA B. LOD C. MEA D. SEM E. ENT	necessary): : Bloomington, MN (Minneapolis-St. Paul) : The AAIA conference urs of Continuing Profes D OUT-OF-TOWN TRA' NSPORTATION COST AIRFARE RENTAL CAR (Must co OTHER TRANSPORTA	provides networking sional Education (CFVEL EXPENSES S: complete page 2) ATION (Taxi, Train)	\$ \$ \$ \$ \$ \$ \$ \$ \$ \$ \$ \$ \$ \$ \$ \$ \$ \$ \$	ociation of Air lal Conference cific to airpor	ue on extr	ra sheets
Permitted in lim Risk Manageme	nt <u>prior to travel</u> in orde	st be pre-approved. r to obtain insurance	Provide a copy of Out-o identification card coveries. I certify that the above	ng rental per	iod.	
associated expe	nses conform to the Au	thority's Policies 3.30	0 and 3.40 and are reaso	nable and dir	ectly relat	ed to the
Authority's busin Travelers Signa		- Canan	Dat	e: 4/5/	/19	
Clerk's signature By my signature 1. I have co 2. The cond Authority 3. The cond	e is required). be below, I certify the followorscientiously reviewed cerned out-of-town travery's business and reason	owing: the above out-of-tovel and all identified enable in comparison to all identified enable and all identified e	Administrator is the Executive travel request and the expenses are necessary for the anticipated benefit expenses conform to the research to the research to the research traverses conform traverses conformation traverses	details provions the advance to the Author	ded on the cement of rity.	e reverse. the
Administrator's	s Signature:			_ Date:		
AUTHORITY	CLERK CERTIFICA	ATION ON BEHA	LF OF EXECUTIVE			


(Leave blank and we will insert the meeting date.)

(Please leave blank. Whoever clerk's the meeting will insert their name and title.)

by the Executive Committee at its

, hereby certify that this document was approved

meeting.





Minneapolis-St. Paul, MN June 9-12, 2019









Mall of America® is more than a shopping mall near the Twin Cities. It's over 520 shops full of tax-free shopping and 50 restaurants full of delicious food. It's Nickelodeon Universe®, SEA LIFE® Minnesota Aquarium, FlyOver America, Crayola Experience, and more — all under one roof.

Most of all, it's an unforgettable experience. And it's all right here in Bloomington, MN. Come see what's in store.

<u>bloomingtonmn.org/things-to-do/mallofamerica</u> <u>mallofamerica.com</u>



Registration Information

CPE

The AAIA has put together an educational and stimulating agenda which qualifies for 21 hours of continuing professional education (CPE).

REGISTRATION FEES

Registration Type	Registration Fee
Early Registration	***************************************
ANA Member (Prior to 5/1)	\$800
Early Registration Non AAIA Member (Prior to 5/1)	\$925
Standard Registration AAIA Member (After 5/1)	\$900
Standard Registration Non AAIA Member (After 5/1)	\$1,025
Guest Fee	\$100

As in the past two years, the AAIA will utilize an online registration service. This link is available at airport-auditors.com. In order to qualify for the early registration fee, conference registration must be complete by May 1st, 2019 and payment must be received by May 15th, 2019 Registration completed after May 1st will be processed at the standard registration rate.

Please note you are considered fully registered to the conference <u>only</u> when payment (Check or Credit Card) has been received and you have completed the registration forms online.

You will be able to make credit card payment at the time of registration. If you wish to pay by check, please complete the registration online and mail your check to the following address:

Association of Airport Internal Auditors

c/o Michael Gee, Co-Treasurer

Metropolitan Airports Commission 6040 28th Avenue South Minneapolis, MN 55450-2799

Email: treasurer@airport-auditors.com





Conference Hotel

EMBASSY SUITES MINNEAPOLIS AIRPORT

Welcome to Embassy Suites Minneapolis - Airport hotel.
Just one mile from Minneapolis St. Paul International Airport (MSP), the hotel is located in Bloomington, Minnesota.
The closest Embassy Suites to MSP Airport and the Mall of America.

For your convenience, the hotel provides complimentary shuttle transportation to Mall of America and MSP Airport. Hiawatha Light Rail, located directly across the street from the hotel, offers guests an easy commute to downtown Minneapolis and St. Paul.



Relax in a spacious two-room suite with separate living and sleeping areas, two HDTVs, wet bar, refrigerator, microwave and WiFi. Start the day with a complimentary cooked-to-order breakfast, and each evening, relax with your group or meet new friends during our Evening Reception with complimentary refreshments. For registered hotel guests only. All guests enjoy access to our full-service fitness center and indoor pool.

A block of rooms for single occupancy has been reserved at the Embassy Suites Minneapolis Airport at a conference rate of \$159 + Tax (14.525%) per night. An extra charge may apply for 2 or more guests sharing the same guestroom.



7901 34th Avenue South Bloomington, Minnesota 55425 Local: 952-854-1000

RESERVATIONS

Reservations may be made via credit card using one of the following options:

Group Webpage:

group embassysuites.com/2019aaia30thannualconference

Hotel Webpage:

embassymspairport.com

Enter in the dates of stay, and then select 'add special rate code.' In the 'Group Code' box, enter the following: AAI

Telephone: Call 952-854-1000 or 1-800-Embassy, and let them know you need to make a reservation in the 2019 AAIA 30th Annual Conference block. Let them know the Group Code: AAI

The **cutoff date** for guaranteed hotel rates is **May 15**, 2019. At that time, the remaining rooms in the block will be released and there will be no guarantee of being able to reserve a room at the conference rates. Check-in time is 4:00pm and check-out time is 12:00pm.



ASSOCIATION OF AIRPORT INTERNAL AUDITORS

30th Annual Conference, Minneapolis-St. Paul June 9-12, 2019

Learning Objectives: Participants will gain an understanding of various airport business practices and learn techniques to monitor or audit various airport tenant activities. The conference sessions will provide ideas of where to focus limited time and resources, tips to improve practices, and will discuss actual approaches to audit airport operations, tenants, and contractors.

Program Description: Speakers from the profession, consulting firms, public accounting, and government will present ideas, concepts, and other industry-specific audit content. Topics include audits of concessions, parking, rental cars, construction, risk, fraud, communication skills and tips in using information technology to enhance audit capabilities. See the conference agenda above for more information.

Program Level: Entry level to intermediate. Sessions are designed for auditors or financial staff charged with overseeing the contractual requirements of airport tenants and other airport-related processes. Material is designed for participants who have experience auditing and managing airport operations and tenants, as well as for participants new to the airport environment.

Prerequisites: None

Advanced Preparation: No advance preparation is required.

Delivery Method: Group Live.

Recommended CPE and Fields of Study: All participants are eligible to receive up to 21 CPE credits. See Agenda for Fields of Study.

Registration Instructions and Attendance Requirements: Conference fees are included in the registration package herein and can also be obtained from the Association's website: www.airport-auditors.com. In order to be awarded full credit hours, participants must be present, and register attendance and departure on Sign-In Sheets.

Refund/Cancellation Policy: Refunds in full must be requested in writing by May 15, 2019. Refund requests should be sent via email to Michael Gee at Mike.Gee@mspmac.org. No refunds will be granted after May 15, 2019; however, the remitting organization can send another participant in place of the original registrant.

Contact Information and Complaint Concerns Resolution Policy: For more information regarding refunds, complaints, concerns, and/or program cancellation policies, please contact Janice Mirarchi at 215.937.6982 or Janice.Mirarchi@phl.org. Written complaints or concerns should be addressed to:

Janice Mirarchi

Contracts Audit Supervisor, Division of Aviation Philadelphia International Airport Terminal E, 3rd Floor Philadelphia, PA 19153



The Association of Airport Internal Auditors is registered with the National Association of State Boards of Accountancy (NASBA), as a sponsor of continuing professional education on the National Registry of CPE Sponsors. State boards of accountancy have final authority on the acceptance of individual courses for CPE credit. Complaints regarding registered sponsors may be addressed to the National Registry of CPE Sponsors, website: www.nasbaregistry.org

BUSINESS EXPENSE

KIM BECKER

SAN DIEGO COUNTY REGIONAL AIRPORT AUTHORITY

BUSINESS EXPENSE REIMBURSEMENT REPORT

January & February 2019
Period Covered

			Kimberly J. Becker				
DATE	G/L Account		Description		***************************************	Λ8/1	OUNT
01/30/19 02/20/19 02/20/19 02/20/19	66240.100 66290.000 66240.100 66290.000	Dinner Parking Dinner Parking	Communications Strategy Discussion Meeting with Mayor Faulconer Meet & Greet with Nora Vargas Meet & Greet with Nora Vargas		54,26	\$ \$ \$	125.60 15.00 24.00
02/28/19	66290.000	Parking	Marketing Summit at Petco Park			\$ \$	1.25
				3	TOTAL	\$ -	175.85
Reimbursement	Policy and that any eport of business e	purchases that an	to Authority *Policy 3.30 - Business Expense e not allowed will be my responsibility. I further rred in connection with official Authority	Appr	oved by whive a ts Mara	the	ittee
* Policy 3.30	Kse	at it	ts Mara	Ju 25	,201a		
DATE	3/18/1	Kimbe	erly J. Becker	plua	thema	ales	
DATE				Ass	+ Anthe	nty	Clerk

BER Resubmitted to reflect correction of 01/30/19 DINNER Receipt.

Subject: Location: Communications Strategy Discussion - Barbara Chodos and Rachel Laing Craft & Commerce, 675 W. Beech Street, San Diego, CA 92101 (619.269.2202)

Start: End:

Wed 1/30/2019 5:15 PM Wed 1/30/2019 7:45 PM

Show Time As:

Out of Office

Barbara Chodos SD Rusiness Journal

Rachel Lange Lange Consulting

Recurrence:

(none)

Meeting Status:

Meeting organizer

Organizer:

Becker Kimberly

Required Attendees:

rachel@laingstrategic.com; bchodos@sdbj.com

Categories:

Out of Office

Open Table Confirmation #72144

Coaft à Possence 675 M Reech St

San Diego (A. 1997)

[619] 269-2202

Date: Jan30'19 06:38PM

Card Type: MC

Acct #: XXXXXXXXXXXXXXXX8006

Card Entry: SWIPED Trans Type: PURCHASE

Trans Key: GIG009102624096

Auth Code: 05754Z

Check: 2779 Table: 24/1

Server: 1010 Dlivia E

Subtotal:

105.60

SIGNATURE

I AGRET BY PAY THE ABOVE TO US ACCORDING TO BY CAPE THOSER

AGREEM

San Diego CA, 92101 [619] 269-2202

1010 Olivia E

Tb1 24/1 Chk 2779 Gst 3 Jan30'19 05:17PM HERE 3 Pot Taco 6.00 1 Hummus 2.00 1 Brussel Sprouts 10.00 1 Fries 5.00 +9.00 MP 1 Broccoli 8:00 1 Squash 10.00

SUBTOTAL 98.00
TAX 7.60
06:36PM TOTAL DUE 105-60.

Providing shelter from the storm #cheftedd

Communications Drawnic.
B. Cholos 50BJ
R. Laing

Subject:

Kim/April, Quarterly Meeting with Mayor Faulconer

Location:

Mayor's Office, 202 C Street, 11th Floor, San Diego, CA 92101 (619.236.7739)

Start:

End:

Wed 2/20/2019 3:00 PM Wed 2/20/2019 3:30 PM

Show Time As:

Out of Office

Recurrence:

(none)

Meeting Status:

Meeting organizer

Organizer:

Required Attendees: **Optional Attendees:**

Becker Kimberly **Boling April**

Crowell Holly

Categories:

Out of Office

Contact

Michelle Porras Director of Scheduling mporras@sandiego.gov 619.236.7739

> THIS SIDE UP - ON DAS ELCOME TO ACE PARKING LOT 28 2 HOUR PARKING

THIS IS YOUR RECEIPT Meter: 03010920-3010920 Trans: 026402

Purchase Time: 2:42PM FEB 20 19 SPACE: 003

Price: \$15.00

Card: ************8006 Auth: 07496Z

PERMIT EXPIRES:

NO IN/OUT PRIVILEGES THANKS FOR PARKING WITH ACE, QUESTIONS CALL: 800-925-7275

Monthly meetings with Major Faultoner

THIS SIDE UP - ON DASH

Craft & Commerce

675 W Beech St

San Diego CA, 92101 [619] 269-2202

Date:

Feb20'19 06:57PM

Card Type: MC

Acct #:

XXXXXXXXXXXXX1802

Card Entry: SWIPED Trans Type: PURCHASE

Frans Key: KIK008893340896

4uth Code: 621047

Check:

1869 32/1

lable: Server:

1001 Victoria

btotal:

46.87

I AGREE TO PAY THE ABOVE TOTAL ACCORDING TO MY CARD ISSUER AGREEMENT '

City of San Diego

America's Finest City Wed Feb 20, 2019 05:15 PM

> Pole. N-1500W Trans. 00448 Paid: \$ 1.25

Expires

06:00 PM 02/20/2019 06:00 PM

Place on dash - face up

675 W Beech St

San Diego CA, 92101 [619] 269-2202

1001 Victoria ------

Tb1 32/1

Chk 1869 Feb20'19 05:35PM Gst 3

HERE

1 Brussel Sprouts

1 Broccoli

1 Pot Taco

10,00 8.00

SUBTOTAL

TAX

06:52PM TOTAL DUE

6.74

93.74

Providing shelter from the storm #cheftedd

Meet & Greet N. Vargas

20.00 Food 4.00 Tip \$ 24.00 Tota

Guests: Kim Bes

Subject:

Meet & Greet - Nora Vargas

Location:

Craft & Commerce, 675 W Beech Street, San Diego, CA 92101 (619.269.2202)

Start: End:

Wed 2/20/2019 5:30 PM

Show Time As:

Wed 2/20/2019 7:00 PM

Out of Office

Recurrence:

(none)

Meeting Status:

Meeting organizer

Organizer:

Becker Kimberly

Required Attendees:

rachel@laingstrategic.com; nora@noravargas.com

Optional Attendees:

nvargas@planned.org; Castro, Mabi

Categories:

Out of Office

Nora Vargas

nora@noravargas.com

Rachel Laing

rachel@laingstrategic.com

Kim Becker

kbecker@san.org

Open Table Confirmation #68068

Nona Vargas 50 Planed Rache I Lang Lang Consulting

SAN DIEGO COUNTY REGIONAL AIRPORT AUTHORITY

MISSING RECEIPT FORM

Employee/Department Head Kimberly J. Becker President/CEO Executive Division, BU6	must complete form below.
Date of Purchase/Event:	February 28, 2019
Description of Item/Event:	Parking
Vendor/Event Name:	Marketing Summit, Petco Park
Dollar Amount:	\$10.00
Reason for Missing Receipt:	Lost Receipt
I hereby certify that the original state of the control of the con	I receipt in question was lost or none was issued to me. Date
Department Head Signature	Date



Meeting:

Innovation and Revenue Management Community Partnership Summit

Date:

February 28, 2019 – 12:30 pm to 5:00 pm

12:30-1:30 p.m.

Networking Lunch with Community Partners

1:30-5:00 p.m.

Partnership Summit

- 1:30 3:00 Strategy Initiative by Agency
 - o Padres
 - o HMA
 - o Downtown Partnership
 - o EDC
 - o Convention Center
 - o Tourism Authority
 - o SAN
- 3:00 3:15 Break
- 3:15 4:00 Roundtable Exercises Finding Synergies
- 4:00 5:00 Readouts and Next Steps

SAN DIEGO COUNTY REGIONAL AIRPORT AUTHORITY

BUSINESS EXPENSE REIMBURSEMENT REPORT

M	arch 2019
Period 0	Covered

Kimberly J. Becker

303/04/19 66240.100 Clunch Ball Hall Restaurant \$ 30.86 303/06/19 66240.100 Parking Island Prime Restaurant \$ 11.00 303/12/19 66290.000 Parking Intercontinental Hotel \$ 75.57 15.00 303/04 & 03/07 66290.000 Parking Intercontinental Hotel \$ 15.00 \$ 2.75	DATE	G/L Account		Description		AN	OUNT
03/10/19 66290.000 Parking Island Prime Restaurant \$ 43.62 63/11/19 66290.000 Parking Intercontinental Hotel \$ 75.57 15.00 803/10/19 66290.000 Parking Intercontinental Hotel \$ 15.00 803/10/19 66290.000 Parking Intercontinental Hotel \$ 15.00 803/10/19 66290.000 Parking Intercontinental Hotel \$ 15.00 8 2.75 8 15.00 8 2.75 8 178.80 8 178.80							
Sacknowledge that I have read, understand and agree to Authority *Policy 3.30 - Business Expense Reimbursement Policy and that any purchases that are not allowed will be my responsibility. I further certify that this report of business expenses were incurred in connection with official Authority business and is true and correct. *Policy 3.30 - Business Expense Reimbursement Policy and that any purchases that are not allowed will be my responsibility. I further certify that this report of business expenses were incurred in connection with official Authority business and is true and correct. *Policy 3.30 - Business Expense Reimbursement Policy and that any purchases that are not allowed will be my responsibility. I further certify that this report of business expenses were incurred in connection with official Authority business and is true and correct. *Policy 3.30 - Business Expense Reimbursement Policy and that any purchases that are not allowed will be my responsibility. I further certify that this report of business expenses were incurred in connection with official Authority business and is true and correct. *Policy 3.30 - Business Expense Reimbursement Policy and that any purchases that are not allowed will be my responsibility. I further certification and the province of the provinc				•			43.62
03/12/19 03/20/19 03/20/19 03/04 & 03/07 06290.000 06290.000 06290.000 Parking Parking Meter Charge for 03/04 & 03/07 Mtg TOTAL TOTAL TOTAL 1 acknowledge that I have read, understand and agree to Authority *Policy 3.30 - Business Expense Reimbursement Policy and that any purchases that are not allowed will be my responsibility. I further certify that this report of business expenses were incurred in connection with official Authority business and is true and correct. *Policy 3.30		The state of the s	14 25 3 3 3 3 2 2 3 4 3 4 3 5 5 5 5 5 5 5 5 5 5 5 5 5 5 5	15 P.			11.00
O3/2019 O3/04 & 03/07 O3/04 O3/07 O3/04 & 03/07 O3/04 O3/07 O3/04 O3/07 O3/04 O3/07 O3/04 O3/07 O3/04 O3/07 O3/07 O3/04 O3/07 O3						\$	75.57
I acknowledge that I have read, understand and agree to Authority *Policy 3.30 - Business Expense Reimbursement Policy and that any purchases that are not allowed will be my responsibility. I further certify that this report of business expenses were incurred in connection with official Authority business and is true and correct. *Policy 3.30							15.00
I acknowledge that I have read, understand and agree to Authority *Policy 3.30 - Business Expense Reimbursement Policy and that any purchases that are not allowed will be my responsibility. I further certify that this report of business expenses were incurred in connection with official Authority business and is true and correct. *Policy 3.30	980.00			Meter Charge for 03/04 & 03/07 Mtg		\$	2.75
Reimbursement Policy and that any purchases that are not allowed will be my responsibility. I further certify that this report of business expenses were incurred in connection with official Authority business and is true and correct. * Policy 3.30					TOTAL	\$	178.80
DATE	Reimbursement certify that this re and is true and c * Policy 3.30 NAME	Policy and that any eport of business ex			-		

Alan Kwistkowski Transportation Allranea Group Na: Son Diejo Thans of Issus

Santos Naty

Subject:

Adrian / Kim - Breakfast

Location:

Hob Nob Hill Restaurant, 2271 1st Avenue, San Diego, CA 92101 (619.239.8176)

Start: End: Mon 3/4/2019 7:30 AM Mon 3/4/2019 8:30 AM

Show Time As:

Out of Office

Recurrence:

(none)

Meeting Status:

Meeting organizer

Organizer:

Becker Kimberly

Required Attendees:

adrian@tagsandiego.com

Optional Attendees:

Adrian Kwiatkowski

Categories:

Out of Office

Breakfast - Hob Nob

HOB NOB HILL RESTAURANT 2271 FIRST AVE SAN DIEGO CA 92101 619-239-8176

Term ID: 01277473 Server ID: 1

Ref #: 273

Sale

MASTERCARD Entry Method: Swiped

Amount:

25.8

Tip:

301

Total:

2000

03/04/19

08:18:13

Inv #: 273

Appr Code: 04426Z

Apprvd: Online

Batch#: 000137

Customer Copy

(GUEST CH	HECK	
1	10 Table No		6713766
1		THICH	(110100
2			
3			
4	S	rob	850
5		WW	
6			
7			
8			
9			
10			
11			-
12			
13			
14		ì	
15	Oat	Sp.	900
16	Coffee Tea	a Milk	620
THANK YOU		FOOD	2400
		BEVERAGE	
		SUB TOTAL	
	7= n = 1 n	TAX	186
***************************************		TOTAL	2586

GUEST I	RECEIPT	713766
	Date	Amount

Subject: Patricia Prado / Kim Becker - Discuss Community Engagement Location: Bali Hai Restaurant, 2230 Shelter Island Drive, San Diego, CA 92106 (619.222.1181) Start: Wed 3/6/2019 12:30 PM Patricia Prada End: Wed 3/6/2019 2:00 PM VP- Community Engagement Cal State University Show Time As: Out of Office Recurrence: (none) Meeting Status: Meeting organizer Organizer: Becker Kimberly 0016 Required Attendees: pprado@csusm.edu Server: NIGHGLAS C (#409) **Optional Attendees:** mjones@csusm.edu 03/06/19 13:40, Keyed T: 30 Term: 1 Categories: Out of Office Bali Hai Restaurant (619)222-1181 MERCHANT #: 000453869042 Open Table Confirmation #2110131319 CARD TYPE ACCOUNT NUMBER MASTER CARD XXXXXXXXXXXXXXX006 Lunch - Bali Hai 00 TRANSACTION APPROVED AJTHORIZATION #: 09704Z MID: 45023914465 HASTERCARD: XXXXXXXXXXXXXXXX8006 Approval Code: 09704Z BALT MAI RESTAURANT Entry: CHIP (619)222-1181 BaliHaiRestaurant.com Ado Label: MASTERCARD 0016 TABLE 30 #Party 2 AIO: A0000000041010 NICHOLAS C SvrCk: 4 12:44 03/06/19 TV9: 0000008000 DINING ROOM COCKTAIL 131: 6800 AKL: 00 2 CASHEW CHICKEN SALAD 30.00 CVM: SIGN 1 HERB TEA 3.00 Reference: 0306010000016 S/C: 3% SURCHARGE * 0.99 WAS TYPE: Credit Card SALE Sub Total: 33.99 CHECK: 36.62 2.63 Sub Total: 36.62 IP: 13/06 13:21 TOTAL: 36.62 TOTAL: * A 3% surcharge is added to each guest check, due to increase in costs. Mahalo! **** Follow us on **** Facebook @ BaliHaiRestaurant Instagram @BaliHaiRestaurant #paradise Twitter @BaliHaiSD

Duplicate Copy

CARDHOLDER WILL PAY CARD ISSUER ABOVE --AMOUNT PURS AND TO CARDHOLDER AGRECMENT *PLEASE LEAVE STONED COPY FOR SERVER* --

Subject:

John Duval / Kim Becker - Dinner

Location:

Island Prime, 880 Harbor Island Drive, San Diego, CA 92101 (619.298.6802)

Start: End:

Mon 3/11/2019 5:30 PM Mon 3/11/2019 7:30 PM

Show Time As:

Out of Office

Recurrence:

(none)

Meeting Status:

Meeting organizer

Organizer:

Becker Kimberly

Required Attendees:

jduval@austin-ind.com

Categories:

Out of Office

Open Table Confirmation #2111194424

Receipt

880 Harbor Island Drive San Diego, CA 92101

Sale

Receipt Number:

8105421

Arived:

11 Mar 2019 05:19 Fil

Paid: Tisket Number:

11 Mar 2019 08:06 Fm

Fayment Method:

29245 MasterCard 800

Aproval Code: Valet Fee:

1052-14

lip:

\$7.... \$4.00

Total:

\$11.00

We appreciate your business. Thank you for parking with us. John Dural Aust in Commercial

re: Fiture of JAN

1

Subject:

Keith / Kim / Matt - Dinner

Location:

Great Maple, 1451 Washington Street, San Diego, CA 92103

Start:

Tue 3/12/2019 5:00 PM

End:

Tue 3/12/2019 6:30 PM

Show Time As:

Out of Office

- Keith modesx. Trustee- Union Yes

Recurrence:

(none)

- matt Harry

Meeting Status:

Meeting organizer

Organizer: Required Attendees: Becker Kimberly

kmaddox@unionyes.org; Harris Matt

Optional Attendees:

jbarney@unionyes.org; nhernandez@unionyes.org; Armijo Sandra

Categories:

Out of Office

Dinner- Great maple

Great Maple 1451 Washington St. 619-255-2282

Server: Liset 4/1

03/12/2019 6:42 PM

Guests: 3

20062

H Chili FF Salted Caramel Pork Ribs

6.00 19.00

Turkey Bolognese (2 @17.00)

34.00

Subtotal Tax

78.00 6.04

Total

84.04

Balance Due

84.04

Thank You Come Again

Great Maple 1451 Mashington St. 619-255-2282

Server: Liset

06:44 PM 4/1

DOB: 03/12/2019 03/12/2019

2/20062

2097201

SALE

Mastercard

Card #XXXXXXXXXXXXXXXXX006

Magnetic card present: BECKER KIMBERLY

Card Entry Method: S

Approval: 02934Z

63,57

Amount:

\$ 84.04

+ Tip: 12.00

= Total: 100 04

I agree to pay the above total amount according to the card issuer agreement.

> Great Maple Thank You

Conte Again

v Cashair Thras

1

Subject:

Kyoto Prize Symposium

Location:

InterContinental Hotel 901 Bayfront Ct. San Diego, CA 92101

Start: End:

Wed 3/20/2019 6:00 PM Wed 3/20/2019 9:00 PM

Recurrence:

(none)

Meeting Status:

Accepted

Organizer:

Hawthorne Cynthia

Required Attendees:

Cox Greg; Marshall.Anderson@sdcounty.ca.gov; Becker Kimberly (kbecker@san.org);

Brown Hampton (hbrown@san.org); Russell Tony; Diekman Susan; Quiroz Maria;

Robinson Paul; Trudy@trudystambook.com

Categories:

Out of Office

Kyoto Prize	Symposium
2019 Kyoto	Prize Gala

Wednesday, March 20, 2019 5:30 p.m. – 9:00 p.m.

InterContinental Hotel 901 Bayfront Ct. San Diego, CA 92101

This gala will celebrate the 34th annual Kyoto Prize laureates and help fund this year's Scholarships for San Diego County and Tijuana high school students. The event will serve as the distinguished opening ceremony for the 2018 Kyoto Prize Symposium. Recipients of the 2019-2020 Kyoto Prize Scholarships will be announced.

5:30 p.m. – 6:30 p.m.

Cocktails and Registration

6:30 p.m. - 9:00 p.m.

Opening Ceremony and Dinner

Dress - Black tie

Table of 10

Supervisor Greg Cox

Marshall Anderson (G. Cox guest)

Paul Robinson

Trudy Stambook (P. Robinson guest)

Kim Becker

Hampton Brown

Tony Russell

Susan Diekman

Maria Quiroz

Cynthia Hawthorne

Michael Hawthorne (C. Hawthorne guest)




ACE PARKING MANAGEMENT, INC.

03/20/19

LOCATION Intercontinental Amount Received \$ 15.00

RECEIPT OF PAYMENT



Subject:

Adrian / Kim - Breakfast

Location:

Hob Nob Hill Restaurant, 2271 1st Avenue, San Diego, CA 92101 (619.239.8176)

metered Rocking

Start: End: Mon 3/4/2019 7:30 AM Mon 3/4/2019 8:30 AM

Show Time As:

Out of Office

Recurrence:

(none)

Meeting Status:

Meeting organizer

Organizer:

Becker Kimberly

Required Attendees:

adrian@tagsandiego.com

Optional Attendees:

Adrian Kwiatkowski

Categories:

Out of Office

Subject:

Jerry / Kim - Breakfast

Location:

Hob Nob Hill Restaurant, 2271 1st Avenue, San Diego, CA 92101 (619.239.8176)

metre 2 Ronking

Start: End:

Thu 3/7/2019 7:30 AM

Show Time As:

Thu 3/7/2019 8:30 AM Out of Office

Recurrence:

(none)

Meeting Status:

Meeting organizer

Organizer:

Becker Kimberly

Required Attendees:

jsanders@sdchamber.org

Optional Attendees:

rlindell@sdchamber.org

Categories:

Out of Office

A. BOLING

SDCRAA

SAN DIEGO COUNTY REGIONAL AIRPORT AUTHORITY 2019

MAR 28 2019

MONTHLY MILEAGE and PARKING FEE REIMBURSEMENT REPORT

EMPLOYEE C. April Bo			PERIOD COVERED March 2019	
	NT/DIVISION		March 2019	
Date	Miles driven	Destination and purpose of trip	Parking fees & other transportation costs paid	\$\$\$
3/6/19	34.00	Barona Resort/SANDAG Board I	Retreat	1
3/12/19	30.50	Coasterra/Lunch w/Kim		
3/14/19	29.40	Airport/ALUC/Board Mtg.		
3/18/19		Port/SD Port Mtg.		
3/22/19	25.00	SANDAG/BOD Business Mtg.		
3/25/19		Airport/Exec./Finance Comm. Mt	g.	1
3/25/19		SANDAG/Airport Connectivity/Su		
				
			,	1
JBTOTAL .	202.70		SUBTOTAL	

Computation of Reimbursement

		202.70
REIMBURSEMENT RATE: (see below) *	Rate as of January 2019 X	0.580
TOTAL MILEAGE REIMBURSEMENT		117.57
PARKING FEES/TOLL CHARGES (ATTACH RECEIPTS)		-
TOTAL REIMBURSEMENT REQUESTED		\$ 117.57
	A CONTRACTOR OF THE PROPERTY O	LOGICAL PROPERTY.
Policy 3.30 - Business Expense Reimbursement Policy and that any purchases/claims that are not allowed will be my responsibility. I further certify that this report of business expenses were incurred in connection with official Authority business and is true and correct. Business Expense Reimbursement Policy 3.30		y Canada Sana
SIGNATURE OF EMPLOYEE	DEPT./DIV. HEAD APPROVAL	

J. SCHIAVONI

SAN DIEGO COUNTY REGIONAL AIRPORT AUTHORITY

MAR 25 2019

2019

Board Services

MONTHLY MILEAGE and PARKING FEE REIMBURSEMENT REPORT

EMPLOYEE N			PERIOD COVERED			
	Johanna Sc	hiavoni	2/26/2019-3			
DEPARTMEN	T/DIVISION		H			
D.4	T.,	lp	2.1: 6.2.4			
Date	Miles driven	Destination and purpose of trip	Parking fees & other transportation costs pa	\$\$\$		
3/21/19	11.20	Courtyard Marriott Liberty Station				
3/25/19	7.70	SDCRAA				

SUBTOTAL	18.90		SUBTOTAL	-		

Computation of Reimbursement

		18.90
REIMBURSEMENT RATE: (see below) *	Rate as of Januar X	 0.58
TOTAL MILEAGE REIMBURSEMENT		10.96
PARKING FEES/TOLL CHARGES (ATTACH RECEIPTS)		-
TOTAL REIMBURSEMENT REQUESTED		\$ 10.96
Tacknowledge that I have read, understand and agree to *Authority Policy 3.30 - Business Expense Reimbursement Policy and that any purchases/claims that are not allowed will be my responsibility. I further certify that this report of business expenses were incurred in connection with official Authority business and is true and correct. Business Expense Reimbursement Policy 3.30		
SIGNATURE OF EMPLOYEE	DEPT./DIV. HEAD APPROVAL	

TRAVEL EXPENSE

G. COX

SAN DIEGO COUNTY REGIONAL AIRPORT AUTHORITY

TRAVEL EXPENSE REPORT - Board Members

(To be completed within 30 days from travel return date)

Greg Cox

Board member name:

Departure Date:

eparture Date: lestination:	3/30/2019 Mexico City, MX (San Diego Chamb	_	ırn Date:		4/3/2019		Repo	ort Due:	5/3	3/19
Please refer to the Authority pprovals. Please attach al	Travel and Lodging Expense Reimbull required supporting documentation.	ırsement Pol	icy, Article	3, Part 3.4,	Section 3	.40, outlini				
	n the space provided below. Isiness Expense Reimbursement Polic	v 3 30	4	Travel and	Lodaina F	voense Re	imbursemer	nt Policy 3	40	
	SINGS Expense Frames serient Sing	Authority		THOU GIVE			per Expens		-14	
		Expenses (Prepaid by	SUNDAY	MONDAY	TUESDAY	WEDNESDAY	THURSDAY	FRIDAY	SATURDAY	
		Athty)	3/31/19	4/1/19	4/2/19	4/3/19			3/30/19	TOTALS
Dally PerDiem Limitations			000 45	220.45	220.45				200 45	
**GSA Daily Hotel Rate o	tainment & Incidentals (ME&I)		339.15 118.00	339.15 118.00	339.15 118.00	Elizabeth and	en keim nie		339.15 118.00	
	ch copy of itinerary w/charges)	480.12	110.00	110,00	110.00				110.00	0.00
	py of fiyer/registration expenses)	1,700.00								0.00
Rental Car										0.00
Bas and Oil										0.00
Garage/Parking										0.00
fileage - attach mileage for	m	ļ								0.00
	ps pd.) To/From meetings, airport, etc.		11.16			7.87				19.03
lotel - Actual Expense Paid			301.16		301.16				301.16	
	of Actual or GSA Allowance)	PERM	301.16	301.16	301.16	0.00	0.00	0.00	301.16	1,204.64
lotel Taxes Paid			55.58	55.58	55.58				55.58	222.32
elephone, Internet and Fax	(1							\longrightarrow	0.00
aundry	-1.4A-1- 494 F 0 15.	E CONTRACTOR	CHE COL					SV/CIL.		0.00
Meals, Entertainment & In- Meals (include tips pd.)	Breakfast		PER AN IN	0.00000						
means (morage ups par)	Lunch			77.0					B 1772 S. S.	
	Dinner	The state of				No. of Concession, Name of Street, or other party of the Concession, Name of Street, or other pa				4
	Other Meals	1000		(12.7	-			CHEMP	KAN SE	
Entertainment (Hospitality						NE DE				
	ops and other hotel servers	ard 18	TO MY	Atlent			No della	ON THE		
	tips pd.) To/From meal destinations							31492		Parities
Total Meals, Entertainm	ent & Incidentals		0.00	0.00	0.00	0.00	0.00	0.00	0.00	
GSA Allowance for M,E	&I (from above)		118.00	118.00	118.00	0.00	0.00	0.00	118.00	
Allowable M,E&I (Lessor	r of Actual or GSA Allowance)	Yaka te	0.00	0.00	0.00	0.00	0.00	0.00	0.00	0.00
Icohol is a non-reimbursable		L								0.00
liscellaneous: Baggage fee	San Diego to Mexico City					31.20			30.00	61.20
4	1000 A 400									0.00
	Total Function	0.400.40	207.00	250.74	250.74	20.07	0.00	0.00	200.74	0.00
7.54	Total Expenses	2,180.12	367.90	356.74	356.74	39.07	0.00	0.00	386.74	1,507.19
				Grand Trip	o Total					3,687.31
				Less Cash	Advance	(attach copy o	f Authority ck)			0.00
Alcohol is a non-reimbursa	ble expense			Less Expenses Prepaid by Authority						2,180.12
Give names and business af	filiations of all persons whose meals we	ere paid by tra	veler.	Due Trave	ler - if posi	tive amount,	prepare che	ck request		
	tion will result in the delay of processing reimburse		e any	Due Autho		X	h check paya			1,507.19
vestions, please see your departmen	nt Administrative Assistant or call Accounting at ex	. 2806.			Note: Send	this report t	o Accounting	even if the	amount is \$0	terrei -
nd 3.30 - Business Expens	r acknowledge that I have read, under se Reimbursement Policy ⁵ and that an ed in connection with official Authority	y purchases	claims tha	t are not all						•
Prepared By:	Linda Gehlker				Ext.:		x2557		•	
raveler Signature:	Print/Tipe Name	/			Date:	1	16/10	j		
	- July 29			•	Date:	-1	+ + +			
Administator's signature:									•	
A	UTHORITY CLERK CERTIFICATION									
	hereby certify the	ial inis docu	ment was a	approved by	y ine Exec	utive Comm	nictee at it's	meeting o	n	
Clerk Signature:					Date:				. , , ,	
		C:\Usen	s\lgehiken\De	sktop\G. Cox -	Mexico\4-15	REV_Travel	Expense Repo	rt Board Fina	il- eff 10-08-1	8.xisx

SAN DIEGO COUNTY REGIONAL AIRPORT AUTHORITY OUT-OF-TOWN TRAVEL REQUEST

GENERAL INSTRUCTIONS:

- A. All travel requests must conform to applicable provisions of Policies 3.30 and 3.40.
- B. Personnel traveling at Authority expense shall, consistent with the provisions of Policies <u>3.30</u> and <u>3.40</u>, use the most economical means available to affect the travel.

1. TRAVELER:				
Travelers Name: Gre	eg Cox		Dept:	02-Board Services
Position: For Board M	lember President/Cl	EO 「Gen. (Counsel	Chief Auditor
☐ All other	Authority employees (does r	not require executiv	e committee admi	inistrator approval)
2. DATE OF REQUEST: _	1/24/19 PLANNED DATE	E OF DEPARTURE/I	RETURN: <u>3/30/1</u>	9 <i>l</i> 4/3/19
3. DESTINATIONS/PURPO of paper as necessary): Destination: Mexico Cit Explanation:	OSE (Provide detailed explain y, Mexico		Diego Chamber -	
A. TRANSPORTA AIRFARE OTHER TRA B. LODGING C. MEALS D. SEMINAR AND E. ENTERTAINME F. OTHER INCIDE	ANSPORTATION (Taxi, Trai CONFERENCE FEES NT (If applicable)	n, Car Rental)	\$ 500.0 \$ 100.0 \$ 1,200.0 \$ 100.0 \$ 1,700.0 \$ 3,700.0	00 00 00 00
CERTIFICATION BY 1	'DAVELED By my signatu	ra balow. Loortify t	hat the above list	ad out of town traval and
	rm to the Authority's Policies			
CERTIFICATION BY	ADMINISTRATOR (Whe	ere Administrator is	s the Executive Co	ommittee, the Authority
Clerk's signature is required By my signature below, I conscientiou 1. I have conscientiou 2. The concerned out- Authority's business	d). ertify the following: sly reviewed the above out-o -of-town travel and all identifi s and reasonable in compari -of-town travel and all identifi	of-town travel requied ed expenses are n son to the anticipa	est and the details necessary for the ted benefit to the	s provided on the reverse. advancement of the Authority.
Administrator's Signature	:		Dat	e:
	CERTIFICATION ON BI	EHALF OF EXE	ECUTIVE CON	

« All Events (https://sdchamber.org/events/)

2019 BINATIONAL DELEGATION TO MEXICO CITY

March 31 @ 7:00 pm - April 3 @ 12:30 pm

Apply Now | Deadlines | Hotel | Flights | Sponsorship (/wp-content/uploads/2016/11/Sponsorship-Package-compressed-compressed-min.pdf) | En Español (https://sdchamber.org/events/mx2019espanol/)



Over the past year, issues surrounding trade, border security, the environment, and infrastructure improvements have put a spotlight on our border region. Now, with a new Presidential administration in Mexico, it is important that we share our region's story of successful collaboration and reaffirm our commitment to the U.S.-Mexico relationship. We can't do it alone. We need all the voices that make up our diverse and dynamic cross-border business community to make a strong, lasting impact. That message is most effective when we have a large, diverse representation of business and community leaders joining with us.

The 14th Annual Binational Delegation to Mexico City provides an opportunity for participants to meet with key federal officials and diverse business industry leaders to discuss 2019's major areas of focus: U.S.-Mexico-Canada Agreement (NAFTA 2.0), border infrastructure, transboundary pollution, immigration/workforce integration, private & public sector partnerships, and foreign investment opportunities in Latin America.

Delegates will also benefit from the opportunity to network and cultivate strong political and business relationships.

Please click here (https://sdchamber.org/2017/03/annual-binational-delegation-mexico-city-champions-u-s-mexico-relationship/) for a recap of the 2018 trip and see what can be accomplished when we work together with a strong, unified binational voice. Also, see why Mexico City was named the #1 Place to Go in 2016

(http://www.nytimes.com/interactive/2016/01/07/travel/places-to-visit.html?_r=1), according to The New York Times!

DEADLINES & IMPORTANT DATES

- February 15 Last day for early-bird pricing
- March 11 Hotel room block closes at 3:00 PM PST
- March 15 Last day for hotel cancellations, must cancel by 3:00 PM PST
- March 22 Last day for regular pricing
- March 27 Pre-trip meeting for delegates at 10:30 AM
- March 27 Last day to submit an application for the trip

EVENT DETAILS

Date: Sunday, March 31 (7:00 PM) - Wednesday, April 3, 2019 (12:30 PM)

Location:

Four Seasons Hotel Mexico City
Paseo de la Reforma 500
Cuauhtémoc, Juarez, 06600 Mexico City, Mexico
Click for map/directions (https://www.google.com/maps/dir/"/Four+Seasons+Mexico+D.F./data=!
4m5!4m4!1m0!1m2!1m1!1s0x85d1ff4eecb66801:0x60bfab50fe53fe4f?
sa=X&ved=0ahUKEwjlkfXSgaLRAhXGllQKHczIDp8Q9RcljAEwDg)

Contact Details:

Lisa Kelley (English) Ph: 619-544-1343

Email: lkelley@sdchamber.org (mailto:lkelley@sdchamber.org)

Kenia Zamarripa (Español)

Ph: 619-544-1316

Email: kzamarripa@sdchamber.org (mailto:kzamarripa@sdchamber.org)

PARTICIPATION FEE*

Please note: participation fee does not include hotel or airfare, or ground transportation.

CHAMBER MEMBER PARTICIPATION

- \$1,700 per person (until February 15) Early Bird Price!
- \$2,300 per person (February 16 March 22)
- \$1,300 for spouse/guest from the same company

NON-MEMBER PARTICIPATION

- \$2,800 per person (until March 22)

ALL LATE APPLICATIONS

- \$3,300 per person (March 23 - 27)

*Participation subject to application approval. Includes all meals, meetings, and receptions. Absolutely no applications accepted after March 27. Payment must be received prior to departure for the trip.

HOTEL

Four Seasons Hotel Mexico City (http://www.fourseasons.com/mexico/) | Paseo de la Reforma 500, Cuauhtémoc, Juarez, 06600 Mexico City

We have secured a special room rate of \$285++ per night for standard rooms between March 28 – April 5, 2019. Attendees must mention the group block "San Diego Regional Chamber" or code JP313 when booking to receive the discounted rate.

Reservations can be made directly to the hotel's reservations office at +52-55-5230-1818 or email this form (/wp-content/uploads/2016/11/Reservations-Form.pdf) to reservations.mex@fourseasons.com (mailto:reservations.mex@fourseasons.com) by Monday, March 11 at 3:00 PM PST.

After March 11, the hotel will confirm reservations subject to availability. Cancellations must be done directly to the hotel 15 days before the arrival date by 3:00 PM PST in order to avoid no-show charges.

Alternative hotel: Marquis Reforma Hotel & Spa (http://www.marquisreforma.com/default-en.html) | Avenida Paseo de La Reforma 465, Col. Cuauhtemoc, Mexico City 06500, Mexico

FLIGHTS

For your planning purposes, most delegates arrive in the afternoon on Sunday, March 31, prior to the Welcome Reception at 7:00 PM. The trip will conclude around 12:00 PM on Wednesday, April 3.

Be sure to stay through the end of the trip for a chance to win flight vouchers, free trip registration, and more!

PRE-TRIP MEETING

Delegates are invited to attend the pre-trip meeting to receive full information and updates on the trip:

WEDNESDAY, MARCH 27 | 10:30 - 11:30 AM

Location: Chamber Office, 402 W Broadway, Ste. 1000, San Diego 92101
(https://www.google.com/maps/dir//402+W+Broadway+%
231000,+San+Diego,+CA+92101/@32.7162428,-117.1691516,17z/data=!4m16!1m7!3m6!
1s0x80d954a979e0e74f:0x532e042dd4bacabb!2s402+W+Broadway+%
231000,+San+Diego,+CA+92101|3b1|8m2!3d32.7162428|4d-117.1669629!4m7|1m0!1m5!1m1!
1s0x80d954a979e0e74f:0x532e042dd4bacabb!2m2!1d-117.1669629!2d32.7162428)

THANK YOU SPONSORS

Click here (/wp-content/uploads/2016/11/Sponsorship-Package-compressed-compressed-min.pdf) for sponsorship opportunities, or contact Sherman Stocker at sstocker@sdchamber.org (mailto:sstocker@sdchamber.org) or (619) 544-1354.

APPLICATION

Cancellation/Refund Policy: Cancellations must be in writing and sent to Ikelley@sdchamber.org (mailto:lkelley@sdchamber.org). Full refunds will be issued if canceled by midnight on March 27. After March 27, 50% of the registration fee will be refunded.

> APPLY NOW (HTTPS://SDCHAMBER.ORG/EVENTS/MX2019APP/)

+ GOOGLE CALENDAR (HTTPS://WWW.GOOGLE.COM/CALENDAR/EVENT/ACTION=TEMPLATE&TEXT=2019+BINATIONAL+DELEGATION+TO+MEXICO+CITY&DATES=: A0%7C+DEADLINES+%7C%C2%A0HOTEL%C2%A0%7C%C2%A0FLIGHT5%C2%A0%7C%C2%A0SPONSORSHIP%C2%A0%7C+EN%C2%A0ESPA%C3%B1Q1%C2%A0+ DAOVER+THE+PAST+YEAR%2C+ISSUES+SURROUNDING+TRADE%2C%C2%ADBORDER+SECURITY%2C+THE+EN 2C+AND+INFRASTRUCTURE+IMPROVEMENTS+HAVE+PUT+A+SPOTLIGHT+ON+OUR+BORDER+REGION.+NOW%2C+WITH+A+NEW+PRESIDENTIAL+ AGIT+IS+IMPORTANT+THAT+WE+SHARE+OUR+REGION%E2%80%995+STORY+OF+SUCCESSFUL+COLLABORATION+AND+REAFFIRM+QUR+COMMITMENT+1 99T+DO+IT+ALONE.+WE+NEED+ALL+THE+VOICES+THAT+MAKE+UP+OUR+DIVERSE+AND+DYNAMIC+CROSS-BORDER+BUSINESS+C 2C+LASTING+IMPACT.+THAT+MESSAGE+IS+MOST+EFFECTIVE+WHEN+WE+HAVE+A+LARGE%2C+DIVERSE+REPRESENTATION+OF+BUSINESS+ANI QATHE+14TH+ANNUAL+BINATIONAL+DELEGATION+TO+MEXICO+CITY+PROVIDES+AN+OPPORTUNITY+FOR+PARTICIPANTS+TO+MEET+WITH-KEY+FEDERAL+OFFICE C2%A02019%26%238217%385+MAJOR+AREA5+OF+FOCUS%3A+U,S.-MEXICO-CANADA+AGREEMENT+%28NAFTA+2+%28VIEW+FULL+EVENT+DESCRIPTION+HERE 2F%29&LOCATION=PASEO+DE+LA+REFORMA+500%2C+CUAUHT%C3%A9MOC%2C+JUAREZ%2C+06600+MEXICO+CITY%2C+MEXICO%2C+DF&TRP=FALSE&S 2FLOS_ANGELES)

+ ICAL EXPORT (HTTPS://SDCHAMBER.ORG/EVENT/MX2019/7ICAL=1&TRIBE_DISPLAY=)

Details

Start:

March 31 @ 7:00 pm (2019-03-31)

April 3 @ 12:30 pm (2019-04-03)

Event Tags featured-chamber

(https://sdchamber.org/tag/featuredchamber/)

Venue

Four Seasons Hotel Mexico City (https://sdchamber.org/venue/fourseasons-hotel-mexico-city/)

Paseo de la Reforma 500

Cuauhtémoc, Juarez, 06600 Mexica

City, Mexico, DF (DF)

Organizer

Lisa Kelley

Phone: 619.544.1343

Email:

lkelley@sdchamber.org

Related Events



(https://sdchamber.org/event/anniversary19/)

148th Anniversary Celebration

(https://sdchamber.org/event/anniversary19/)

February 6 @ 5:00 pm - 7:30 pm

PAYMENT

San Diego Regional Chamber of Commerce

402 West Broadway, Suite 1000 San Diego, CA 92101 (619) 544-1300




San Diego County Regional Airport Authority

P.O. Box 82776 San Diego, CA 92138-2776 Gregory Cox

Payment #	PAY-19-028639
Payment Date	2/11/2019 2:01 PM
Amount Paid	\$1,700.00
Payment Status	Approved

Item	Unit Cost	Quantity	Total Price
14th Annual Binational Delegation to Mexico City - Early Member Application	\$1,700.00	1.0	\$1,700.00
Memo:		Total	\$1,700.00
Ok	Amount Applied \$1,7		
×	Baland	e Remaining	\$0.00



TENTATIVE AGENDA

SUNDAY, 03/31

SUN

BUSINESS CHEMISTRY FUNDAMENTALS (OPTIONAL)

4:30 p.m. -

6:00 p.m.

An interactive experience to understand the behavioral dynamics we encounter in business every day. Delegates will get to take part in exercises to learn their own business chemistry composition and how to leverage that to interact more effectively. Specialty business chemistry cocktails and refreshments provided.

SUN

WELCOME RECEPTION

7:00 p.m. -9:00 p.m.

Welcoming Remarks:

- Jerry Sanders, President & CEO, San Diego Regional Chamber
- Rick Bregman, Chair, San Diego Regional Chamber Board, San Diego Market President Bank of America

MONDAY, 04/01

MON

MON

DELEGATION PHOTO

8:30 a.m.

OPENING BREAKFAST

9:00 a.m. -9:55 a.m.

Speakers:

- Marcelo Ebrard, Minister of Foreign Affairs (SRE)
 - Jesús Seade, Chief Negotiator of USMCA (SRE)


MON

SECRETARIAT OF ECONOMY (SE)

10:00 a.m. -10:55 a.m.

Speaker:

• Luz María De la Mora Sánchez, Undersecretary of International Trade



MON 11:00 a.m. -11:55 a.m. THE U.S.-MEXICO RELATIONSHIP TODAY: THE BORDER, IMMIGRATION, AND ECONOMIC DEVELOPMENT

Speakers:

- Ambassador Enrique Berruga Filloy, Executive Director, Aspen Institute Mexico and former Ambassador to the U.N. for Mexico
- Beatriz Leycegui, former Undersecretary for International Trade, Secretariat of the Economy

MON 12:00 p.m. -1:30 p.m.

LUNCHEON

Speakers:

Olga Sanchez Cordero, Secretary of the Interior (SEGOB) PENDING

MON 2:30 p.m.-3:30 p.m.

VISIT TO LOS PINOS

Private tour of official residence and office of the President of Mexico from 1934 to 2018. Closed to the public on Mondays.

<u>Location</u>: Los Pinos, Calle Parque Lira S/N, Bosque de Chapultepec I Sección, 11850 Ciudad de México.

Suggested Transportation: Please share UBER or Taxi

MON 4:30 p.m. – A CONVERSATION WITH CHAMBER OF DEPUTIES

5:25 p.m.

Led by Congresswoman Martha Patricia Ramirez (BC, MORENA)

MON 5:30 p.m. –

7:30 p.m.

RECEPTION AT DELOITTE

Location: Deloitte México, Paseo de la Reforma 505, 28th floor, Cuauhtémoc 06500

Welcome remarks: Francisco Pérez Cisneros, CEO de Deloitte México



TUESDAY, 04/02

TUE

BUS DEPARTURE TO CITIBANAMEX

8:20 a.m.

Meeting Location: Lobby at Four Seasons Hotel

TUE

BREAKFAST

9:00 a.m. -10:55 a.m.

PRESIDENT LOPEZ OBRADOR'S FIRST 100 DAYS

TUE

U.S.-MEXICO WATER POLICY

11:00 a.m. -

11:55 a.m.

Location: Citibanamex

Speakers from:

National Commission of Water (CONAGUA)

Commission of Natural Protected Areas (CONANP)

Secretariat of the Environment and Natural Resources (SEMARNAT)

TUE 12:05 p.m. **BUS DEPARTURE TO GRAN HOTEL**

TUE 12:30 p.m. - SECRETARIAT OF ENERGY (SE)

1:25 p.m.

Location: Gran Hotel, 16 de Septiembre 82, Centro Histórico, Centro, 06000, Ciudad de

México

TUE

LUNCHEON

1:30 p.m. -2:50 p.m.

Location: Gran Hotel, 16 de Septiembre 82, Centro Histórico, Centro, 06000, Ciudad de

México

Speakers:

- Miguel Torruco Marquez, Secretary of Tourism PENDING
- Carlos Mackinlay, Secretary of Tourism of Mexico City

TUE 3:00 p.m. **BUS DEPARTURE TO SENATE**

TUE 4:00 p.m. **ROUNDTABLE WITH SENATORS**

Page 3 of 4



4:55 p.m.

Location: Senado de la Republica

Speakers:

- Sen. Bertha Alicia Caraveo Camarena (CH, MORENA), President, Commission of Northern Affairs and Immigration
- Sen. Gerardo Novelo Osuna (BC, MORENA), Secretary, Commission of Northern Affairs and Immigration
- Sen. Ricardo Monreal Avila (MAJORITY LEADER, MORENA)

TUE 5:00 p.m. **BUS DEPARTURE TO HOTEL**

TUE

RECEPTION AT HOTEL

5:30 p.m. -7:30 p.m.

Location: Four Seasons Hotel, Zenaya Terrace

WEDNESDAY, 04/03

WED 9:00 a.m. - **BREAKFAST AND CLOSING SESSIONS**

11:00 a.m.

Location: Four Seasons Hotel, Gran Salon (2nd Floor)

Speakers from:

- Federal Customs Administration (SAT)
- Secretariat of Communications and Transportation (SCT)
- Institute of Administration and Assessment of National Assets (INDAABIN)

Possible additional meeting with

US EMBASSY IN MEXICO

Location: Four Seasons Hotel, Gran Salon (2nd Floor)

Speakers:

• John S. Creamer, Charge d'Affairs

TRAVELTRUST

Traveltrust Corporation 374 North Coast Hwy 101, Suite F Encinitas, CA 92024 Phone: (760) 635-1700

ADD TO OUTLOOK

Tuesday, 5FEB 2019 06:35 PM EST

Passengers: GREGORY RICHARDSON COX (02)

Agency Reference Number: WZJCJV

Click here to view your current itinerary or ETicket receipt on-line: tripcase.com

American Airlines Confirmation WZJCJV

Please review your itinerary and report any discrepancies to Traveltrust within 24hrs of receipt Be sure to visit www.traveltrust.com for additional travel information

TRAVELTRUST STRONGLY RECOMMENDS CHECKING IN ONLINE WITH YOUR AIRLINE AT LEAST 24 HOURS PRIOR TO EACH FLIGHT FOR THE MOST CURRENT TIMES AND ALERTS

FOR TRAVEL TO MEXICO A US CITIZEN MUST HAVE A VALID PASSPORT

YOU CANNOT TRAVEL OUT OF THE UNITED STATES IF YOUR US PASSPORT EXPIRES WITHIN 6 MONTHS OF YOUR DEPARTURE DATE YOUR INTERNATIONAL TRAVEL MAY REQUIRE VACCINATIONS PLEASE CHECK WWW,CDC,GOV FOR LATEST REQUIREMENTS

CERTAIN FARES MAY REQUIRE REISSUANCE AT TIME OF CANCELLATION. PLEASE CONTACT THE AIRLINE OR TRAVELTRUST

AIR Saturday, 30MAR 2019

American Airlines

From: San Diego CA, USA
To: Dallas/Ft Worth TX, USA

Stops: Nonstop Seats: 35D

Equipment: 32B/AIR

DEPARTS SAN TERMINAL 2
AISLE SEAT CONFIRMED

American Airlines Confirmation number is WZJCJV

Flight Number: 1064 Depart: 10:53 AM

Arrive: 03:52 PM

Duration: 2 hour(s) 59 minute(s)

Status: CONFIRMED

MEAL; Food and Bev for Purchase

X

Class: Q-Coach/Economy

Miles: 1175 / 1880 KM

AIR

Saturday, 30MAR 2019

American Airlines

From: Dallas/Ft Worth TX, USA
To: Mexico City DF, Mexico

Stops: Nonstop Seats: 26C

Equipment: Airbus Jet
ARRIVES MEX TERMINAL 1
AISLE SEAT CONFIRMED

Flight Number: 2233 Depart: 05:00 PM

Duration: 2 hour(s) 35 minute(s)

Status: CONFIRMED

Arrive: 06:35 PM

MEAL: FOOD FOR PURCHASE

メ~

Class: Q-Coach/Economy

Miles: 944 / 1510 KM

American Airlines Confirmation number is WZJCJV

AIR Wednesday, 3APR 2019

American Airlines Flight Number: 0389

From: Mexico City DF, Mexico Depart: 11:35 AM

To: Dallas/Ft Worth TX, USA Arrive: 03:15 PM

Stops: Nonstop Duration: 2 hour(s) 40 minute(s)

Seats: 29D Status: CONFIRMED Miles: 944 / 1510 KM

Equipment: Boeing 737-800 Jet MEAL: FOOD FOR PURCHASE

DEPARTS MEX TERMINAL 1 - ARRIVES DFW TERMINAL D

AISLE SEAT CONFIRMED

American Airlines Confirmation number is WZJCJV

AIR Wednesday, 3APR 2019

AISLE SEAT CONFIRMED

American Airlines Flight Number: 2758 Class: Q-Coach/Economy

From: Dallas/Ft Worth TX, USA

To: San Diego CA, USA

Depart: 04:48 PM

Arrive: 05:55 PM

Stops: Nonstop Duration: 3 hour(s) 7 minute(s)

Seats: 30D Status: CONFIRMED Miles: 1175 / 1880 KM

Equipment: 32B/AIR MEAL: Food and Bev for Purchase ARRIVES SAN TERMINAL 2

American Airlines Confirmation number is WZJCJV

THIS TICKET IS NON-REFUNDABLE AND MUST BE USED FOR THE FLIGHTS BOOKED. IF THE RESERVATION IS NOT USED OR CANCELLED BEFORE THE DEPARTURE OF YOUR FLIGHTS IT MAY HAVE NO VALUE. CONTACT TRAVELTRUST BEFORE YOUR OUTBOUND FLIGHT IF CHANGE IS NECESSARY. AMERICAN AIRLINES CONFIRMATION NUMBER - WZJCJV FOR EMERGENCY SERVICE FROM UNITED STATES - 888-221-6043 FOR EMERGENCY SERVICE FROM MEXICO - 001-800-369-7815

Ticket/Invoice Information

Ticket for: GREGORY RICHARDSON COX
Date issued: 2/5/2019 Invoice Nbr: 5514497

Ticket Nbr: AA7246881662 Electronic Tkt: Yes Amount: 440.12 USD

Base: 276.00 US Tax: 37.20 USD XT Tax: 126.92 USD

Charged to: AX********1013

Service fee: GREGORY RICHARDSON COX

Date issued: 2/5/2019

Document Nbr: XD0761890413 Amount: 40.00

Charged to: AX********1013

Total Tickets: 440.12
Total Fees: 40.00
Total Amount: 480.12

Click here 24 hours in advance to obtain boarding passes:

<u>American</u>

Click here to review Baggage policies and guidelines:

American

TSA Guidance- a government issued photo id is needed for checkin.

Please allow minimum 3 hour check-in for International flights and 2 hours for Domestic.

Class: Q-Coach/Economy

For Additional security information visit www.tsa.gov.

Thank you for choosing Traveltrust!

Our Business Hours are Sunday 10pm - Friday 10pm Pacific
Saturday from 9am-1pm Pacific.

For FMFRGENCY AFTERHOURS assistance in the US. plea

For EMERGENCY AFTERHOURS assistance in the US, please call 888-221-6043 and use VIP Code SJE72.

You can also use the Direct Dial Number 682-233-1914 or the collect number 682-647-0061.

Each call is billable at a minimum \$25.00 per call/reservation

Transactions



Posted transactions

AMERICAN000010286276169	\$31.20	(baggage
Apr 3rd, 2019	62 AAdvantage [®] miles		Fee
FOUR SEASONS CD MEXICO	\$1,426.97	①	HOTEL
Apr 3rd, 2019	1,427 AAdvantage [®] miles		and the second
UBER *TRIP	\$7.09	7 ⊕	2
Apr 3rd, 2019	7 AAdvantage [®] miles		(Uber Hotel to Min poer)
U <mark>BER *TRIP</mark>	\$0.78	⊕	AIR POET)
Apr 3rd, 2019	1 AAdvantage [®] miles		
FOUR SEASONS C CONSUMO	\$24.99	⊕	
Mar 31st, 2019	25 AAdvantage [®] miles		
		•	
		⊕	
AMERICAN 0010285906058	\$30.00	<mark>7</mark> ⊕	DEPARTURE
Mar 30th, 2019	60 AAdvantage [®] miles		DEPARTURE Basgaga Fees
CLIP MX*TRANSPORTE	\$11.16	7 ⊕	TAXI
Mar 30th, 2019	11 AAdvantage [®] miles	, •	(ARKIVAL - AIRPORT TO HOTEL)
		⊕	
	· ·		
REST IL BECCO	\$35.51	⊕	
Mar 30th, 2019	36 AAdvantage® miles		
		\oplus	
		⊕)
		⊕)
04-264-2040	200-1-1		

Servicios de Pago BANAMEX operado por EVO Payments

FOUR SEASONS OF MEXICO FASEO DE LA REFORMA NO SCO COL JUAREZ CP 06600 MEXICO DAF.

MEGNICIO 1417609 TERMINAL 7V 95007431

03-04-2019 07:55:29

CHECK OUT

APQT: 8050B.4EBC5E7C2C MASTERCARD

% **** **** **** 5141

AUT: 02332P

No. Seguimiento: 0227921

MONTO \$ 27,335,74

COMPRA NORMAL

FE HA AUTORIS. 5 700319 02332F 27506.30

FRONTOOS DROFFIEL

CUBR RE INC NDI I NALMENTE EL TAL DE ESTE PAGARE A LA RDEN DEL EMIS R SEGUN CONTRATO DE E NDE DERIVA ESTA TARJETA Y DISHO PAGARE. Negociable unicamence con

instituciones bandarias

* \$1424.97

(Credit Caral Statement & Horales)



Mr. Gregory Cox

INFORMATION INVOICE

HABITACIÓN / Room No. :

510

United States

LLEGADA Arrival

30-03-19

SALIDA / Departure

03-04-19

PAGINA / Page

lofi

FOLIO / Folio No.

:

Conf. No.

4809443

Group Code

: JP313

FECHA Date	DESCRIPCIÓN Description	Exchange CARGO Rate Charges	CRÉDITO Credits
30-03-19	Room Charge	5,614.50	·
30-03-19	Room Tax	898.32	
30-03-19	Lodging Tax	168.44	
30-03-19	Bell Boys Tips	137.90	
30-03-19	Housekeeping Tips	98.50	
30-03-19	Laundry Tips	19.70	
31-03-19	Room Charge	5,614.50	
31-03-19	Room Tax	898.32	
31-03-19	Lodging Tax	168.44	
31-03-19	Housekeeping Tips	98.50	
31-03-19	Laundry Tips	19.70	
01-04-19	Room Charge	5,614.50	
01-04-19	Room Tax	898.32	
01-04-19	Lodging Tax	168.44	
01-04-19	Housekeeping Tips	98.50	
01-04-19	Laundry Tips	19.70	
02-04-19	Room Charge	5,614.50	
02-04-19	Room Tax	898.32	
02-04-19	Lodging Tax	168.44	
02-04-19	Housekeeping Tips	98.50	
02-04-19	Laundry Tips	19.70	
03-04-19	Master Card XXXXXXXXXXXXXX5141 XX/XX		27,335.74

Total	27,335.74	27,335.74
Balance	0.00	MXN

ESTOY DE ACUERDO Y ACEPTO LA RESPONSABILIDAD DEL PAGO DE ÉSTA CUENTA SI LA COMPAÑÍA U OTRAS TERCERAS PERSONAS INVOLUCRADAS EN EL PAGO DE ESTA CUENTA SE NIEGAN A PAGAR PARTE O EL TOTAL DE ESTOS CARGOS.

Lagree to remain personally inable for the payment of this account if the corporation, or other third party billed, fails to pay part of all of these charges.

FIRMA DEL HIJËSPED / Guest Signature

SERVICIO DE EXCELENCIA S A de C.V. AVE. PASEO DE LA REFORMA No. 42 PISO 1A COL CENTRO, DEL, CUAUHTEMOC C.P. 08010 MEXICO D F RFC: SEX071014G39

TELS: 5562-8054, 7558-2207, CEL: 5531187579

TAZI AUTORIZADO POR LIL AEROPUENTO INTERMACIONAL DE LA CIUDAD DE MEXICO

MEXICO CITY INTERNATIONAL AIRPORT AUTHORIZED TAKE

4 .444.44.64.655.555.555.555.425.5455.48.656.656.65.62.4

NO. FOLIO: 01100124623

SITIO; AICM

ATENDIO: GONZALEZ GONZALEZ PAULA SARAHI

SERVICIO: SEDAN BOLETO: 134492

FECHA: 30/03/2019 07 16 55 p.m.

CAN DESTINO IMPORTE
1 COLONIA JUAREZ 5215 00

SUBTOTAL

\$215 00
IVA \$0 00
TOTAL TRANSPORTACION \$215 00
SU PAGO \$215 00
SU CAMBIO \$0.00

CONCEPTO: SERVICIO DE TRANSPORTACION TERRESTRE

MAXIMO# 1 PACAJER OF UNITOLO DESTINO SIM PARADAS INTERMEDIAS

MAX-MUM # 4 PASSENGERS ONLY ONE DESTINATION WITHOUT INFERMEDIATE CTOPS

ESTE BOLETO NO ES COMPROBALITE FISCAL
THIS IS NOT PROOF TICKET TAX

CONSERVE SU BOLET - ESTE US SU SEGURO DE VIAJERO

NO DE BOLETO: 134492



\$/1.07

USUARIO

3/30/19 Taxi-Airport to 4 Seesons #11.16

(cred at card a Hoched)

American *****



BAGGAGE CHARGE RECEIPT American

PASSENGER NAME

COX/GREGORY RICHARDSON

UPTO50LB 23KG AND62LI

1 30.00 USD

SAN DFW - AA DFW MEX - AA Total with Applicable TFC Credit Card MC XXXXXXXXXXXX141 30.00 USD

Fare 30.00B3D

30.0050

FLIGHT

DATE

TFC TFC

TFC

Total

MARCH 30, 2019

1064

PNR: WZJCJV

Agent: SAN-SS'A 001

NOT VALID FOR TRAVEL

TFC=TAXES, FEES & CHARGES

Baggage See Jan Diego to Mexico City

\$ 30.00



PASSENGER NAME COX/GREGORY RICHARDSON

UPTO50LB 23KG AND62LI

1 30.00 USD

MEX DFW - AA DFW SAN - AA

Total with Applicable TFC Credit Card MC XXXX 31.20 USD

MC XXXXXXXXXXXX5141

XT 1.20IVA 30.00USD

1.20xT

FLIGHT 1526 PNR | WZJCJV DATE

APRIL 03, 2019

TEC TEC

TFC 31.20_{USD} Total

Agent MEX SSM 001

TFC=TAXES, FEES & CHARGES

NOT VALID FOR TRAVEL

Baggage fee Mexico City to San Diego

Cruz, Cheryl A

From:

Uber Receipts <uber.mexico@uber.com>

Sent:

Wednesday, April 03, 2019 8:29 AM

To:

Cox, Greg

Subject:

Thanks for giving an extra! We've updated your Wednesday morning trip receipt

Uber

Total: MX\$150.44 Wed, Apr 03, 2019

Thanks for giving an extra, Greg

Here's your updated Wednesday morning ride receipt.

surcharges and adjustments.



Total

MX\$150.44 Credition of States of Sta

Trip fare was calculated based on rates presented at booking and other applicable

Base Fare

MX\$7.00

Time

MX\$51.45

Distance

MX\$59.64

Subtotal

MX\$118.09

Ubm-

4 SUNSONS TO ALLAMAT

1.5% Government Contribution

MX\$2.00

Booking Fee @

MX\$15.35

Extra (gratuity granted by user)

MX\$15.00

Amount Charged



••• 5141 Switch

MX\$135.44



•••• 5141 Switch

MX\$15.00

Quieres facturar este viaje? Entra a http://t.uber.com/mexicofacturas

You rode with Jose Luis





4.95 ★ Rating

Jose Luis is known for:

Excellent Service

All your trips are insured by Seguros Sura. Learn more.

PERS SUCO >



Foreign Per Diem Rates In U.S. Dollars DSSR 925

Country: MEXICO
Publication Date: 03/01/2019

Country Name	Post Name	Season Begin	Season End	Maximum Lodging Rate	M & IE Rate	Maximum Per Diem Rate	Footnote	Effective Date
MEXICO	Acapulco	01/01	12/31	170	92	262	N/A	12/01/2000
MEXICO	Cabo San Lucas	01/01	12/31	273	108	381	N/A	03/01/2012
MEXICO	Campeche	01/01	12/31	106	85	191	N/A	07/01/2014
MEXICO	Cancun	01/01	12/31	242	119	361	N/A	06/01/2014
MEXICO	Chihuahua	01/01	12/31	106	75	181	N/A	12/01/2018
MEXICO	Ciudad Juarez	01/01	12/31	115	67	182	N/A	02/01/2019
MEXICO	Ciudad Victoria	01/01	12/31	96	55	151	N/A	05/01/2004
MEXICO	Colima	01/01	12/31	119	76	195	N/A	10/01/2013
MEXICO	Cozumel	01/01	12/31	151	79	230	N/A	09/01/1999
MEXICO	Cuernavaca	01/01	12/31	138	73	211	N/A	12/01/2000
MEXICO	Culiacan	01/01	12/31	79	48	127	N/A	11/01/1999
MEXICO	Ensenada	01/01	12/31	141	69	210	N/A	06/01/2001
MEXICO	Guadalajara	01/01	12/31	180	91	271	N/A	02/01/2016
MEXICO	Hermosillo	01/01	12/31	115	59	174	N/A	10/01/1999
MEXICO	Huatulco	01/01	12/31	132	83	215	N/A	12/01/2000
MEXICO	Ixtapa Zihuatanejo	01/01	12/31	99	88	187	N/A	12/01/2000
MEXICO	La Paz	01/01	12/31	130	59	189	N/A	06/01/2001
MEXICO	Manzanillo	01/01	12/31	145	84	229	N/A	11/01/2013
MEXICO	Matamoros	01/01	12/31	87	64	151	N/A	04/01/2007
MEXICO	Mazatlan	01/01	12/31	130	56	186	N/A	10/01/2002
MEXICO	Merida	01/01	12/31	150	90	240	N/A	08/01/2015
MEXICO	Mexicali	01/01	12/31	160	62	222	N/A	06/01/2001
	Mexico City, D.F.	01/01	12/31	244	118	362	N/A	04/01/2013

ITEM 5

SAN DIEGO COUNTY REGIONAL AIRPORT AUTHORITY

<u>DRAFT</u> BOARD AGENDA

Thursday, May 2, 2019 9:00 A.M.

San Diego International Airport
SDCRAA Administration Building – Third Floor
Board Room
3225 N. Harbor Drive
San Diego, California 92101

Board Members

C. April Boling Chairman

Greg Cox
Jim Desmond
Mark Kersey
Robert T. Lloyd
Paul Robinson
Johanna S. Schiavoni
Michael Schumacher
Mark B. West

Ex-Officio Board Members

Cory Binns
Col. Charles B. Dockery
Jacqueline Wong-Hernandez

President / CEO Kimberly J. Becker

Live webcasts of Authority Board meetings can be accessed at http://www.san.org/Airport-Authority/Meetings-Agendas/Authority-Board

This Agenda contains a brief general description of each item to be considered. The indication of a recommended action does not indicate what action (if any) may be taken. **Please note that agenda items may be taken out of order.** If comments are made to the Board without prior notice or are not listed on the Agenda, no specific answers or responses should be expected at this meeting pursuant to State law.

Staff Reports and documentation relating to each item of business on the Agenda are on file in Board Services and are available for public inspection.

NOTE: Pursuant to Authority Code Section 2.15, all Lobbyists shall register as an Authority Lobbyist with the Authority Clerk within ten (10) days of qualifying as a lobbyist. A qualifying lobbyist is any individual who receives \$100 or more in any calendar month to lobby any Board Member or employee of the Authority for the purpose of influencing any action of the Authority. To obtain Lobbyist Registration Statement Forms, contact the Board Services/Authority Clerk Department.

PLEASE COMPLETE A "REQUEST TO SPEAK" FORM PRIOR TO THE COMMENCEMENT OF THE MEETING AND SUBMIT IT TO THE AUTHORITY CLERK. PLEASE REVIEW THE POLICY FOR PUBLIC PARTICIPATION IN BOARD AND BOARD COMMITTEE MEETINGS (PUBLIC COMMENT) LOCATED AT THE END OF THE AGENDA.

The Authority has identified a local company to provide oral interpreter and translation services for public meetings. If you require oral interpreter or translation services, please telephone the Board Services /Authority Clerk Department with your request at (619) 400-2400 at least three (3) working days prior to the meeting.



CALL TO ORDER:

PLEDGE OF ALLEGIANCE:

ROLL CALL:

PRESENTATIONS:

A. REVIEW OF THE UNAUDITED FINANCIAL STATEMENTS FOR THE NINE MONTHS ENDED MARCH 31, 2019:

Presented by Kathy Kiefer, Senior Director, Finance and Asset Management

B. AUTHORITY ENDORSEMENT OF REGIONAL INCLUSIVE GROWTH GOALS AND WORKPLACE EQUITY INITIATIVE:

Presented by Kurt Gering, Director, talent, Culture & Capability

REPORTS FROM BOARD COMMITTEES, AD HOC COMMITTEES, AND CITIZEN COMMITTEES AND LIAISONS:

• AUDIT COMMITTEE:

Committee Members: Hollingworth, Lloyd, Robinson (Chair), Schiavoni, Tartre, Van Sambeek. West

CAPITAL IMPROVEMENT PROGRAM OVERSIGHT COMMITTEE:

Committee Members: Boling, Kersey (Chair), Schumacher, Robinson

• EXECUTIVE PERSONNEL AND COMPENSATION COMMITTEE:

Committee Members: Boling, Cox, Desmond (Chair), Kersey

FINANCE COMMITTEE:

Committee Members: Cox (Chair), Lloyd, Schiavoni, West

AD HOC COMMITTEES

GROUND TRANSPORTATION AD HOC:

Committee Members: Lloyd, Schiavoni, West (Chair)

ADVISORY COMMITTEES

• AUTHORITY ADVISORY COMMITTEE:

Liaison: Robinson (Primary), Schiavoni

ART ADVISORY COMMITTEE:

Committee Member: Robert H. Gleason

LIAISONS

CALTRANS:

Liaison: Binns

• INTER-GOVERNMENTAL AFFAIRS:

Liaison: Cox

MILITARY AFFAIRS:

Liaison: Dockery

PORT:

Liaisons: Boling (Primary), Cox, Robinson

WORLD TRADE CENTER:

Representatives: Robert H. Gleason

BOARD REPRESENTATIVES (EXTERNAL)

SANDAG BOARD OF DIRECTORS:

Representative: Boling

SANDAG TRANSPORTATION COMMITTEE:

Representatives: Schiavoni (Primary), Schumacher

SCAG AVIATION TASK FORCE:

Representative: Boling

CHAIR'S REPORT:

PRESIDENT/CEO'S REPORT:

NON-AGENDA PUBLIC COMMENT:

Non-Agenda Public Comment is reserved for members of the public wishing to address the Board on matters for which another opportunity to speak **is not provided on the Agenda**, and which is within the jurisdiction of the Board. Please submit a completed speaker slip to the Authority Clerk. *Each individual speaker is limited to three (3) minutes. Applicants, groups and jurisdictions referring items to the Board for action are limited to five (5) minutes.*

Note: Persons wishing to speak on specific items should reserve their comments until the specific item is taken up by the Board.

CONSENT AGENDA (Items 1-10):

The consent agenda contains items that are routine in nature and non-controversial. Some items may be referred by a standing Board Committee or approved as part of the budget process. The matters listed under 'Consent Agenda' may be approved by one motion. Any Board Member may remove an item for separate consideration. Items so removed will be heard before the scheduled New Business Items, unless otherwise directed by the Chair.

1. APPROVAL OF MINUTES:

The Board is requested to approve minutes of prior meetings. RECOMMENDATION: Approve the minutes of the April 4, 2019 regular meeting.

2. ACCEPTANCE OF BOARD AND COMMITTEE MEMBERS WRITTEN REPORTS ON THEIR ATTENDANCE AT APPROVED MEETINGS AND PRE-APPROVAL OF ATTENDANCE AT OTHER MEETINGS NOT COVERED BY THE CURRENT RESOLUTION:

The Board is requested to accept the reports.

RECOMMENDATION: Accept the reports and pre-approve Board Member attendance at other meetings, trainings and events not covered by the current resolution.

(Board Services: Tony R. Russell, Director/Authority Clerk)

3. AWARDED CONTRACTS, APPROVED CHANGE ORDERS FROM MARCH 11, 2019 THROUGH APRIL 7, 2019 AND REAL PROPERTY AGREEMENTS GRANTED AND ACCEPTED FROM MARCH 11, 2019 THROUGH APRIL 7, 2019:

The Board is requested to receive the report. RECOMMENDATION: Receive the report. (Procurement: Jana Vargas, Director)

4. MAY 2019 LEGISLATIVE REPORT:

The Board is requested to approve the report.

RECOMMENDATION: Adopt Resolution No. 2019-____, approving the May 2019 Legislative Report.

(Government Relations: Matt Harris, Director)

5. ANNUAL REVIEW AND NOTIFICATION OF BOARD MEMBER WEIGHTED VOTE POINT ALLOCATION AS REQUIRED BY SECTION 170014 OF THE CALIFORNIA PUBLIC UTILITIES CODE:

The Board is requested to accept the information.

RECOMMENDATION: Adopt Resolution No. 2019-____, accepting the Board member weighted vote point allocation as required by Section 170014 of the California Public Utilities Code.

(Board Services: Tony R. Russell, Director/Authority Clerk)

COMMITTEE RECOMMENDATIONS

6. REVIEW OF THE UNAUDITED FINANCIAL STATEMENTS FOR THE NINE MONTHS ENDED MARCH 31, 2019:

The Board is requested to accept the report.

RECOMMENDATION: The Finance Committee recommends that the Board accept the report.

(Finance and Asset Management: Kathy Kiefer, Senior Director)

7. REVIEW OF THE AUTHORITY'S INVESTMENT REPORT AS OF MARCH 31, 2019:

The Board is requested to accept the report.

RECOMMENDATION: The Finance Committee recommends that the Board accept the report.

(Business Management: Geoff Bryant, Manager, Airport Finance)

CONTRACTS AND AGREEMENTS

8.	AMEND THE CONTRACT WITH SCHWEERS TECHNOLOGIES, INC.:
	The Board is requested to approve an amendment.
	RECOMMENDATION: Rescind Resolution 2019-0028 and adopt Resolution
	2019- , authorizing an amendment to the contract with Schweers
	Technologies Inc.
	(Ground Transportation: Marc Nichols, Director)

9. AUTHORIZE AND APPROVE THE PRESIDENT/CEO TO EXECUTE A THIRD AMENDMENT TO THE AGREEMENT WITH DEVANEY PATE MORRIS & CAMERON LLP:

The Board is requested to authorize an amendment.

RECOMMENDATION: Adopt Resolution 2019-____, approving a third amendment to the agreement with Devaney Pate Morris & Cameron LLP.

(Legal: Amy Gonzalez, General Counsel)

CONTRACTS AND AGREEMENTS AND/OR AMENDMENTS TO CONTRACTS AND AGREEMENTS EXCEEDING \$1 MILLION

10. AWARD A CONTRACT TO S&L SPECIALTY CONSTRUCTION, INC. FOR QUIETER HOME PROGRAM PHASE 10, GROUP 1, PROJECT NO. 381001 FIFTY-FOUR (54) NON-HISTORIC SINGLE-FAMILY AND MULTI-FAMILY UNITS ON TWENTY-FIVE (25) RESIDENTIAL PROPERTIES LOCATED EAST AND WEST OF THE AIRPORT:

The Board is requested to award a contract.

RECOMMENDATION: Adopt Resolution No. 2019-____, awarding a contract to S&L Specialty Construction, Inc. in the amount of \$1,394,642 for Phase 10, Group 1, Project No. 381001, of the San Diego County Regional Airport Authority's ("Authority") Quieter Home Program.

(Airport Planning & Environmental: Brendan Reed, Director)

PUBLIC HEARINGS:

OLD BUSINESS:

NEW BUSINESS:

CLOSED SESSION:

11. CONFERENCE WITH LEGAL COUNSEL – EXISTING LITIGATION:

(Paragraph (1) of subdivision (d) of Cal. Gov. Code §54956.9)
Name of Case: San Diego County Regional Airport Authority v. American Car
Rental, Inc., San Diego Superior Court Case No. 37-2016-00024056-CL-BC-CTL

12. CONFERENCE WITH LEGAL COUNSEL-EXISTING LITIGATION:

(Paragraph (1) of subdivision (d) of Cal. Gov. Code §54956.9)
Name of Case: Future DB International, Inc. v. San Diego County Regional Airport Authority, et al.
San Diego Superior Court Case No. 37-2018-00001531-CU-CR-CTL

Oan Diego Oupenor Court Case No. 37-2010-00001331-00-011-011

13. CONFERENCE WITH LEGAL COUNSEL EXISTING LITIGATION:

(Paragraph (1) of subdivision (d) of Cal. Gov. Code 54956.9) Name of Case: <u>Robert Bobbett and Donna Kashani v. San Diego Unified Port District, et al.</u>

San Diego Superior Court Case No. 37-2018-00014667-CU-PO-CTL

14. CONFERENCE WITH LEGAL COUNSEL – EXISTING LITIGATION:

(Paragraph (1) of subdivision (d) of Cal. Gov. Code §54956.9)
Name of Case: Enterprise Rent-a-Car Co. Of Los Angeles LLC v. San Diego
Unified Port District, San Diego Superior Court Case No. 37-2018-00028276-CU-MC-CTL

15. CONFERENCE WITH LEGAL COUNSEL – EXISTING LITIGATION:

(Paragraph (1) of subdivision (d) of Cal. Gov. Code §54956.9) Name of Case: <u>Park Assist LLC v. San Diego County Regional Airport Authority, et al</u>.

United States District Court Case No. 18 CV2068 LAB MDD

16. CONFERENCE WITH LEGAL COUNSEL – EXISTING LITIGATION:

(Paragraph (1) of subdivision (d) of Cal. Gov. Code §54956.9) Name of Case: <u>Sheila Culbreath v. San Diego County Regional Airport Authority</u>, et al.

San Diego Superior Court Case No. 37-2018-00036327-CU-PA-CTL

17. CONFERENCE WITH LEGAL COUNSEL - ANTICIPATED LITIGATION:

(Initiation of litigation pursuant to paragraph (4) of subdivision (d) of Cal. Gov. Code §54956.9)

Number of cases: 2

18. CONFERENCE WITH LEGAL COUNSEL – ANTICIPATED LITIGATION:

(Significant exposure to litigation pursuant to paragraph (2) of subdivision (d) of Cal. Gov. Code §54956.9)

Investigative Order No. R9-2012-0009 by the California Regional Water Quality Control Board pertaining to an investigation of bay sediments at the Downtown Anchorage Area in San Diego.

Number of potential cases: 1

19. CONFERENCE WITH LEGAL COUNSEL – ANTICIPATED LITIGATION:

(Significant exposure to litigation pursuant to paragraph (2) of subdivision (d) of Cal. Gov. Code §54956.9)

Navy Boat Channel Environmental Remediation

Number of potential cases: 1

20. CONFERENCE WITH LEGAL COUNSEL - ANTICIPATED LITIGATION:

(Significant exposure to litigation pursuant to paragraph (2) of subdivision (d) of Cal. Gov. Code §54956.9)

Number of potential cases: 1

21. CONFERENCE WITH LEGAL COUNSEL - ANTICIPATED LITIGATION:

(Significant exposure to litigation pursuant to paragraph (2) of subdivision (d) of Cal. Gov. Code §54956.9)

Order No. WQ 2019-0005-DWQ by the State Water Resources Control Board pertaining to PFAS

Number of potential cases: 1

22. CONFERENCE WITH REAL PROPERTY NEGOTIATORS:

Property: Airline Operating and Lease Agreement - San Diego International Airport Agency Negotiator: Kim Becker, Scott Brickner, John Dillon, Kathy Kiefer, Amy Gonzalez Negotiating Parties: Alaska Airlines, Allegiant Airlines, American Airlines, British Airways, Delta Airlines, FedEx, JetBlue Airlines, Southwest Airlines, United Airlines

Under Negotiation: price and terms of payment

REPORT ON CLOSED SESSION:

GENERAL COUNSEL REPORT:

BUSINESS AND TRAVEL EXPENSE REIMBURSEMENT REPORTS FOR BOARD MEMBERS, PRESIDENT/CEO, CHIEF AUDITOR AND GENERAL COUNSEL WHEN ATTENDING CONFERENCES, MEETINGS, AND TRAINING AT THE EXPENSE OF THE AUTHORITY:

BOARD COMMENT:

ADJOURNMENT:

Policy for Public Participation in Board, Airport Land Use Commission (ALUC), and Committee Meetings (Public Comment)

- 1) Persons wishing to address the Board, ALUC, and Committees shall complete a "Request to Speak" form prior to the initiation of the portion of the agenda containing the item to be addressed (e.g., Public Comment and General Items). Failure to complete a form shall not preclude testimony, if permission to address the Board is granted by the Chair.
- 2) The Public Comment Section at the beginning of the agenda is reserved for persons wishing to address the Board, ALUC, and Committees on any matter for which another opportunity to speak is not provided on the Agenda, and on matters that are within the jurisdiction of the Board.
- 3) Persons wishing to speak on specific items listed on the agenda will be afforded an opportunity to speak during the presentation of individual items. Persons wishing to speak on specific items should reserve their comments until the specific item is taken up by the Board, ALUC and Committees.
- 4) If many persons have indicated a desire to address the Board, ALUC and Committees on the same issue, then the Chair may suggest that these persons consolidate their respective testimonies. Testimony by members of the public on any item shall be limited to **three (3)** minutes per individual speaker and five (5) minutes for applicants, groups and referring jurisdictions.
- 5) Pursuant to Authority Policy 1.33 (8), recognized groups must register with the Authority Clerk prior to the meeting.
- 6) After a public hearing or the public comment portion of the meeting has been closed, no person shall address the Board, ALUC, and Committees without first obtaining permission to do so.

Additional Meeting Information

NOTE: This information is available in alternative formats upon request. To request an Agenda in an alternative format, or to request a sign language or oral interpreter, or an Assistive Listening Device (ALD) for the meeting, please telephone the Authority Clerk's Office at (619) 400-2400 at least three (3) working days prior to the meeting to ensure availability.

For your convenience, the agenda is also available to you on our website at www.san.org.

For those planning to attend the Board meeting, parking is available in the public parking lot located directly in front of the Administration Building. Bring your ticket to the third floor receptionist for validation.

You may also reach the SDCRAA Building by using public transit via the San Diego MTS System, Route 992. For route and fare information, please call the San Diego MTS at (619) 233-3004 or 511.

ITEM 6

SAN DIEGO COUNTY REGIONAL AIRPORT AUTHORITY

Board Members
C. April Boling

Chairman

Greg Cox
Jim Desmond
Mark Kersey
Robert T. Lloyd
Paul Robinson
Johanna S. Schiavoni
Michael Schumacher
Mark B. West

DRAFT AIRPORT LAND USE COMMISSION AGENDA

Thursday, May 2, 2019 9:00 A.M. or immediately following the Board Meeting

San Diego International Airport
SDCRAA Administration Building – Third Floor
Board Room
3225 N. Harbor Drive
San Diego, California 92101

Ex-Officio Board Members

Cory Binns Col. Charles B. Dockery Jacqueline Wong-Hernandez

> President / CEO Kimberly J. Becker

Live webcasts of Authority Board meetings can be accessed at http://www.san.org/Airport-Authority/Meetings-Agendas/ALUC

Pursuant to California Public Utilities Code §§ 21670-21679.5, the Airport Land Use Commission ("Commission") is responsible for coordinating the airport planning of public agencies within San Diego County. The Commission has the legal responsibility to formulate airport land use compatibility plans ("ALUCPs") that will (a) provide for the orderly growth of each public airport and the areas surrounding the airport within the County and (b) safeguard the general welfare of the inhabitants within the vicinity of each airport and the public in general. Pursuant to §21670.3, the San Diego County Regional Airport Authority serves as the Commission.

This Agenda contains a brief general description of each item to be considered. The indication of a recommended action does not indicate what action (if any) may be taken. *Please note that agenda items may be taken out of order.* If comments are made to the Commission without prior notice or are not listed on the Agenda, no specific answers or responses should be expected at this meeting pursuant to State law.

Staff Reports and documentation relating to each item of business on the Agenda are on file in the Board Services/Authority Clerk Department and are available for public inspection.

NOTE: Pursuant to Authority Code Section 2.15, all Lobbyists shall register as an Authority Lobbyist with the Authority Clerk within ten (10) days of qualifying as a lobbyist. A qualifying lobbyist is any individual who receives \$100 or more in any calendar month to lobby any Commission Member or employee of the Authority for the purpose of influencing any action of the Authority. To obtain Lobbyist Registration Statement Forms, contact the Board Services/Authority Clerk Department.

PLEASE COMPLETE A "REQUEST TO SPEAK" FORM PRIOR TO THE COMMENCEMENT OF THE MEETING AND SUBMIT IT TO THE AUTHORITY CLERK. PLEASE REVIEW THE POLICY FOR PUBLIC PARTICIPATION IN BOARD AND BOARD COMMISSION MEETINGS (PUBLIC COMMENT) LOCATED AT THE END OF THE AGENDA.



DRAFT - Airport Land Use Commission Agenda Thursday, May 2, 2019 Page 2 of 4

CALL TO ORDER:

PLEDGE OF ALLEGIANCE:

ROLL CALL:

NON-AGENDA PUBLIC COMMENT:

Non-Agenda Public Comment is reserved for members of the public wishing to address the Commission on matters for which another opportunity to speak **is not provided on the Agenda**, and which is within the jurisdiction of the Commission. Please submit a completed speaker slip to the Authority Clerk. *Each individual speaker is limited to three (3) minutes. Applicants, groups and jurisdictions referring items to the Board for action are limited to five (5) minutes.*

Note: Persons wishing to speak on specific items should reserve their comments until the specific item is taken up by the Commission.

CONSENT AGENDA (Item 1-):

The Consent Agenda contains items that are routine in nature and non-controversial. It also contains consistency determinations that have been deemed consistent or conditionally consistent. The matters listed under 'Consent Agenda' may be approved by one motion. Any Commission Member may remove an item for separate consideration. Items so removed will be heard before the scheduled New Business items, unless otherwise directed by the Chair.

1. APPROVAL OF MINUTES:

The Airport Land Use Commission is requested to approve minutes of prior meetings.

RECOMMENDATION: Approve the minutes of the April 4, 2019 regular meetings.

CONSISTENCY DETERMINATIONS

2. REPORT OF DETERMINATIONS OF CONSISTENCY WITH AIRPORT LAND USE COMPATIBILITY PLANS: SAN DIEGO INTERNATIONAL AIRPORT, 777 BEECH STREET; GILLESPIE FIELD, 9702 PROSPECT AVENUE:

The Airport Land Use Commission is requested to receive a report of determinations of consistency with Airport Land Use Compatibility Plans issued by staff.

RECOMMENDATION: Receive the report.

(Planning & Environmental Affairs: Ralph Redman)

DRAFT - Airport Land Use Commission Agenda Thursday, May 2, 2019 Page 3 of 4

PUBLIC HEARINGS:

OLD BUSINESS:

NEW BUSINESS:

COMMISSION COMMENT:

ADJOURNMENT:

Policy for Public Participation in Board, Airport Land Use Commission (ALUC), and Committee Meetings (Public Comment)

- 1) Persons wishing to address the Board, ALUC, and Committees shall complete a "Request to Speak" form prior to the initiation of the portion of the agenda containing the item to be addressed (e.g., Public Comment and General Items). Failure to complete a form shall not preclude testimony, if permission to address the Board is granted by the Chair.
- 2) The Public Comment Section at the beginning of the agenda is reserved for persons wishing to address the Board, ALUC, and Committees on any matter for which another opportunity to speak is not provided on the Agenda, and on matters that are within the jurisdiction of the Board.
- 3) Persons wishing to speak on specific items listed on the agenda will be afforded an opportunity to speak during the presentation of individual items. Persons wishing to speak on specific items should reserve their comments until the specific item is taken up by the Board, ALUC and Committees.
- 4) If many persons have indicated a desire to address the Board, ALUC and Committees on the same issue, then the Chair may suggest that these persons consolidate their respective testimonies. Testimony by members of the public on any item shall be limited to **three (3)** minutes per individual speaker and five (5) minutes for applicants, groups and referring jurisdictions.
- 5) Pursuant to Authority Policy 1.33 (8), recognized groups must register with the Authority Clerk prior to the meeting.
- 6) After a public hearing or the public comment portion of the meeting has been closed, no person shall address the Board, ALUC, and Committees without first obtaining permission to do so.

Additional Meeting Information

NOTE: This information is available in alternative formats upon request. To request an Agenda in an alternative format, or to request a sign language or oral interpreter, or an Assistive Listening Device (ALD) for the meeting, please telephone the Authority Clerk's Office at (619) 400-2400 at least three (3) working days prior to the meeting to ensure availability.

For your convenience, the agenda is also available to you on our website at www.san.org.

For those planning to attend the Board meeting, parking is available in the public parking lot located directly in front of the Administration Building. Bring your ticket to the third floor receptionist for validation.

You may also reach the SDCRAA Building by using public transit via the San Diego MTS System, Route 992. For route and fare information, please call the San Diego MTS at (619) 233-3004 or 511.