

# **Executive/Finance Committee and Special Board Meeting Agenda**

Monday, March 25, 2024 9:00 A.M.

San Diego County Regional Airport Authority Administration Building First Floor – Board Room 2417 McCain Road San Diego, California 92101

#### **Board Members**

Gil Cabrera (Chair)
James Sly (Vice-Chair)
Whitney Benzian
Lidia S. Martinez
Monica Montgomery Steppe
Rafael Perez
Esther C. Sanchez
Steve Vaus
Marni von Wilpert

#### **Ex-Officio Board Members**

Col. Thomas M. Bedell Michele Perrault Everett Townsend

### President/CEO

Kimberly J. Becker

This Agenda contains a brief general description of each item to be considered. The indication of a recommended action does not indicate what action (if any) may be taken. If comments are made to the Committee without prior notice or are not listed on the Agenda, no specific answers or responses should be expected at this meeting pursuant to State law. *Please note that agenda items may be taken out of order.* 

Staff Reports and documentation relating to each item of business on the Agenda are on file in Board Services and are available for public inspection.

**\*NOTE:** This Committee Meeting also is noticed as a Special Meeting of the Board to (1) foster communication among Board members in compliance with the Brown Act; and (2) preserve the advisory function of the Committee.

Board members who are not members of this Committee may attend and participate in Committee discussions. Since sometimes more than a quorum of the Board may be in attendance, to comply with the Brown Act, this Committee meeting also is noticed as a Special Meeting of the Board.

To preserve the proper function of the Committee, only members officially assigned to this Committee are entitled to vote on any item before the Committee. This Committee only has the power to review items and make recommendations to the Board. Accordingly, this Committee cannot, and will not, take any final action that is binding on the Board or the Authority, even if a quorum of the Board is present.

PLEASE COMPLETE A "REQUEST TO SPEAK" FORM PRIOR TO THE COMMENCEMENT OF THE MEETING AND SUBMIT IT TO THE AUTHORITY CLERK. PLEASE REVIEW THE POLICY FOR PUBLIC PARTICIPATION IN BOARD AND BOARD COMMITTEE MEETINGS (PUBLIC COMMENT) LOCATED AT THE END OF THE AGENDA.

# **Executive/Finance Committee**and Special Board Meeting Agenda

Monday, March 25, 2024

#### **CALL TO ORDER:**

#### **PLEDGE OF ALLEGIANCE:**

#### **ROLL CALL:**

#### **Executive Committee**

Committee Members: Cabrera (Chair), Perez, Sly

Finance Committee

Committee Members: Martinez, Sly (Chair), von Wilpert

#### **NON-AGENDA PUBLIC COMMENT:**

Non-Agenda Public Comment is reserved for members of the public wishing to address the Committee on matters for which another opportunity to speak **is not provided on the Agenda**, and which is within the jurisdiction of the Board and Committee. Please submit a completed speaker slip to the Authority Clerk. **Each individual speaker is limited to three** (3) minutes. Applicants, groups and jurisdictions referring items to the Board for action are limited to five (5) minutes.

**Note:** Persons wishing to speak on specific items should reserve their comments until the specific item is taken up by the Board and Committee.

### **EXECUTIVE COMMITTEE:**

### 1. APPROVAL OF MINUTES:

RECOMMENDATION: Approve the minutes of the February 26, 2024 regular meeting.

#### **FINANCE COMMITTEE NEW BUSINESS:**

2. REVIEW OF THE UNAUDITED FINANCIAL STATEMENTS FOR THE EIGHT MONTHS ENDED FEBRUARY 29, 2024:

Presented by: Elizabeth Stewart, Director, Accounting

3. REVIEW OF THE AUTHORITY INVESTMENT REPORT AS OF FEBRUARY 29, 2024:

Presented by: Geoff Bryant, Manager, Airport Finance

# **Executive/Finance Committee**and Special Board Meeting Agenda

Monday, March 25, 2024

#### **EXECUTIVE COMMITTEE NEW BUSINESS**

4. PRE-APPROVAL OF TRAVEL REQUESTS AND APPROVAL OF BUSINESS AND TRAVEL EXPENSE REIMBURSEMENT REQUESTS FOR BOARD MEMBERS, THE PRESIDENT/CEO, THE CHIEF AUDITOR AND GENERAL COUNSEL:

RECOMMENDATION: Pre-approve travel requests and approve Business and Travel Expense Reimbursement Requests.

Presented by: Tony R. Russell, Director, Board Services/Authority Clerk

### **REVIEW OF FUTURE AGENDAS:**

- 5. REVIEW OF THE DRAFT AGENDA FOR THE APRIL 4, 2024 BOARD MEETING: Presented by: Kimberly J. Becker, President/CEO
- 6. REVIEW OF THE DRAFT AGENDA FOR THE APRIL 4, 2024 AIRPORT LAND USE COMMISSION MEETING:

Presented by: Kimberly J. Becker, President/CEO

### **COMMITTEE MEMBER COMMENTS:**

**ADJOURNMENT:** 

# **Executive/Finance Committee** and Special Board Meeting Agenda

Monday, March 25, 2024

### Policy for Public Participation in Board, Airport Land Use Commission (ALUC), and Committee Meetings (Public Comment)

- 1) Persons wishing to address the Board, ALUC, and Committees shall submit a "Request to Speak" form prior to the initiation of the portion of the agenda containing the item to be addressed (e.g., Public Comment and General Items). Failure to submit a form shall not preclude testimony, if permission to address the Board is granted by the Chair.
- 2) The Public Comment Section at the beginning of the agenda is reserved for persons wishing to address the Board, ALUC, and Committees on any matter for which another opportunity to speak is not provided on the Agenda, and on matters that are within the jurisdiction of the Board.
- 3) Persons wishing to speak on specific items listed on the agenda will be afforded an opportunity to speak during the presentation of individual items. Persons wishing to speak on specific items should reserve their comments until the specific item is taken up by the Board, ALUC and Committees.
- 4) If many persons have indicated a desire to address the Board, ALUC and Committees on the same issue, then the Chair may suggest that these persons consolidate their respective testimonies. Testimony by members of the public on any item shall be limited to three (3) minutes per individual speaker and five (5) minutes for applicants, groups and referring jurisdictions.
- 5) Pursuant to Authority Policy 1.33 (8), recognized groups must register with the Authority Clerk prior to the meeting.
- 6) After a public hearing or the public comment portion of the meeting has been closed, no person shall address the Board, ALUC, and Committees without first obtaining permission to do so.

### **Additional Meeting Information**

**NOTE:** This information is available in alternative formats upon request. To request an Agenda in an alternative format, or to request a sign language or oral interpreter, or an Assistive Listening Device (ALD) for the meeting, please telephone the Authority Clerk's Office at (619) 400-2550 at least three (3) working days prior to the meeting to ensure availability.

For your convenience, the agenda is also available to you on our website at <a href="https://www.san.org">www.san.org</a>.

For those planning to attend the Commission meeting, parking is available in the Airport Administration Building Parking Lot (entrance on the east side of McCain Road). Visitors can park in the lot from 8:00 a.m. to 5:00 p.m.

You may also reach the SDCRAA Building by using public transit via the San Diego MTS System, Route 923. For route and fare information, please call the San Diego MTS at (619) 233-3004 or 511.

# DRAFT - SAN DIEGO COUNTY REGIONAL AIRPORT AUTHORITY EXECUTIVE-FINANCE COMMITTEE MEETING MINUTES MONDAY, FEBRUARY 26, 2024 BOARD ROOM

<u>CALL TO ORDER:</u> Chair Cabrera called the meeting of the Executive-Finance Committee Meeting to order at 9:02 a.m., on Monday, February 26, 2024, in the Board Room of the San Diego County Regional Airport Authority, Administration Building, 2417 McCain Road, San Diego, CA 92101.

**PLEDGE OF ALLEGIANCE:** Chair Cabrera led the Pledge of Allegiance.

### **ROLL CALL:**

#### **Executive Committee:**

Present: Committee Members: Cabrera (Chair), Perez, Sly

Absent: Committee Member: None

#### Finance Committee:

Present: Committee Members: Martinez, Sly (Chair), von Wilpert

Absent: Committee Member: None

Also Present: Hampton Brown, Vice President/Chief Revenue Officer; Amy Gonzalez,

General Counsel; Shawna Morales, Assistant Authority Clerk II; Sonja

Banks, Assistant Authority Clerk I

#### NON-AGENDA PUBLIC COMMENT: None.

#### **NEW BUSINESS:**

### 1. APPROVAL OF MINUTES:

RECOMMENDATION: Approve the minutes of the January 22, 2024, regular meeting.

ACTION: Moved by Board Member Perez and seconded by Vice Chair Sly to approve staff's recommendation. Motion carried unanimously.

### **FINANCE COMMITTEE NEW BUSINESS:**

2. REVIEW OF THE UNAUDITED FINANCIAL STATEMENTS FOR THE SEVEN MONTHS ENDED JANUARY 31, 2024:

Elizabeth Stewart, Director, Accounting, provided a presentation on the Unaudited Financial Statements for the seven months ended January 31, 2024, that included, Enplanements, Landed Weights, Operating Revenue and Expenses, Nonoperating Revenue and Expenses, Summary of Change in Net Position, and Statement of Net Position.

**3. MARKET AND INVESTMENT UPDATE**: Jayson Schmitt, Co-Chief Investment Officer, Chandler Asset Management, provided a presentation on the Investment Portfolio Market Update that included Economic Highlights, Local Economic Data, National Economic Dashboard, and Portfolio Strategy.

Board Member Cabrera suggested that annual updates from the Chandler Asset Management team be provided to the Committee.

4. **REVIEW OF THE AUTHORITY INVESTMENT REPORT AS OF JANUARY 31, 2024:**Geoff Bryant, Manager, Airport Finance, provided a presentation on the Investment Report as of January 31, 2024, that included Portfolio Characteristics, U.S Treasury Yield Curve, Sector Distribution, Quality & Maturity Distribution, Investment Performance and Bond Proceeds.

### **EXECUTIVE COMMITTEE NEW BUSINESS:**

5. PRE-APPROVAL OF TRAVEL REQUESTS AND APPROVAL OF BUSINESS AND TRAVEL EXPENSE REIMBURSEMENT REQUESTS FOR BOARD MEMBERS, THE PRESIDENT/CEO, THE CHIEF AUDITOR AND GENERAL COUNSEL:

RECOMMENDATION: Pre-approve travel requests and approve Business and Travel

Expense Reimbursement Requests.

ACTION: Moved by Board Member Perez and seconded by Vice Chair Sly to approve staff's recommendation. Motion carried unanimously.

#### **REVIEW OF FUTURE AGENDAS:**

6. **REVIEW OF THE DRAFT AGENDA FOR THE MARCH 7, 2024, BOARD MEETING:**Hampton Brown, Vice President/Chief Revenue Officer, provided an overview of the March 7, 2024, draft Board meeting agenda.

Jessica Bishop, Director Information & Technology Services, provided an update on the recent SAN.org webpage outage. Chair Cabrera requested that an update on the outage be included with the CEO Report at the March 7, 2024, Board Meeting. DRAFT – Executive-Finance Committee Meeting Minutes Monday, February 26, 2024 Page 3 of 3

### 7. REVIEW OF THE DRAFT AGENDA FOR THE MARCH 7, 2024, AIRPORT LAND USE COMMISSION MEETING:

Hampton Brown, Vice President/Chief Revenue Officer, provided an overview of the March 7, 2024, draft Airport Land Use Commission meeting agenda.

LANCE MURPHY expressed concern regarding the incompatible land use adjacent to San Diego Airport in relation to the unhoused population.

**ADJOURNMENT:** The meeting adjourned at 9:58 a.m.

APPROVED BY A MOTION OF THE SAN DIEGO COUNTY REGIONAL AIRPORT AUTHORITY EXECUTIVE COMMITTEE THIS  $25^{\text{TH}}$  DAY OF MARCH 2024.

	ATTEST:
	SHAWNA MORALES ASSISTANT AUTHORITY CLERK II
APPROVED AS TO FORM:	
AMY GONZALEZ GENERAL COUNSEL	

### SAN DIEGO COUNTY REGIONAL AIRPORT AUTHORITY

### Statements of Revenues, Expenses, and Changes in Net Position For the Month Ended February 29, 2024 (Unaudited)

	(UI	naudited)			
			Variance		
			Favorable	%	Prior
	Budget	Actual	(Unfavorable)	Change	Year
Operating revenues:					
Aviation revenue:					
Landing fees	\$ 3,898,189	\$ 3,527,661	\$ (370,528)	(10)%	\$ 3,156,654
Aircraft parking fees	965,042	1,031,574	66,532	7%	820,790
Building rentals	10,880,308	11,055,247	174,939	2%	10,137,063
CUPPS Support Charges	677,163	693,549	16,386	2%	711,766
Other aviation revenue	(206,795)	23,650	230,445	111%	(228,214)
Terminal rent non-airline	214,749	235,632	20,883	10%	213,124
Terminal concessions	2,409,116	2,381,328	(27,788)	(1)%	2,295,901
Rental car license fees	2,697,317	2,938,875	241,558	9%	2,903,021
Rental car center cost recovery	175,494	268,782	93,288	53%	388,026
License fees other	661,249	801,356	140,107	21%	563,312
Parking revenue	3,672,210	3,548,925	(123,285)	(3)%	3,281,130
Ground transportation permits and citatic	1,506,493	1,585,149	78,656	5%	1,459,222
Ground rentals	2,152,706	2,190,273	37,567	2%	2,077,516
Grant reimbursements	24,800	25,520	720	3%	22,400
Other operating revenue	145,619	201,138	55,519	38%	435,152
Total operating revenues	29,873,660	30,508,659	634,999	2%	28,236,863
Operating expenses:					
Salaries and benefits	4,490,986	4,557,872	(66,886)	(1)%	4,219,288
Contractual services	4,522,559	4,819,211	(296,652)	(7)%	3,603,068
Safety and security	2,841,091	3,549,485	(708,394)	(25)%	2,668,323
Space rental	881,270	882,224	(954)	-	874,263
Utilities	1,609,005	1,293,011	315,994	20%	1,294,346
Maintenance	1,003,197	739,757	263,440	26%	861,519
Equipment and systems	12,727	18,374	(5,647)	(44)%	68,563
Materials and supplies	33,076	75,700	(42,624)	(129)%	35,387
Insurance	184,774	191,569	(6,795)	(4)%	143,983
Employee development and support	73,173	67,476	5,697	8%	37,075
Business development	247,073	232,327	14,746	6%	88,576
Equipment rentals and repairs	444,854	259,308	185,546	42%	436,798
Total operating expenses	16,343,785	16,686,314	(342,529)	(2)%	14,331,189
Depreciation	9,729,512	9,729,512			9,974,521
Operating income (loss)	3,800,363	4,092,833	292,470	8%	3,931,153
	3,800,303	4,092,833	232,470	670	3,931,133
Nonoperating revenue (expenses):					
Passenger facility charges	6,272,562	8,195,916	1,923,354	31%	6,676,710
Customer facility charges	2,478,986	2,632,660	153,674	6%	2,740,439
Federal Relief Grants	-	-	-	-	-
Quieter Home Program	(170,670)	(148,953)	21,717	13%	(773,235)
Interest income	3,949,879	7,673,709	3,723,830	94%	2,585,817
Interest expense	(15,801,614)	(16,669,130)	(867,516)	(5)%	(12,141,479)
Bond amortization costs	2,160,324	2,134,663	(25,661)	(1)%	2,208,101
Other nonoperating income (expenses)	(0)	(2,020,579)	(2,020,579)	-	(5,076,458)
Nonoperating revenue, net	(1,110,533)	1,798,286	2,908,819	262%	(3,780,105)
Change in net position before					
capital grant contributions	2,689,830	5,891,119	3,201,289	119%	151,048
Capital grant contributions	5,509,558	8,278,558	2,769,000	50%	4,194,149
Change in net position	\$ 8,199,388	\$ 14,169,677	\$ 5,970,289	73%	\$ 4,345,197

# SAN DIEGO COUNTY REGIONAL AIRPORT AUTHORITY Statements of Net Position as of February 29, 2024

### (Unaudited)

^	~~		
А	55	ĿΙ	ıs

A	SSETS	
	FY 2024	FY 2023
Current assets:  Cash and investments <sup>(1)</sup>	4 400 555 070	t 427.245.047
Tenant lease receivable, net of allowance	\$ 198,555,978	\$ 127,345,947
of FY 2024: (\$202,492) and FY 2023: (\$205,020)	17,424,891	22,728,095
Grants receivable	28,748,405	13,304,799
Lease receivable-current portion	24,861,114	28,148,547
Notes receivable-current portion	4,926,819	4,766,887
Prepaid expenses and other current assets	24,573,577	14,048,521
Total current assets	299,090,784	210,342,796
Cash designated for capital projects and other <sup>(1)</sup>	150,369,489	82,136,164
Restricted assets:		
Cash and investments:		
Bonds reserve <sup>(1)</sup>	69,675,274	65,947,554
Passenger facility charges and interest unapplied <sup>(1)</sup>	133,911,336	72,291,965
Customer facility charges and interest unapplied <sup>(1)</sup>	27,598,388	25,086,923
SBD Bond Guarantee <sup>(1)</sup>	-	2,222,300
Bond proceeds held by trustee <sup>(1)</sup>	1,987,433,441	1,654,162,622
Passenger facility charges receivable	9,216,140	7,639,201
Customer facility charges receivable	2,622,606	2,742,708
Customer facility charges held by trustee	139,084	(3)
OCIP insurance reserve	2,044,534	2,403,167
Total restricted assets	2,232,640,803	1,832,496,437
Noncurrent assets:		
Capital assets:		
Land and land improvements	182,279,198	182,279,198
Runways, roads and parking lots	630,530,129	637,018,389
Buildings and structures	1,871,989,811	1,809,489,084
Lease Assets	464,378	464,378
Subscription Assets	238,303,897	238,303,897
Machinery and equipment	78,066,447	62,063,746
Vehicles	28,033,242	28,403,415
Office furniture and equipment	34,938,709	34,638,136
Works of art	13,980,641	13,980,641
Construction-in-progress	1,782,413,331	937,924,729
	4,860,999,783	3,944,565,613
Less accumulated depreciation	(1,498,848,056)	(1,383,625,388)
Total capital assets, net	3,362,151,727	2,560,940,225
Other assets:		
Lease receivable - long-term portion	281,721,628	293,934,861
Notes receivable - long-term portion	21,177,360	26,210,421
Investments - long-term portion <sup>(1)</sup>	245,101,040	414,557,393
Deferred Bond Refunding	9,744,671	-
Net pension and OPEB Asset	-	13,352,522
Security deposit	874,029	1,030,029
Total other assets	558,618,728	749,085,226
Deferred outflows of resources:		
Deferred pension outflows	11,660,566	16,373,076
Deferred OPEB outflows	5,812,051	4,184,217
Deferred POB outflows	347,762	625,305
Total assets and deferred outflows of resources	\$ 6,620,691,910	\$ 5,456,183,446

<sup>&</sup>lt;sup>(1)</sup> Total cash and investments, \$2,812,644,947 for FY 2024 and \$2,443,750,868 for FY 2023

### SAN DIEGO COUNTY REGIONAL AIRPORT AUTHORITY

### **Statements of Net Position** as of February 29, 2024 (Unaudited)

(Ollauditeu)			
LIABILITIES AND NET POSITION			
	FY 2024		FY 2023
Current liabilities:			
Accounts payable and accrued liabilities	\$ 137,790,594	\$	100,239,216
Deposits and other current liabilities	17,586,808		12,225,034
Current lease liability	4,276,926		4,194,541
Current subscription liability	117,766		117,854
Total current liabilities	159,772,094		116,776,645
Current liabilities - payable from restricted assets:	_		
Current portion of long-term debt	58,555,000		50,055,000
Accrued interest on bonds and variable debt	23,161,592		23,945,382
Total liabilities payable from restricted assets	 81,716,592		74,000,382
Long-term liabilities:			
Variable debt	-		80,100,000
Other long-term liabilities	8,953,314		19,621,066
Long-term lease Liability	225,385,651		228,947,243
Long-term subscription Liability	117,377		233,299
Long term debt - bonds net of amortized premium	4,509,791,128		3,559,567,916
Net pension liability	5,583,686		-
Total long-term liabilities	 4,749,831,156	-	3,888,469,524
Total liabilities	4,991,319,842		4,079,246,551
Deferred inflows of resources:			
Deferred pension inflows	3,967,391		26,976,051
Deferred OPEB inflows	1,653,747		4,901,161
Deferred POB inflows	782,577		282,243
Deferred Inflows Bond Refunding	17,879,736		9,608,385
Deferred Inflow of resources - leases	147,922,470		168,064,374
Deferred Inflow of resources - partnership leases	223,555,083		195,544,264
Total liabilities and deferred inflows of resources	\$ 5,387,080,846	\$	4,484,623,028
Net Position:			
Invested in capital assets, net of related debt	572,074,220		276,059,503
Other restricted	259,501,087		186,053,800
Unrestricted:	,,		,,
Designated	176,743,742		110,428,130
Undesignated	225,292,015		399,018,985
Total Net Position	\$ 1,233,611,064	\$	971,560,418
	 -		

# SAN DIEGO COUNTY REGIONAL AIRPORT AUTHORITY Statements of Revenues, Expenses, and Changes in Net Position For the Eight Months Ended February 29, 2024 and 2023 (Unaudited)

	(U	naudited)			
			Variance		
			Favorable	%	Prior
	Budget	Actual	(Unfavorable)	Change	Year
Operating revenues:					
Aviation revenue:	¢ 25.674.466	¢ 25.020.704	t (C40.762)	(2)0/	¢ 20.555.207
Landing fees	\$ 35,671,466	\$ 35,030,704	\$ (640,762)	(2)%	\$ 29,555,297
Aircraft parking fees	9,554,118	9,998,296	444,178	5%	7,701,990
Building rentals	98,090,363	98,593,435	503,072	1%	86,712,553
CUPPS Support Charges	6,709,316	7,001,077	291,761	4%	7,086,935
Other aviation revenue	(1,680,784)	(1,261,971)	418,813	25%	(2,701,430)
Terminal rent non-airline	1,725,201	1,821,276	96,075	6%	1,747,442
Terminal concessions	21,536,639	22,001,248	464,609	2%	20,519,985
Rental car license fees	25,990,296	26,663,912	673,616	3%	26,505,090
Rental car center cost recovery	1,403,952	2,145,912	741,960	53%	1,862,374
License fees other	5,771,021	6,276,605	505,584	9%	5,585,020
Parking revenue	33,985,027	33,129,654	(855,373)	(3)%	28,076,288
Ground transportation permits and citation		14,045,292	691,788	5%	12,123,826
Ground rentals	17,221,647	17,642,297	420,650	2%	16,597,303
Grant reimbursements	196,800	200,000	3,200	2%	194,400
Other operating revenue	1,235,055	2,026,239	791,184	64%	2,108,915
Total operating revenues	270,763,621	275,313,976	4,550,355	2%	243,675,988
Operating expenses:					
Salaries and benefits	37,913,940	36,537,261	1,376,679	4%	34,021,595
Contractual services	36,485,657	34,685,786	1,799,871	5%	29,289,788
Safety and security	23,377,408	23,836,293	(458,885)	(2)%	22,405,596
Space rental	7,044,860	7,051,619	(6,759)	-	7,004,733
Utilities	14,844,670	14,148,792	695,878	5%	11,219,253
Maintenance	7,873,016	7,925,267	(52,251)	(1)%	7,743,683
Equipment and systems	183,705	239,102	(55,397)	(30)%	218,780
Materials and supplies	451,956	421,741	30,215	7%	420,003
Insurance	1,479,593	1,532,554	(52,961)	(4)%	1,244,189
Employee development and support	585,912	428,924	156,988	27%	414,651
Business development	1,885,286	1,439,405	445,881	24%	1,265,324
Equipment rentals and repairs	3,184,481	2,989,272	195,209	6%	2,603,640
Total operating expenses	135,310,484	131,236,016	4,074,468	3%	117,851,235
Depreciation	75,416,584	75,416,584		_	83,367,317
Operating income (loss)	60,036,554	68,661,377	8,624,823	14%	42,457,436
Nonoperating revenue (expenses):					
Passenger facility charges	21 220 600	22 112 000	1,893,299	6%	20 064 024
9 9	31,220,690	33,113,989		090	30,964,024
Customer facility charges Federal Relief Grants	22,885,832	22,950,019	64,187	-	22,254,630
	- (1 212 2EE)	- (1 27E 122)	(62.767)	- (E)0/	(2.102.605)
Quieter Home Program	(1,312,355)	(1,375,122)	(62,767)	(5)% 57%	(2,102,685)
Interest income	28,946,276	45,374,708	16,428,432	57%	21,518,849
Interest expense	(106,254,124)	(118,920,977)	(12,666,853)	(12)%	(96,880,922)
Bond amortization costs	17,451,641	17,348,872	(102,769)	(1)%	17,860,776
Other nonoperating income (expenses)	(14,999)	49,078,323	49,093,322	-	(4,889,178)
Nonoperating revenue, net	(7,077,039)	47,569,812	54,646,851	772%	(11,274,506)
Change in net position before	F2 0F2 F4-	446 004 400	62.074.67	4400/	24 402 022
capital grant contributions	52,959,515	116,231,189	63,271,674	119%	31,182,930
Capital grant contributions	44,104,606	84,200,505	40,095,899	91%	26,309,148
Change in net position	\$ 97,064,121	\$ 200,431,694	\$ 103,367,573	106%	\$ 57,492,078



# San Diego County Regional Airport Authority Authority Detail Income Statement - Supplemental Schedule For the eight months ended February 29, 2024

Print Date: 3/13/2024 Print Time: 9:33:55AM Report ID: GL0012

(Unaudited)

			- Month to Date Variance Favorable	Variance	Prior Year			Year to Date Variance Favorable	Variance	Prior Year
	Budget	Actual	(Unfavorable)	Percent	Actual	Budget	Actual	(Unfavorable)	Percent	Actual
Landing Fees										
41112 - Landing Fees	\$3,898,189	\$3,527,661	\$(370,528)	(10)	\$3,156,654	\$35,671,466	\$35,030,704	\$(640,762)	(2)	\$29,568,853
41113 - Landing Fee Rebate	0	0	0	0	0	0	0	0	0	(13,556)
Total Landing Fees	3,898,189	3,527,661	(370,528)	(10)	3,156,654	35,671,466	35,030,704	(640,762)	(2)	29,555,297
Aircraft Parking Fees										
41160 - Aircraft Parking Position Rent	698,860	683,331	(15,529)	(2)	583,159	5,590,881	5,478,435	(112,447)	(2)	4,898,526
41162 - Parking Position Turn Fee	60,354	30,894	(29,460)	(49)	26,859	904,907	1,729,585	824,678	91	978,345
41165 - Overnight Parking Fee	205,828	317,349	111,520	54	210,773	3,058,330	2,790,276	(268,054)	(9)	1,825,120
Total Aircraft Parking Fees	965,042	1,031,574	66,531	7	820,790	9,554,118	9,998,296	444,178	5	7,701,990
Building and Other Rents										
41210 - Terminal Rent	10,619,321	10,781,320	161,999	2	9,865,223	95,721,584	96,390,010	668,426	1	84,558,903
41215 - Federal Inspection Services	260,987	273,927	12,940	5	271,840	2,368,779	2,203,425	(165,354)	(7)	2,153,650
Total Building and Other Rents	10,880,308	11,055,247	174,939	2	10,137,063	98,090,363	98,593,435	503,072	1	86,712,553
<b>CUPPS Support Charges</b>										
41400 - Common Use Fees	677,163	693,549	16,386	2	711,766	6,709,316	7,001,077	291,761	4	7,086,935
Total CUPPS Support Charges	677,163	693,549	16,386	2	711,766	6,709,316	7,001,077	291,761	4	7,086,935
Other Aviation										
43100 - Fuel Franchise Fees	29,817	23,650	(6,167)	(21)	17,452	193,042	166,291	(26,751)	(14)	178,062
43115 - Other Aviation	0	0	0	0	0	0	0	0	0	1,569
43140 - Air Service Incentive Rebates	(236,612)	0	236,612	100	(245,666)	(1,873,826)	(1,428,263)	445,564	24	(2,881,061)
Total Other Aviation	(206,795)	23,650	230,445	111	(228,214)	(1,680,784)	(1,261,971)	418,813	25	(2,701,430)
Non-Airline Terminal Rents										
45010 - Terminal Rent - Non-Airline	214,749	235,632	20,883	10	213,124	1,725,201	1,821,276	96,075	6	1,747,442
Total Non-Airline Terminal Rents	214,749	235,632	20,883	10	213,124	1,725,201	1,821,276	96,075	6	1,747,442

Data Date: 3/13/2024 9:30:45AM

Print Date: 3/13/2024 Print Time: 9:33:55AM Report ID: GL0012

For the eight months ended February 29, 2024 (Unaudited)

			- Month to Date					Year to Date		
	Budget	Actual	Variance Favorable (Unfavorable)	Variance Percent	Prior Year Actual	Budget	Actual	Variance Favorable (Unfavorable)	Variance Percent	Prior Year Actual
Concession Revenue										
45111 - Term Concessions-Food & Bev	\$1,093,210	\$1,064,443	\$(28,767)	(3)	\$1,051,156	\$10,024,547	\$9,924,561	\$(99,986)	(1)	\$9,291,006
45112 - Terminal Concessions - Retail	589,915	654,440	64,525	11	613,458	5,645,420	5,626,166	(19,254)	0	5,707,778
45113 - Term Concessions - Other	318,018	274,910	(43,108)	(14)	297,409	2,869,839	3,473,234	603,396	21	2,768,423
45114 - Term Concessions Space Rents	90,445	89,708	(737)	(1)	86,138	623,179	717,666	94,487	15	593,504
45115 - Term Concessions Cost Recovery	166,563	159,769	(6,795)	(4)	160,157	1,168,118	1,139,888	(28,230)	(2)	1,123,191
45116 - Rec Distr Center Cost Recovery	150,964	138,059	(12,905)	(9)	147,548	1,205,536	1,119,733	(85,803)	(7)	1,073,426
45117 - Concessions Marketing Program	0	0	0	0	(55,755)	0	0	0	0	400,927
45119 - Term Concessions-Revnue Waived	0	0	0	0	(4,212)	0	0	0	0	(438,269)
45120 - Rental car license fees	2,697,317	2,938,875	241,558	9	2,903,021	25,990,296	26,663,912	673,616	3	26,505,090
45121 - Rental Car Center Cost Recover	175,494	268,782	93,288	53	388,026	1,403,952	2,145,912	741,960	53	1,862,374
45130 - License Fees - Other	661,249	801,356	140,107	21	563,312	5,771,021	6,276,605	505,584	9	5,585,020
Total Concession Revenue	5,943,176	6,390,341	447,165	8	6,150,260	54,701,908	57,087,677	2,385,769	4	54,472,469
Parking and Ground Transportat										
45210 - Parking	3,672,210	3,548,925	(123,285)	(3)	3,281,130	33,985,027	33,129,654	(855,373)	(3)	28,076,288
45220 - AVI fees	1,459,218	1,548,318	89,100	6	1,408,068	12,816,435	13,503,878	687,443	5	11,600,486
45240 - Ground Transportation Pe	21,337	11,750	(9,587)	(45)	23,675	345,708	337,125	(8,583)	(2)	358,147
45250 - Citations	25,938	25,082	(856)	(3)	27,479	191,361	204,289	12,928	7	165,194
Total Parking and Ground Transportat	5,178,703	5,134,074	(44,629)	(1)	4,740,352	47,338,531	47,174,947	(163,584)	0	40,200,114
Ground Rentals										
45310 - Ground Rental Fixed - N	1,909,689	1,873,968	(35,722)	(2)	1,846,919	15,277,515	15,112,516	(164,998)	(1)	14,780,975
45315 - ASB Cost Recovery	32,847	32,878	31	0	23,564	262,772	262,402	(370)	0	187,310
45325 - Fuel Lease Revenue	203,096	280,317	77,222	38	204,172	1,624,764	2,242,540	617,776	38	1,604,280
45326 - AFO Cost Recovery	7,075	3,110	(3,965)	(56)	2,862	56,596	24,839	(31,757)	(56)	24,738
Total Ground Rentals	2,152,706	2,190,273	37,567	2	2,077,516	17,221,647	17,642,297	420,651	2	16,597,303
Grant Reimbursements										
45410 - TSA Reimbursements	24,800	25,520	720	3	22,400	196,800	200,000	3,200	2	194,400
Total Grant Reimbursements	24,800	25,520	720		22,400	196,800	200,000	3,200		194,400

Data Date: 3/13/2024 9:30:45AM

Print Date: 3/13/2024 Print Time: 9:33:55AM Report ID: GL0012

For the eight months ended February 29, 2024 (Unaudited)

			- Month to Date Variance					Year to Date Variance		
	Budget	Actual	Favorable (Unfavorable)	Variance Percent	Prior Year Actual	Budget	Actual	Favorable (Unfavorable)	Variance Percent	
Other Operating Revenue										
45510 - Finger Printing Fee	\$13,311	\$14,682	\$1,371	10	\$16,169	\$108,422	\$120,030	\$11,608	11	\$124,301
45520 - Utilities Reimbursements	20,000	23,272	3,272	16	23,272	160,000	186,178	26,178	16	186,178
45530 - Miscellaneous Other Reve	1,167	21,685	20,518	1,759	253,506	9,333	587,310	577,976	6,193	485,648
45535 - Innovation Lab Revenue	0	1,635	1,635	0	2,291	0	10,874	10,874	0	12,941
45540 - Service Charges	7,314	43,324	36,010	492	15,520	58,511	209,792	151,281	259	217,631
45550 - Telecom Services	67,102	85,502	18,400	27	78,487	527,046	674,243	147,197	28	618,405
45570 - FBO Landing Fees	36,726	11,039	(25,687)	(70)	45,908	368,263	235,531	(132,732)	(36)	460,330
45580 - Equipment Rental	0	0	0	0	0	3,480	2,320	(1,160)	(33)	3,480
45599 - Other Operating Rev Waived	0	0	0	0	0	0	(39)	(39)	0	0
<b>Total Other Operating Revenue</b>	145,620	201,139	55,520	38	435,151	1,235,056	2,026,239	791,184	64	2,108,915
Total Operating Revenue	29,873,660	30,508,659	634,999	2	28,236,863	270,763,621	275,313,976	4,550,355	2	243,675,988
Personnel Expenses										
Salaries										
51110 - Salaries & Wages	3,275,399	2,887,474	387,925	12	2,557,440	28,071,264	23,047,777	5,023,487	18	20,595,430
51210 - Paid Time Off	0	299,272	(299,272)	0	367,703	0	2,980,529	(2,980,529)	0	2,907,216
51220 - Holiday Pay	0	54,167	(54,167)	0	51,340	0	643,028	(643,028)	0	580,873
51240 - Other Leave With Pay	0	19,844	(19,844)	0	8,142	0	87,260	(87,260)	0	158,230
51250 - Special Pay	0	14,948	(14,948)	0	8,385	282,177	154,348	127,829	45	(29,455)
Total Salaries	3,275,399	3,275,706	(307)	0	2,993,010	28,353,441	26,912,941	1,440,500	5	24,212,294
52110 - Overtime	45,162	64,224	(19,062)	(42)	52,996	402,938	567,220	(164,282)	(41)	443,221

Data Date: 3/13/2024 9:30:45AM

Print Date: 3/13/2024 Print Time: 9:33:55AM Report ID: GL0012

For the eight months ended February 29, 2024 (Unaudited)

			- Month to Date					Year to Date		
			Variance					Variance		<b>-</b>
	Budget	Actual	Favorable (Unfavorable)	Variance Percent	Prior Year Actual	Budget	Actual	Favorable (Unfavorable)	Variance Percent	Prior Yea Actual
Benefits										
54110 - FICA Tax	\$253,850	\$249,178	\$4,672	2	\$226,558	\$2,135,749	\$1,910,300	\$225,449	11	\$1,731,920
54120 - Unemployment Insurance-S	0	27,097	(27,097)	0	0	0	35,387	(35,387)	0	(
54130 - Workers Compensation Ins	28,565	17,303	11,262	39	16,459	241,167	144,342	96,825	40	129,614
54135 - Workers Comp Incident Expense	0	399	(399)	0	36	0	50,945	(50,945)	0	274,38
54210 - Medical Insurance	514,060	410,930	103,130	20	356,807	3,766,224	3,140,104	626,121	17	2,704,619
54220 - Dental Insurance	30,188	23,005	7,183	24	22,875	217,682	184,941	32,741	15	165,64
54230 - Vision Insurance	4,344	3,701	643	15	3,097	34,700	26,805	7,895	23	24,09
54240 - Life Insurance	6,935	4,973	1,962	28	5,091	55,206	40,959	14,247	26	40,04
54250 - Short Term Disability	16,009	11,906	4,103	26	15,043	127,313	98,868	28,446	22	127,27
54260 - LSA Expense	0	18,872	(18,872)	0	0	0	37,703	(37,703)	0	
54310 - Retirement	747,493	745,766	1,727	0	865,802	6,174,390	6,014,048	160,343	3	7,040,27
54315 - Retiree Health Benefits	88,957	98,963	(10,005)	(11)	92,391	711,660	789,549	(77,889)	(11)	726,69
54410 - Taxable Benefits	0	0	0	0	4,981	0	5,422	(5,422)	0	15,72
54430 - Accrued Vacation	43,750	48,309	(4,559)	(10)	40,812	350,000	169,236	180,764	52	36,86
Total Benefits	1,734,152	1,660,401	73,751	4	1,649,951	13,814,092	12,648,608	1,165,484	8	13,017,14
Cap Labor/Burden/OH Recharge										
54510 - Capitalized Labor Recha	(511,183)	(248,770)	(262,413)	(51)	(290,020)	(4,222,866)	(2,122,198)	(2,100,667)	(50)	(2,114,27
54515 - Capitalized Burden Rech	0	(149,154)	149,154	0	(161,208)	0	(1,171,894)	1,171,894	0	(1,294,25
Total Cap Labor/Burden/OH Recharge	(511,183)	(397,925)	(113,258)	(22)	(451,228)	(4,222,866)	(3,294,093)	(928,773)	(22)	(3,408,53
QHP Labor/Burden/OH Recharge										
54520 - QHP Labor Recharge	(52,545)	(20,226)	(32,319)	(62)	(21,038)	(433,665)	(166,165)	(267,500)	(62)	(234,28
54525 - QHP Burden Recharge	0	(9,958)	9,958	0	(10,569)	0	(75,491)	75,491	0	(100,05
54526 - QHP OH Contra Acct	0	(14,949)	14,949	0	(32,003)	0	(117,633)	117,633	0	(158,64
Total QHP Labor/Burden/OH Recharge	(52,545)	(45,133)	(7,412)	(14)	(63,610)	(433,665)	(359,289)	(74,376)	(17)	(492,98
MM&JS Labor/Burden/OH Recharge										
54530 - MM & JS Labor Recharge	0	599	(599)	0	38,168	0	61,874	(61,874)	0	250,46
Total MM&JS Labor/Burden/OH Recharge	0	599	(599)		38,168	0	61,874	(61,874)	0	250,46
otal Personnel Expenses	4,490,986	4,557,872	(66,886)	<u>(1)</u>	4,219,288	37,913,940	36,537,261	1,376,679	4	34,021,59
n-Personnel Expenses			,,,,,,,	` '		, ,		, ,		, ,

Data Date: 3/13/2024 9:30:45AM

Print Date: 3/13/2024 Print Time: 9:33:55AM Report ID: GL0012

For the eight months ended February 29, 2024 (Unaudited)

			- Month to Date					Year to Date		
			Variance		<b>5</b>			Variance	Mandanaa	Dulan Varan
	Budget	Actual	Favorable (Unfavorable)	Variance Percent	Prior Year Actual	Budget	Actual	Favorable (Unfavorable)	Variance Percent	Prior Year Actual
Contract Services										
61100 - Temporary Staffing	\$10,944	\$13,150	\$(2,206)	(20)	\$16,233	\$89,052	\$187,502	\$(98,450)	(111)	\$188,356
61110 - Auditing Services	1,000	0	1,000	100	0	127,680	120,680	7,000	5	173,430
61120 - Legal Services	64,167	28,677	35,490	55	(51,485)	416,336	326,364	89,972	22	368,780
61130 - Services - Professional	853,349	838,548	14,801	2	513,255	6,020,690	5,315,117	705,574	12	4,359,076
61150 - Outside Svs - Other	345,961	633,145	(287,184)	(83)	333,340	3,227,189	3,182,241	44,947	1	2,747,102
61160 - Services - Custodial	3,071,817	3,147,515	(75,698)	(2)	2,641,115	25,254,192	24,371,829	882,363	3	20,339,562
61190 - Receiving & Dist Cntr Services	175,321	158,176	17,144	10	150,609	1,350,518	1,182,052	168,465	12	1,113,483
Total Contract Services	4,522,559	4,819,211	(296,652)	(7)	3,603,068	36,485,657	34,685,786	1,799,871	5	29,289,788
Safety and Security										
61170 - Services - Fire, Police,	636,802	1,125,893	(489,091)	(77)	406,900	5,261,989	5,754,220	(492,232)	(9)	4,608,611
61180 - Services - SDUPD-Harbor	1,714,016	2,025,723	(311,707)	(18)	1,668,735	14,151,317	14,406,125	(254,808)	(2)	14,024,524
61185 - Guard Services	347,356	309,281	38,075	11	352,286	2,763,061	2,614,766	148,295	5	2,543,643
61188 - Other Safety & Security Serv	142,917	88,586	54,331	38	240,402	1,201,041	1,061,182	139,859	12	1,228,818
Total Safety and Security	2,841,091	3,549,485	(708,393)	(25)	2,668,323	23,377,408	23,836,293	(458,886)	(2)	22,405,596
Space Rental										
62100 - Rent	881,270	882,224	(954)	0	874,263	7,044,860	7,051,619	(6,759)	0	7,004,733
Total Space Rental	881,270	882,224	(954)	0	874,263	7,044,860	7,051,619	(6,759)	0	7,004,733
Utilities										
63100 - Telephone & Other Commun	54,933	52,943	1,990	4	118,564	439,587	453,733	(14,146)	(3)	349,527
63110 - Utilities - Gas & Electr	1,454,917	1,140,913	314,004	22	1,100,349	13,438,238	12,847,321	590,917	4	10,164,341
63120 - Utilities - Water	99,155	99,155	0	0	75,433	966,845	847,737	119,108	12	705,385
Total Utilities	1,609,005	1,293,011	315,994	20	1,294,346	14,844,670	14,148,792	695,878	5	11,219,253
Maintenance										
64100 - Facilities Supplies	74,800	59,339	15,461	21	65,898	587,837	594,243	(6,406)	(1)	452,522
64110 - Maintenance - Annual R	814,072	636,543	177,529	22	762,226	6,471,115	6,703,298	(232,183)	(4)	6,833,334
64125 - Major Maintenance - Mat	65,417	22,505	42,912	66	0	459,694	385,619	74,075	16	267,040
64140 - Refuse & Hazardous Waste	48,908	21,370	27,538	56	33,395	354,370	242,106	112,264	32	190,788
Total Maintenance	1,003,197	739,757	263,440	26	861,519	7,873,016	7,925,267	(52,251)	(1)	7,743,683
Equipment and Systems										
65100 - Equipment & Systems	12,727	18,374	(5,647)	(44)	68,563	183,705	239,102	(55,397)	(30)	218,780
Total Equipment and Systems	12,727	18,374	(5,647)	(44)	68,563	183,705	239,102	(55,397)	(30)	218,780

Data Date: 3/13/2024 9:30:45AM

Print Date: 3/13/2024 Print Time: 9:33:55AM Report ID: GL0012

For the eight months ended February 29, 2024 (Unaudited)

			- Month to Date					Year to Date		
	Budget	Actual	Variance Favorable (Unfavorable)	Variance Percent	Prior Year Actual	Budget	Actual	Variance Favorable (Unfavorable)	Variance Percent	Prior Year Actual
Metaviale and Cumplies			,,,,,,,,,,,,,,,,,,,,,,,,,,,,,,,,,,,,,,,					(0		
Materials and Supplies 65110 - Office & Operating Suppl	\$22,647	\$46,740	\$(24,092)	(106)	\$18,292	\$306,980	\$297,716	\$9,264	3	\$340,515
65120 - Safety Equipment & Suppl	7,428	27,418	(19,990)	(269)	15,009	127,476	98,750	28,727	23	73,746
65130 - Tools - Small	3,000	1,542	1,458	49	2,086	17,500	25,276	(7,776)	(44)	5,742
Total Materials and Supplies	33,076	75,700	(42,624)	(129)	35,387	451,956	421,741	30,215	7	420,003
Insurance	,	,	, , ,	, ,	,	,	,	•		,
67170 - Insurance - Property	93,550	109,080	(15,530)	(17)	71,856	748,400	872,639	(124,239)	(17)	598,938
67171 - Insurance - Liability	18,540	19,583	(1,044)	(6)	18,625	148,317	156,667	(8,350)	(6)	127,750
67172 - Insurance - Public Offic	20,000	20,017	(17)	0	17,484	161,400	160,132	1,268	1	153,589
67173 - Insurance Miscellaneous	52,685	42,890	9,795	19	36,018	421,477	343,116	78,360	19	363,913
Total Insurance	184,774	191,569	(6,795)	(4)	143,983	1,479,593	1,532,554	(52,960)	(4)	1,244,189
Employee Development and Suppo										
66120 - Awards - Service	2,667	3,033	(366)	(14)	0	24,333	25,914	(1,581)	(6)	15,323
66130 - Book & Periodicals	2,891	1,752	1,139	39	2,171	34,525	25,774	8,750	25	16,904
66220 - License & Certifications	343	523	(179)	(52)	(71)	3,177	1,443	1,734	55	1,819
66260 - Recruiting	1,250	1,560	(310)	(25)	15,100	10,000	1,635	8,365	84	27,271
66280 - Seminars & Training	23,334	15,016	8,318	36	15,629	173,025	91,363	81,662	47	117,855
66290 - Transportation	14,382	17,026	(2,645)	(18)	12,138	119,255	116,190	3,064	3	87,631
66305 - Travel-Employee Developm	15,592	10,385	5,206	33	12,227	115,953	87,847	28,106	24	67,876
66310 - Tuition	3,333	5,635	(2,302)	(69)	0	26,667	16,565	10,102	38	20,570
66320 - Uniforms	9,382	12,545	(3,163)	(34)	(20,119)	78,978	62,193	16,786	21	59,401
Total Employee Development and Suppo	73,173	67,476	5,697	8	37,075	585,912	428,924	156,988	27	414,651
Business Development										
66100 - Advertising	78,926	115,947	(37,021)	(47)	33,122	502,299	423,423	78,876	16	497,629
66110 - Allowance for Bad Debts	0	0	0	0	0	16,250	(16,282)	32,532	200	4,326
66200 - Memberships & Dues	14,410	15,575	(1,165)	(8)	21,363	295,547	223,937	71,610	24	251,439
66225 - Permits, Licenses & Taxes	13,375	8,817	4,558	34	9,012	82,820	77,818	5,002	6	89,976
66230 - Postage & Shipping	974	229	745	76	458	10,289	5,119	5,170	50	7,555
66240 - Promotional Activities	117,261	85,534	31,727	27	18,193	729,413	583,283	146,129	20	311,364
66250 - Promotional Materials	18,811	(214)		101	3,057	60,507	44,515	15,992	26	9,674
66300 - Travel-Business Developm	3,317	6,439	(3,123)	(94)	3,370	188,162	97,592	90,570	48	93,362
Total Business Development	247,073	232,327	14,746	6	88,576	1,885,286	1,439,405	445,881	24	1,265,324

Data Date: 3/13/2024 9:30:45AM

Print Date: 3/13/2024 Print Time: 9:33:55AM Report ID: GL0012

For the eight months ended February 29, 2024 (Unaudited)

	Month to Date					Year to Date				
	Budget	Actual	Variance Favorable (Unfavorable)	Variance Percent	Prior Year Actual	Budget	Actual	Variance Favorable (Unfavorable)	Variance Percent	Prior Year Actual
Equipment Rentals and Repairs										
66140 - Computer Licenses & Agre	\$194,856	\$60,926	\$133,930	69	\$173,483	\$897,207	\$644,571	\$252,636	28	\$631,430
66150 - Equipment Rental/Leasing	7,616	6,472	1,144	15	1,243	59,278	47,088	12,190	21	40,716
66160 - Tenant Improvements	70,036	83,926	(13,890)	(20)	95,448	576,487	785,452	(208,965)	(36)	405,174
66270 - Repairs - Office Equipme	172,346	107,984	64,361	37	166,626	1,651,510	1,512,161	139,348	8	1,526,319
Total Equipment Rentals and Repairs	444,853	259,309	185,545	42	436,799	3,184,481	2,989,272	195,209	6	2,603,639
Total Non-Personnel Expenses	11,852,799	12,128,442	(275,643)	(2)	10,111,901	97,396,544	94,698,755	2,697,789	3	83,829,641
Total Departmental Expenses before	16,343,785	16,686,314	(342,529)	(2)	14,331,189	135,310,484	131,236,016	4,074,468	3	117,851,235
Depreciation and Amortization										
69110 - Depreciation Expense	9,729,512	9,729,512	0	0	9,974,521	75,416,584	75,416,584	0	0	83,367,317
Total Depreciation and Amortization	9,729,512	9,729,512	0	0	9,974,521	75,416,584	75,416,584	0	0	83,367,317
Non-Operating Revenue/(Expense)										
Passenger Facility Charges										
71110 - Passenger Facility Charg	6,272,562	8,195,916	1,923,354	31	6,676,710	31,220,690	33,113,989	1,893,299	6	30,964,024
Total Passenger Facility Charges	6,272,562	8,195,916	1,923,354	31	6,676,710	31,220,690	33,113,989	1,893,299	6	30,964,024
Customer Facility Charges										
71120 - Customer facility charges (Con	2,478,986	2,632,660	153,674	6	2,740,439	22,885,832	22,950,019	64,186	0	22,254,630
Total Customer Facility Charges	2,478,986	2,632,660	153,674	6	2,740,439	22,885,832	22,950,019	64,186	0	22,254,630
Quieter Home Program										
71212 - Quieter Home - Labor	(40,000)	(20,226)	19,774	49	(21,038)	(320,000)	(166,165)	153,835	48	(234,289)
71213 - Quieter Home - Burden	0	(9,958)	(9,958)	0	(10,569)	0	(75,491)	(75,491)	0	(100,051)
71214 - Quieter Home - Overhead	(17,000)	(14,949)	2,051	12	(32,003)	(136,000)	(117,633)	18,367	14	(158,649)
71215 - Quieter Home - Material	(1,839,333)	(1,406,578)	432,755	24	(1,976,667)	(14,125,717)	(13,950,600)	175,117	1	(13,783,992)
71216 - Quieter Home Program	1,725,663	1,302,758	(422,905)	(25)	1,267,042	13,269,363	12,934,767	(334,596)	(3)	12,174,296
Total Quieter Home Program	(170,670)	(148,953)	21,717	13	(773,235)	(1,312,355)	(1,375,122)	(62,768)	(5)	(2,102,685)

Data Date: 3/13/2024 9:30:45AM

Print Date: 3/13/2024 Print Time: 9:33:55AM Report ID: GL0012

For the eight months ended February 29, 2024 (Unaudited)

	Month to Date					Year to Date				
	Variance					Variance				
	Budget	Actual	Favorable (Unfavorable)	Variance Percent	Prior Year Actual	Budget	Actual	Favorable (Unfavorable)	Variance Percent	Prior Year Actual
Interest Income										
71310 - Interest - Investments	\$3,066,510	\$2,381,665	\$(684,845)	(22)	\$1,535,685	\$22,924,864	\$16,602,864	\$(6,321,999)	(28)	\$8,819,473
71330 - Interest - Variable Debt	0	58	58	0	4,619	0	2,352	2,352	0	22,881
71340 - Interest - Note Receivab	62,832	62,832	0	0	70,681	521,163	521,163	0	0	583,302
71350 - Interest - Other	50,839	16,599	(34,240)	(67)	29,397	406,711	259,382	(147,329)	(36)	234,660
71363 - Interest Income - 2013 Bonds	0	0	0	0	137	0	(150)	(150)	0	605
71364 - Interest Income - 2017 Bond A	0	(26,056)	(26,056)	0	56,227	0	476,930	476,930	0	317,845
71365 - Interest Income - 2014 Bond A	0	(15,815)	(15,815)	0	151,441	0	1,082,146	1,082,146	0	748,140
71366 - Interest Income - 2019A Bond	0	(92,367)	(92,367)	0	237,024	0	1,378,168	1,378,168	0	1,566,161
71367 - Interest Income - 2020A Bond	0	31,330	31,330	0	115,169	0	1,476,838	1,476,838	0	553,230
71368 - Interest Income - 2021 Bond A	769,699	1,484,675	714,976	93	385,438	5,093,539	14,071,731	8,978,193	176	8,672,552
71369 - Interest Income - 2023 Bond A	0	3,830,790	3,830,790	0	0	0	9,503,283	9,503,283	0	0
Total Interest Income	3,949,879	7,673,709	3,723,830	94	2,585,817	28,946,276	45,374,708	16,428,432	57	21,518,849
Interest Expense										
71413 - Interest Expense 2014 Bond A	(1,239,510)	(1,239,510)	0	0	(1,270,604)	(9,916,081)	(9,916,082)	0	0	(10,164,828)
71414 - Interest Expense 2017 Bond A	(1,087,542)	(1,087,542)	0	0	(1,110,813)	(8,700,333)	(8,700,333)	0	0	(8,886,500)
71415 - Interest Exp 2019A Bond	(1,799,529)	(1,799,529)	0	0	(1,824,925)	(14,396,233)	(14,396,233)	0	0	(14,599,400)
71416 - Interest Expense 2020A Bond	(821,813)	(821,813)	0	0	(885,313)	(6,574,500)	(6,574,500)	0	0	(7,082,500)
71417 - Interest Expense - 2021 Bond	(6,762,160)	(6,856,027)	(93,868)	(1)	(6,833,852)	(54,849,903)	(54,747,447)	102,455	0	(54,670,815)
71418 - Interest Expense - 2023 Bond	(3,841,000)	(4,876,368)	(1,035,368)	(27)	0	(7,682,000)	(19,661,244)	(11,979,244)	(156)	0
71420 - Interest Expense-Variable Debt	(250,000)	0	250,000	100	(209,217)	(2,000,000)	(1,034,259)	965,741	48	(1,448,698)
71430 - LOC Fees - C/P	0	0	0	0	0	0	(103,333)	(103,333)	0	0
71450 - Trustee Fee Bonds	(1,000)	(2,800)	(1,800)	(180)	(5,375)	(8,000)	(10,050)	(2,050)	(26)	(6,750)
71451 - Program Fees - Variable Debt	(167)	0	167	100	0	(1,333)	(1,750)	(417)	(31)	(1,750)
71460 - Interest Expense - Other	41,887	54,880	12,994	31	41,886	(1,799,494)	(3,445,551)	(1,646,058)	(91)	333,342
71461 - Interest Expense - Cap Leases	(40,781)	(40,422)	359	1	(43,269)	(326,247)	(330,194)	(3,948)	(1)	(353,023)
Total Interest Expense	(15,801,614)	(16,669,130)	(867,516)	(5)	(12,141,479)	(106,254,124)	(118,920,977)	(12,666,853)	(12)	(96,880,922)
Amortization										
69210 - Amortization - Premium	2,160,324	2,134,663	(25,661)	(1)	2,208,101	17,451,641	17,348,872	(102,769)	(1)	17,860,776
Total Amortization	2,160,324	2,134,663	(25,661)	(1)	2,208,101	17,451,641	17,348,872	(102,769)	(1)	17,860,776

Data Date: 3/13/2024 9:30:45AM

Print Date: 3/13/2024 Print Time: 9:33:55AM Report ID: GL0012

For the eight months ended February 29, 2024 (Unaudited)

	Month to Date					Year to Date				
	Budget	Actual	Variance Favorable (Unfavorable)	Variance Percent	Prior Year Actual	Budget	Actual	Variance Favorable (Unfavorable)	Variance Percent	Prior Year Actual
Other Non-Operating Income (Expense)										
71510 - Legal Settlement Income	\$0	\$0	\$0	0	\$0	\$0	\$276,116	\$276,116	0	\$0
71520 - Fixed Asset Disposal-Gain	0	222,598	222,598	0	0	0	222,598	222,598	0	0
71530 - Gain/Loss On Investments	0	(2,233,102)	(2,233,102)	0	(5,080,629)	0	48,500,315	48,500,315	0	(4,857,663)
71540 - Discounts Earned	0	0	0	0	0	0	16,740	16,740	0	3,129
71610 - Legal Settlement Expense	0	(10,075)	(10,075)	0	0	(15,000)	(10,075)	4,925	33	(233,203)
71620 - Other non-operating revenue (e	0	0	0	0	4,172	0	72,630	72,630	0	198,559
71630 - Other Non-Operating Expe	0	0	0	0	0	0	0	0	0	(1)
Total Other Non-Operating Income (Expense	0	(2,020,579)	(2,020,579)	0	(5,076,457)	(15,000)	49,078,324	49,093,324	327,289	(4,889,178)
Total Non-Operating Revenue/(Expense)	(1,110,533)	1,798,286	2,908,819	262	3,780,105	(7,077,039)	47,569,812	54,646,851	772	11,274,506
Capital Grant Contribution										
72100 - AIP Grants	5,509,558	8,278,558	2,769,000	50	4,194,149	44,104,606	84,200,505	40,095,899	91	26,309,148
Total Capital Grant Contribution	5,509,558	8,278,558	2,769,000	50	4,194,149	44,104,606	84,200,505	40,095,899	91	26,309,148
Total Expenses Net of Non-Operating Revenue/ (Expense)	21,674,273	16,338,982	5,335,290	25	23,891,666	173,699,500	74,882,283	98,817,218	57	186,183,910
Net Income/(Loss)	8,199,388	14,169,677	5,970,290	73	4,345,197	97,064,121	200,431,694	103,367,573	106	57,492,078
Equipment Outlay										
73200 - Equipment Outlay Expendi	(99,500)	(75,591)	23,909	24	0	(469,800)	(636,331)	(166,531)	(35)	(5,931)
73299 - Capitalized Equipment Co	0	75,591	75,591	0	0	0	636,331	636,331	0	5,931
Total Equipment Outlay	(99,500)	0	99,500	100	0	(469,800)	0	469,800	100	0

Data Date: 3/13/2024 9:30:45AM



# Review of the Unaudited Financial Statements For the Eight Months Ended February 29, 2024 and 2023

Presented by: Elizabeth Stewart Director, Accounting

Finance Committee Meeting March 25, 2024





# **Economic Update**



### **Market Commentary**

Recent economic data has shown above trend growth fueled by a rise in consumer spending and a continuing healthy US job market. Inflationary trends are subsiding, but core levels remain above the Fed's target. Given the cumulative effects of restrictive monetary policy and tighter financial conditions, we believe the economy will gradually soften and the Fed will loosen monetary policy in 2024.

As expected at the January meeting, the Federal Open Market Committee voted unanimously to leave the Federal Funds rate unchanged at a target range of 5.25 - 5.50%. Fed Chair Powell signaled that the federal funds rate is likely at or near its peak, but discounted market expectations of a rate cut in March. We believe the FOMC will loosen monetary policy in mid-2024 as inflation and economic growth continue to moderate.



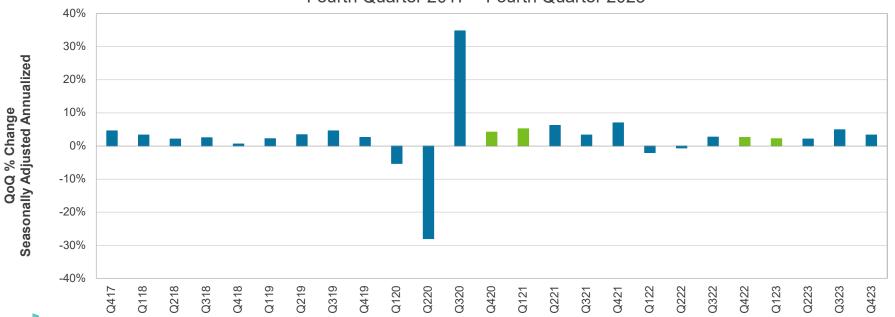


### Fourth Quarter GDP

According to the second estimate, fourth guarter GDP increased at an annualized rate of 3.2%, down marginally from the advance estimate of 3.3%. Both personal consumption expenditures and government spending were revised higher, offset by lower contributions from gross investment and inventories. The consensus estimate calls for 1.8% growth in the first guarter and 2.1% growth for the full year 2024.

### **U.S. Gross Domestic Product (QoQ)**







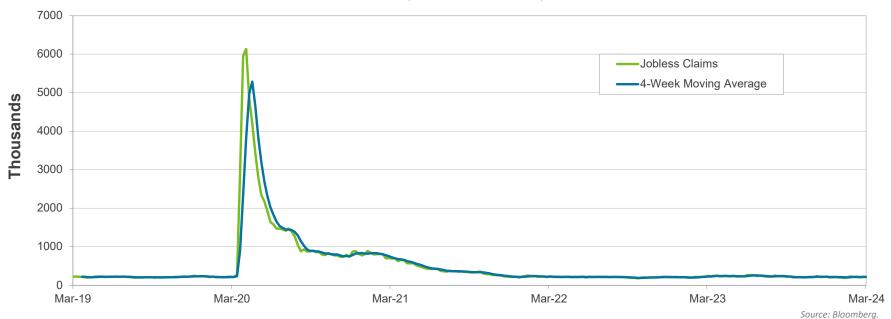


### **Initial Claims For Unemployment**

In the most recent week, the number of initial jobless claims moved slightly higher to 217,000 from 215,000 in the prior week. Initial jobless claims of under 250,000 are indicative of a strong labor market. The level of continuing unemployment claims (where the data is lagged by one week) rose to 1.906 million.

### Initial Jobless Claims and 4-Week Moving Average

March 1, 2019 – March 1, 2024





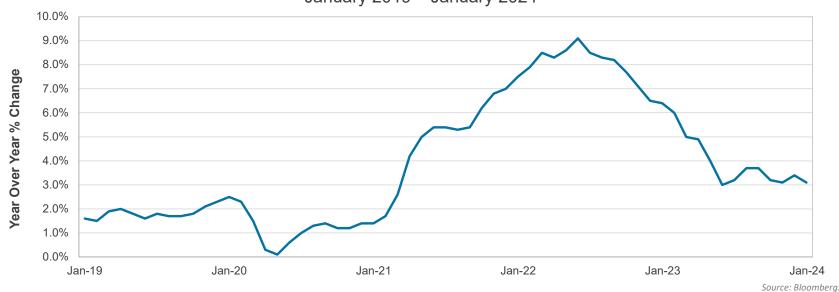


### **Consumer Price Index**

The Consumer Price Index (CPI) came in higher than expected in January, increasing 0.3% month-over-month and 3.1% year-over-year. The Core CPI, which excludes volatile food and energy components, was up 0.4% month-over-month and 3.9% year-over-year in January. Shelter costs remain elevated, contributing to more than two-thirds of the overall increase while motor-vehicle insurance and medical care added upward pressure. The Personal Consumption Expenditures (PCE) Index headline inflation increased 0.3% month-over-month and rose 2.4% year-over-year in January. Core PCE, the Federal Reserve's preferred inflation gauge, increased 0.4% month-over-month and continued its deceleration to 2.8% year-over-year in January from 2.9% year-over-year in December. While the trend is moderating, the path to the Fed's 2% inflation target remains uneven.

### Consumer Price Index (YoY%)

January 2019 - January 2024







## Personal Income and Spending

Personal income surged 1.0% while personal spending rose just 0.2% month-over-month in January. After a strong holiday shopping season, spending on services such as housing, utilities, financial services, and healthcare was mostly offset by a large drop in goods purchases. Real consumer spending was down -0.1% in January versus the prior month. The personal savings rate edged higher to 3.8% in January but remains below average.

### Personal Income and Spending (MoM%)

January 2019 - January 2024





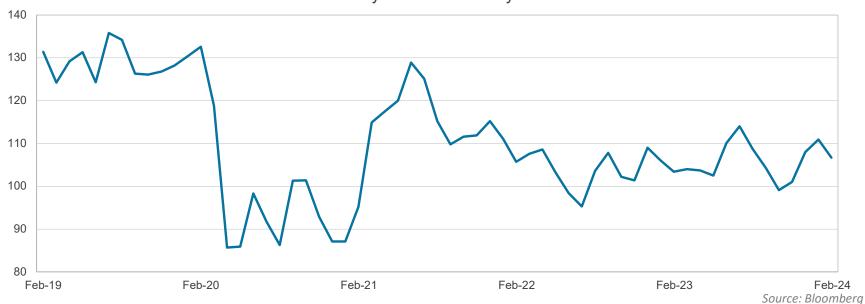


### **Consumer Confidence Index**

The Conference Board's Consumer Confidence Index plunged to 106.7 in February after a sizeable downward revision to 110.9 in January. The lower reading was largely due to a deteriorating view of the labor market and business conditions. While the consumer has been resilient, dwindling excess savings, rising credit card balances, and the resumption of student loan payments pose potential headwinds to future economic growth.

### **Consumer Confidence Index**

February 2019 – February 2024





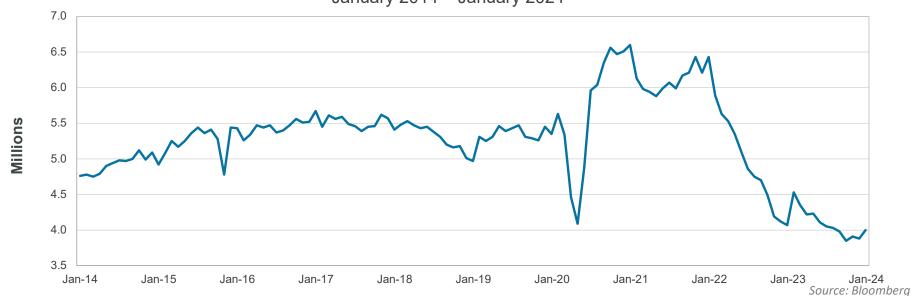


### **Existing Home Sales**

Existing home sales increased by 3.1% month-over-month to a seasonally adjusted annualized rate of 4.0 million units in January, following a (0.8)% drop in December. Home sales benefited from mortgage rates sitting below 7% in January and a slight increase in inventory levels to about 1 million units. The average rate on a 30-year fixed mortgage rose to 6.94% as of the end of February according to Freddie Mac. Sales of existing homes were down slightly on a year-over-year basis.

### U.S. Existing Home Sales (MoM)

January 2014 - January 2024



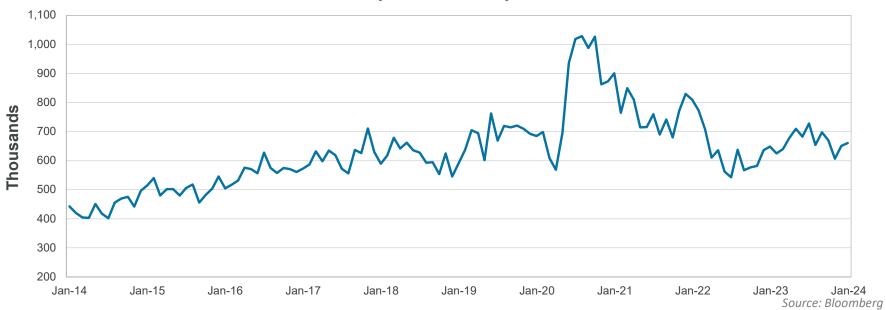




### **New Home Sales**

New home sales were up 1.5% in January to an annualized rate of 661,000 units following a 7.2% increase in December. On a year-over-year basis, new home sales rose 1.8%. New home buyers returned to the market with the dip in mortgage rates in December and January, while home builders continue to offer buyer incentives. The median new home sales price dropped to \$420,700 from a year ago as the supply of new homes increased.

U.S. New Home Sales January 2014 – January 2024

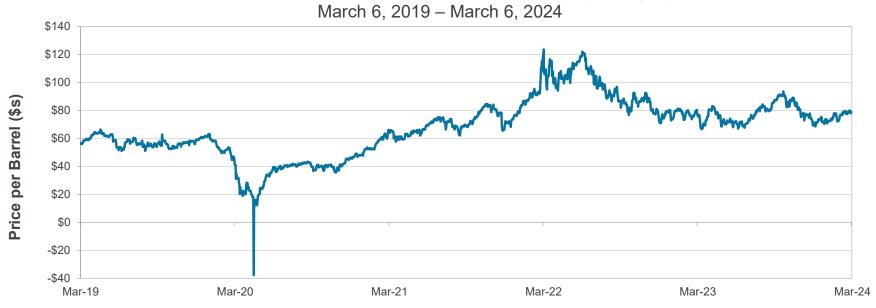




### **Crude Oil Prices**

U.S. West Texas Intermediate (WTI) crude settled at \$79.13 per barrel on March 6, above its one month average of \$77.80 and its one year average of \$77.23. Oil prices have been trending higher recently due to lower inventories in the US, unrest in the Middle East, higher shipping costs resulting from Houthi attacks on oil tankers, a weaker US dollar, and OPEC+ production cuts. On Sunday, OPEC+ agreed to extend their output cuts through June to support prices over concerns for a global economic slowdown.

### West Texas Intermediate Oil Price Per Barrel (WTI Spot)







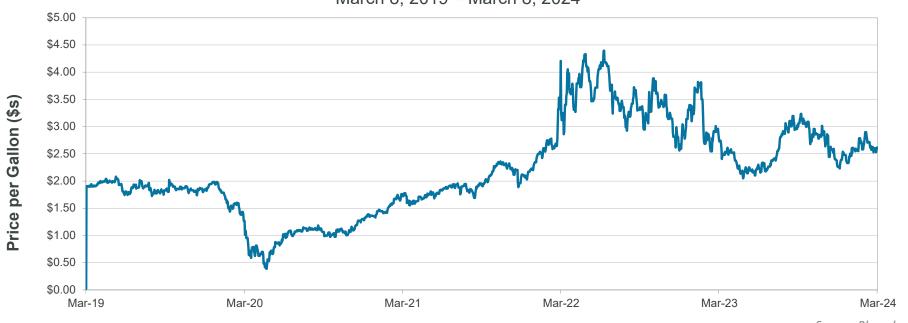


### **Jet Fuel Prices**

Jet fuel closed at \$2.58 per gallon on March 6, falling slightly below its one month average of \$2.66 and its one year average of \$2.59. Demand for jet fuel is expected to return to pre-pandemic levels as demand for air travel continues.

### Jet Fuel 54 Colonial Pasadena MOC Spot Price

March 8, 2019 - March 8, 2024



Source: Bloomberg





### **U.S. Equity Markets**

US equity markets rallied significantly in 2023, fueled by AI technology and consumer spending, which boosted corporate earnings. The S&P 500 rebounded 24.2%, the DJIA climbed 13.7%, and the NASDAQ was up 43.4% in 2023 despite recession fears, elevated interest rates, and geopolitical tensions. The rally has continued into 2024, with the major equity indexes sitting at or near record levels; the S&P is up 7.0%, the DJIA is higher by 2.6%, and the NASDAQ is up 6.8% year-to-date.

### Dow Jones Industrial Average (DJIA) and S&P 500 Indices

March 6, 2019 – March 6, 2024





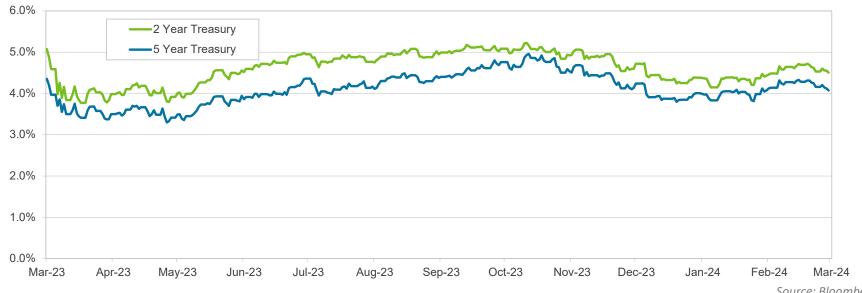


### **Treasury Yield History**

US Treasury yields have moved higher in 2024 as a record amount of new issue investment grade corporate bond supply has been issued and the bond market has faded the probability for a rate cut at the Fed's March meeting as they continue to target 2% inflation. Year-to-date, yields on 2-Year US Treasuries are up about 30 basis points, 5-Year Treasuries are up 27 basis points, and 10-Year Notes have moved higher by 22 basis points. The fed fund futures market has eliminated the probability for any more rate hikes in this cycle and has about three quarter-point rate cuts priced in for 2024 starting at either the June or July Federal Open Market Committee (FOMC) meeting.

### 2- and 5-year U.S. Treasury Yields

March 7, 2023 - March 7, 2024



Source: Bloomberg





### **Treasury Yield History**

The yield curve inversion persists, and the spread between the 2-year Treasury yield and the 10-year Treasury yield is sitting at about -45 basis points as the market is pricing in a higher probability of a soft landing for the US economy. This time last year the inversion was -93 basis points, well below the average spread since 2005 of around +105 basis points. An inversion of the yield curve is a leading indicator that recession risk has increased.

### 2-, 10- and 30-year U.S. Treasury Yields

March 7, 2014 - March 7, 2024





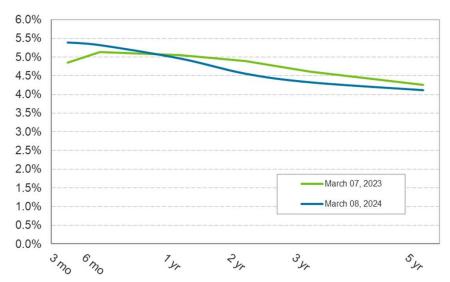




### **U.S. Treasury Yield Curve**

Yields are mostly higher across the curve on a year-over-year basis. The 3-month T-bill yield is up 54 basis points, the 2-Year Treasury yield is down 33 basis points, and the 10-Year Treasury yield is up about 14 basis points since one year ago.

U.S. Treasury Yield Curve March 06, 2023 versus March 06, 2024



	03/06/2023	03/06/2024	Change		
3-Mo.	4.85	5.39	0.54		
6-Mo.	5.14	5.32	0.18		
1-Yr.	5.05	4.96	(0.09)		
2-Yr.	4.89	4.56	(0.33)		
3-Yr.	4.61	4.33	(0.28)		
5-Yr.	4.25	4.12	(0.13)		
10-Yr.	3.96	4.10	0.14		
20-Yr.	4.13	4.35	0.22		
30-Yr.	3.89	4.24	0.35		

Source: Bloomberg



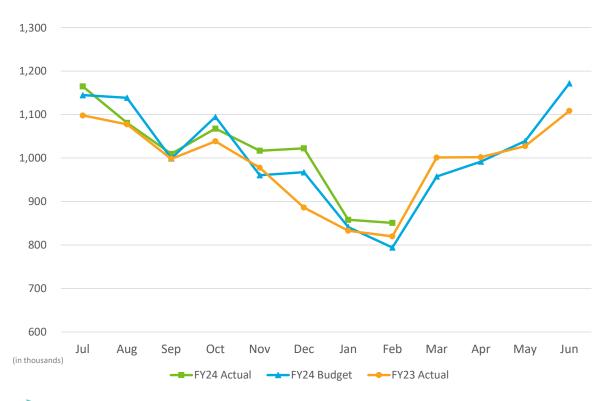


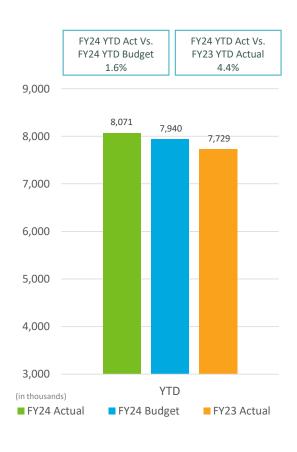


# Financial Review for the Eight Months Ended February 29, 2024



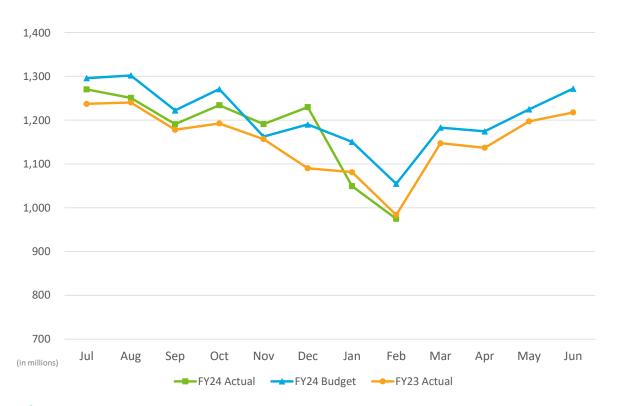
## **Enplanements**

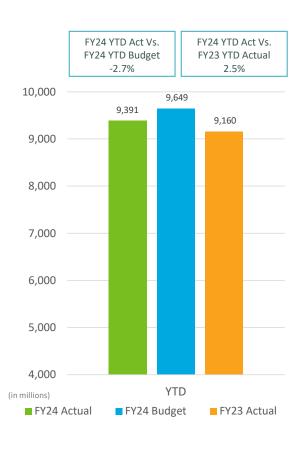






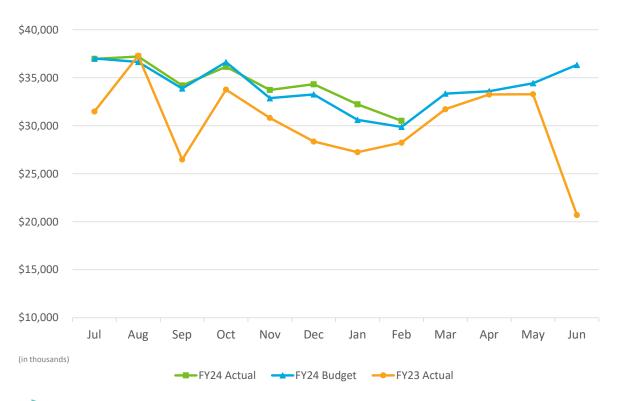
### **Landed Weights**







### **Operating Revenues** (Unaudited)

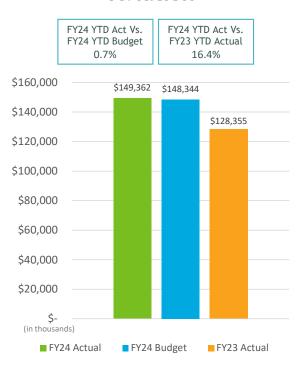






### Operating Revenue (Unaudited)

#### **Aviation**



#### **Terminal Concessions**



#### **Rental Car**





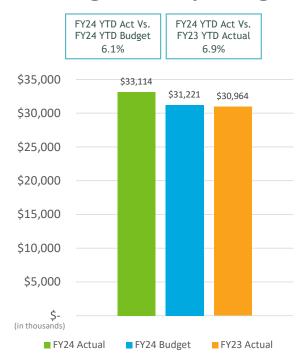
### Operating Revenue (Unaudited)





### Nonoperating Revenue (Unaudited)

### Passenger Facility Charges



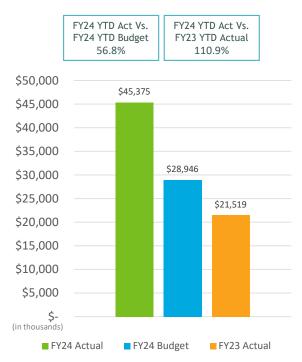
### **Customer Facility Charges**



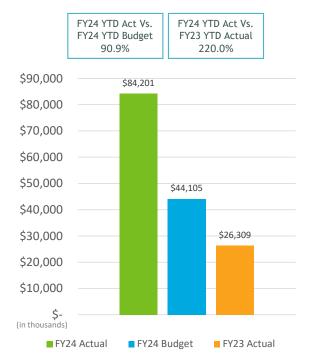


### Nonoperating Revenue (Unaudited)

#### Interest Income

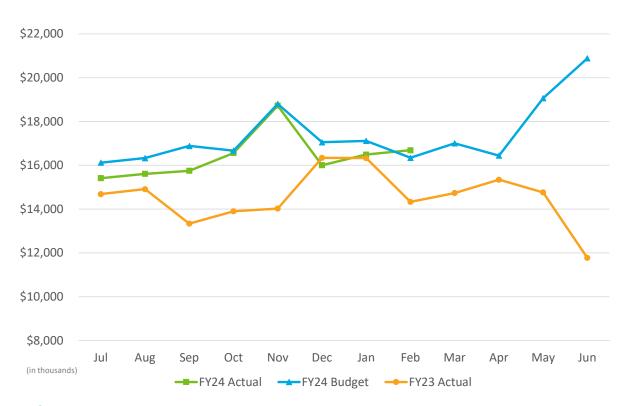


### **Capital Grant Contributions**





### **Operating Expenses** (Unaudited)



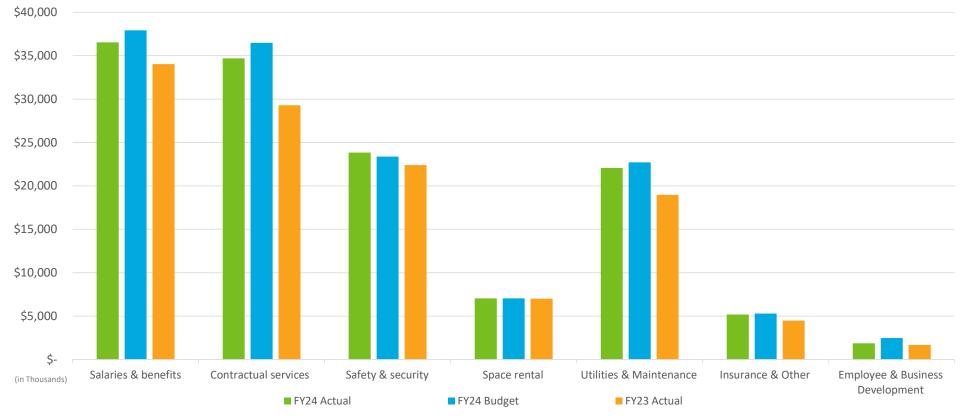


FY24 YTD Act Vs.

FY24 YTD Act Vs.



## Operating Expenses (Unaudited)





### Nonoperating Expense (Unaudited)

#### **Interest Expense**



#### Quieter Program, Net



### Other Nonoperating Revenue/(Expense)







Financial Statements (Unaudited)
For the Eight Months Ended February 29, 2024 and 2023



# Operating Revenues for the Eight Months Ended February 29, 2024 (Unaudited) (in thousands)

	 Budget Actual		Variance Favorable (Unfavorable)		% Change	Prior Year		
Aviation	\$ 148,344	\$	149,362	\$	1,018	1%	\$	128,355
Terminal concessions	21,537		22,001		464	2%		20,520
Rental car	27,394		28,810		1,416	5%		28,367
Parking	33,985		33,130		(855)	(3)%		28,076
Other operating	39,504		42,011		2,507	6%		38,358
Total operating revenues	\$ 270,764	\$	275,314	\$	4,550	2%	\$	243,676



# Operating Expenses for the Eight Months Ended February 29, 2024 (Unaudited) (in thousands)

				Va	riance			
				Favorable		%		Prior
	Budget		 Actual	ctual (Unfavorabl		Change		Year
Salaries and benefits	\$	37,914	\$ 36,537	\$	1,377	4%	\$	34,022
Contractual services		36,486	34,686		1,800	5%		29,290
Safety and security		23,377	23,836		(459)	(2)%		22,406
Space rental		7,045	7,052		(7)	-		7,005
Utilities		14,845	14,149		696	5%		11,219
Maintenance		7,873	7,925		(52)	(1)%		7,744
Equipment and systems		184	239		(55)	(30)%		219
Materials and supplies		452	422		30	7%		420
Insurance		1,480	1,533		(53)	(4)%		1,244
Employee development and support		586	429		157	27%		415
Business development		1,885	1,439		446	24%		1,265
Equipment rental and repairs		3,183	 2,989		194	6%		2,602
Total operating expenses	\$	135,310	\$ 131,236	\$	4,074	3%	\$	117,851



# Nonoperating Revenues & Expenses for the Eight Months Ended February 29, 2024 (Unaudited)

(in thousands)

			Variance Favorable %						Prior	
	Budget			Actual	(Unfavorable)		Change			
Passenger facility charges	\$	31,221	\$	33,114	\$	1,893	6%	\$	30,964	
Customer facility charges		22,886		22,950		64	-		22,255	
Quieter Home Program, net		(1,312)		(1,375)		(63)	(5)%		(2,103)	
Interest income		28,946		45,375		16,429	57%		21,519	
Interest expense (net)		(88,802)		(101,572)		(12,770)	(14)%		(79,020)	
Other nonoperating revenue (expense)		(16)		49,078		49,094	-		(4,890)	
Nonoperating revenue, net	\$	(7,077)	\$	47,570	\$	54,647	772%	\$	(11,275)	



# Summary of Change in Net Position for the Eight Months Ended February 29, 2024 (Unaudited) (in thousands)

				V	ariance			
				Favorable		% Pri		Prior
	Budget		Actual (Unfavorab		favorable)	Change		Year
Total operating revenues	\$	270,764	\$ 275,314	\$	4,550	2%	\$	243,676
Total operating expenses		135,310	131,236		4,074	3%		117,851
Income from operations	\$	135,453	\$ 144,078	\$	8,625	6%	\$	125,825
Depreciation		75,417	75,417		-	-		83,367
Operating income (loss)	\$	60,037	\$ 68,661	\$	8,625	14%	\$	42,457
Nonoperating revenue (expense), net		(7,077)	47,570		54,647	772%		(11,275)
Capital grant contributions		44,105	84,201		40,096	91%		26,309
Change in net position	\$	97,064	\$ 200,432	\$	103,368	106%	\$	57,492
			<u> </u>					<u> </u>



# Statements of Net Position as of February 29, 2024 and 2023 (Unaudited)

(in thousands)

	FY 2024		FY 2023
Assets and Deferred Outflows of Resources		-	
Current assets	\$	299,091	\$ 210,343
Cash designated for capital projects and other		150,369	82,136
Restricted assets		2,232,641	1,832,496
Capital assets, net		3,362,152	2,560,940
Other assets		558,619	749,085
Deferred outflows of resources		17,820	21,183
Total assets and deferred outflows of resources	\$	6,620,692	\$ 5,456,183




# Statements of Net Position (Continued) as of February 29, 2024 and 2023 (Unaudited)

(in thousands)

		FY 2024		FY 2023
Liabilities and Deferred Inflows of Resources				
Current liabilities	\$	159,772	\$	116,777
Liabilities payable from restricted assets		81,717		74,000
Long term liabilities		4,749,831		3,888,470
Deferred inflows of resources		395,761		405,376
Total liabilities and deferred inflows of resources	\$	5,387,081	\$	4,484,623
Total net position	<u>\$</u>	1,233,611	<u>\$</u>	971,560





**Questions?** 





# Investment Report

Period Ending

February 29, 2024

Presented by: Geoff Bryant Manager Airport Finance

March 25, 2024





# Section 1

Account Profile

## **Certification Page**

This report is prepared for the San Diego County Regional Airport Authority (the "Authority") in accordance with California Government Code Section 53646, which states that "the treasurer or chief fiscal officer may render a quarterly report to the chief executive officer, the internal auditor, and the legislative body of the local agency. The quarterly report shall be so submitted within 45 days following the end of the quarter covered by the report."

The investment report was compiled in compliance with California Government Code 53646 and the Authority's approved Investment Policy. All investment transactions made in the Authority's portfolio during this period were made on behalf of the Authority. Sufficient liquidity and anticipated revenue are available to meet expenditure requirements for the next six months.

Scott Brickner, C.P.A.

Vice President, Chief Financial Officer

Never The

San Diego County Regional Airport Authority



## **Objectives**

#### **Investment Objectives**

The San Diego County Regional Airport Authority's investment objectives, in order of priority, are to provide safety to ensure the preservation of capital in the overall portfolio, provide sufficient liquidity for cash needs and a market rate of return consistent with the investment program. In order to achieve these objectives, the portfolio invests in high quality fixed income securities consistent with the investment policy and California Government Code.



### **Portfolio Characteristics**

#### **SDCRAA Consolidated**

	02/29/2024	01/31/2024	Change
	Portfolio	Portfolio	Portfolio
Average Maturity (yrs)	1.65	1.64	0.01
Average Purchase Yield	3.22%	3.21%	0.01%
Average Market Yield	4.55%	4.28%	0.27%
Average Quality*	AA+/Aa1	AA+/Aa1	
Unrealized Gains/Losses	(10,568,987)	(6,332,093)	(4,236,894)
Total Market Value	833,233,651	830,429,205	2,804,446

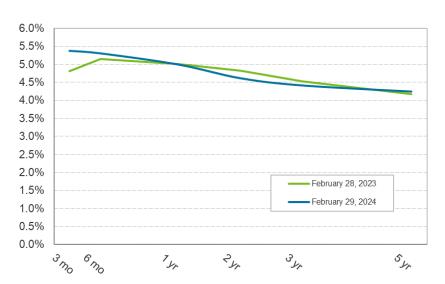
<sup>\*</sup>Portfolio Quality is S&P and Moody's, respectively.



### **U.S.** Treasury Yield Curve

Yields are generally higher across the curve on a year-over-year basis. The 3-month T-bill yield is up 57 basis points, the 2-Year Treasury yield is down 20 basis points, and the 10-Year Treasury yield is up 33 basis points since one year ago.

**U.S. Treasury Yield Curve**February 28, 2023 versus February 29, 2024



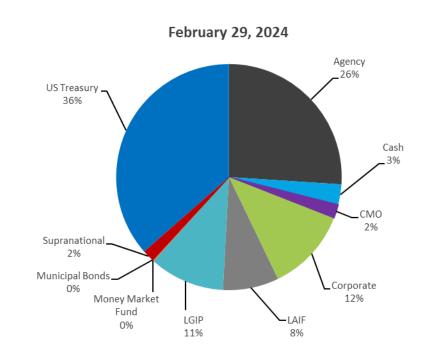
	02/28/2023	02/29/2024	Change
3-Mo.	4.81	5.38	0.57
6-Mo.	5.15	5.31	0.16
1-Yr.	5.01	5.00	(0.01)
2-Yr.	4.82	4.62	(0.20)
3-Yr.	4.53	4.42	(0.11)
5-Yr.	4.18	4.25	0.07
10-Yr.	3.92	4.25	0.33
20-Yr.	4.11	4.52	0.41
30-Yr.	3.92	4.38	0.46





### **Sector Distribution**

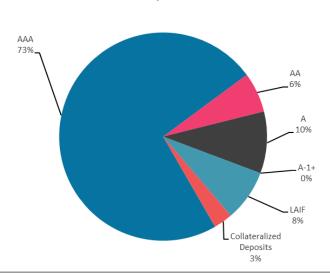
	February 29	, 2024	January 31, 20	)24
	Total Market Value	% of Portfolio	Total Market Value	% of Portfolio
Agency	216,806,841	26.0%	217,999,154	26.3%
Cash	24,542,772	2.9%	19,043,874	2.3%
CMO	16,840,934	2.0%	17,062,685	2.1%
Corporate	99,320,232	11.9%	101,823,363	12.3%
LAIF	66,697,104	8.0%	66,480,914	8.0%
LGIP	90,001,700	10.8%	90,108,467	10.9%
Money Market Fund	1,251,991	0.2%	691,324	0.1%
Municipal Bonds	-	0.0%	5,040,267	0.6%
Supranational	14,553,067	1.7%	12,216,085	1.5%
US Treasury	303,219,010	36.4%	299,963,073	36.1%
TOTAL	833,233,651	100.0%	830,429,205	100.0%





## Quality & Maturity Distribution

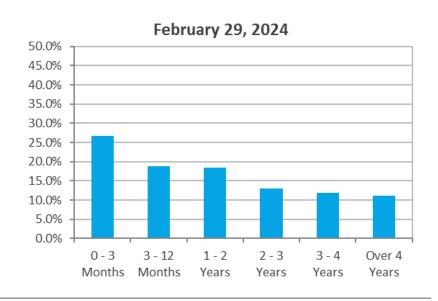
#### February 29, 2024





Security ratings are based on the highest rating provided by Moody's, S&P and Fitch and is presented using the S&P ratings scale.

(1) Includes investments that have split ratings between S&P, Moody's and Fitch.

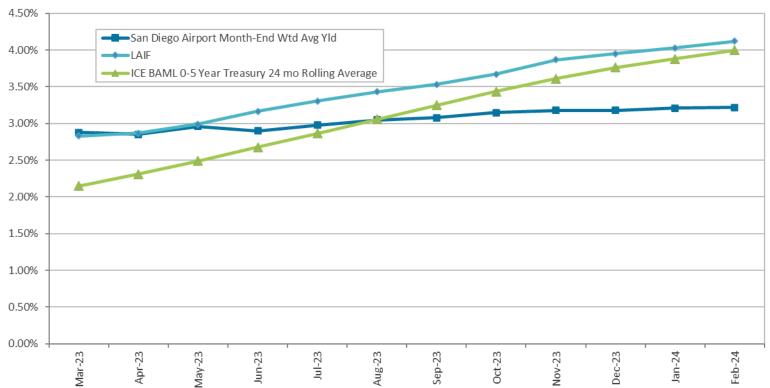


#### Notes:

(1) The 0-3 category includes investments held in LAIF, CalTrust, and the San Diego County Investment Pool.



### Investment Performance







# **Section 2**

**Bond Proceeds** 

## **Bond and Short-Term Debt Proceeds**

#### Summary of Short-Term Debt and 2014, 2017, 2019, 2020, 2021 & 2023 Bond Proceeds (1).

As of February 29, 2024 (in thousands)

	2014 Special Facility Revenue Bond 2017,	2019, 2020, 2021 & 2023 General Airport Revenue Bonds	Total Proceeds	Yield	Rating
Project Fund					
Treasuries	-	1,076,336	1,076,336	3.97%	AA+
LAIF	-	618	618	4.17%	NR
SDCIP	-	144,062	144,062	4.07%	AAAf
Money Market Fund	-	222,113	222,113	4.97%	AAAm
	-	1,443,129	1,443,129	4.13%	
Debt Service Reserve & Coverage Ful	nds				
Treasuries	21,741	190,623	212,364	5.14%	AA+
SDCIP	7,498	124	7,623	4.07%	AAAf
Agencies	-	65,051	65,051	4.85%	AA+
Money Market Fund	-	2,476	2,476	4.97%	AAAm
LAIF	-	2,038	2,038	4.17%	NR
	29,239	260,312	289,552	5.04%	
Capitalized Interest Funds					
Treasuries	-	171,374	171,374	2.80%	AA+
Money Market Fund	-	10,247	10,247	5.05%	AAAm
	-	181,621	181,621	2.93%	
Cost of Issuance					
Money Market Fund	-	75	75	5.21%	AAAm
Other Band Bureaude		75	75	5.21%	
Other Bond Proceeds		24	24	4.030/	A A A
Money Market Fund	<u> </u>	81	81	4.92% 4.92%	AAAm
TOTAL	20.220	1 897 218	1 014 458	4.92%	
TOTAL	29,239	1,885,218	1,914,458	4.16%	





# Section 3

Appendix

# Compliance

#### February 29, 2024

This portfolio is a consolidation of assets managed by Chandler Asset Management and assets managed internally by SDCRAA. Chandler relies on SDCRAA to provide accurate information for reporting assets and producing this compliance statement.

Category	Standard Standard Standard	Comment
U.S. Treasuries	No limitations; Full faith and credit of the U.S. are pledged for the payment of principal and interest	Complies
Federal Agencies	No limitations; Federal agencies or U.S. government-sponsored enterprise obligations, participations, or other instruments, including those issued or fully guaranteed as to principal and interest by federal agencies or U.S. government sponsored enterprises	Complies
Supranational Obligations	"AA" rating category or higher by a NRSRO; 30% max; 10% max per issuer; USD denominated senior unsecured unsubordinated obligations; Issued or unconditionally guaranteed by IBRD, IFC, or IADB	Complies
Municipal Securities (CA, Other States)	"A" rating category or better by a NRSRO; 20% max; 5% max per issuer	Complies
Corporate Medium Term Notes	"A" rating category or better by a NRSRO; 20% max; 5% max per issuer (combined with any other securities from that issuer); Issued by corporations organized and operating within the U.S. or by depository institutions licensed by the U.S. or any state and operating within the U.S.	Complies
Asset-Backed Securities (ABS)	"AA" rating or better by a NRSRO; 10% max (combined ABS/MBS/CMO and Mortgage Pass-Through Securities); 5% max per ABS issuer unless the issuer is U.S. Treasury or Federal Agency/GSE; Asset-Backed Securities from issuers not defined in sections (a) U.S. Treasury and (b) Federal Agency of the Authorized Investments section of the policy	Complies
Mortgage-Backed Securities (MBS), Mortgage Pass- Through Securities, Collateralized Mortgage Obligations	"AA" rating or better by a NRSRO; 10% max (combined ABS/MBS/CMO and Mortgage Pass-Through Securities); 5% max per issuer unless the issuer is U.S. Treasury or Federal Agency/GSE; Mortgage-Backed Securities, Mortgage Pass-Through Securities and Collateralized Mortgage Obligations from issuers not defined in sections (a) U.S. Treasury and (b) Federal Agency of the Authorized Investments section of the	Complies
(CMO)	policy	
Negotiable Certificates of Deposit (NCD)	"A" rating category or better by a NRSRO; 30% max; 5% max per issuer (combined with any other securities from that issuer); Issued by nationally or state-chartered bank, a state or federal savings institution or by a federally licensed or state licensed branch of a foreign bank	Complies
Certificate of Deposit Placement Service (CDARS)	30% max; 3 years max maturity	Complies
Time Deposits/Certificates of Deposit/ Bank Deposit	Bank Deposits, including, demand deposit accounts, savings accounts, market rate accounts, and time certificates of deposits ("TCD") in financial institutions located in California. 20% max; 5% max per TCD issuer in excess of FDIC limit (combined with other securities from that issuer); 3 years max maturity; Financial institutions with net worth of \$10 million and total assets of \$50 million; Deposits in each bank limited to 5% max of the total assets of bank; To be eligible to receive Authority deposits, financial institution must have received a minimum overall satisfactory rating, under the Community Reinvestment Act, for meeting the credit needs of California Communities; Bank Deposits are required to be collateralized as specified by Cal. Gov. Code §53630 et seq.; Collateralization may be waived for any portion that is covered by FDIC	Complies
Banker's Acceptances	Highest rating category by a NRSRO; 40% max; 5% max per bank; 180 days max maturity	Complies
Commercial Paper	"Prime" quality of the highest rating by a NRSRO; 25% max; 5% max per issuer (combined with any other securities from that issuer); 270 days maturity; Issued by an entity that meets all of the following conditions in either (a) or (b):  a. (i) organized and operating within the U.S. as a general corporation; (ii) has total assets > \$500 million; (iii) has "A" rating category or higher by a NRSRO, if issuer has debt other than commercial paper.  b. (i) organized within the U.S. as a special purpose corporation, trust, or limited liability company; (ii) has program-wide credit enhancements including, but not limited to, overcollateralization, letters of credit, or a surety bond; (iii) rated "A-1" or higher by a NRSRO.	Complies
Money Market Funds	20% max; 10% max per fund; 5% max of total fund balance; Registered with SEC under Investment Company Act of 1940; Companies shall either:  (i) Attain highest rating by two NRSROs; or (ii) Retain an investment adviser registered or exempt from SEC registration with > 5 years experience managing money market mutual funds with AUM >\$500 million	Complies
Local Agency Investment Fund (LAIF)	The market value of the Authority's investment in LAIF may not exceed the current deposit limit for regular LAIF accounts; Pursuant to California Government Code	Complies
San Diego County Investment Pool (SDCIP)	The market value of the Authority's investment in SDCIP may not exceed the current deposit limit for regular LAIF accounts; Pursuant to California Government Code	Complies
Local Government Investment Pool (LGIP)/ CalTRUST	The market value of the Authority's investment in each of the CalTRUST funds may not exceed the current deposit limit for regular LAIF accounts; Pursuant to California Government Code	Complies
Local Government Investment Pool (LGIP)/ Joint Powers Authority (JPA)	AAAm issuer rating; The market value of the Authority's investment in any LGIP may not exceed the LAIF statutory limit; Pursuant to California Government Code	Complies
Repurchase Agreements	"A" rating category or better by a NRSRO; 1 year max maturity; 102% Collateralized with U.S. Treasury or Federal Agency	Complies
Average Maturity	3 years	Complies
Maximum maturity	5 years	Complies
U.S. Treasuries	No limitations; Full faith and credit of the U.S. are pledged for the payment of principal and interest	Complies



SDCRAA Consolidated - Account #10566

For the Month Ending February 29, 2024

CUSIP	Security Description	Par Value/Units	Purchase Date Book Yield	Book Value	Mkt Price Mkt YTM	Market Value Accrued Int.	% of Port. Gain/Loss	Moody/S&P Fitch	Maturity Duration
Agency									
3130AB3H7	FHLB Note	6,800,000.00	Various	6,805,744.00	99.94	6,796,076.40	0.82%	Aaa / AA+	0.02
	2.375% Due 03/08/2024		2.36%	6,805,744.00	4.63%	77,609.72	(9,667.60)	NR	0.02
3130A0XE5	FHLB Note	5,000,000.00	06/10/2022	5,035,550.00	99.95	4,997,720.00	0.61%	Aaa / AA+	0.02
	3.250% Due 03/08/2024		2.83%	5,035,550.00	5.00%	78,090.28	(37,830.00)	NR	0.02
3130AT3H8	FHLB Note	5,250,000.00	10/12/2022	5,171,092.50	99.96	5,247,753.00	0.64%	Aaa / AA+	0.02
	3.375% Due 03/08/2024		4.49%	5,171,092.50	5.01%	85,148.44	76,660.50	NR	0.02
3130ATUQ8	FHLB Note	9,000,000.00	11/29/2022	8,988,930.00	99.98	8,998,623.00	1.10%	Aaa / AA+	0.02
	4.750% Due 03/08/2024		4.85%	8,988,930.00	5.24%	205,437.50	9,693.00	NR	0.02
	FFCB Note	5,000,000.00	07/19/2019	5,062,250.00	99.15	4,957,600.00	0.60%	Aaa / AA+	0.26
	2.160% Due 06/03/2024		1.89%	5,062,250.00	5.43%	26,400.00	(104,650.00)	AA+	0.26
3130A1XJ2	FHLB Note	8,000,000.00	06/12/2019	8,331,920.00	99.28	7,942,160.00	0.96%	Aaa / AA+	0.29
	2.875% Due 06/14/2024		2.00%	8,331,920.00	5.36%	49,194.44	(389,760.00)	NR	0.29
3135G0V75	FNMA Note	7,350,000.00	07/19/2019	7,310,236.50	98.79	7,260,873.90	0.87%	Aaa / AA+	0.34
	1.750% Due 07/02/2024		1.87%	7,310,236.50	5.35%	21,080.21	(49,362.60)	AA+	0.34
3133ENJ84	FFCB Note	5,500,000.00	08/29/2022	5,487,130.00	99.06	5,448,481.50	0.65%	Aaa / AA+	0.49
	3.375% Due 08/26/2024		3.50%	5,487,130.00	5.33%	2,578.13	(38,648.50)	AA+	0.48
3133XVDG3	FHLB Note	5,000,000.00	09/27/2022	4,990,450.00	99.51	4,975,445.00	0.61%	Aaa / AA+	0.54
	4.375% Due 09/13/2024		4.48%	4,990,450.00	5.31%	102,083.33	(15,005.00)	NR	0.51
3133ENP79	FFCB Note	5,000,000.00	09/29/2022	4,992,050.00	99.42	4,970,910.00	0.61%	Aaa / AA+	0.58
	4.250% Due 09/26/2024		4.33%	4,992,050.00	5.28%	91,493.06	(21,140.00)	AA+	0.55
3135G0W66	FNMA Note	5,000,000.00	12/03/2019	4,997,100.00	97.80	4,889,785.00	0.59%	Aaa / AA+	0.63
	1.625% Due 10/15/2024		1.64%	4,997,100.00	5.24%	30,694.44	(107,315.00)	AA+	0.61
	1.023% Due 10/13/2024		1.04%	4,337,100.00	J.24/0	30,034.44	(107,313.00)	AAT	



SDCRAA Consolidated - Account #10566 For the Month Ending February 29, 2024

								,		
CUSIP	Security Description	Par Value/Units	Purchase Date Book Yield	Book Value	Mkt Price Mkt YTM	Market Value Accrued Int.	% of Port. Gain/Loss	Moody/S&P Fitch	Maturity Duration	
3133ENZ94	FFCB Note	10,000,000.00	11/17/2022	9,971,600.00	99.51	9,950,530.00	1.21%	Aaa / AA+	0.72	
	4.500% Due 11/18/2024		4.65%	9,971,600.00	5.20%	128,750.00	(21,070.00)	AA+	0.69	
3130ATUR6	FHLB Note	5,000,000.00	01/05/2023	4,999,550.00	99.44	4,972,135.00	0.60%	Aaa / AA+	0.79	
	4.625% Due 12/13/2024		4.62%	4,999,550.00	5.35%	50,104.17	(27,415.00)	NR	0.76	
3130AQF40	FHLB Note	8,000,000.00	07/29/2022	7,642,480.00	96.78	7,742,208.00	0.93%	Aaa / AA+	0.81	
	1.000% Due 12/20/2024		2.95%	7,642,480.00	5.12%	15,777.78	99,728.00	NR	0.79	
3137EAEP0	FHLMC Note	6,500,000.00	03/04/2020	6,703,710.00	96.68	6,284,395.00	0.75%	Aaa / AA+	0.96	
	1.500% Due 02/12/2025		0.85%	6,703,710.00	5.11%	5,145.83	(419,315.00)	AA+	0.93	
3130AUZC1	FHLB Note	5,000,000.00	04/27/2023	5,025,550.00	99.59	4,979,675.00	0.61%	Aaa / AA+	1.04	
	4.625% Due 03/14/2025		4.33%	5,025,550.00	5.03%	107,274.31	(45,875.00)	NR	0.98	
3135G03U5	FNMA Note	8,000,000.00	10/27/2022	7,289,600.00	95.24	7,619,432.00	0.92%	Aaa / AA+	1.15	
	0.625% Due 04/22/2025		4.44%	7,289,600.00	4.94%	17,916.67	329,832.00	AA+	1.11	
3133EPLC7	FFCB Note	5,000,000.00	06/08/2023	4,976,130.00	99.14	4,956,970.00	0.60%	Aaa / NR	1.99	
	4.125% Due 02/26/2026		4.31%	4,976,130.00	4.58%	2,864.58	(19,160.00)	AA+	1.89	
3130AUU36	FHLB Note	9,000,000.00	03/30/2023	8,985,690.00	98.91	8,902,341.00	1.09%	Aaa / AA+	2.04	
	4.125% Due 03/13/2026		4.18%	8,985,690.00	4.69%	173,250.00	(83,349.00)	NR	1.89	
3133EPHH1	FFCB Note	2,500,000.00	05/01/2023	2,496,875.00	98.79	2,469,862.50	0.30%	Aaa / AA+	2.16	
	4.000% Due 04/28/2026		4.04%	2,496,875.00	4.59%	34,166.67	(27,012.50)	AA+	2.02	
3133EPSW6	FFCB Note	7,500,000.00	08/15/2023	7,444,275.00	99.96	7,497,232.50	0.90%	Aaa / AA+	2.46	
	4.500% Due 08/14/2026		4.77%	7,444,275.00	4.52%	15,937.50	52,957.50	AA+	2.30	
3130AWTQ3	FHLB Note	8,000,000.00	09/12/2023	7,957,360.00	100.29	8,023,496.00	0.99%	Aaa / AA+	2.53	
	4.625% Due 09/11/2026		4.81%	7,957,360.00	4.50%	212,750.00	66,136.00	NR	2.31	
3130AXU63	Federal Home Loan Banks Note	8,000,000.00	12/05/2023	8,036,960.00	100.42	8,033,824.00	0.98%	Aaa / AA+	2.72	
	4.625% Due 11/17/2026		4.46%	8,036,960.00	4.46%	106,888.89	(3,136.00)	NR	2.50	



SDCRAA Consolidated - Account #10566

For the Month Ending February 29, 2024

CUSIP	Security Description	Par Value/Units	Purchase Date Book Yield	Book Value	Mkt Price Mkt YTM	Market Value Accrued Int.	% of Port. Gain/Loss	Moody/S&P Fitch	Maturity Duration
3130ATUS4	FHLB Note	10,000,000.00	02/13/2023	10,108,541.40	99.25	9,925,030.01	1.20%	Aaa / AA+	3.78
	4.250% Due 12/10/2027		4.00%	10,108,541.40	4.47%	95,625.00	(183,511.39)	NR	3.42
3130ATS57	FHLB Note	3,000,000.00	03/20/2023	3,085,290.00	100.55	3,016,377.00	0.37%	Aaa / AA+	4.03
	4.500% Due 03/10/2028		3.87%	3,085,290.00	4.35%	64,125.00	(68,913.00)	NR	3.58
3130AWMN7	FHLB Note	3,250,000.00	07/26/2023	3,262,870.00	100.13	3,254,147.00	0.39%	Aaa / AA+	4.28
	4.375% Due 06/09/2028		4.28%	3,262,870.00	4.34%	32,387.15	(8,723.00)	NR	3.83
3133EPNH4	FFCB Note	3,750,000.00	06/26/2023	3,722,475.00	97.97	3,673,807.50	0.44%	Aaa / AA+	4.31
	3.875% Due 06/21/2028		4.04%	3,722,475.00	4.40%	28,255.21	(48,667.50)	AA+	3.89
3130AWN63	FHLB Note	4,750,000.00	08/15/2023	4,652,340.00	99.03	4,703,725.50	0.57%	Aaa / AA+	4.34
	4.000% Due 06/30/2028		4.47%	4,652,340.00	4.25%	32,194.44	51,385.50	NR	3.91
3130AWTR1	FHLB Note	12,500,000.00	09/26/2023	12,317,875.00	100.48	12,559,637.50	1.55%	Aaa / AA+	4.53
	4.375% Due 09/08/2028		4.71%	12,317,875.00	4.26%	314,453.13	241,762.50	NR	3.97
3133EPC45	FFCB Note	8,500,000.00	11/14/2023	8,459,540.00	101.47	8,624,933.00	1.05%	Aaa / AA+	4.71
	4.625% Due 11/13/2028		4.73%	8,459,540.00	4.28%	117,937.50	165,393.00	NR	4.14
3130AXQK7	Federal Home Loan Banks Note	12,000,000.00	12/05/2023	12,253,560.00	101.94	12,232,296.00	1.49%	Aaa / AA+	4.78
	4.750% Due 12/08/2028		4.27%	12,253,560.00	4.29%	186,833.33	(21,264.00)	NR	4.18
3133EPW84	FFCB Note	8,500,000.00	01/30/2024	8,435,145.00	98.21	8,347,569.50	1.01%	Aaa / AA+	4.89
	3.875% Due 01/18/2029		4.05%	8,435,145.00	4.28%	39,342.01	(87,575.50)	NR	4.38
				214,999,869.40		214,255,051.81	26.02%	Aaa / AA+	2.08
<b>TOTAL Agency</b>	•	215,650,000.00	3.84%	214,999,869.40	4.79%	2,551,788.72	(744,817.59)	AA+	1.89

Cash									
PP2118\$12	U.S. Bank Checking Account	8,885.58	Various	8,885.58	1.00	8,885.58	0.00%	NR / NR	0.00
			0.00%	8,885.58	0.00%	0.00	0.00	NR	0.00



SDCRAA Consolidated - Account #10566 For the Month Ending February 29, 2024

CUSIP	Security Description	Par Value/Units	Purchase Date Book Yield	Book Value	Mkt Price Mkt YTM	Market Value Accrued Int.	% of Port. Gain/Loss	Moody/S&P Fitch	Maturity Duration
PP2118V\$9	U.S. Bank Checking Account	24,486,425.00	Various	24,486,425.00	1.00	24,486,425.00	2.94%	NR / NR	0.00
			0.00%	24,486,425.00	0.00%	0.00	0.00	NR	0.00
PP2118\$00	U.S. Bank Checking Account	47,461.91	Various	47,461.91	1.00	47,461.91	0.01%	NR / NR	0.00
			0.00%	47,461.91	0.00%	0.00	0.00	NR	0.00
				24,542,772.49		24,542,772.49	2.95%	NR / NR	0.00
TOTAL Cash		24,542,772.49	0.00%	24,542,772.49	0.00%	0.00	0.00	NR	0.00
СМО									
3137FETN0	FHLMC K073 A2	8,500,000.00	05/30/2023	8,179,257.81	95.17	8,089,484.00	0.97%	NR / NR	3.91
	3.350% Due 01/25/2028		4.32%	8,179,257.81	4.77%	4,745.83	(89,773.81)	AAA	3.49
3137FEZU7	FHLMC K076 A2	9,000,000.00	10/31/2023	8,519,414.04	96.86	8,717,454.00	1.05%	NR / NR	4.16
	3.900% Due 04/25/2028		5.25%	8,519,414.04	4.78%	29,250.00	198,039.96	AAA	3.67
				16,698,671.85		16,806,938.00	2.02%	NR / NR	4.04
TOTAL CMO		17,500,000.00	4.79%	16,698,671.85	4.78%	33,995.83	108,266.15	AAA	3.58
Corporate									
023135BW5	Amazon.com Inc Note	5,000,000.00	12/13/2021	4,940,800.00	99.06	4,953,215.00	0.60%	A1/AA	0.20
	0.450% Due 05/12/2024		0.95%	4,940,800.00	5.11%	6,812.50	12,415.00	AA-	0.20
14912L6C0	Caterpillar Finance Serv Corp Note	5,000,000.00	12/28/2021	5,266,100.00	99.35	4,967,565.00	0.60%	A2 / A	0.28
	3.300% Due 06/09/2024		1.08%	5,266,100.00	5.63%	37,583.33	(298,535.00)	A+	0.27
438516BW5	Honeywell Intl Callable Note Cont 7/15/2024	4,000,000.00	12/03/2019	4,059,840.00	98.62	3,944,624.00	0.47%	A2 / A	0.46
	2.300% Due 08/15/2024		1.96%	4,059,840.00	5.37%	4,088.89	(115,216.00)	Α	0.45
59217GEP0	Metlife Note	4,000,000.00	01/25/2022	3,918,000.00	97.32	3,892,812.00	0.47%	Aa3 / AA-	0.58
	0.700% Due 09/27/2024		1.49%	3,918,000.00	5.47%	11,977.78	(25,188.00)	AA-	0.56

CUSIP	Security Description	Par Value/Units	Purchase Date Book Yield	Book Value	Mkt Price Mkt YTM	Market Value Accrued Int.	% of Port. Gain/Loss	Moody/S&P Fitch	Maturity Duration
63743HEY4	National Rural Utilities Note	2,000,000.00	05/16/2022	1,893,360.00	97.14	1,942,784.00	0.23%	A2 / A-	0.64
	1.000% Due 10/18/2024		3.31%	1,893,360.00	5.64%	7,388.89	49,424.00	Α	0.62
24422EVY2	John Deere Capital Corp Note	2,000,000.00	01/11/2022	1,989,790.00	96.70	1,933,944.00	0.23%	A1/A	0.87
	1.250% Due 01/10/2025		1.42%	1,989,790.00	5.21%	3,541.67	(55,846.00)	A+	0.84
89236TKN4	Toyota Motor Credit Corp Note	2,500,000.00	01/10/2023	2,497,000.00	99.64	2,490,875.00	0.30%	A1 / A+	0.87
	4.800% Due 01/10/2025		4.86%	2,497,000.00	5.23%	17,000.00	(6,125.00)	A+	0.83
69371RQ66	Paccar Financial Corp Note	2,500,000.00	04/18/2022	2,421,150.00	96.83	2,420,860.00	0.29%	A1 / A+	0.94
	1.800% Due 02/06/2025		2.98%	2,421,150.00	5.31%	3,125.00	(290.00)	NR	0.91
57636QAN4	MasterCard Inc Callable Note 1x 02/03/2025	3,000,000.00	03/01/2022	3,025,950.00	96.85	2,905,524.00	0.35%	Aa3 / A+	1.01
	2.000% Due 03/03/2025		1.70%	3,025,950.00	5.24%	29,666.67	(120,426.00)	NR	0.97
87612EBL9	Target Corp Callable Note Cont 4/15/25	5,000,000.00	02/01/2022	5,077,959.20	96.87	4,843,740.00	0.59%	A2 / A	1.13
	2.250% Due 04/15/2025		1.75%	5,077,959.20	5.14%	42,500.00	(234,219.20)	Α	1.08
713448CT3	Pepsico Inc. Callable Note Cont 1/30/2025	2,500,000.00	10/31/2022	2,377,925.00	97.38	2,434,437.50	0.29%	A1 / A+	1.17
	2.750% Due 04/30/2025		4.85%	2,377,925.00	5.08%	23,107.64	56,512.50	NR	1.12
91159HHZ6	US Bancorp Callable Note Cont 4/11/2025	3,000,000.00	11/16/2021	3,019,200.00	95.69	2,870,565.00	0.35%	A3 / A	1.20
	1.450% Due 05/12/2025		1.26%	3,019,200.00	5.19%	13,170.83	(148,635.00)	Α	1.16
037833BG4	Apple Inc Note	7,000,000.00	Various	7,091,880.00	97.92	6,854,071.00	0.83%	Aaa / AA+	1.20
	3.200% Due 05/13/2025		2.89%	7,091,880.00	5.00%	67,200.00	(237,809.00)	NR	1.15
78015K7H1	Royal Bank of Canada Note	5,000,000.00	Various	5,016,340.00	94.96	4,748,165.00	0.57%	A1/A	1.28
	1.150% Due 06/10/2025		1.06%	5,016,340.00	5.27%	12,937.50	(268,175.00)	AA-	1.24
26442UAA2	Duke Energy Progress LLC Callable Note Cont 5/15/25	2,000,000.00	04/21/2022	1,990,440.00	97.52	1,950,440.00	0.23%	Aa3 / A	1.46
	3.250% Due 08/15/2025		3.40%	1,990,440.00	5.03%	2,888.89	(40,000.00)	NR	1.40
89114QCK2	Toronto Dominion Bank Note	5,000,000.00	Various	4,933,570.00	93.68	4,683,925.00	0.56%	A1/A	1.53
	0.750% Due 09/11/2025		1.10%	4,933,570.00	5.09%	17,708.34	(249,645.00)	AA-	1.48



CUSIP	Security Description	Par Value/Units	Purchase Date Book Yield	Book Value	Mkt Price Mkt YTM	Market Value Accrued Int.	% of Port. Gain/Loss	Moody/S&P Fitch	Maturity Duration
594918BJ2	Microsoft Callable Note Cont 8/3/2025	5,000,000.00	01/20/2023	4,847,900.00	97.20	4,859,900.00	0.59%	Aaa / AAA	1.68
	3.125% Due 11/03/2025		4.30%	4,847,900.00	4.88%	51,215.28	12,000.00	NR	1.59
023135CN4	Amazon.com Inc Note	2,000,000.00	12/21/2022	2,008,340.00	99.56	1,991,106.00	0.24%	A1/AA	1.76
	4.600% Due 12/01/2025		4.45%	2,008,340.00	4.86%	23,000.00	(17,234.00)	AA-	1.65
14913R3B1	Caterpillar Financial Service Note	2,500,000.00	01/05/2023	2,499,850.00	99.72	2,492,995.00	0.30%	A2 / A	1.85
	4.800% Due 01/06/2026		4.80%	2,499,850.00	4.96%	18,333.33	(6,855.00)	A+	1.74
24422EWP0	John Deere Capital Corp Note	4,000,000.00	01/05/2023	3,999,320.00	99.75	3,989,936.00	0.48%	A1/A	1.86
	4.800% Due 01/09/2026		4.81%	3,999,320.00	4.94%	27,733.33	(9,384.00)	A+	1.75
341081GR2	Florida Power and Light Callable Note Cont 4/15/2026	4,000,000.00	05/22/2023	3,970,320.00	99.11	3,964,468.00	0.48%	A1/A	2.21
	4.450% Due 05/15/2026		4.72%	3,970,320.00	4.88%	52,411.11	(5,852.00)	A+	2.05
808513BY0	Charles Schwab Corp Callable Note Cont 2/3/2027	2,000,000.00	03/30/2022	1,944,440.00	92.69	1,853,864.00	0.23%	A2 / A-	3.01
	2.450% Due 03/03/2027		3.06%	1,944,440.00	5.10%	24,227.78	(90,576.00)	Α	2.81
084664CZ2	Berkshire Hathaway Callable Note Cont 2/15/2027	2,000,000.00	04/21/2022	1,911,920.00	93.70	1,873,900.00	0.23%	Aa2 / AA	3.04
	2.300% Due 03/15/2027		3.28%	1,911,920.00	4.54%	21,211.11	(38,020.00)	A+	2.86
09247XAN1	Blackrock Inc Note	2,000,000.00	05/16/2022	1,972,980.00	95.67	1,913,390.00	0.23%	Aa3 / AA-	3.04
	3.200% Due 03/15/2027		3.51%	1,972,980.00	4.74%	29,511.11	(59,590.00)	NR	2.81
023135CF1	Amazon.com Inc Callable Note Cont 3/13/2027	1,000,000.00	06/10/2022	987,080.00	95.87	958,712.00	0.12%	A1/AA	3.12
	3.300% Due 04/13/2027		3.59%	987,080.00	4.74%	12,650.00	(28,368.00)	AA-	2.88
023135CF1	Amazon.com Inc Callable Note Cont 3/13/2027	1,000,000.00	06/10/2022	987,080.00	97.09	970,945.00	0.12%	A1/AA	3.20
	3.300% Due 04/13/2027		3.59%	987,080.00	4.28%	9,900.00	(16,135.00)	AA-	2.97
665859AW4	Northern Trust Company Callable Note Cont	4,000,000.00	08/29/2022	4,004,040.00	97.16	3,886,344.00	0.47%	A2 / A+	3.19
	4/10/2027 4.000% Due 05/10/2027		3.98%	4,004,040.00	4.97%	49,333.33	(117,696.00)	A+	2.92
931142EX7	Wal-Mart Stores Callable Note Cont 09/09/2027	4,500,000.00	09/08/2022	4,505,805.00	98.03	4,411,143.00	0.54%	Aa2 / AA	3.53
	3.950% Due 09/09/2027		3.92%	4,505,805.00	4.56%	84,925.00	(94,662.00)	AA	3.19



CUSIP	Security Description	Par Value/Units	Purchase Date Book Yield	Book Value	Mkt Price Mkt YTM	Market Value Accrued Int.	% of Port. Gain/Loss	Moody/S&P Fitch	Maturity Duration
89236TKJ3	Toyota Motor Credit Corp Note	3,500,000.00	01/09/2024	3,508,050.00	99.13	3,469,595.50	0.42%	A1/A+	3.56
	4.550% Due 09/20/2027		4.48%	3,508,050.00	4.82%	71,220.14	(38,454.50)	A+	3.18
69371RS64	Paccar Financial Corp Note	5,000,000.00	12/05/2023	5,052,200.00	100.73	5,036,425.00	0.61%	A1/A+	4.45
	4.950% Due 08/10/2028		4.70%	5,052,200.00	4.77%	14,437.50	(15,775.00)	NR	3.94
				100,731,549.20		98,539,325.00	11.92%	A1 / A+	1.71
TOTAL Corpo	prate	101,000,000.00	2.93%	100,731,549.20	5.07%	780,906.95	(2,192,224.20)	A+	1.59
LAIF									
90LAIF\$00	Local Agency Investment Fund State Pool	66,258,056.03	Various	66,258,056.03	1.00	66,258,056.03	8.00%	NR / NR	0.00
			4.17%	66,258,056.03	4.17%	439,047.90	0.00	NR	0.00
				66,258,056.03		66,258,056.03	8.00%	NR / NR	0.00
TOTAL LAIF		66,258,056.03	4.17%	66,258,056.03	4.17%	439,047.90	0.00	NR	0.00
Local Gov Inv	vestment Pool								
90SDCP\$00	County of San Diego Pooled Investment Pool	45,462,965.00	Various	45,462,965.00	1.00	45,462,965.00	5.46%	NR / NR	0.00
			4.07%	45,462,965.00	4.07%	0.00	0.00	AAA	0.00
09CATR\$04	CalTrust Short Term Fund	1,738,818.76	Various	17,300,538.95	10.03	17,440,352.17	2.09%	NR / AA	0.00
			5.21%	17,300,538.95	5.21%	0.00	139,813.22	NR	0.00
09CATR\$05	CalTrust Medium Term Fund	2,779,321.32	Various	27,743,698.97	9.75	27,098,382.90	3.25%	NR / A+	0.00
			4.07%	27,743,698.97	4.07%	0.00	(645,316.07)	NR	0.00
				90,507,202.92		90,001,700.07	10.80%	NR / AA-	0.00
<b>TOTAL Local</b>	Gov Investment Pool	49,981,105.08	4.29%	90,507,202.92	4.29%	0.00	(505,502.85)	AAA	0.00



CUSIP	Security Description	Par Value/Units	Purchase Date Book Yield	Book Value	Mkt Price Mkt YTM	Market Value Accrued Int.	% of Port. Gain/Loss	Moody/S&P Fitch	Maturity Duration
Money Mark	et Fund								
262006307	Dreyfus Gov't Cash Management Money Market Fund	1,251,990.59	Various 4.98%	1,251,990.59 1,251,990.59	1.00 4.98%	1,251,990.59 0.00	0.15% 0.00	Aaa / AAA NR	0.00 0.00
TOTAL Mone	y Market Fund	1,251,990.59	4.98%	1,251,990.59 1,251,990.59	4.98%	1,251,990.59 0.00	0.15% 0.00	Aaa / AAA NR	0.00 0.00
Supranationa	ıl								
4581X0DZ8	Inter-American Dev Bank Note 0.500% Due 09/23/2024	5,500,000.00	Various 0.61%	5,482,110.00 5,482,110.00	97.36 5.29%	5,354,706.50 12,069.45	0.64% (127,403.50)	Aaa / AAA NR	0.57 0.55
459058KT9	Intl. Bank Recon & Development Note 3.500% Due 07/12/2028	7,000,000.00	07/17/2023 4.13%	6,802,320.00 6,802,320.00	96.43 4.41%	6,750,051.00 33,347.22	0.81% (52,269.00)	Aaa / AAA NR	4.37 3.98
4581X0DC9	Inter-American Dev Bank Note 3.125% Due 09/18/2028	2,500,000.00	02/06/2024 4.20%	2,388,225.00 2,388,225.00	94.70 4.42%	2,367,520.00 35,373.26	0.29% (20,705.00)	Aaa / AAA NR	4.56 4.12
TOTAL Supra	national	15,000,000.00	2.83%	14,672,655.00 14,672,655.00	4.74%	14,472,277.50 80,789.93	1.75% (200,377.50)	Aaa / AAA NR	3.00 2.74
US Treasury									
91282CBV2	US Treasury Note 0.375% Due 04/15/2024	8,900,000.00	01/25/2022 1.06%	8,767,195.31 8,767,195.31	99.39 5.29%	8,845,327.30 12,584.02	1.06% 78,131.99	Aaa / AA+ AA+	0.13 0.12
91282CER8	US Treasury Note 2.500% Due 05/31/2024	8,000,000.00	12/21/2022 4.48%	7,781,250.00 7,781,250.00	99.30 5.29%	7,944,064.00 50,273.22	0.96% 162,814.00	Aaa / AA+ AA+	0.25 0.25



SDCRAA Consolidated - Account #10566

CUSIP	Security Description	Par Value/Units	Purchase Date Book Yield	Book Value	Mkt Price Mkt YTM	Market Value Accrued Int.	% of Port. Gain/Loss	Moody/S&P Fitch	Maturity Duration
9128282N9	US Treasury Note	10,000,000.00	11/17/2022	9,598,437.50	98.70	9,869,920.00	1.19%	Aaa / AA+	0.42
	2.125% Due 07/31/2024		4.60%	9,598,437.50	5.28%	17,513.74	271,482.50	AA+	0.41
9128282U3	US Treasury Note	3,000,000.00	04/21/2022	2,936,718.75	98.32	2,949,726.00	0.35%	Aaa / AA+	0.50
	1.875% Due 08/31/2024		2.81%	2,936,718.75	5.32%	152.85	13,007.25	AA+	0.49
912828YM6	US Treasury Note	11,700,000.00	06/01/2022	11,360,882.81	97.59	11,418,006.60	1.38%	Aaa / AA+	0.67
	1.500% Due 10/31/2024		2.75%	11,360,882.81	5.22%	58,821.43	57,123.79	AA+	0.65
912828YV6	US Treasury Note	8,000,000.00	10/14/2021	8,211,562.50	97.30	7,784,376.00	0.94%	Aaa / AA+	0.75
	1.500% Due 11/30/2024		0.64%	8,211,562.50	5.20%	30,163.93	(427,186.50)	AA+	0.73
91282CDN8	US Treasury Note	8,000,000.00	01/11/2022	7,948,750.00	96.81	7,745,000.00	0.93%	Aaa / AA+	0.79
	1.000% Due 12/15/2024		1.22%	7,948,750.00	5.16%	16,830.60	(203,750.00)	AA+	0.77
912828Z52	US Treasury Note	6,000,000.00	09/29/2021	6,150,000.00	96.70	5,801,718.00	0.70%	Aaa / AA+	0.92
	1.375% Due 01/31/2025		0.62%	6,150,000.00	5.09%	6,799.45	(348,282.00)	AA+	0.89
912828ZC7	US Treasury Note	6,000,000.00	02/01/2022	5,951,953.13	96.21	5,772,654.00	0.69%	Aaa / AA+	1.00
	1.125% Due 02/28/2025		1.39%	5,951,953.13	5.06%	183.42	(179,299.13)	AA+	0.97
912828ZF0	US Treasury Note	6,000,000.00	09/09/2021	5,989,687.50	95.30	5,718,282.00	0.69%	Aaa / AA+	1.08
	0.500% Due 03/31/2025		0.55%	5,989,687.50	5.00%	12,540.98	(271,405.50)	AA+	1.05
912828ZT0	US Treasury Note	6,000,000.00	09/09/2021	5,925,234.38	94.39	5,663,670.00	0.68%	Aaa / AA+	1.25
	0.250% Due 05/31/2025		0.59%	5,925,234.38	4.92%	3,770.49	(261,564.38)	AA+	1.22
91282CEY3	US Treasury Note	10,000,000.00	11/17/2022	9,681,250.00	97.55	9,755,080.00	1.18%	Aaa / AA+	1.38
	3.000% Due 07/15/2025		4.28%	9,681,250.00	4.86%	37,912.09	73,830.00	AA+	1.32
91282CAB7	US Treasury Note	5,000,000.00	10/12/2021	4,891,601.56	93.77	4,688,670.00	0.56%	Aaa / AA+	1.42
	0.250% Due 07/31/2025		0.83%	4,891,601.56	4.84%	1,030.22	(202,931.56)	AA+	1.38
91282CFE6	US Treasury Note	5,000,000.00	10/12/2022	4,841,210.94	97.64	4,881,835.00	0.59%	Aaa / AA+	1.46
	3.125% Due 08/15/2025		4.32%	4,841,210.94	4.82%	6,438.87	40,624.06	AA+	1.40



SDCRAA Consolidated - Account #10566

CUSIP	Security Description	Par Value/Units	Purchase Date Book Yield	Book Value	Mkt Price Mkt YTM	Market Value Accrued Int.	% of Port. Gain/Loss	Moody/S&P Fitch	Maturity Duration
91282CAJ0	US Treasury Note	9,000,000.00	10/14/2021	8,795,390.63	93.47	8,412,543.00	1.01%	Aaa / AA+	1.50
	0.250% Due 08/31/2025		0.85%	8,795,390.63	4.81%	61.14	(382,847.63)	AA+	1.46
9128285C0	US Treasury Note	3,000,000.00	05/02/2022	3,003,398.44	97.31	2,919,375.00	0.35%	Aaa / AA+	1.59
	3.000% Due 09/30/2025		2.96%	3,003,398.44	4.78%	37,622.95	(84,023.44)	AA+	1.50
91282CAT8	US Treasury Note	7,000,000.00	07/28/2021	6,891,718.75	92.85	6,499,612.00	0.78%	Aaa / AA+	1.67
	0.250% Due 10/31/2025		0.62%	6,891,718.75	4.76%	5,865.38	(392,106.75)	AA+	1.62
9128285J5	US Treasury Note	6,500,000.00	12/06/2022	6,305,000.00	97.22	6,319,222.00	0.77%	Aaa / AA+	1.67
	3.000% Due 10/31/2025		4.11%	6,305,000.00	4.75%	65,357.14	14,222.00	AA+	1.59
912828M56	US Treasury Note	8,500,000.00	10/05/2022	8,026,523.44	95.96	8,156,676.50	0.99%	Aaa / AA+	1.71
	2.250% Due 11/15/2025		4.18%	8,026,523.44	4.74%	56,219.09	130,153.06	AA+	1.64
91282CGA3	US Treasury Note	5,000,000.00	01/05/2023	4,970,507.81	98.78	4,938,865.00	0.60%	Aaa / AA+	1.79
	4.000% Due 12/15/2025		4.21%	4,970,507.81	4.72%	42,076.50	(31,642.81)	AA+	1.69
91282CBC4	US Treasury Note	7,000,000.00	07/28/2021	6,917,148.44	92.52	6,476,092.00	0.78%	Aaa / AA+	1.84
	0.375% Due 12/31/2025		0.65%	6,917,148.44	4.68%	4,399.04	(441,056.44)	AA+	1.79
91282CBH3	US Treasury Note	7,000,000.00	07/28/2021	6,910,312.50	92.21	6,454,763.00	0.77%	Aaa / AA+	1.92
	0.375% Due 01/31/2026		0.66%	6,910,312.50	4.66%	2,163.46	(455,549.50)	AA+	1.87
912828P46	US Treasury Note	2,223,000.00	02/16/2024	2,101,232.26	94.41	2,098,738.75	0.25%	Aaa / AA+	1.96
	1.625% Due 02/15/2026		4.54%	2,101,232.26	4.64%	1,488.62	(2,493.51)	AA+	1.89
91282CBQ3	US Treasury Note	9,000,000.00	10/14/2021	8,820,703.13	92.20	8,297,577.00	1.00%	Aaa / AA+	2.00
	0.500% Due 02/28/2026		0.97%	8,820,703.13	4.63%	122.28	(523,126.13)	AA+	1.95
91282CBT7	US Treasury Note	7,500,000.00	08/13/2021	7,489,453.13	92.46	6,934,567.50	0.84%	Aaa / AA+	2.08
	0.750% Due 03/31/2026		0.78%	7,489,453.13	4.58%	23,514.34	(554,885.63)	AA+	2.02
91282CCF6	US Treasury Note	7,500,000.00	08/13/2021	7,482,128.91	91.93	6,894,727.50	0.83%	Aaa / AA+	2.25
	0.750% Due 05/31/2026		0.80%	7,482,128.91	4.56%	14,139.34	(587,401.41)	AA+	2.18



SDCRAA Consolidated - Account #10566

CUSIP	Security Description	Par Value/Units	Purchase Date Book Yield	Book Value	Mkt Price Mkt YTM	Market Value Accrued Int.	% of Port. Gain/Loss	Moody/S&P Fitch	Maturity Duration
9128287B0	US Treasury Note	5,000,000.00	10/27/2022	4,604,882.81	94.22	4,711,135.00	0.57%	Aaa / AA+	2.33
	1.875% Due 06/30/2026		4.22%	4,604,882.81	4.51%	15,710.85	106,252.19	AA+	2.24
91282CCP4	US Treasury Note	6,000,000.00	09/09/2021	5,952,890.63	91.17	5,470,314.00	0.66%	Aaa / AA+	2.42
	0.625% Due 07/31/2026		0.79%	5,952,890.63	4.52%	3,090.66	(482,576.63)	AA+	2.35
91282CCW9	US Treasury Note	7,000,000.00	09/28/2021	6,913,046.88	91.22	6,385,316.00	0.77%	Aaa / AA+	2.50
	0.750% Due 08/31/2026		1.01%	6,913,046.88	4.50%	142.66	(527,730.88)	AA+	2.43
91282CCZ2	US Treasury Note	8,000,000.00	11/01/2021	7,874,062.50	91.33	7,306,248.00	0.88%	Aaa / AA+	2.59
	0.875% Due 09/30/2026		1.21%	7,874,062.50	4.46%	29,262.30	(567,814.50)	AA+	2.49
91282CDG3	US Treasury Note	8,000,000.00	11/30/2021	7,991,562.50	91.65	7,332,184.00	0.88%	Aaa / AA+	2.67
	1.125% Due 10/31/2026		1.15%	7,991,562.50	4.48%	30,164.84	(659,378.50)	AA+	2.57
91282CDK4	US Treasury Note	6,750,000.00	03/30/2022	6,390,087.89	91.77	6,194,704.50	0.75%	Aaa / AA+	2.75
	1.250% Due 11/30/2026		2.47%	6,390,087.89	4.46%	21,209.02	(195,383.39)	AA+	2.64
91282CDQ1	US Treasury Note	4,900,000.00	05/16/2022	4,562,933.59	91.62	4,489,433.90	0.54%	Aaa / AA+	2.84
	1.250% Due 12/31/2026		2.85%	4,562,933.59	4.43%	10,264.42	(73,499.69)	AA+	2.73
912828Z78	US Treasury Note	8,000,000.00	01/05/2023	7,240,000.00	92.05	7,364,376.00	0.89%	Aaa / AA+	2.92
	1.500% Due 01/31/2027		4.06%	7,240,000.00	4.43%	9,890.11	124,376.00	AA+	2.80
912828V98	US Treasury Note	5,500,000.00	09/29/2022	5,093,300.78	94.02	5,171,287.00	0.62%	Aaa / AA+	2.96
	2.250% Due 02/15/2027		4.11%	5,093,300.78	4.43%	5,099.59	77,986.22	AA+	2.81
91282CEF4	US Treasury Note	8,000,000.00	01/20/2023	7,647,812.50	94.55	7,564,376.00	0.92%	Aaa / AA+	3.08
	2.500% Due 03/31/2027		3.64%	7,647,812.50	4.41%	83,606.56	(83,436.50)	AA+	2.89
91282CEN7	US Treasury Note	10,000,000.00	09/01/2022	9,702,734.38	95.15	9,515,230.00	1.15%	Aaa / AA+	3.17
	2.750% Due 04/30/2027		3.45%	9,702,734.38	4.41%	92,170.33	(187,504.38)	AA+	2.96
91282CEW7	US Treasury Note	5,000,000.00	10/12/2022	4,807,421.90	96.52	4,825,975.00	0.58%	Aaa / AA+	3.33
	3.250% Due 06/30/2027		4.16%	4,807,421.90	4.38%	27,232.14	18,553.10	AA+	3.10



SDCRAA Consolidated - Account #10566

CUSIP	Security Description	Par Value/Units	Purchase Date Book Yield	Book Value	Mkt Price Mkt YTM	Market Value Accrued Int.	% of Port. Gain/Loss	Moody/S&P Fitch	Maturity Duration
91282CFB2	US Treasury Note	10,000,000.00	11/17/2022	9,476,562.50	94.86	9,485,940.00	1.14%	Aaa / AA+	3.42
	2.750% Due 07/31/2027		3.98%	9,476,562.50	4.38%	22,664.84	9,377.50	AA+	3.21
91282CFH9	US Treasury Note	6,000,000.00	09/27/2022	5,708,203.13	95.96	5,757,420.00	0.69%	Aaa / AA+	3.50
	3.125% Due 08/31/2027		4.23%	5,708,203.13	4.38%	509.51	49,216.87	AA+	3.27
9128283F5	US Treasury Note	8,000,000.00	12/21/2022	7,443,125.00	92.87	7,429,688.00	0.90%	Aaa / AA+	3.71
	2.250% Due 11/15/2027		3.82%	7,443,125.00	4.35%	52,912.09	(13,437.00)	AA+	3.47
91282CGH8	US Treasury Note	10,000,000.00	02/13/2023	9,814,843.75	97.00	9,699,610.00	1.17%	Aaa / AA+	3.92
	3.500% Due 01/31/2028		3.91%	9,814,843.75	4.34%	28,846.15	(115,233.75)	AA+	3.60
9128283W8	US Treasury Note	8,000,000.00	02/27/2023	7,483,750.00	94.28	7,542,504.00	0.91%	Aaa / AA+	3.96
	2.750% Due 02/15/2028		4.20%	7,483,750.00	4.34%	9,065.93	58,754.00	AA+	3.69
91282CDF5	US Treasury Note	8,500,000.00	01/30/2024	7,533,789.06	87.81	7,463,731.00	0.90%	Aaa / AA+	4.67
	1.375% Due 10/31/2028		4.03%	7,533,789.06	4.28%	39,172.39	(70,058.06)	AA+	4.41
9128285M8	US Treasury Note	5,500,000.00	02/13/2024	5,223,496.09	95.07	5,228,866.50	0.63%	Aaa / AA+	4.72
	3.125% Due 11/15/2028		4.31%	5,223,496.09	4.29%	50,523.70	5,370.41	AA+	4.27
				309,213,757.71		302,179,427.05	36.39%	Aaa / AA+	2.12
TOTAL US Trea	asury	318,973,000.00	2.56%	309,213,757.71	4.71%	1,039,582.68	(7,034,330.66)	AA+	2.01
				838,876,525.19		828,307,538.54	100.00%	Aa1/AA+	1.65
TOTAL PORTF	OLIO	810,156,924.19	3.22%	838,876,525.19	4.55%	4,926,112.01	(10,568,986.65)	AA+	1.53
TOTAL MARKE	ET VALUE PLUS ACCRUALS					833,233,650.55			



# **Transactions Ledger**

SDCRAA Consolidated - Account #10566

February 1, 2024 through February 29, 2024

	Settlement Date	CUSIP	Quantity	Security Description	Price Ac	cq/Disp Yield	Amount	Interest Pur/Sold	Total Amount	Gain/Loss
ACQUISITIONS										
Purchase	02/08/2024	4581X0DC9	2,500,000.00	Inter-American Dev Bank Note 3.125% Due: 09/18/2028	95.529	4.20%	2,388,225.00	30,381.94	2,418,606.94	0.00
Purchase	02/15/2024	9128285M8	5,500,000.00	US Treasury Note 3.125% Due: 11/15/2028	94.973	4.31%	5,223,496.09	43,440.93	5,266,937.02	0.00
	Subtotal		8,000,000.00				7,611,721.09	73,822.87	7,685,543.96	0.00
TOTAL ACQU	SITIONS		8,000,000.00				7,611,721.09	73,822.87	7,685,543.96	0.00
DISPOSITION	S									
	S 02/05/2024	91159HHV5	2,000,000.00	US Bancorp Callable Note Cont 1/5/2024 3.375% Due: 02/05/2024	100.000		2,000,000.00	0.00	2,000,000.00	-17,220.00
DISPOSITION		91159HHV5 649791PP9	2,000,000.00	· · · · · · · · · · · · · · · · · · ·	100.000		2,000,000.00	0.00	2,000,000.00	•
<b>DISPOSITION</b> Maturity	02/05/2024			3.375% Due: 02/05/2024 New York St Taxable-GO						-17,220.00 0.00



# Transactions Ledger for Bonds

SDCRAA Consolidated Bond Reserves - Account #10592

February 1, 2024 through February 29, 2024

Transaction Type	Settlement Date	CUSIP	Quantity	Security Description	Price	Acq/Disp Yield	Amount	Interest Pur/Sold	Total Amount	Gain/Loss
ACQUISITIONS	S									
Security Contribution	02/15/2024		17,559,000.00	First American Funds			17,559,000.00	0.00	17,559,000.00	0.00
Security Contribution	02/15/2024		31,482,000.00	First American Funds			31,482,000.00	0.00	31,482,000.00	0.00
	Subtotal		49,041,000.00				49,041,000.00	0.00	49,041,000.00	0.00
TOTAL ACQUIS	SITIONS		49,041,000.00				49,041,000.00	0.00	49,041,000.00	0.00
DISPOSITIONS	5									
Maturity	02/15/2024		17,559,000.00	US Treasury Note 0.125% 02/15/2024	100.000		17,559,000.00	0.00	17,559,000.00	232,011.00
Maturity	02/15/2024		10,532,286.00	US Treasury Note 0.125% 02/15/2024	100.000		31,482,000.00	0.00	31,482,000.00	415,980.00
	Subtotal		49,041,000.00	-			49,041,000.00	0.00	49,041,000.00	647,991.00



# Transactions Ledger for Bonds

SDCRAA Consolidated Bond Reserves - Account #10592

February 1, 2024 through February 29, 2024

Transaction Type	Settlement Date	CUSIP	Quantity	Security Description	P	Price	Acq/Disp Yield	Amount	Interest Pur/Sold	Total Amount	Gain/Loss
Security Withdrawal	02/28/2024		10,532,286.00	First American Funds				10,532,286.00	0.00	10,532,286.00	0.00
Security Withdrawal	02/28/2024		48,641,611.00	First American Funds				48,641,611.00	0.00	48,641,611.00	0.00
	Subtotal		59,173,897.00					59,173,897.00	0.00	59,173,897.00	0.00
TOTAL DISPOSI	TIONS		108,214,897.00					108,214,897.00	0.00	108,214,897.00	647,991.00



# Important Disclosures

2023 Chandler Asset Management, Inc, An Independent Registered Investment Adviser.

Information contained herein is confidential. Prices are provided by IDC, an independent pricing source. In the event IDC does not provide a price or if the price provided is not reflective of fair market value, Chandler will obtain pricing from an alternative approved third party pricing source in accordance with our written valuation policy and procedures. Our valuation procedures are also disclosed in Item 5 of our Form ADV Part 2A.

Performance results are presented gross-of-advisory fees and represent the client's Total Return. The deduction of advisory fees lowers performance results. These results include the reinvestment of dividends and other earnings. Past performance may not be indicative of future results. Therefore, clients should not assume that future performance of any specific investment or investment strategy will be profitable or equal to past performance levels. All investment strategies have the potential for profit or loss. Economic factors, market conditions or changes in investment strategies, contributions or withdrawals may materially alter the performance and results of your portfolio.

Index returns assume reinvestment of all distributions. Historical performance results for investment indexes generally do not reflect the deduction of transaction and/or custodial charges or the deduction of an investment management fee, the incurrence of which would have the effect of decreasing historical performance results. It is not possible to invest directly in an index.

Source ice Data Indices, LLC ("ICE"), used with permission. ICE permits use of the ICE indices and related data on an "as is" basis; ICE, its affiliates and their respective third party suppliers disclaim any and all warranties and representations, express and/or implied, including any warranties of merchantability or fitness for a particular purpose or use, including the indices, index data and any data included in, related to, or derived therefrom. Neither ICE data, its affiliates or their respective third party providers guarantee the quality, adequacy, accuracy, timeliness or completeness of the indices or the index data or any component thereof, and the indices and index data and all components thereof are provided on an "as is" basis and licensee's use it at licensee's own risk. ICE data, its affiliates and their respective third party do not sponsor, endorse, or recommend chandler asset management, or any of its products or services.

This report is provided for informational purposes only and should not be construed as a specific investment or legal advice. The information contained herein was obtained from sources believed to be reliable as of the date of publication, but may become outdated or superseded at any time without notice. Any opinions or views expressed are based on current market conditions and are subject to change. This report may contain forecasts and forward-looking statements which are inherently limited and should not be relied upon as indicator of future results. Past performance is not indicative of future results. This report is not intended to constitute an offer, solicitation, recommendation or advice regarding any securities or investment strategy and should not be regarded by recipients as a substitute for the exercise of their own judgment.

Fixed income investments are subject to interest, credit and market risk. Interest rate risk: the value of fixed income investments will decline as interest rates rise. Credit risk: the possibility that the borrower may not be able to repay interest and principal. Low rated bonds generally have to pay higher interest rates to attract investors willing to take on greater risk. Market risk: the bond market in general could decline due to economic conditions, especially during periods of rising interest rates.

Ratings information have been provided by Moody's, S&P and Fitch through data feeds we believe to be reliable as of the date of this statement, however we cannot guarantee its accuracy.

Security level ratings for U.S. Agency issued mortgage-backed securities ("MBS") reflect the issuer rating because the securities themselves are not rated. The issuing U.S. Agency guarantees the full and timely payment of both principal and interest and carries a AA+/Aaa/AAA by S&P, Moody's and Fitch respectively.



# Benchmark Disclosures

#### ICE BofA 0-5 Yr US Treasury Index

The ICE BofA 0-5 Year US Treasury Index tracks the performance of US Dollar denominated Sovereign debt publicly issued by the US government in its domestic market with maturities less than five years. Qualifying securities must have at least 18 months to maturity at point of issuance, at least one month and less than five years remaining term to final maturity, a fixed coupon schedule and a minimum amount outstanding of \$1 billion.





Item No. 4

## **Executive Committee Staff Report**

**Meeting Date: March 25, 2024** 

### **Subject:**

Pre-Approval of Travel Requests and Approval of Business and Travel Expense Reimbursement Requests for Board Members, the President/CEO, the Chief Auditor and General Counsel

#### **Recommendation:**

Pre-approve Travel Requests and approve Business and Travel Expense Reimbursement Requests.

### **Background/Justification:**

Authority Policy 3.30 (3)(b) and (4) require that travel and business expense reimbursements of Board Members, the President/CEO, the Chief Auditor and the General Counsel be approved or pre-approved by the Executive Committee and presented to the Board for its information at its next regularly scheduled meeting.

On August 22, 2023, the Executive Committee pre-approved set dollar amounts for routine, in-town business expenses to be used during Fiscal Year 2024 for the President/CEO, General Counsel and Chief Auditor as authorized in Policy 3.30(3)(b)(i)(C).

The attached reports are being presented to comply with the requirements of Policy 3.30.

## **Fiscal Impact:**

Funds for Business and Travel expenses are included in the FY 2024 Operating Budget.

Authority St	rategies/	Focus	<b>Areas:</b>
--------------	-----------	-------	---------------

This item supports one or more of the following (select at least one under each area):
Strategies
Focus Areas
Advance the Airport Transform the Optimize Development Plan Customer Journey Ongoing Business
Environmental Review:
A. CEQA: This Board action is not a project that would have a significant effect on the environment as defined by the California Environmental Quality Act ("CEQA"), as amended. 14 Cal. Code Regs. §15378. This Board action is not a "project" subject to CEQA. Cal. Pub. Res. Code §21065.
B. California Coastal Act Review: This Board action is not a "development" as defined by the California Coastal Act. Cal. Pub. Res. Code §30106.
C. NEPA: This Board action is not a project that involves additional approvals or actions by the Federal Aviation Administration ("FAA") and, therefore, no formal review under the National Environmental Policy Act ("NEPA") is required.
Application of Inclusionary Policies:
Not applicable.
Prepared by:
Tony R. Russell Director, Board Services/Authority Clerk

# OUT OF TOWN TRAVEL REQUESTS



# SAN DIEGO COUNTY REGIONAL AIRPORT AUTHORITY <u>OUT-OF-TOWN TRAVEL REQUEST</u>

#### **GENERAL INSTRUCTIONS:**

- A. All out-of-town travel requests must conform to applicable provisions of Policy 3.30.
- B. Once traveler completes form, submit to the traveler's Administrator for approval (for Board Members, President/CEO, General Counsel and Chief Auditor, Administrator is Board Executive Committee).

Traveler Name:	TRAVELER INFORMA	ATION:					
DATE OF REQUEST: 3/13/24 DATE OF DEPARTURE/RETURN: 9/30/24 / 1/10/04/24  DESTINATION / BUSINESS PURPOSE:  Destination: Business Purpose: SD World Trade Center Annual Trade Mission  PROJECTED OUT-OF-TOWN TRAVEL EXPENSES:  A. Transportation Costs:  A. Transportation Costs:  A. Transportation (Taxi, TNC, Train, Bus)  Auto (Gas, Parking/Tolls, Mileage)  B. Lodging  C. Meals and Incidental Expenses (Per Diem)  D. Seminar and Conference Fees  E. Entertainment  TOTAL PROJECTED TRAVEL EXPENSES  CERTIFICATION BY TRAVELER  By my signature below, I certify the following:  1. The above-listed projected out-of-town travel expenses conform to Policy 3.30, are reasonable and directly related to Authority business; and  2. I have attended training regarding my responsibilities pursuant to Policy 3.30 within the past two years.  Travelers Signature: Date: Mar 13, 2024  CERTIFICATION BY ADMINISTRATOR (If Administrator is Executive Committee, Clerk certifies below.) By my signature below, I certify the following:  1. I have reviewed this out-of-town travel equest and made inquiries to determine that the out-of-town travel and identified expenses are directly related to an encessary for the advancement of the Authority's business and reasonable in comparison to the anticipated benefits to the Authority's and 2. I have attended training regarding my responsibilities pursuant to Policy 3.30 within the past two years.  Administrator's Signature: Date: Mar 15, 2024  AUTHORITY CLERK CERTIFICATION ON BEHALF OF EXECUTIVE COMMITTEE	Traveler Name:	Gil Cabrera		Γ	Department:	Board Servi	ces/2
DATE OF REQUEST: 3/13/24 DATE OF DEPARTURE/RETURN: 9/30/24 / 10/04/24  DESTINATION / BUSINESS PURPOSE:  Destination: Business Purpose: Singapore SD World Trade Center Annual Trade Mission  PROJECTED OUT-OF-TOWN TRAVEL EXPENSES:  A. Transportation Costs: A. A Transportation Costs: Other Transportation (Taxi, TNC, Train, Bus) Auto (Gas, Parking/Tolls, Mileage) B. Lodging C. Meals and Incidental Expenses (Per Diem) D. Seminar and Conference Fees E. Entertainment TOTAL PROJECTED TRAVEL EXPENSES  CERTIFICATION BY TRAVELER  By my signature below, I certify the following: 1. The above-listed projected out-of-town travel expenses conform to Policy 3.30, are reasonable and directly related to Authority business; and 2. I have attended training regarding my responsibilities pursuant to Policy 3.30 within the past two years.  Travelers Signature:  Date: Mar 13, 2024  CERTIFICATION BY ADMINISTRATOR (If Administrator is Executive Committee, Clerk certifies below.)  By my signature below, I certify the following: 1. I have reviewed this out-of-town travel request and made inquiries to determine that the out-of-town travel and identified expenses are directly related to and necessary for the advancement of the Authority's business and reasonable in comparison to the anticipated benefits to the Authority's and 2. I have attended training regarding my responsibilities pursuant to Policy 3.30 within the past two years.  Administrator's Signature:  Date: Mar 15, 2024  AUTHORITY CLERK CERTIFICATION ON BEHALF OF EXECUTIVE COMMITTEE	Position:	⊠ Board Member	☐ President/CEO	☐ General	Counsel	☐ Chief Aud	ditor
DESTINATION / BUSINESS PURPOSE:  Destination: Singapore SD World Trade Center Annual Trade Mission  PROJECTED OUT-OF-TOWN TRAVEL EXPENSES:  A. Transportation Costs: • Airfare □ check box for business class or equivelent (international only) • Rental Car • Other Transportation (Taxi, TNC, Train, Bus) • Auto (Gas, Parking/Tolls, Mileage) • Auto (Gas, Parking/Tolls, Mileage) • B. Lodging • C. Meals and Incidental Expenses (Per Diem) • Seminar and Conference Fees • S 3,600.00 • E. Entertainment • TOTAL PROJECTED TRAVEL EXPENSES  CERTIFICATION BY TRAVELER  By my signature below, I certify the following: 1. The above-listed projected out-of-town travel expenses conform to Policy 3.30, are reasonable and directly related to Authority business; and 2. I have attended training regarding my responsibilities pursuant to Policy 3.30 within the past two years.  Travelers Signature:		☐ All Other Authorit	y Employees				
Business Purpose: Singapore  Business Purpose: SD World Trade Center Annual Trade Mission  PROJECTED OUT-OF-TOWN TRAVEL EXPENSES:  A. Transportation Costs:  • Airfare □ check box for business class or equivalent (international only)  • Rental Car  • Other Transportation (Taxi, TNC, Train, Bus)  • Auto (Gas, Parking/Tolls, Mileage)  B. Lodging  C. Meals and Incidental Expenses (Per Diem)  D. Seminar and Conference Fees  E. Entertainment  TOTAL PROJECTED TRAVEL EXPENSES  CERTIFICATION BY TRAVELER  By my signature below, I certify the following:  1. The above-listed projected out-of-town travel expenses conform to Policy 3.30, are reasonable and directly related to Authority business; and  2. I have attended training regarding my responsibilities pursuant to Policy 3.30 within the past two years.  Travelers Signature: □ Date: Mar 13, 2024  CERTIFICATION BY ADMINISTRATOR (If Administrator is Executive Committee, Clerk certifies below.)  By my signature below, I certify the following:  1. I have reviewed this out-of-town travel request and made inquiries to determine that the out-of-town travel and identified expenses are directly related to and necessary for the advancement of the Authority's business and reasonable in comparison to the anticipated benefits to the Authority; and  2. I have attended training regarding my responsibilities pursuant to Policy 3.30 within the past two years.  Administrator's Signature: □ Date: Mar 15, 2024  AUTHORITY CLERK CERTIFICATION ON BEHALF OF EXECUTIVE COMMITTEE	DATE OF REQUEST:	3/13/24	DATE OF DEPART	URE/RETURN:	9/30/24	/ 10/04	/24
PROJECTED OUT-OF-TOWN TRAVEL EXPENSES:  A. Transportation Costs:  • Airfare □ check box for business class or equivalent (international only)  • Rental Car  • Other Transportation (Taxi, TNC, Train, Bus)  • Auto (Gas, Parking/Tolis, Mileage)  B. Lodging  C. Meals and Incidental Expenses (Per Diem)  D. Seminar and Conference Fees  E. Entertainment  TOTAL PROJECTED TRAVEL EXPENSES  CERTIFICATION BY TRAVELER  By my signature below, I certify the following:  1. The above-listed projected out-of-town travel expenses conform to Policy 3.30, are reasonable and directly related to Authority business; and  2. I have attended training regarding my responsibilities pursuant to Policy 3.30 within the past two years.  Travelers Signature: □ Date: Mar 13, 2024  CERTIFICATION BY ADMINISTRATOR (If Administrator is Executive Committee, Clerk certifies below.)  By my signature below, I certify the following:  1. I have reviewed this out-of-town travel request and made inquiries to determine that the out-of-town travel and identified expenses are directly related to and necessary for the advancement of the Authority's business and reasonable in comparison to the anticipated benefits to the Authority; and  2. I have attended training regarding my responsibilities pursuant to Policy 3.30 within the past two years.  Administrator's Signature: □ Date: Mar 15, 2024  AUTHORITY CLERK CERTIFICATION ON BEHALF OF EXECUTIVE COMMITTEE	DESTINATION / BUSI	NESS PURPOSE:					
PROJECTED OUT-OF-TOWN TRAVEL EXPENSES:  A. Transportation Costs:  • Airfare	Destination:		Busine	ss Purpose:			
A. Transportation Costs:  Airfare check box for business class or equivalent (international only)  Rental Car  Other Transportation (Taxi, TNC, Train, Bus) Auto (Gas, Parking/Tolls, Mileage)  B. Lodging C. Meals and Incidental Expenses (Par Diem) D. Seminar and Conference Fees Entertainment TOTAL PROJECTED TRAVEL EXPENSES  CERTIFICATION BY TRAVELER  By my signature below, I certify the following:  1. The above-listed projected out-of-town travel expenses conform to Policy 3.30, are reasonable and directly related to Authority business; and  2. I have attended training regarding my responsibilities pursuant to Policy 3.30 within the past two years.  Travelers Signature:  Date: Mar 13, 2024  CERTIFICATION BY ADMINISTRATOR (If Administrator is Executive Committee, Clerk certifies below.)  By my signature below, I certify the following:  1. I have reviewed this out-of-town travel request and made inquiries to determine that the out-of-town travel and identified expenses are directly related to and necessary for the advancement of the Authority's business and reasonable in comparison to the anticipated benefits to the Authority; and  2. I have attended training regarding my responsibilities pursuant to Policy 3.30 within the past two years.  Administrator's Signature:  Date: Mar 15, 2024  AUTHORITY CLERK CERTIFICATION ON BEHALF OF EXECUTIVE COMMITTEE	Singapore				Annual Trac	de Mission	
Airfare check box for business class or equivalent (international only) Rental Car Other Transportation (Taxi, TNC, Train, Bus) Auto (Gas, Parking/Tolls, Mileage) B. Lodging C. Meals and Incidental Expenses (Per Diem) D. Seminar and Conference Fees E. Entertainment TOTAL PROJECTED TRAVEL EXPENSES  CERTIFICATION BY TRAVELER  By my signature below, I certify the following: 1. The above-listed projected out-of-town travel expenses conform to Policy 3.30, are reasonable and directly related to Authority business; and 2. I have attended training regarding my responsibilities pursuant to Policy 3.30 within the past two years.  Travelers Signature: Date: Mar 13, 2024  CERTIFICATION BY ADMINISTRATOR (If Administrator is Executive Committee, Clerk certifies below.)  By my signature below, I certify the following: 1. I have reviewed this out-of-town travel request and made inquiries to determine that the out-of-town travel and identified expenses are directly related to and necessary for the advancement of the Authority's business and reasonable in comparison to the anticipated benefits to the Authority; and 2. I have attended training regarding my responsibilities pursuant to Policy 3.30 within the past two years.  Administrator's Signature: Date: Mar 15, 2024  AUTHORITY CLERK CERTIFICATION ON BEHALF OF EXECUTIVE COMMITTEE	PROJECTED OUT-OF	TOWN TRAVEL EX	PENSES:				
Airfare check box for business class or equivalent (international only) Rental Car Other Transportation (Taxi, TNC, Train, Bus) Auto (Gas, Parking/Tolls, Mileage) B. Lodging C. Meals and Incidental Expenses (Per Diem) D. Seminar and Conference Fees E. Entertainment TOTAL PROJECTED TRAVEL EXPENSES  CERTIFICATION BY TRAVELER  By my signature below, I certify the following: 1. The above-listed projected out-of-town travel expenses conform to Policy 3.30, are reasonable and directly related to Authority business; and 2. I have attended training regarding my responsibilities pursuant to Policy 3.30 within the past two years.  Travelers Signature: Date: Mar 13, 2024  CERTIFICATION BY ADMINISTRATOR (If Administrator is Executive Committee, Clerk certifies below.)  By my signature below, I certify the following: 1. I have reviewed this out-of-town travel request and made inquiries to determine that the out-of-town travel and identified expenses are directly related to and necessary for the advancement of the Authority's business and reasonable in comparison to the anticipated benefits to the Authority; and 2. I have attended training regarding my responsibilities pursuant to Policy 3.30 within the past two years.  Administrator's Signature: Date: Mar 15, 2024  AUTHORITY CLERK CERTIFICATION ON BEHALF OF EXECUTIVE COMMITTEE	A. Transporta	tion Costs:					
• Other Transportation (Taxi, TNC, Train, Bus) • Auto (Gas, Parking/Tolls, Mileage)  B. Lodging C. Meals and Incidental Expenses (Per Diem) D. Seminar and Conference Fees E. Entertainment TOTAL PROJECTED TRAVEL EXPENSES  S. 13,760.00  CERTIFICATION BY TRAVELER  By my signature below, I certify the following: 1. The above-listed projected out-of-town travel expenses conform to Policy 3.30, are reasonable and directly related to Authority business; and 2. I have attended training regarding my responsibilities pursuant to Policy 3.30 within the past two years.  Travelers Signature: Date: Mar 13, 2024  CERTIFICATION BY ADMINISTRATOR (If Administrator is Executive Committee, Clerk certifies below.)  By my signature below, I certify the following: 1. I have reviewed this out-of-town travel request and made inquiries to determine that the out-of-town travel and identified expenses are directly related to and necessary for the advancement of the Authority's business and reasonable in comparison to the anticipated benefits to the Authority; and 2. I have attended training regarding my responsibilities pursuant to Policy 3.30 within the past two years.  Administrator's Signature:  Date:  Mar 15, 2024  AUTHORITY CLERK CERTIFICATION ON BEHALF OF EXECUTIVE COMMITTEE	•		ess class or equivalent (inter	national only)		7,000.00	
Auto (Gas, Parking/Tolls, Mileage)  B. Lodging C. Meals and Incidental Expenses (Per Diem) D. Seminar and Conference Fees Entertainment TOTAL PROJECTED TRAVEL EXPENSES TOTAL PROJECTED TRAVEL EXPENSES  CERTIFICATION BY TRAVELER  By my signature below, I certify the following: 1. The above-listed projected out-of-town travel expenses conform to Policy 3.30, are reasonable and directly related to Authority business; and 2. I have attended training regarding my responsibilities pursuant to Policy 3.30 within the past two years.  Travelers Signature:  Date: Mar 13, 2024  CERTIFICATION BY ADMINISTRATOR (If Administrator is Executive Committee, Clerk certifies below.)  By my signature below, I certify the following: 1. I have reviewed this out-of-town travel request and made inquiries to determine that the out-of-town travel and identified expenses are directly related to and necessary for the advancement of the Authority's business and reasonable in comparison to the anticipated benefits to the Authority; and 2. I have attended training regarding my responsibilities pursuant to Policy 3.30 within the past two years.  Administrator's Signature:  Date: Mar 15, 2024  AUTHORITY CLERK CERTIFICATION ON BEHALF OF EXECUTIVE COMMITTEE			T1/0 T : D )			000 00	
CERTIFICATION BY TRAVELER  By my signature below, I certify the following:  1. The above-listed projected out-of-town travel expenses conform to Policy 3.30, are reasonable and directly related to Authority business; and  2. I have attended training regarding my responsibilities pursuant to Policy 3.30 within the past two years.  Travelers Signature:  Date: Mar 13, 2024  CERTIFICATION BY ADMINISTRATOR (If Administrator is Executive Committee, Clerk certifies below.)  By my signature below, I certify the following:  1. I have reviewed this out-of-town travel request and made inquiries to determine that the out-of-town travel and identified expenses are directly related to and necessary for the advancement of the Authority's business and reasonable in comparison to the anticipated benefits to the Authority; and  2. I have attended training regarding my responsibilities pursuant to Policy 3.30 within the past two years.  Administrator's Signature:  Date: Mar 15, 2024  AUTHORITY CLERK CERTIFICATION ON BEHALF OF EXECUTIVE COMMITTEE  I,, certify that this document was approved		•			\$	200.00	
CERTIFICATION BY TRAVELER  By my signature below, I certify the following:  1. The above-listed projected out-of-town travel expenses conform to Policy 3.30, are reasonable and directly related to Authority business; and  2. I have attended training regarding my responsibilities pursuant to Policy 3.30 within the past two years.  Travelers Signature:  Date: Mar 13, 2024  CERTIFICATION BY ADMINISTRATOR (If Administrator is Executive Committee, Clerk certifies below.)  By my signature below, I certify the following:  1. I have reviewed this out-of-town travel request and made inquiries to determine that the out-of-town travel and identified expenses are directly related to and necessary for the advancement of the Authority's business and reasonable in comparison to the anticipated benefits to the Authority; and  2. I have attended training regarding my responsibilities pursuant to Policy 3.30 within the past two years.  Administrator's Signature:  Date: Mar 15, 2024  AUTHORITY CLERK CERTIFICATION ON BEHALF OF EXECUTIVE COMMITTEE  I,, certify that this document was approved	•	Gas, Farking/Tolls, W	ileage)		\$ 2	2,000.00	
CERTIFICATION BY TRAVELER  By my signature below, I certify the following:  1. The above-listed projected out-of-town travel expenses conform to Policy 3.30, are reasonable and directly related to Authority business; and  2. I have attended training regarding my responsibilities pursuant to Policy 3.30 within the past two years.  Travelers Signature:  Date: Mar 13, 2024  CERTIFICATION BY ADMINISTRATOR (If Administrator is Executive Committee, Clerk certifies below.)  By my signature below, I certify the following:  1. I have reviewed this out-of-town travel request and made inquiries to determine that the out-of-town travel and identified expenses are directly related to and necessary for the advancement of the Authority's business and reasonable in comparison to the anticipated benefits to the Authority; and  2. I have attended training regarding my responsibilities pursuant to Policy 3.30 within the past two years.  Administrator's Signature:  Date: Mar 15, 2024  AUTHORITY CLERK CERTIFICATION ON BEHALF OF EXECUTIVE COMMITTEE  I,, certify that this document was approved			( <u>Per Diem</u> )		\$	960.00	
CERTIFICATION BY TRAVELER  By my signature below, I certify the following:  1. The above-listed projected out-of-town travel expenses conform to Policy 3.30, are reasonable and directly related to Authority business; and  2. I have attended training regarding my responsibilities pursuant to Policy 3.30 within the past two years.  Travelers Signature:  Date: Mar 13, 2024  CERTIFICATION BY ADMINISTRATOR (If Administrator is Executive Committee, Clerk certifies below.)  By my signature below, I certify the following:  1. I have reviewed this out-of-town travel request and made inquiries to determine that the out-of-town travel and identified expenses are directly related to and necessary for the advancement of the Authority's business and reasonable in comparison to the anticipated benefits to the Authority; and  2. I have attended training regarding my responsibilities pursuant to Policy 3.30 within the past two years.  Administrator's Signature:  Date: Mar 15, 2024  AUTHORITY CLERK CERTIFICATION ON BEHALF OF EXECUTIVE COMMITTEE  I,, certify that this document was approved					\$ ;	3,600.00	
CERTIFICATION BY TRAVELER  By my signature below, I certify the following:  1. The above-listed projected out-of-town travel expenses conform to Policy 3.30, are reasonable and directly related to Authority business; and  2. I have attended training regarding my responsibilities pursuant to Policy 3.30 within the past two years.  Travelers Signature:  Date: Mar 13, 2024  CERTIFICATION BY ADMINISTRATOR (If Administrator is Executive Committee, Clerk certifies below.)  By my signature below, I certify the following:  1. I have reviewed this out-of-town travel request and made inquiries to determine that the out-of-town travel and identified expenses are directly related to and necessary for the advancement of the Authority's business and reasonable in comparison to the anticipated benefits to the Authority; and  2. I have attended training regarding my responsibilities pursuant to Policy 3.30 within the past two years.  Administrator's Signature:  Date: Mar 15, 2024  AUTHORITY CLERK CERTIFICATION ON BEHALF OF EXECUTIVE COMMITTEE  I, , certify that this document was approved			/EL EXPENSES		\$ 1	3.760.00	
CERTIFICATION BY ADMINISTRATOR (If Administrator is Executive Committee, Clerk certifies below.)  By my signature below, I certify the following:  1. I have reviewed this out-of-town travel request and made inquiries to determine that the out-of-town travel and identified expenses are directly related to and necessary for the advancement of the Authority's business and reasonable in comparison to the anticipated benefits to the Authority; and  2. I have attended training regarding my responsibilities pursuant to Policy 3.30 within the past two years.  Administrator's Signature:  Date: Mar 15, 2024  AUTHORITY CLERK CERTIFICATION ON BEHALF OF EXECUTIVE COMMITTEE  I, (Name of Clerk)	By my signature below 1. The above-liste related to Author	w, I certify the followir d projected out-of-tov ority business; and	vn travel expenses cor	•			
By my signature below, I certify the following:  1. I have reviewed this out-of-town travel request and made inquiries to determine that the out-of-town travel and identified expenses are directly related to and necessary for the advancement of the Authority's business and reasonable in comparison to the anticipated benefits to the Authority; and  2. I have attended training regarding my responsibilities pursuant to Policy 3.30 within the past two years.  Administrator's Signature:  Date: Mar 15, 2024  AUTHORITY CLERK CERTIFICATION ON BEHALF OF EXECUTIVE COMMITTEE  I, , certify that this document was approved	Travelers Signature:	Sil Clar		0	oate: Mar	13, 2024	
AUTHORITY CLERK CERTIFICATION ON BEHALF OF EXECUTIVE COMMITTEE  I,, certify that this document was approved (Name of Clerk)	By my signature below  1. I have reviewed and identified e business and re  2. I have attended	w, I certify the following this out-of-town travers are directly reasonable in comparise training regarding my	ng: el request and made ir related to and necessa son to the anticipated l y responsibilities pursu	equiries to determ ry for the advanc benefits to the Au ant to Policy 3.30	ine that the cement of the thority; and within the p	out-of-town tra Authority's past two years	avel
I, , certify that this document was approved	Auministrator's Signa	James Sly (Par 15, 2024 11:25 Pi	OT)		Date	17101 10, 2024	
	AUTHORITY CLE	RK CERTIFICATI	ON ON BEHALF	OF EXECUTIV	E COMMI	TTEE	
	<u>l,</u>			, certify that the	nis documen	t was approve	∍d

(Meeting Date)



#### Foreign Per Diem Rates In U.S. Dollars DSSR 925

Country: SINGAPORE Publication Date: 03/01/2024

Country Name	Post Name	Season Begin	Season End	Maximum Lodging Rate	M & IE Rate	Maximum Per Diem Rate	Footnote	Effective Date
SINGAPORE	Singapore	01/01	12/31	284	137	421	N/A	08/01/2023

Office of Allowances

Home > Under Secretary for Management > Bureau of Administration > Office of Allowances

#### **Per Diem Rates**

Excel Versions of Per Diem Foreign Per Diem Rates

#### **Allowance Rates**

Allowances By Location

Allowances By Type

Biweekly Allowance Updates

**Custom Search** 

Footnotes to Section 920

## Standardized Regulations (DSSR)

Archives (DSSR)

Table of Contents (DSSR)

#### General Information

Advance of Pay

Consumables

Danger Pay

Education

Evacuation
Extraordinary Quarters

Allowance (EQA)

Foreign Transfer Allowance (FTA)

Frequently Asked Questions

Home Service Transfer Allowance (HSTA)

Living Quarters Allowance

Official Residence Expense (ORE)

Per Diem

Post Allowance (COLA)

Post Hardship Differential

R&R

Representation Allowances

Separate Maintenance Allowance (SMA)

Service Needs Differential

Summary of Allowances

Temporary Quarters Subsistence Allowance (TQSA)

### Quarterly Report Indexes

Reports

#### Office of Allowances

Contact Us

Organization Chart

## Appendix B Chapter 301-Federal Travel Regulation

Allocation of M&IE Rates to Be Used in Making Deductions from the M&IE Allowance

M&IE rates for the localities in nonforeign areas (prescribed in Civilian Personnel Per Diem Bulletins published periodically in the Federal Register by the Secretary of Defense) and for localities in foreign areas (established by the Secretary of State in Section 925, a per diem supplement to the Standardized Regulations Government Civilians, Foreign Areas) shall be allocated as shown in this table (Section 301-11.18) when making deductions from nonforeign or foreign area per diem rates.

			1	I
M &IE Rate	Breakfast		Dinner	Incidentals
\$1	0	0	0	1
\$2	0	0	1	1
\$3	0	1	1	1
\$4	1	1	1	1
\$5	1	1	2	1
\$6	1	2	2	1
\$7	1	2	3	1
\$8	1	2	3	2
\$9	1	2	4	2
\$10	2	2	4	2
\$11	2	3	4	2
\$12	2	3	5	2
\$13	2	3	5	3
\$14	2	4	5	3
\$15	2	4	6	3
\$16	2	4	7	3
\$17	3	4	7	3
\$18	3	5	7	3
\$19	3	5	8	3
\$20	3	5	8	4
\$21	3	5	9	4
\$22	3	6	9	4
\$23	3	6	9	5
\$24	4	6	9	5

Te-			1	-T
\$105	16	26	42	21
\$106	16	27	42	21
\$107	16	27	43	21
\$108	16	27	43	22
\$109	16	27	44	22
\$110	17	27	44	22
\$111	17	28	44	22
\$112	17	28	45	22
\$113	17	28	45	23
\$114	17	29	45	23
\$115	17	29	46	23
\$116	17	29	47	23
\$117	18	29	47	23
\$118	18	30	47	23
\$119	18	30	48	23
\$120	18	30	48	24
\$121	18	30	49	24
\$122	18	31	49	24
\$123	18	31	49	25
\$124	19	31	49	25
\$125	19	31	50	25
\$126	19	32	50	25
\$127	19	32	51	25
\$128	19	32	51	26
\$129	19	32	52	26
\$130	20	32	52	26
\$131	20	33	52	26
\$132	20	33	53	26
\$133	20	33	53	27
\$134	20	34	53	27
\$135	20	34	54	27
\$136	20	34	55	27
\$137	21	34	55	27
\$138	21	35	55	27
\$139	21	35	56	27
\$140	21	35	56	28
\$141	21	35	57	28
\$142	21	36	57	28
\$143	21	36	57	29
\$144	22	36	57	29

From: <u>Lucas Coleman</u>

To: Gil Cabrera; Becker Kim; Brown Hampton; Britman Michael

Cc: Valenzuela Arely; Hawthorne Cynthia; Casey Diane; Nikia Clarke; Bree Burris; Caroline Murray; Sophia Antonopoulos

**Subject:** World Trade Center trade mission to Singapore 2024

**Date:** Friday, January 26, 2024 4:53:48 PM

Attachments: <u>image001.png</u>

Hello Airport partners,

We have decided on the destination for World Trade Center's 2024 trade mission. From September  $30^{th}$  – October  $4^{th}$  we will be taking a delegation of 30 business, academic, and civic leaders from San Diego to **Singapore**. The trade mission will once again be led by Mayor Todd Gloria.

High interest from San Diego companies in Asian markets, paired with opportunities to collaborate in biotech, semiconductors, and advanced manufacturing, suggest that Singapore is a market San Diego should be building relationships with now. We hope that this trade mission can help to further the case for a new direct flight to Asia (strengthening the case for Seoul/Incheon). We look forward to continuing to work with you all to align our efforts and grow trade and investment opportunities between San Diego and Singapore.

Sincerely, Lucas



**Lucas Coleman**Director, World Trade Center San Diego

c| 925 200 7208

Get your dose of 'Good News' every Friday!



# SAN DIEGO COUNTY REGIONAL AIRPORT AUTHORITY <u>OUT-OF-TOWN TRAVEL REQUEST</u>

#### **GENERAL INSTRUCTIONS:**

- A. All out-of-town travel requests must conform to applicable provisions of Policy 3.30.
- B. Once traveler completes form, submit to the traveler's Administrator for approval (for Board Members, President/CEO, General Counsel and Chief Auditor, Administrator is Board Executive Committee).

TRAVELER INFORMA	ATION:				
Traveler Name:	Rafael Perez		D	epartment:	Board Services-2
Position:		☐ President/CEO	☐ General	Counsel	☐ Chief Auditor
	☐ All Other Authority	/ Employees			
DATE OF REQUEST:	02/23/24	DATE OF DEPARTUR	E/RETURN:	04/14/24	/ 04/17/24
DESTINATION / BUSI	NESS PURPOSE:				
Destination: <b>Washington, D.C</b>			Purpose:  o Regional Chains to Washi		commerce
PROJECTED OUT-OF	F-TOWN TRAVEL EX	PENSES:			
A. Transporta	tion Costs:  check box for busine Car Transportation (Taxi, Gas, Parking/Tolls, Mi Incidental Expenses and Conference Fees	ss class or equivalent (internation TNC, Train, Bus) ileage) ( <u>Per Diem</u> )	onal only)	\$ \$ \$ \$ \$ \$	482.00 200.00 1,200.00 237.00 2,100.00 4,219.00
related to Autho	w, I certify the followin d projected out-of-tow ority business; and	g: /n travel expenses confori / responsibilities pursuant			-
Travelers Signature:	Rafael P. Yeb 27, 2024 09:05 PST)		D	ate: Feb 27	, 2024
By my signature below  1. I have reviewed and identified expusiness and recognitions.  2. I have attended	w, I certify the followin I this out-of-town trave xpenses are directly r easonable in comparis training regarding my	el request and made inqui elated to and necessary fo son to the anticipated beno responsibilities pursuant	ries to determ or the advance efits to the Aut to Policy 3.30	ine that the c ement of the thority; and within the p	out-of-town travel Authority's
Administrator's Signa	ture: All			Date: <u>F</u>	Feb 27, 2024
AUTHORITY CLE	RK CERTIFICATI	ON ON BEHALF OF	EXECUTIV	E COMMI	TTEE
l,			, certify that th	is document	t was approved
by the Executive Con				eting.	

(Meeting Date)

Q

INTERNATIONAL TAKE ACTION LEAD EVENTS FOUNDATION NEWS

confirm reservations pased on availability at the current rate.

## FLYING TO D.C.

#### Airports:

- Ronald Reagan Washington National Airport DCA 5 miles to hotel | Estimated taxi fare: \$20 (one way)
- Washington Dulles International Airport IAD 31 miles to hotel | Estimated taxi fare: \$85 (one way)
- Baltimore/Washington International Thurgood Marshall Airport BWI 32 miles to hotel | Estimated taxi fare: \$100 (one way)

Most delegates arrive in the afternoon on Sunday, prior to the Welcome Reception at 7:00 PM, and depart after the Breakfast and Closing Session on Wednesday.

#### Recommended Flights:

#### Departing Sunday, 4/14:

SAN > BWI | Southwest #1101 (6:30 AM - 2:35 PM), Nonstop, 5h 5m

#### Returning Wednesday, 4/17:

BWI > SAN | Southwest #884 (1:15 PM - 3:40 PM), Nonstop, 5h 25m

MEMBERSHIP POLICY INTERNATIONAL TAKE ACTION LEAD EVENTS FOUNDATION NEWS

O

## TRIP ITINERARY

We are still in the process of developing the agenda. For your traveling purposes, please plan to arrive in D.C. before the Welcome Reception on Sunday, 04/14 at 6:30 PM. The last meeting will end at around 10:00 AM on Wednesday, 04/17.

Click here to view a previous trip's itinerary.

## HOTEL INFORMATION

The Royal Sonesta Washington, DC Capitol Hill

20 Massachusetts Avenue NW, Washington, DC 20001 202-888-1850

Be among the first to experience the newly opened Royal Sonesta Washington, DC Capitol Hill. We have secured a special room rate of \$329 + tax per night for standard rooms from April 14 to 17.

Reserve online or call 202-888-1850 and mention the San Diego Regional Chamber block (G041224SDCC).

**RESERVE A ROOM** 



Q



MEMBERSHIP POLICY INTERNATIONAL TAKE ACTION LEAD EVENTS FOUNDATION NEWS



## **APPLICATION & FEES**

The participation fees below do not include hotel or airfare. Fees include hosted events and meetings.

#### Applications submitted by 3/1/24\*:

Chamber members: \$2,100

Additional attendee or spouse/companion: \$1,800

Non-members: \$4,200

#### Between 3/2/24 - 4/5/24\*:

Chamber members: \$2,700

Additional attendee or spouse/companion: \$1,800

Non-members: \$4,200

#### Between 4/6/24 - 4/11/24\*:

Chamber members & Additional Attendees: \$3,700

Non-members: \$4,200

APPLY NOW!

<sup>\*</sup>Applications close after April 11, 2024.

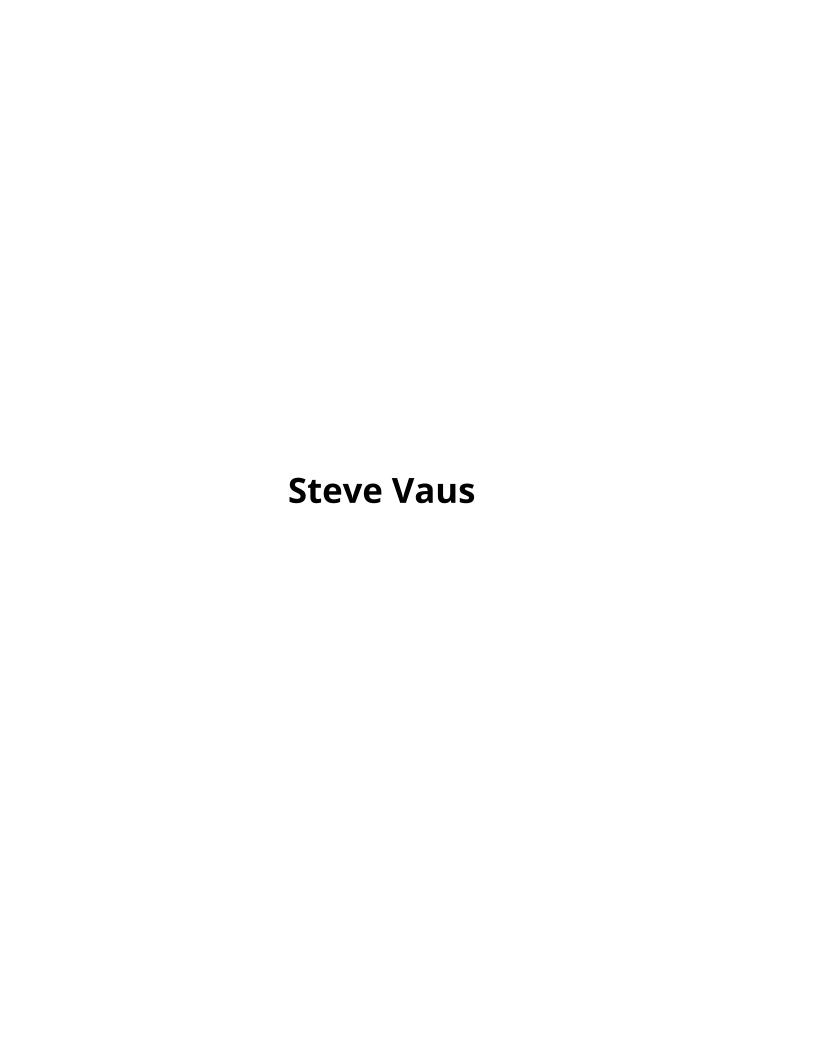


## FY 2024 Per Diem Rates for ZIP Code 20001

## Meals & Incidentals (M&IE) rates and breakdown

Primary Destination	County	M&IE Total	Continental Breakfast/Breakfast	Lunch	Dinner	Incidental Expenses	First & LastDay of Travel
District of Columbia	Washington DC (also the cities of Alexandria, Falls Church and Fairfax, and the counties of Arlington and Fairfax, in Virginia; and the counties of Montgomery and Prince George's in Maryland)	\$79	\$18	\$20	\$36	\$5	\$59.25

about:blank 1/1



## SAN DIEGO COUNTY REGIONAL AIRPORT AUTHORITY <u>OUT-OF-TOWN TRAVEL REQUEST</u>

#### **GENERAL INSTRUCTIONS:**

- A. All out-of-town travel requests must conform to applicable provisions of Policy 3.30.
- B. Once traveler completes form, submit to the traveler's Administrator for approval (for Board Members, President/CEO, General Counsel and Chief Auditor, Administrator is Board Executive Committee).

TRAVELER INFORMA	ATION:				
Traveler Name:	Steve Vaus		C	epartment:	Board Services-2
Position:	⊠ Board Member	☐ President/CEO	☐ General	Counsel	☐ Chief Auditor
	☐ All Other Authority	/ Employees			
DATE OF REQUEST:	02/23/24	DATE OF DEPARTUR	RE/RETURN:	04/14/24	/ 04/17/24
DESTINATION / BUSI	NESS PURPOSE:				
Destination: Washington, D.C		San Dieg	Purpose: o Regional Ch sion to Washi		Commerce
PROJECTED OUT-OF	TOWN TRAVEL EX	PENSES:			
<ul><li>Rental</li><li>Other I</li><li>Auto (i)</li></ul>	☐ check box for busine		ional only)	\$ \$ \$ \$ \$ \$	200.00
B. Lodging	Institute Consesse	(Dev Dieve)		\$	1,200.00
C. Meals and Incidental Expenses (Per Diem)  D. Seminar and Conference Fees  \$					237.00 2,100.00
E. Entertainm				\$	2,100,00
TOTA	L PROJECTED TRAV	/EL EXPENSES		\$	4,213.00
The above-liste related to Author	w, I certify the following projected out-of-towority business; and	ng: vn travel expenses confo v responsibilities pursuar	nt to Policy 3.30		
CERTIFICATION  By my signature below  1. I have reviewed and identified expression business and research.	w, I certify the following this out-of-town travers are directly reasonable in comparisd training regarding my	TOR (If Administrator Ing: el request and made inqueleted to and necessary son to the anticipated being responsibilities pursuar	uiries to determ for the advanc nefits to the Au nt to Policy 3.30	nine that the ement of the thority; and O within the p	out-of-town travel Authority's
-					
AUTHORITY CLE	RK CERTIFICAT	ION ON BEHALF OF	EXECUTIV	E COMM!	ITTEE
l,	(Name of Clerk)		, certify that the	his documen	t was approved
by the Executive Cor			mo	eting.	
DY THE EVERTINE COL	minute at its		1116	cuig.	

(Meeting Date)

MEMBERSHIP POLICY INTERNATIONAL TAKE ACTION LEAD EVENTS FOUNDATION NEWS

P

confirm reservations pased on availability at the current rate.

## FLYING TO D.C.

#### Airports:

- · Ronald Reagan Washington National Airport DCA 5 miles to hotel | Estimated taxi fare: S20 (one way)
- Washington Dulles International Airport IAD 31 miles to hotel | Estimated taxi fare: \$85 (one way)
- Baltimore/Washington International Thurgood Marshall Airport BWI 32 miles to hotel | Estimated taxi fare: \$100 (one way)

Most delegates arrive in the afternoon on Sunday, prior to the Welcome Reception at 7:00 PM, and depart after the Breakfast and Closing Session on Wednesday.

#### Recommended Flights:

#### Departing Sunday, 4/14:

SAN > BWI | Southwest #1101 (6:30 AM - 2:35 PM), Nonstop, 5h 5m

#### Returning Wednesday, 4/17:

BWI > SAN | Southwest #884 (1:15 PM - 3:40 PM), Nonstop, 5h 25m

O



## TRIP ITINERARY

We are still in the process of developing the agenda. For your traveling purposes, please plan to arrive in D.C. before the Welcome Reception on Sunday, 04/14 at 6:30 PM. The last meeting will end at around 10:00 AM on Wednesday, 04/17.

Click here to view a previous trip's itinerary.

## HOTEL INFORMATION

#### The Royal Sonesta Washington, DC Capitol Hill

20 Massachusetts Avenue NW, Washington, DC 20001 202-888-1850

Be among the first to experience the newly opened Royal Sonesta Washington, DC Capitol Hill. We have secured a special room rate of \$329 + tax per night for standard rooms from April 14 to 17.

Reserve online or call 202-888-1850 and mention the San Diego Regional Chamber block (G041224SDCC).

**RESERVE A ROOM** 





MEMBERSHIP POLICY INTERNATIONAL TAKE ACTION LEAD EVENTS FOUNDATION NEWS

P

## **APPLICATION & FEES**

The participation fees below do not include hotel or airfare. Fees include hosted events and meetings.

#### Applications submitted by 3/1/24\*:

Chamber members: \$2,100

Additional attendee or spouse/companion: \$1,800

Non-members: \$4,200

#### Between 3/2/24 - 4/5/24\*:

Chamber members: \$2,700

Additional attendee or spouse/companion: \$1,800

Non-members: \$4,200

#### Between 4/6/24 - 4/11/24\*:

Chamber members & Additional Attendees: \$3,700

Non-members: \$4,200

\*Applications close after April 11, 2024.

**APPLY NOW!** 




## FY 2024 Per Diem Rates for ZIP Code 20001

Meals & Incidentals (M&IE) rates and breakdown

Primary Destination	County	M&IE Total	Continental Breakfast/Breakfast	Lunch	Dinner	Incidental Expenses	First & LastDay of Travel
District of Columbia	Washington DC (also the cities of Alexandria, Falls Church and Fairfax, and the counties of Arlington and Fairfax, in Virginia; and the counties of Montgomery and Prince George's in Maryland)	\$79	\$18	\$20	\$36	\$5	\$59.25

# TRAVEL EXPENSE REINMBURSEMENT



#### SAN DIEGO COUNTY REGIONAL AIRPORT AUTHORITY

## TRAVEL EXPENSE REIMBURSEMENT REPORT - Board Members, President/CEO, General Counsel, Chief Auditor (To be completed within 30 days from travel return date for domestic travel; 45 days for international travel)

Refer to Authority Policy 3.30 - Business and Travel Expense Reimbursement Policy, outlining appropriate reimbursable expenses. Attach all required supporting documentation. All receipts must be detailed (credit card receipts do not provide sufficient detail). Any special items should be explained in the space provided

							Date:		
Name: Kimberly J.	Becker				6 - Executi	ve			
Departure Date: 2/24/2024				Return Date:	2/29/2024		Re	eport Due:	3/30/24
Destination: Tampa, FL						i pra di constituira			
Business Purpose: Gateway Airg	orts Council Di	rectors Meeti	ng						
Expense items not included in Per Diem	Employee Paid Expenses						TOTAL		
		2/24/24	2/25/24	2/26/24	2/27/24	2/28/24	2/29/24	3/1/24	
	and a second second second second second	Saturday	Sunday	Monday	Tuesday	Wednesday	Thursday	Friday	nd pro-desistantino del productiono del pro-
Air Fare, Railroad, Bus		258.80							258.80
Conference Fees									
Rental Car			SECTION SOLES						-
Gas									
Parking & Tolls									
Mileage - Attach mileage form									-
Taxi / TNC / Shuttle Fare						ļ			
Lodging		·	marker Manuficture()			466.17			466.17
Telephone, Internet and Fax					ļ				
Laundry									-
Miscellaneous:						ļ			-
			L	L	<u> </u>	L		L	-
	\$ -	L							\$ 724.97
Expense items included in Per Diem:  Meals & Incidental Expenses (M&IE)	Meals will be re above per dien do not include after 9:00 a.m.	rate (approv the meal for r	ved by CEO eimburseme	or Vice Presi ent below. O	dent below). n first travel o	If a meal is p day, only inclu	rovided by a de lunch and	conference dinner if flig	or meeting,
Meals & Incidental Expenses (M&IE) GSA Per Die	above per dien do not include after 9:00 a.m.	n rate (approving rate (approving rate) rate (approxing rate) rate	ved by CEO reimburseme el day, only i	or Vice Presi ent below. Or nclude break	dent below).  In first travel of fast and lunco	If a meal is p day, only inclu th if flight retur	rovided by a de lunch and ms before 6:0	conference I dinner if flig 00 p.m.	or meeting,
Meals & Incidental Expenses (M&IE) GSA Per Die Enter Daily Per	above per dien do not include after 9:00 a.m.	n rate (approv the meal for r On last trave	ved by CEO reimburseme el day, only i	or Vice Presi ent below. Or nclude break <u>US Dept of</u> 2/26/24	dent below). In first travel of fast and lunco	If a meal is p day, only inclu th if flight retur em for Interna 2/28/24	rovided by a de lunch and rns before 6:0	conference I dinner if flig 00 p.m.	or meeting,
Meals & Incidental Expenses (M&IE) GSA Per Die Enter Daily Per Diem Rate	above per dien do not include after 9:00 a.m.	n rate (approving rate (approving rate) rate (approxing rate) rate	ved by CEO reimburseme el day, only i	or Vice Presi ent below. Or nclude break	dent below).  In first travel of fast and lunco	If a meal is p day, only inclush if flight reture em for Interna 2/28/24 Wednesday	rovided by a de lunch and ms before 6:0	conference I dinner if flig 00 p.m.	or meeting, ght departs
Meals & Incidental Expenses (M&IE)  GSA Per Die Enter Daily Per Diem Rate Breakfast \$16.00	above per dien do not include after 9:00 a.m.	n rate (approv the meal for r On last trave	ved by CEO reimburseme el day, only i	or Vice Presi ent below. Or nclude break <u>US Dept of</u> 2/26/24	dent below). In first travel of fast and lunco	If a meal is p day, only inclush if flight return em for Interna  2/28/24  Wednesday  16.00	rovided by a de lunch and rns before 6:0	conference I dinner if flig 00 p.m.	or meeting, ght departs
Meals & Incidental Expenses (M&IE)  GSA Per Die Enter Daily Per Diem Rate  Breakfast \$16.00 Lunch \$17.00	above per dien do not include after 9:00 a.m.	n rate (approv the meal for r On last trave	ved by CEO reimburseme el day, only i	or Vice Presi ent below. Or nclude break <u>US Dept of</u> 2/26/24	dent below). In first travel of fast and lunco	If a meal is p day, only inclush if flight reture em for Interna 2/28/24 Wednesday	rovided by a de lunch and rns before 6:0 tional 2/29/24 Thursday	conference I dinner if flig 00 p.m.	or meeting, ght departs  16.00 17.00
Meals & Incidental Expenses (M&IE)  GSA Per Die Enter Daily Per Diem Rate  Breakfast \$16.00 Lunch \$17.00 Dinner \$31.00	above per dien do not include after 9:00 a.m.	n rate (approv the meal for r On last trave	ved by CEO reimburseme el day, only i	or Vice Presi ent below. Or nclude break <u>US Dept of</u> 2/26/24	dent below). In first travel of fast and lunco	If a meal is p day, only inclush if flight return em for Interna 2/28/24 Wednesday 16.00 17.00	rovided by a de lunch and rns before 6:0 tional 2/29/24 Thursday 31.00	conference I dinner if flig 00 p.m.	or meeting, ght departs  16.00 17.00 31.00
Meals & Incidental Expenses (M&IE)  GSA Per Die Enter Daily Per Diem Rate  Breakfast \$16.00 Lunch \$17.00 Dinner \$31.00 Incidentals \$5.00	above per dien do not include after 9:00 a.m.	n rate (approv the meal for r On last trave	ved by CEO reimburseme el day, only i	or Vice Presi ent below. Or nclude break <u>US Dept of</u> 2/26/24	dent below). In first travel of fast and lunco	If a meal is p day, only inclush if flight return em for Interna  2/28/24  Wednesday  16.00	rovided by a de lunch and rns before 6:0 tional 2/29/24 Thursday	conference I dinner if flig 00 p.m.	16.00 17.00 31.00
Meals & Incidental Expenses (M&IE)  GSA Per Die Enter Daily Per Diem Rate  Breakfast \$16.00 Lunch \$17.00 Dinner \$31.00 Incidentals \$5.00 Total M&IE \$69.00	above per dien do not include after 9:00 a.m. m for Domestic	n rate (approv the meal for r On last trave	ved by CEO reimburseme el day, only i	or Vice Presi ent below. Or nclude break <u>US Dept of</u> 2/26/24	dent below). In first travel of fast and lunco	If a meal is p day, only inclush if flight return em for Interna 2/28/24 Wednesday 16.00 17.00	rovided by a de lunch and rns before 6:0 tional 2/29/24 Thursday 31.00	conference I dinner if flig 00 p.m.	or meeting, ght departs  16.00 17.00 31.00
Meals & Incidental Expenses (M&IE)  GSA Per Die Enter Daily Per Diem Rate Breakfast \$16.00 Lunch \$17.00 Dinner \$31.00 Incidentals \$5.00 Total M&IE \$69.00  Approved Meal Exception Above	above per dien do not include after 9:00 a.m. m for Domestic	n rate (approv the meal for r On last trave	ved by CEO reimburseme el day, only i	or Vice Presi ent below. Or nclude break <u>US Dept of</u> 2/26/24	dent below). In first travel of fast and lunco	If a meal is p day, only inclush if flight return em for Interna 2/28/24 Wednesday 16.00 17.00	rovided by a de lunch and rns before 6:0 tional 2/29/24 Thursday 31.00	conference I dinner if flig 00 p.m.	16.00 17.00 31.00 74.00
Meals & Incidental Expenses (M&IE)  GSA Per Die Enter Daily Per Diem Rate Breakfast \$16.00 Lunch \$17.00 Dinner \$31.00 Incidentals \$5.00 Total M&IE \$69.00 Approved Meal Exception Above Total Meal and Incidental Expenses	above per dien do not include after 9:00 a.m. m for Domestic	a rate (approving the meal for r On last trave	red by CEO reimburseme el day, only i 2/25/24 Sunday	or Vice Presient below. On clude break  US Dept of  2/26/24  Monday	dent below).  n first travel of fast and lunce  State Per Di  2/27/24  Tuesday	If a meal is p day, only inclush if flight return em for Interna  2/28/24  Wednesday  16.00  17.00	rovided by a de lunch and ms before 6:0 tional 2/29/24 Thursday 31.00 5.00	conference I dinner if flig 00 p.m. 3/1/24 Friday	16.00 17.00 31.00 74.00
Meals & Incidental Expenses (M&IE)  GSA Per Die Enter Daily Per Diem Rate Breakfast \$16.00 Lunch \$17.00 Dinner \$31.00 Incidentals \$5.00 Total M&IE \$69.00  Approved Meal Exception Above	above per dien do not include after 9:00 a.m. m for Domestic	a rate (approving the meal for r On last trave	red by CEO reimburseme el day, only i 2/25/24 Sunday	or Vice Presient below. On clude break  US Dept of  2/26/24  Monday  \$ -  Total	dent below).  n first travel of fast and lunco  State Per Di  2/27/24  Tuesday	If a meal is p day, only inclush if flight returner em for Interna  2/28/24  Wednesday  16.00  17.00  5.00	rovided by a de lunch and ms before 6:0 tional 2/29/24 Thursday 31.00 5.00	conference I dinner if flig 00 p.m. 3/1/24 Friday	16.00 17.00 31.00 74.00
Meals & Incidental Expenses (M&IE)  GSA Per Die Enter Daily Per Diem Rate Breakfast \$16.00 Lunch \$17.00 Dinner \$31.00 Incidentals \$5.00 Total M&IE \$69.00 Approved Meal Exception Above Total Meal and Incidental Expenses	above per dien do not include after 9:00 a.m. m for Domestic	a rate (approving the meal for r On last trave	red by CEO reimburseme el day, only i 2/25/24 Sunday  Trip Grand Less Cash	or Vice Presient below. On clude break  US Dept of  2/26/24  Monday  \$ -  Total  Advance (Atta	dent below).  In first travel of fast and lunco  State Per Di  2/27/24  Tuesday  \$ -	If a meal is p day, only inclush if flight returner em for Interna  2/28/24  Wednesday  16.00  17.00  5.00	rovided by a de lunch and ms before 6:0 tional 2/29/24 Thursday 31.00 5.00	conference I dinner if flig 00 p.m. 3/1/24 Friday	16.00 17.00 31.00 74.00
Meals & Incidental Expenses (M&IE)  GSA Per Die Enter Daily Per Diem Rate Breakfast \$16.00 Lunch \$17.00 Dinner \$31.00 Incidentals \$5.00 Total M&IE \$69.00 Approved Meal Exception Above Total Meal and Incidental Expenses	above per dien do not include after 9:00 a.m. m for Domestic	a rate (approving the meal for r On last trave	2/25/24 Sunday  Trip Grand Less Cash Less Exper	or Vice Presient below. On clude break  US Dept of  2/26/24  Monday  \$ -  Total  Advance (Attaleses Prepaid	dent below).  In first travel of fast and lunco  State Per Di  2/27/24  Tuesday  \$\$  \$\$  \$\$  \$\$  And copy of Authority	If a meal is p day, only inclush if flight returner  mem for Internal  2/28/24  Wednesday  16.00  17.00  5.00  \$	rovided by a de lunch and ms before 6:0  tional  2/29/24 Thursday  31.00 5.00	conference I dinner if flig 00 p.m. 3/1/24 Friday	16.00 17.00 31.00 74.00
Meals & Incidental Expenses (M&IE)  GSA Per Die Enter Daily Per Diem Rate Breakfast \$16.00 Lunch \$17.00 Dinner \$31.00 Incidentals \$5.00 Total M&IE \$69.00 Approved Meal Exception Above Total Meal and Incidental Expenses	above per dien do not include after 9:00 a.m. m for Domestic	a rate (approving the meal for r On last trave	2/25/24 Sunday  Trip Grand Less Cash Less Exper	or Vice Presient below. On clude break  US Dept of  2/26/24  Monday  S -  Total  Advance (Attases Prepaid er - if positive	dent below).  In first travel of fast and lunco  State Per Di  2/27/24  Tuesday  \$\$  \$\$  ach copy of Ault by Authority amount, prep	If a meal is p day, only inclush if flight return em for Interna  2/28/24  Wednesday  16.00  17.00  5.00  sority check)	rovided by a de lunch and ms before 6:0  tional  2/29/24  Thursday  31.00  5.00	conference I dinner if flig 00 p.m. 3/1/24 Friday	16.00 17.00 31.00 74.00 798.97
Meals & Incidental Expenses (M&IE)  GSA Per Die Enter Daily Per Diem Rate Breakfast \$16.00 Lunch \$17.00 Dinner \$31.00 Incidentals \$5.00 Total M&IE \$69.00 Approved Meal Exception Above Total Meal and Incidental Expenses	above per dien do not include after 9:00 a.m. m for Domestic	a rate (approving the meal for r On last trave	2/25/24 Sunday  Trip Grand Less Cash Less Exper	or Vice Presient below. On clude break  US Dept of  2/26/24  Monday  \$ -  Total  Advance (Atta isses Prepaid er - if positive rity - if negative.)	dent below).  In first travel of fast and lunco  State Per Di  2/27/24  Tuesday  \$ -  Tuesday  Authority  amount, prep  ye, attach cheen	If a meal is p day, only inclush if flight return em for Interna  2/28/24  Wednesday  16.00  17.00  5.00  s-cority check)  are check requick payable to S	rovided by a de lunch and ms before 6:0  tional  2/29/24 Thursday  31.00 5.00  \$	conference I dinner if flig 00 p.m. 3/1/24 Friday	16.00 17.00 31.00 74.00
Meals & Incidental Expenses (M&IE)  GSA Per Die Enter Daily Per Diem Rate  Breakfast \$16.00 Lunch \$17.00 Dinner \$31.00 Incidentals \$5.00 Total M&IE \$69.00 Approved Meal Exception Above Total Meal and Incidental Expenses  Explanation:	above per dien do not include after 9:00 a.m. m for Domestic	a rate (approvide meal for r On last trave	2/25/24 Sunday  Trip Grand Less Cash Less Exper Due Travel Due Autho	or Vice Presient below. On clude break  US Dept of  2/26/24  Monday  State of the control of the	dent below).  In first travel of fast and lunco  State Per Di  2/27/24  Tuesday  \$ -  Tuesday  ach copy of Auth by Authority amount, prep ve, attach chee end this report	If a meal is p day, only inclush if flight return em for Interna  2/28/24  Wednesday  16.00  17.00  5.00  sority check)  are check required payable to S to Accounting e	tional  2/29/24 Thursday  31.00 5.00  \$ -	conference I dinner if flig 00 p.m. 3/1/24 Friday	16.00 17.00 31.00 74.00 798.97
Expenses (M&IE)  GSA Per Die Enter Daily Per Diem Rate Breakfast \$16.00 Lunch \$17.00 Dinner \$31.00 Incidentals \$5.00 Total M&IE \$69.00 Approved Meal Exception Above Total Meal and Incidental Expenses	above per dien do not include after 9:00 a.m. m for Domestic  Per Diem Rate 1  diges understance port is true an at are not allow	a rate (approvide meal for r On last trave	2/25/24 Sunday  Trip Grand Less Cash Less Exper Due Travel Due Autho  seing to be b all claimed veler's respondered.	US Dept of 2/26/24 Monday  S - Total Advance (Attaleses Prepaid er - if positive rity - if negative expenses we ensibility. By	dent below).  In first travel of fast and lunch fas	If a meal is p day, only inclush if flight return on for Internative Memory of Internati	tional  2/29/24 Thursday  31.00 5.00  \$	conference dinner if flig 00 p.m.  3/1/24 Friday  \$ -	16.00 17.00 31.00 74.00 74.00 798.97 
Meals & Incidental Expenses (M&IE)  GSA Per Die Enter Daily Per Diem Rate Breakfast \$16.00 Lunch \$17.00 Dinner \$31.00 Incidentals \$5.00 Total M&IE \$69.00 Approved Meal Exception Above Total Meal and Incidental Expenses  Explanation:  By signing below, TRAVELER: (a) acknowled Reimbursement Policy; (b) certifies that this is the easonable inquiry, that expenses approved in the easonable inquiry is the easonable inquiry.	above per dien do not include after 9:00 a.m. m for Domestic  Per Diem Rate 1  diges understance port is true an at are not allow	a rate (approvide meal for r On last trave	2/25/24 Sunday  Trip Grand Less Cash Less Exper Due Travel Due Autho  seing to be b all claimed veler's respondered.	US Dept of 2/26/24 Monday  S - Total Advance (Attaleses Prepaid er - if positive rity - if negative expenses we ensibility. By	dent below).  In first travel of fast and lunch fas	If a meal is p day, only inclush if flight return on for Internative Memory of Internati	tional  2/29/24 Thursday  31.00 5.00  \$	conference dinner if flig 00 p.m.  3/1/24 Friday  \$ -	16.00 17.00 31.00 74.00 74.00 798.97 

Date:

Clerk Signature:

**Confirmation Code:** 

**EVSŽJC** 



Traveler

Kimberly Becker

E-Ticket: 0272354814574

MP#: American Airlines MTJ4330 | oneworld® Emerald

Seats: SAN-TPA 8C\*

**Flight** 

Departs

Arrives

🔏 Alaska 432

Main (G)

San Diego (SAN)

Tampa (TPA)

Nonstop Sat, Feb 24

Sat, Feb 24

--- First Class waitlisted ---

8:00 am

3:29 pm

Distance: 2,082 mi | Duration: 4h 29m

Flight Total for 1 passenger: \$142.90

The VISA ending with \*\*\*\*\*\*\*8518 has been charged a total of USD \$142.90.

Total per passenger

\$142.90

Fare

\$119.07

Base fare

Almint

nase iaie

\$119.07

Taxes and fees

\$23,83

United States Flight Segment Tax

Domestic \$4.80

US psgr. facility charge \$4.50

US Sept. 11 security fee \$5.60 US transportation tax \$8.93

US transportation tax

Each ticket will be a separate charge on your credit card statement.

For additional assistance with your reservation, call us at 1-800-252-7522 for assistance.

Confirmation Code:

LIDYHX

Traveler

Kimberly Becker

E-Ticket: 0272354814193

MP#: American Airlines MTJ4330 | oneworld® Emerald

Seats: TPA-SAN 8C★

**Flight** 

**Departs** 

Arrives

🔏 Alaska 433

Main (G)

Tampa (TPA)

San Diego (SAN)

Nonstop

Thu, Feb 29 4:35 pm

Thu, Feb 29

6:52 pm

Distance: 2,082 mi |

Duration: 5h 17m

Flight Total for 1 passenger: \$142.90

Wallet funds have been applied totaling USD \$142.90.

Total per passenger

\$142,90

Fare

\$119.07

Base fare

\$119.07

Taxes and fees

\$23.83

**United States Flight Segment Tax** 

Domestic

\$4.80

US psgr. facility charge

\$4.50

US Sept. 11 security fee

\$5.60

**US transportation tax** 

\$8.93

Each ticket will be a separate charge on your credit card statement.

For additional assistance with your reservation, call us at 1-800-252-7522 for assistance.

From: To: Subject:

Becker Kim

Subject: Date: Attachments: Screenshot 2023-12-07 et 1.05.28 PM
Thursday, December 7, 2023 1:05:47 PM
Screenshot 2023-12-07 et 1.05.28 PM.png

1:05









Today 12:46 PM

Jam requesting your permission to purchase flights before I have travel approval from the board. I'm planning to attend a Gateway Airports Council meeting in Tampa Florida in February and there is an amazing sale that ends today for flights on Alaska airlines. I can wait and spend more money or request permission from you to purchase the flights in advance of approval from the board. Are you ok with the advance purchase?

Yup. I thought I approved something similar from Diane already, but if it is different, go for it.



#### JW MARRIOTT TAMPA WATER STREET

**GUEST FOLIO** 

952 ROOM GQ TYPE 5	BECKER/K NAME SAN DIEGO C	OUNTY REG	409.00 RATE	02/29/24 DEPART 02/28/24 ARRIVE	14:00 TIME 14:54 TIME	54798 ACCT#	34237 GROUP
ROOM CLERK	ADDRESS		PAYMENT			MBV#:	XXXXX9603
DATE	RE	FERENCES		HARGES	CREDITS	BALANCES	DUE
02/28 02/28 02/28 02/28 02/28 02/29	GR ROOM ROOM TAX OCC TAX TMD FEE MC CARD	952, 1 952, 1 952, 1 952, 1		409.00 30.68 24.54 1.95	\$466,17		

TO BE SETTLED TO: MASTERCARD

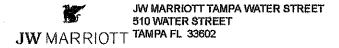
**CURRENT BALANCE .00** 

THANK YOU FOR CHOOSING JW MARRIOTT TAMPA WATER STREET. CHECK-OUT FROM YOUR ROOM BY PRESSING "MENU" ON YOUR TV REMOTE CONTROL TO ACCESS VIDEO CHECK-OUT.

See our "Privacy & Cookie Statement" on Marriott.com

#### QUESTIONS ON YOUR BILL: P 866-435-7627

Your Marriott Bonvoy points/miles earned on your eligible earnings will be credited to your account. Check your Marriott Bonvoy Account Statement for updated activity. See members.marriott.com for new Marriott Bonvoy benefits.



#### Experience comfort with the JW Marriott home collection. Visit CuratedbyJW.com

This statement is your only receipt. You have agreed to pay in cash or by approved personal check or to authorize us to change your credit eard for all amounts charged to you. The amounts shown in the credit column opposite any credit eard entry in the reference column above will be charged to the credit card number set forth above. (The credit card company will bill in the usual manner.) If for any reason the credit card company does not make payment on this account, you will ove us interest from the check-out date on any unpaid amount at the rate of 1.6% per month (ANNUAL RATE 10%), or the maximum allowed by law, plus the maximum allowed post of collection, including attempt fees.

# FY 2024 Per Diem Rates for Tampa, Florida Meals & Incidentals (M&IE) rates and breakdown

Primary Destination	County	M&IE Total	Continental Breakfast/Breakfast	Lunch	Dinner	Incidental Expenses	First & LastDay of Travel
Tampa / St. Petersburg	Pinellas / Hillsborough	\$69	\$16	\$17	\$31	\$5	\$51.75

# SAN DIEGO COUNTY REGIONAL AIRPORT AUTHORITY OUT-OF-TOWN TRAVEL REQUEST

#### **GENERAL INSTRUCTIONS:**

- A. All out-of-town travel requests must conform to applicable provisions of Policy 3.30.
- B. Once traveler completes form, submit to the traveler's Administrator for approval (for Board Members, President/CEO, General Counsel and Chief Auditor, Administrator is Board Executive Committee).

TRAVELER INFORM	ATION:				•
Traveler Name: Position:	Kimberly J. Becker  ☐ Board Member	☑ President/CEO	☐ General	ييت د	Executive, BU6  Chief Auditor
	☐ All Other Authority Er	nployees			
DATE OF REQUEST	12/06/2023	DATE OF DEPARTU	RE/RETURN:	02/28/2023	1 02/29/2023
DESTINATION / BUS	INESS PURPOSE:				
Destination: Tarr	pa, FL	Busines	s Purpose: Gal	eway Airports	Council Meeting
PROJECTED OUT-O	F-TOWN TRAVEL EXPE	NSES:			
A. Transport			tan' a ka	d:	800.00
964	e Cor	aless or equivalent (intern	atienai only)	\$	000.00
	Transportation <i>(Taxi, TN</i>	C, Train, Bus)		\$	100.00
	(Gas, Parking/Tolls, Miles			\$	
B. Lodging	d bandalambad Camainana (C)	w Minant		\$	350.00 140.00
	d Incidental Expenses ( <u>Pe</u> and Conference Fees	<u>ir iziem)</u>		\$	140.00
E. Entertain	nent			\$	
TOT	AL PROJECTED TRAVE	LEXPENSES		\$	1,390.00
CERTIFICATION	RY TRAVELER				
	ow, I certify the following:				•
	ed projected out-of-town	travel expenses conf	orm to Policy 3	.30, are reaso	nable and directly
related to Auti	nority business; and			*	
2. I have attende	d training regarding my re	esponsibilities pursua	ant to Policy 3.3	30 within the p	ast two years.
Travelers Signature	: 15 - Jy J	(2e	gargannangan ay stadisipalan ay anaka anaka anaka kanaka kanaka kanaka kanaka kanaka kanaka kanaka kanaka kana	Date:	3/1/23
CERTIFICATION	BY ADMINISTRATO	OR (If Administrato	r is Executive (	Committee, Cl	erk certifies below.)
	ow, I certify the following:				
	ed this out-of-town travel				
	expenses are directly rela				Authority's
	reasonable in comparisoned training regarding my r				oast two years.
Administrator's Sign	nature:	ana aanya kipin oo aa aano oo o	نوانور الله من الإراد من المارو من أول في المارون والمراون والمراون المارون والمراون والمارون والمارون و والمراون الله المارون المارون المارون المارون المارون والمراون والمارون والمارون والمارون والمارون والمارون و	Date:	والمساورة والمراجعة
AUTHORITY CLEF	K CERTIFICATION ON	BEHALF OF EXECU	JTIVE COMM	ITTEE	
, Arely Valenzue	(Name of Clerk	y Clerk I, ce	ertify that this	document	was approved by the
Executive Commi	ttee at its12	2/18/23	meeting.		
	(M	eeting Dote)	•		

#### **Casey Diane**

From:

Gil Cabrera < gil@cabrerafirm.com>

Sent:

Wednesday, December 6, 2023 2:38 PM

To:

Casey Diane

Subject:

Re: APPROVAL - Becker - Travel Approval Request (Tampa)

Approved.

Gil Cabrera, Esq.
The Cabrera Firm, APC
600 West Broadway, Suite 700
San Diego, CA 92101
v. 619.500.4880

f. 619.785.3380

e. gil@cabrerafirm.com <mailto:gil@cabrerafirm.com>

https://linkprotect.cudasvc.com/url?a=https%3a%2f%2fwww.cabrerafirm.com&c=E,1,qrDj4P9Y7spgkeF4e9ipL9JaLEPmmreCxQpd-

A\_6hEvJb165yEyD1inx2K5LpAapoQbaq6O5tbApfr20gvh9ZA4aSX7REjnn9J6oHVTaReeEjA,,&typo=1

Sent from my iPad

#### CONFIDENTIAL

This e-mail was sent by a law firm and may contain information that is privileged or confidential. If you are not the intended recipient, please delete the e-mail and any attachments without reading, printing, copying or forwarding it, and please notify us.

On 12/6/23, 2:10 PM, "Casey Diane" <dcasey@san.org <mailto:dcasey@san.org>> wrote:

Hi Gil.

I submitted the attached travel approval request for Kim, to Board Services to be put in the approval packet for the Executive/Finance Committee on December 18th. We have found that there direct flights on sale this week. To take advantage of the good pricing and make sure Kim gets on the direct flights, would you please pre-approve this travel request?

Thanks and take care, Di

## GATEWAY AIRPORTS COUNCIL SCHEDULE OF EVENTS FEBRUARY 28-29, 2024

#### Wednesday, February 28, 2024

5:00pm

Drinks (for those available)

Beacon (27th Floor of JW)

6:30pm

Dinner (Restaurant is walking distance from hotel)

Predalina

1001 E Cumberland Ave.

Tampa, FL 33602

#### Thursday, February 29, 2024

9:00am

**GAC Meeting** 

JW Marriott Tampa Water Street

510 Water Street Tampa, FL 33602

Breakfast and Lunch Provided in Meeting Room

3:00pm

**Target Adjournment** 

## GATEWAY AIRPORTS COUNCIL FEBRUARY 29, 2024 9:00 a.m. – 3:00 p.m.

#### **MEETING AGENDA**

Breakfast provided in meeting room

Call to Order

Welcome and Introductions

**Morning Session:** 

**GAC Structure and Plan for Moving Forward** 

Frequency of Meetings

• Structure of Organization (formal or informal)

• Coordinating Committee

Growing Membership

Lunch provided in meeting room


**Afternoon Session:** 

Issues Discussion

- FAA Staffing
- CBP Staffing
- Strategy on Long-Term Funding Options
- Other Items

Next Steps

Conclusion



#### SAN DIEGO COUNTY REGIONAL AIRPORT AUTHORITY

2024

#### MONTHLY MILEAGE and PARKING FEE REIMBURSEMENT REPORT

EMPLOYEE	NAME			PERIOD COVERED	
Steve Vau	ıs			Feb 2024	
DEPARTME	NT/DIVISION				
Board Ser	vices/2			· · · · · · · · · · · · · · · · · · ·	
Date	Miles driven	Destination a	and purpose of trip	Parking fees & other transportation costs paid	\$\$\$
2/1/24	56.00	2417 McCain Rd	Board of Directors Monthly Meeting		
2/5/24	56.00	2417 McCain Rd	SDCRAA Audit Meeting		
2/15/24	56.00	3707 N Harbor Dr	Security Badge Application Interview		
SUBTOTAL	168.00			SUBTOTAL	

#### Computation of Reimbursement

			168.00
REIMBURSEMENT RATE: (see below) *	Rate as of January 2024 X		0.670
TOTAL MILEAGE REIMBURSEMENT			112.56
PARKING FEES/TOLL CHARGES (ATTACH RECEIPTS)			-
TOTAL REIMBURSEMENT REQUESTED		\$	112.56
		4	
I acknowledge that I have read, understand and agree to *Authority Policy 3.30 - Business Expense Reimbursement Policy and that any purchases/claims that are not allowed will be my responsibility. I further certify that this report of business expenses were incurred in connection with official Authority business and is true and correct.  Business Expense Reimbursement Policy 3.30			
SIGNATURE OF EMPLOYEE	DEPT./DIV. HEAD APPROVAL		



#### Revised 03/21/2024

#### **Board Members**

Gil Cabrera (Chair)
James Sly (Vice-Chair)
Whitney Benzian
Lidia S. Martinez
Monica Montgomery Steppe
Rafael Perez
Esther C. Sanchez
Steve Vaus
Marni von Wilpert

## **DRAFT-Board Meeting Agenda**

Thursday, April 4, 2024 9:00 A.M.

San Diego County Regional Airport Authority Administration Building First Floor – Board Room 2417 McCain Road San Diego, California 92101

#### **Ex-Officio Board Members**

Col. Thomas M. Bedell Gayle Miller Everett Townsend

> President/CEO Kimberly J. Becker

Live webcasts of Authority Board meetings can be accessed at <a href="http://www.san.org/Airport-Authority/Meetings-Agendas/Authority-Board">http://www.san.org/Airport-Authority/Meetings-Agendas/Authority-Board</a>

This Agenda contains a brief general description of each item to be considered. The indication of a recommended action does not indicate what action (if any) may be taken. *Please note that agenda items may be taken out of order.* If comments are made to the Board without prior notice or are not listed on the Agenda, no specific answers or responses should be expected at this meeting pursuant to State law.

Staff Reports and documentation relating to each item of business on the Agenda are on file in Board Services and are available for public inspection.

**NOTE:** Pursuant to Authority Code Section 2.15, all Lobbyists shall register as an Authority Lobbyist with the Authority Clerk within ten (10) days of qualifying as a lobbyist. A qualifying lobbyist is any individual who receives \$100 or more in any calendar month to lobby any Board Member or employee of the Authority for the purpose of influencing any action of the Authority. To obtain Lobbyist Registration Statement Forms, contact the Board Services/Authority Clerk Department.

PLEASE COMPLETE A SPEAKER SLIP PRIOR TO THE COMMENCEMENT OF THE MEETING AND SUBMIT IT TO THE AUTHORITY CLERK. PLEASE REVIEW THE POLICY FOR PUBLIC PARTICIPATION IN BOARD AND BOARD COMMITTEE MEETINGS (PUBLIC COMMENT) LOCATED AT THE END OF THE AGENDA.

The Authority has identified a local company to provide oral interpreter and translation services for public meetings. If you require oral interpreter or translation services, please telephone the Board Services /Authority Clerk Department with your request at (619) 400-2400 at least three (3) working days prior to the meeting.

#### **CALL TO ORDER:**

#### **PLEDGE OF ALLEGIANCE:**

#### **ROLL CALL:**

#### **PRESENTATIONS:**

## REPORTS FROM BOARD COMMITTEES, AD HOC COMMITTEES, AND CITIZEN COMMITTEES AND LIAISONS:

#### • AUDIT COMMITTEE:

Committee Members: Huerta, Newsom (Chair), Montgomery Steppe, Perez, Sanchez, Vaus, Wong Nickerson

#### CAPITAL IMPROVEMENT PROGRAM OVERSIGHT COMMITTEE:

Committee Members: Benzian, Martinez, Perez, Sanchez, von Wilpert (Chair)

#### • EXECUTIVE PERSONNEL AND COMPENSATION COMMITTEE:

Committee Members: Cabrera (Chair), Martinez, Sly

#### • FINANCE COMMITTEE:

Committee Members: Martinez, Sly (Chair), von Wilpert

#### **ADVISORY COMMITTEES**

#### • AUTHORITY ADVISORY COMMITTEE:

Liaison: Benzian, Martinez (Primary)

#### ARTS ADVISORY COMMITTEE:

Liaison: Martinez

#### **LIAISONS**

#### • CALTRANS:

Liaison: Townsend

#### • INTER-GOVERNMENTAL AFFAIRS:

Liaison: Cabrera

#### • MILITARY AFFAIRS:

Liaison: Bedell

#### PORT:

Liaisons: Cabrera (Primary), von Wilpert

#### WORLD TRADE CENTER:

Representatives: Sly

#### **BOARD REPRESENTATIVES (EXTERNAL)**

#### SANDAG BOARD OF DIRECTORS:

Representative: Cabrera (Primary), Sly

#### • SANDAG TRANSPORTATION COMMITTEE:

Representatives: Sanchez (Primary), Perez

#### **CHAIR REPORT:**

#### **PRESIDENT/CEO REPORT:**

#### **NON-AGENDA PUBLIC COMMENT:**

Non-Agenda Public Comment is reserved for members of the public wishing to address the Board on matters for which another opportunity to speak **is not provided on the Agenda**, and which is within the jurisdiction of the Board. Please submit a completed speaker slip to the Authority Clerk. *Each individual speaker is limited to three (3) minutes. Applicants, groups and jurisdictions referring items to the Board for action are limited to five (5) minutes.* 

**Note:** Persons wishing to speak on specific items should reserve their comments until the specific item is taken up by the Board.

#### **CONSENT AGENDA (ITEMS 1 - 8):**

The consent agenda contains items that are routine in nature and non-controversial. Some items may be referred by a standing Board Committee or approved as part of the budget process. The matters listed under 'Consent Agenda' may be approved by one motion. Any Board Member may remove an item for separate consideration. Items so removed will be heard before the scheduled New Business Items, unless otherwise directed by the Chair.

#### 1. APPROVAL OF MINUTES:

RECOMMENDATION: Approve the minutes of the March 7, 2024, regular meeting.

2. ACCEPTANCE OF BOARD AND COMMITTEE MEMBERS WRITTEN REPORTS ON THEIR ATTENDANCE AT APPROVED MEETINGS AND PRE-APPROVAL OF ATTENDANCE AT OTHER MEETINGS NOT COVERED BY THE CURRENT RESOLUTION:

RECOMMENDATION: Accept the reports and pre-approve Board Member attendance at other meetings, trainings and events not covered by the current resolution.

(Board Services: Tony R. Russell, Director/Authority Clerk)

3. AWARDED CONTRACTS AND APPROVED CHANGE ORDERS FROM FEBRUARY 12, 2024, THROUGH MARCH 10, 2024, AND REAL PROPERTY AGREEMENTS GRANTED AND ACCEPTED FROM FEBRUARY 12, 2024, THROUGH MARCH 10, 2024:

RECOMMENDATION: Receive the report.

(Procurement: Jana Vargas, Director)

4. APRIL 2024 LEGISLATIVE REPORT:

RECOMMENDATION: Adopt Resolution No. 2024-0024, approving the April 2024 Legislative Report.

(Government Relations: Matt Harris, Director)

#### **CLAIMS:**

#### **COMMITTEE RECOMMENDATIONS:**

5. APPROVE AND AUTHORIZE THE PRESIDENT/CEO TO EXECUTE AN AGREEMENT WITH PLANTE & MORAN, PLLC, FOR EXTERNAL AUDIT SERVICES:

RECOMMENDATION: The Audit Committee recommends that the Board adopt Resolution No. 2024-0025, approving and authorizing the President/CEO to execute an agreement with Plante & Moran, PLLC, for External Audit Services for an amount not to exceed \$1,200,000 for three (3) years with an option for two (2) one-year extensions, which may be exercised at the sole discretion of the Authority's President/CEO.

(Accounting: Liz Stewart, Director)

#### **CONTRACTS AND AGREEMENTS:**

6. APPROVE AND AUTHORIZE THE PRESIDENT/CEO TO EXECUTE A 2<sup>ND</sup> AMENDMENT TO THE AGREEMENT WITH GO1 USA LLC FOR CONTENT LIBRARY FOR LEARNING MANAGEMENT SYSTEM:

RECOMMENDATION: Adopt Resolution No. 2024-0026, approving and authorizing the President/CEO to execute a 2<sup>nd</sup> Amendment to the Service Agreement with Go1 USA LLC for Content Library for Learning Management Services, extending the term 180 days to October 3, 2024, and increasing the amount payable by \$24,998.50 for a maximum amount payable of \$124,495.50 over the term of the agreement.

(Human Resources: Monty Bell, Director)

7. APPROVE AND AUTHORIZE THE PRESIDENT/CEO TO EXECUTE A 1<sup>ST</sup>
AMENDMENT TO THE SERVICE AGREEMENT WITH PREDICTIVE INDEX FOR A
BEHAVIORAL ASSESSMENT PLATFORM:

RECOMMENDATION: Adopt Resolution No. 2024-0027, approving and authorizing the President/CEO to execute a 1<sup>st</sup> Amendment to the Service Agreement with Predictive Index for a Behavioral Assessment Platform, extending the term for 1 year to April 23, 2025, and increasing the maximum amount payable by \$28,088.00 for a total maximum amount payable of \$53,088.

(Human Resources: Monty Bell, Director)

CONTRACTS AND AGREEMENTS AND/OR AMENDMENTS TO CONTRACTS AND AGREEMENTS EXCEEDING \$1 MILLION:

8. AWARD A CONTRACT TO S&L SPECIALTY CONSTRUCTION, INC. FOR QUIETER HOME PROGRAM PHASE 13, GROUP 5, PROJECT NO. 381305 THIRTY-SIX (36) NON-HISTORIC SINGLE-FAMILY AND MULTI-FAMILY UNITS ON EIGHTEEN (18) RESIDENTIAL PROPERTIES LOCATED EAST AND WEST OF THE SAN DIEGO INTERNATIONAL AIRPORT:

RECOMMENDATION: Adopt Resolution No. 2024-0028, awarding a contract to S&L Specialty Construction, Inc. in the amount of \$1,325,600 for Phase 13, Group 5, Project No. 381305, of the San Diego County Regional Airport Authority's Quieter Home Program and making a finding that the project is exempt from the California Environmental Quality Act.

(Planning & Environmental Affairs: Sjohnna Knack, Director)

			GS:

**OLD BUSINESS:** 

**NEW BUSINESS:** 

#### **CLOSED SESSION:**

9. **CONFERENCE WITH LEGAL COUNSEL - EXISTING LITIGATION:** 

Paragraph (1) of subdivision (d) of Cal. Gov. Code §54956.9 Name of Case: *San Diego County Regional Airport Authority v. AQ US SW Holding Co.et al.,* San Diego Superior Court Case No. 37-2023-00032124-CU-BC-CTL

10. CONFERENCE WITH LEGAL COUNSEL - EXISTING LITIGATION:

Paragraph (1) of subdivision (d) of Cal. Gov. Code §54956.9

Name of Case: United States of America v. City of San Diego, et al. and Related

Cross Actions

United States District Court Case No. 3:23-CV-00541-LL-BGS

#### 11. CONFERENCE WITH LEGAL COUNSEL - ANTICIPATED LITIGATION:

Initiation of litigation pursuant to paragraph (4) of subdivision (d) of Section 54956.9:

Number of potential Cases: 1

#### **REPORT ON CLOSED SESSION:**

#### **GENERAL COUNSEL REPORT:**

BUSINESS AND TRAVEL EXPENSE REIMBURSEMENT REPORTS FOR BOARD MEMBERS, PRESIDENT/CEO, CHIEF AUDITOR AND GENERAL COUNSEL WHEN ATTENDING CONFERENCES, MEETINGS, AND TRAINING AT THE EXPENSE OF THE AUTHORITY:

#### **BOARD COMMENT:**

#### **ADJOURNMENT:**

# Policy for Public Participation in Board, Airport Land Use Commission (ALUC), and Committee Meetings (Public Comment)

- 1) Persons wishing to address the Board, ALUC, and Committees shall submit a speaker slip to the Clerk prior to the initiation of the portion of the agenda containing the item to be addressed (e.g., Public Comment and General Items). Failure to submit a speaker slip shall not preclude testimony, if permission to address the Board is granted by the Chair.
- 2) The Public Comment Section at the beginning of the agenda is reserved for persons wishing to address the Board, ALUC, and Committees on any matter for which another opportunity to speak is not provided on the Agenda, and on matters that are within the jurisdiction of the Board.
- 3) Persons wishing to speak on specific items listed on the agenda will be afforded an opportunity to speak during the presentation of individual items. Persons wishing to speak on specific items should reserve their comments until the specific item is taken up by the Board, ALUC and Committees.
- 4) If many persons have indicated a desire to address the Board, ALUC and Committees on the same issue, then the Chair may suggest that these persons consolidate their respective testimonies. Testimony by members of the public on any item shall be limited to three (3) minutes per individual speaker and five (5) minutes for applicants, groups and referring jurisdictions.
- 5) Pursuant to Authority Policy 1.33 (8), recognized groups must register with the Authority Clerk prior to the meeting.

After a public hearing or the public comment portion of the meeting has been closed, no person shall address the Board, ALUC, and Committees without first obtaining permission to do so.

#### **Additional Meeting Information**

**NOTE:** This information is available in alternative formats upon request. To request an Agenda in an alternative format, or to request a sign language or oral interpreter, or an Assistive Listening Device (ALD) for the meeting, please telephone the Authority Clerk's Office at (619) 400-2550 at least three (3) working days prior to the meeting to ensure availability.

For your convenience, the agenda is also available to you on our website at <a href="https://www.san.org">www.san.org</a>.

For those planning to attend the Commission meeting, parking is available in the Airport Administration Building Parking Lot (entrance on the east side of McCain Road). Visitors can park in the lot from 8:00 a.m. to 5:00 p.m.

You may also reach the SDCRAA Building by using public transit via the San Diego MTS System, Route 923. For route and fare information, please call the San Diego MTS at (619) 233-3004 or 511.

# ITEM 6

# 2024-04-04 Draft ALUC Meeting Agenda

There are no materials for this item at this time.