#### SAN DIEGO COUNTY REGIONAL AIRPORT AUTHORITY

#### **Board Members**

Robert H. Gleason Board Chair

David Alvarez
C. April Boling
Greg Cox
Jim Desmond
Lloyd B. Hubbs
Jim Janney
Paul Robinson
Mary Sessom

### and SPECIAL BOARD MEETING

#### **AGENDA**

Monday, April 4, 2016 9:00 A.M.

San Diego International Airport
SDCRAA Administration Building -- Third Floor
Board Room
3225 N. Harbor Drive
San Diego, CA 92101

#### **Ex-Officio Board Members**

Laurie Berman Eraina Ortega Col. Jason G. Woodworth

President / CEO

Thella F. Bowens

This Agenda contains a brief general description of each item to be considered. The indication of a recommended action does not indicate what action (if any) may be taken. If comments are made to the Committee without prior notice or are not listed on the Agenda, no specific answers or responses should be expected at this meeting pursuant to State law. *Please note that agenda items may be taken out of order.* 

Staff Reports and documentation relating to each item of business on the Agenda are on file in Corporate & Information Governance and are available for public inspection.

\*NOTE: This Committee Meeting also is noticed as a Special Meeting of the Board to (1) foster communication among Board members in compliance with the Brown Act; and (2) preserve the advisory function of the Committee.

Board members who are not members of this Committee may attend and participate in Committee discussions. Since sometimes more than a quorum of the Board may be in attendance, to comply with the Brown Act, this Committee meeting also is noticed as a Special Meeting of the Board.

To preserve the proper function of the Committee, only members officially assigned to this Committee are entitled to vote on any item before the Committee. This Committee only has the power to review items and make recommendations to the Board. Accordingly, this Committee cannot, and will not, take any final action that is binding on the Board or the Authority, even if a quorum of the Board is present.

PLEASE COMPLETE A "REQUEST TO SPEAK" FORM PRIOR TO THE COMMENCEMENT OF THE MEETING AND SUBMIT IT TO THE AUTHORITY CLERK. PLEASE REVIEW THE POLICY FOR PUBLIC PARTICIPATION IN BOARD AND BOARD COMMITTEE MEETINGS (PUBLIC COMMENT) LOCATED AT THE END OF THE AGENDA.

Executive/Finance Committee Agenda Monday, April 4, 2016 Page 2 of 5

#### **CALL TO ORDER**

#### **PLEDGE OF ALLEGIANCE**

#### **ROLL CALL**

#### Executive Committee

Committee Members: Gleason (Chair), Janney, Robinson

Finance Committee

Committee Members: Alvarez, Boling (Chair), Cox, Janney, Sessom

#### **NON-AGENDA PUBLIC COMMENT**

Non-Agenda Public Comment is reserved for members of the public wishing to address the Committee on matters for which another opportunity to speak **is not provided on the Agenda**, and which is within the jurisdiction of the Committee. Please submit a completed speaker slip to the Authority Clerk. *Each individual speaker is limited to three (3) minutes. Applicants, groups and jurisdictions referring items to the Board for action are limited to five (5) minutes.* 

**Note:** Persons wishing to speak on specific items should reserve their comments until the specific item is taken up by the Board.

#### **NEW BUSINESS**

#### 1. APPROVAL OF MINUTES:

RECOMMENDATION: Approve the minutes of the March 7, 2016 regular meeting.

#### FINANCE COMMITTEE NEW BUSINESS

#### 2. REVIEW OF THE UNAUDITED FINANCIAL STATEMENTS FOR THE EIGHT MONTHS ENDED FEBRUARY 29, 2016:

RECOMMENDATION: Accept the report.

Presented by Kathy Keifer, Senior Director, Finance and Asset Management

#### 3. REVIEW OF THE AUTHORITY'S INVESTMENT REPORT AS OF FEBRUARY 29, 2016:

RECOMMENDATION: Accept the report.

Presented by Geoff Bryant, Manager, Airport Finance

#### **EXECUTIVE COMMITTEE NEW BUSINESS**

4. PRE-APPROVAL OF TRAVEL REQUESTS AND APPROVAL OF BUSINESS AND TRAVEL EXPENSE REIMBURSEMENT REQUESTS FOR BOARD MEMBERS, THE PRESIDENT/CEO, THE CHIEF AUDITOR AND GENERAL COUNSEL:

RECOMMENDATION: Pre-approve travel requests and approve business and travel expense reimbursement requests.

Presented by Tony R. Russell, Director, Corporate & Information

Governance/Authority Clerk

#### **REVIEW OF FUTURE AGENDAS**

5. REVIEW OF THE DRAFT AGENDA FOR THE APRIL 21, 2016 BOARD MEETING:

Presented by: Thella F. Bowens, President/CEO

6. REVIEW OF THE DRAFT AGENDA FOR THE APRIL 21, 2016 AIRPORT LAND USE COMMISSION MEETING:

Presented by: Thella F. Bowens, President/CEO

#### **CLOSED SESSION**

#### REPORT ON CLOSED SESSION

#### **NON-AGENDA PUBLIC COMMENT**

Non-Agenda Public Comment is reserved for members of the public wishing to address the Committee on matters for which another opportunity to speak **is not provided on the Agenda**, and which is within the jurisdiction of the Committee. Please submit a completed speaker slip to the Authority Clerk. *Each individual speaker is limited to three (3) minutes. Applicants, groups and jurisdictions referring items to the Board for action are limited to five (5) minutes.* 

**Note:** Persons wishing to speak on specific items should reserve their comments until the specific item is taken up by the Board.

#### **COMMITTEE MEMBER COMMENTS**

#### **ADJOURNMENT**

#### Policy for Public Participation in Board, Airport Land Use Commission (ALUC), and Committee Meetings (Public Comment)

- Persons wishing to address the Board, ALUC, and Committees shall complete a "Request to Speak" form prior to the announcement of that portion of the agenda containing the item to be addressed (e.g., Public Comment and General Items). Failure to complete a form shall not preclude testimony, if permission to address the Board is granted by the Chair.
- 2) The Public Comment period at the beginning of the agenda is limited to eighteen (18) minutes and is reserved for persons wishing to address the Board, ALUC, or Committee on any matter for which another opportunity to speak is not provided on the Agenda, and on matters that are within the jurisdiction of the Board. A second Public Comment period is reserved for general public comment later in the meeting for those who were not heard during the first Public Comment period.
- 3) Persons wishing to speak on a specific item listed on the agenda will be afforded an opportunity to speak during the presentation of that individual item. Persons wishing to speak on a specific item should reserve their comments until the item is taken up by the Board, ALUC or Committee. Public comment on a specific item is limited to twenty (20) minutes ten (10) minutes for those in favor and ten (10) minutes for those in opposition of an item. Each individual speaker will be allowed three (3) minutes, and applicants and groups will be allowed five (5) minutes.
- 4) If many persons have indicated a desire to address the Board, ALUC or Committees on the same issue, then the Chair may suggest that these persons consolidate their respective testimonies. Testimony by members of the public on any item shall be limited to three (3) minutes per individual speaker and five (5) minutes for applicants, groups and referring jurisdictions.
- 5) Pursuant to Authority Policy 1.33 (8), recognized groups must register with the Authority Clerk prior to the meeting.
- 6) After a public hearing or the Public Comment portion of the meeting has been closed, no person shall address the Board, ALUC, and Committees without first obtaining permission to do so.

#### **Additional Meeting Information**

**NOTE:** This information is available in alternative formats upon request. To request an Agenda in an alternative format, or to request a sign language or oral interpreter, or an Assistive Listening Device (ALD) for the meeting, please telephone the Authority Clerk's Office at (619) 400-2400 at least three (3) working days prior to the meeting to ensure availability.

For your convenience, the agenda is also available to you on our website at <a href="www.san.org">www.san.org</a>.

For those planning to attend the Board meeting, parking is available in the public parking lot located directly in front of the Administration Building. Bring your ticket to the third floor receptionist for validation.

You may also reach the Administration Building by using public transit via the San Diego MTS system, Route 992. For route and fare information, please call the San Diego MTS at (619) 233-3004 or 511.

	UPCOMIN	IG MEETING	SCHEDULE	
Date	Day	Time	Meeting Type	Location
May 9	Friday	9:00 A.M.	Regular	Board Room

#### **DRAFT**

### SAN DIEGO COUNTY REGIONAL AIRPORT AUTHORITY SPECIAL BOARD AND EXECUTIVE AND FINANCE COMMITTEE MEETING MINUTES

#### MONDAY, MARCH 7, 2016 SAN DIEGO INTERNATIONAL AIRPORT BOARD ROOM

#### **CALL TO ORDER:**

Chair Gleason called the Special Board and Executive and Finance Committee meeting to order at 9:02 a.m., on Monday, March 7, 2016, in the Board Room of the San Diego International Airport, Administration Building, 3225 N. Harbor Drive, San Diego, CA 92101.

PLEDGE OF ALLEGIANCE: Board Member Janney led the Pledge of Allegiance.

#### **ROLL CALL:**

#### **Board**

Present: Board Members: Alvarez, Boling, Cox, Gleason, Janney,

Robinson, Sessom

Absent: Board Members: Berman (Ex-Officio), Desmond, Hubbs,

Ortega (Ex-Officio), Woodworth (Ex-Officio)

#### **Executive Committee**

Present: Committee Members: Gleason, Janney, Robinson,

Absent: Committee Members: None

#### Finance Committee

Present: Committee Members: Alvarez, Boling, Cox, Janney, Sessom

Absent: Committee Members: None

Also Present: Angela Shafer-Payne, Vice President, Operations; Breton Lobner,

General Counsel; Tony Russell, Director of Corporate and Information Governance/Authority Clerk; Ariel Levy-Mayer, Assistant Authority

Clerk I

Board member Alvarez arrived during the course of the meeting.

#### **NON-AGENDA PUBLIC COMMENT:** None

#### **NEW BUSINESS**

#### 1. APPROVAL OF MINUTES:

RECOMMENDATION: Approve the minutes of the February 8, 2016 regular meeting.

Chair Gleason requested that Item 3, Approval of Minutes, be amended by removing "noting Board Member Sessom as ABSENT" from the action, because she is not a member of the Executive Committee.

ACTION: Moved by Board Member Robinson and seconded by Board Member Janney to approve staff's recommendation as AMENDED. Motion carried unanimously.

#### FINANCE COMMITTEE NEW BUSINESS

#### 2. REVIEW OF THE UNAUDITED FINANCIAL STATEMENTS FOR THE SEVEN MONTHS ENDED JANUARY 31, 2016:

Scott Brickner, Vice President, Finance and Asset Management/Treasurer, and Kathy Kiefer, Senior Director, Finance and Asset Management, provided a presentation on the Unaudited Financial Statements for the Seven Months Ended January 31, 2016, which included Operating Revenues for the Month Ended January 31, 2016; Operating Expenses for the Month Ended January 31, 2016; Non-operating Revenue & Expenses for the Month Ended January 31, 2016; Revenue & Expense (Unaudited) for the Seven Months Ended January 31, 2016; Operating Revenues for the Seven Months Ended January 31, 2016 (unaudited); Operating Expenses for the Seven Months Ended January 31, 2016 (Unaudited); Non-operating Revenues & Expenses for the Seven Months Ended January 31, 2016 (Unaudited); Statements of Net Position (Unaudited) as of January 31, 2016.

Board Member Gleason requested that staff provide an update on the Harbor Police billing issue.

RECOMMENDATION: Accept the report.

#### 3. REVIEW OF THE AUTHORITY'S INVESTMENT REPORT AS OF JANUARY 31, 2016:

Geoff Bryant, Manager, Airport Finance provided a presentation of the Authority's Investment Report as of January 31, 2016, which included Total Portfolio Summary; Portfolio Composition by Security Type; Portfolio Composition by Credit Rating; Portfolio Composition by Maturity; Benchmark Comparison; Detail of Security Holdings as of January 31, 2016; Portfolio Investment Transactions; Bond Proceeds Summary; and Bond Proceeds Investment Transactions.

RECOMMENDATION: Accept the report.

#### **EXECUTIVE COMMITTEE NEW BUSINESS**

4. PRE-APPROVAL OF TRAVEL REQUESTS AND APPROVAL OF BUSINESS AND TRAVEL EXPENSE REIMBURSEMENT REQUESTS FOR BOARD MEMBERS, THE PRESIDENT/CEO, THE CHIEF AUDITOR AND GENERAL COUNSEL:

RECOMMENDATION: Pre-approve travel requests and approve business and travel expense reimbursement requests.

ACTION: Moved by Board Member Robinson and seconded by Board Member Janney to approve staff's recommendation. Motion carried unanimously.

#### REVIEW OF FUTURE AGENDAS

5. REVIEW OF THE DRAFT AGENDA FOR THE MARCH 17, 2016 BOARD MEETING:

Angela Shafer-Payne, Vice President, Operations, provided an overview of the draft agenda for the March 17, 2016 Board Meeting.

In response to Chair Gleason regarding whether the Board will be receiving an update on the Metroplex and community noise issues, Jeffrey Woodson stated that an update would be provided in April.

6. REVIEW OF THE DRAFT AGENDA FOR THE MARCH 17, 2016 AIRPORT LAND USE COMMISSION MEETING:

Angela Shafer-Payne, Vice President, Operations, provided an overview of the draft agenda for the March 17, 2016 ALUC Meeting.

Chair Gleason requested that staff include the order in which the ALUCP's will be updated.

Board Member Alvarez stated that the City of San Diego has not adopted the Airport Land Use Compatibility Plan and recommended that the City of San Diego City Council be notified of the ALUCP process and requirements.

Chair Gleason requested that staff draft a letter for his signature to City Council as well as Civic San Diego. He also suggested that staff brief Council Member Zapf and her staff on the ALUCP process and requirements.

Board Member Boling requested that the Board be updated on the status of the notifications.

ACTION: Moved by Board Member Janney and seconded by Board Member Robinson to approve Items 5 and 6. Motion carried unanimously.

#### **BOARD BUSINESS**

#### 7. APPOINTMENT OF AND APPROVAL OF CONTRACT WITH GENERAL COUNSEL:

Chair Gleason made a motion to appoint Amy Gonzalez as General Counsel effective June 1, 2016 through June 30, 2017 with the following provisions:

- Base salary of \$235,825
- Senior executive standard benefits to include a car allowance of \$500 per month, participation in SDCERS retirement plan pursuant to plan provisions, Authority deferred compensation contribution of \$5,000 into a 401(a) account, paid time off, health and life insurance, holidays, and other employee fringe benefits.
- Employment is "at will" unless terminated by cause, death or disability, severance to be the amount of salary due for the remaining term of the contract.

He requested authorization for outside counsel, Rod Betts of Paul, Plevin, Sullivan, & Connaughton, to prepare the employment agreement and approve it as to form; and authorize the Board chair to execute the contract on behalf of the Authority.

Several Board members questioned the recommended termination, renewal and severance provisions.

Chair Gleason requested input from staff regarding the termination, renewal and severance provisions in the contract for the President/CEO, Chief Auditor, and General Counsel and a referral to the Executive Personnel and Compensation Committee for discussion.

RECOMMENDATION: Adopt Resolution No. 2016-0018, appointing the General Counsel and approving the contract with the General Counsel.

ACTION: Moved by Chair Gleason and seconded by Board Member Robinson to approve the recommendation. Motion carried by the following vote: YES – Alvarez, Boling, Cox, Gleason, Janney, Robinson, Sessom; NO – None; Absent – Desmond, Hubbs (Weighted Vote Points: YES – 76; NO – 0; ABSENT – 24)

**CLOSED SESSION:** The Board did not recess into Closed Session.

#### 8. PUBLIC EMPLOYEE EMPLOYMENT (GC 54957):

Title: General Counsel

NON-AGENDA PUBLIC COMMENT: None

DRAFT - Special Board and Executive/Finance Committee Minutes Monday, March 7, 2016 Page 5 of 4

#### **COMMITTEE MEMBER COMMENTS:** None

#### **ADJOURNMENT:**

The meeting was adjourned at 9:50 a.m. The next meeting of the Executive and Finance Committee will be held on Monday, April 4, 2016, at 9:00 a.m. in the Board Room at the San Diego International Airport, Administration Building, 3225 N. Harbor Drive, San Diego, CA 92101.

APPROVED BY A MOTION OF THE SAN DIEGO COUNTY REGIONAL AIRPORT AUTHORITY EXECUTIVE COMMITTEE THIS 4<sup>th</sup> DAY OF APRIL, 2016.

	TONY R. RUSSELL DIRECTOR OF CORPORATE & INFORMATION GOVERNANCE/AUTHORITY CLERK
APPROVED AS TO FORM:	
BRETON K. LOBNER GENERAL COUNSEL	

### SAN DIEGO COUNTY REGIONAL AIRPORT AUTHORITY Statements of Net Position as of February 29, 2016 (Unaudited)

#### **ASSETS**

	Feb	ruary
	2016	2015
Current assets:		
Cash and investments (1) Tenant lease receivable, net of allowance	\$ 59,929,224	\$ 82,614,356
of 2016: (\$182,983) and 2015: (\$55,857)	6,129,934	7,817,785
Grants receivable	8,013,355	3,608,289
Notes receivable-current portion	1,608,986	1,528,512
Prepaid expenses and other current assets	7,505,550	7,607,588
Total current assets	83,187,049	103,176,529
Cash designated for capital projects and other <sup>(1)</sup>	39,559,901	16,779,169
Restricted assets:		
Cash and investments:		
Bonds reserve (1)	58,680,922	56,518,459
Passenger facility charges and interest unapplied (1)	65,426,663	59,646,760
Customer facility charges and interest unapplied (1)	42,441,218	41,761,617
Commercial paper reserve <sup>(1)</sup>	12, 11,210	11,101,011
SBD Bond Guarantee (1)	4,000,000	4 000 000
Bond proceeds held by trustee (1)	· · ·	4,000,000
4.0	187,816,697	334,286,403
Commercial paper interest held by trustee <sup>(1)</sup> Passenger facility charges receivable	4 740 404	4 000 070
Customer facility charges receivable	4,749,121 4,177,788	4,202,970
OCIP insurance reserve	3,772,465	2,480,260 4,683,296
Total restricted assets	371,064,874	507,579,765
Noncurrent assets:		
Capital assets:		
Land and land improvements	83,598,181	71,081,846
Runways, roads and parking lots	590,461,113	570,133,534
Buildings and structures	1,117,193,176	1,042,820,643
Machinery and equipment	42,849,141	14,293,022
Vehicles	14,542,052	5,520,387
Office furniture and equipment	32,395,071	32,511,826
Works of art	8,103,463	2,628,973
Construction-in-progress	439,483,119	395,416,503
	2,328,625,315	2,134,406,733
Less accumulated depreciation	(786,402,156)	(710,336,414)
Total capital assets, net	1,542,223,159	1,424,070,319
Other assets:		
Notes receivable - long-term portion	35,686,541	37,346,758
Investments-long-term portion (1)	115,544,039	87,768,181
Net pension asset	-	6,518,235
Security deposit	349,943	500,367
Total other assets	151,580,523	132,133,541
Deferred outflows of resources:		
Deferred pension contributions	5,852,753	·
Total assets and deferred outflows of resources	\$ 2,193,468,258	\$ 2,183,739,323
		,:00,:00,020

<sup>(1)</sup> Total cash and investments, \$573,398,664 for 2016 and \$683,374,943 for 2015

### SAN DIEGO COUNTY REGIONAL AIRPORT AUTHORITY Statements of Net Position as of February 29, 2016 (Unaudited)

#### LIABILITIES AND NET POSITION

Current liabilities:         2016         2015           Accounts payable and accrued liabilities         \$ 48,297,936         \$ 54,496,798           Deposits and other current liabilities         7,492,156         5,101,365           Total current liabilities - payable from restricted assets:         Total current portion of long-term debt         11,090,000         10,695,000           Accrued interest on bonds         11,098,602         11,050,185           and commercial paper         10,984,602         21,745,185           Total liabilities payable from restricted assets         22,074,602         21,745,185           Revolving line of credit         38,705,000         44,884,000           Other long-term liabilities         5,951,374         13,437,407           Long term debt - bonds net of amortized premium         1,293,180,625         1,308,521,623           Total long-term liabilities         1,337,816,999         1,366,843,030           Total liabilities and deferred inflows of resources         8,167,978         7,448,186,378           Deferred inflows of resources:         1,415,681,693         1,448,186,378           Net Position:         379,235,088         385,918,074           Other restricted         182,893,473         173,306,279           Unrestricted:         39,559,901         22,469,458 <th></th> <th>Feb</th> <th>ruary</th> <th></th>		Feb	ruary	
Accounts payable and accrued liabilities         \$ 48,297,936         \$ 54,496,798           Deposits and other current liabilities         7,492,156         5,101,365           Total current liabilities         55,790,092         59,598,163           Current liabilities - payable from restricted assets:         Uniquent commercial payable from restricted assets         11,090,000         10,695,000           Accrued interest on bonds and commercial paper         10,984,602         11,050,185         11,050,185         10,745,185         10,745,185         10,745,185         10,745,185         10,745,185         10,745,185         10,745,185         10,745,185         10,745,185         10,745,185         10,745,185         10,745,185         10,745,185         10,745,185         10,745,185         10,745,185         10,745,185         10,745,185         10,745,185         10,745,185         10,745,185         10,745,185         10,745,185         10,745,185         10,745,185         10,745,185         10,745,185         10,745,185         10,745,185         10,745,185         10,745,185         10,745,185         10,745,185         10,745,185         10,745,185         10,745,185         10,745,185         10,745,185         10,745,185         10,745,185         10,745,185         10,745,185         10,745,185         10,745,185         10,745,185         10,745,185		2016		2015
Deposits and other current liabilities   7,492,156   5,101,365   Total current liabilities   55,790,092   59,598,163	Current liabilities:			
Deposits and other current liabilities         7,492,156         5,101,365           Total current liabilities         55,790,092         59,598,163           Current liabilities - payable from restricted assets:         Current portion of long-term debt         11,090,000         10,695,000           Accrued interest on bonds and commercial paper         10,984,602         11,050,185           Total liabilities payable from restricted assets         22,074,602         21,745,185           Long-term liabilities:         8         22,074,602         21,745,185           Long-term liabilities         38,705,000         44,884,000         44,884,000         44,884,000         44,884,000         44,884,000         44,884,000         44,884,000         44,884,000         44,884,000         44,884,000         44,884,000         44,884,000         44,884,000         44,884,000         44,884,000         44,884,000         44,884,000         44,884,000         44,884,000         44,884,000         44,884,000         44,884,000         44,884,000         44,884,000         44,884,000         44,884,000         44,884,000         44,884,000         44,884,000         44,884,000         44,884,000         44,884,000         44,884,000         44,884,000         44,884,000         44,884,000         44,884,000         44,884,000         44,884,000         44,884	Accounts payable and accrued liabilities	\$ 48,297,936	\$	54,496,798
Current liabilities - payable from restricted assets:           Current portion of long-term debt         11,090,000         10,695,000           Accrued interest on bonds and commercial paper         10,984,602         11,050,185           Total liabilities payable from restricted assets         22,074,602         21,745,185           Long-term liabilities:         8,705,000         44,884,000           Other long-term liabilities         5,951,374         13,437,407           Long term debt - bonds net of amortized premium         1,293,160,625         1,308,521,623           Total long-term liabilities         1,337,816,999         1,366,843,030           Total liabilities         1,415,681,693         1,448,186,378           Deferred inflows of resources:         8,167,978         -           Deferred pension investment gains         8,167,978         -           Total liabilities and deferred inflows of resources         \$1,423,849,671         \$1,448,186,378           Net Position:           Invested in capital assets, net of related debt         379,235,088         385,918,074           Other restricted         182,893,473         173,306,279           Unrestricted:         22,469,458           Designated         39,559,901         22,469,458           Undesignated <td< td=""><td>Deposits and other current liabilities</td><td>7,492,156</td><td></td><td>5,101,365</td></td<>	Deposits and other current liabilities	7,492,156		5,101,365
Current portion of long-term debt         11,090,000         10,695,000           Accrued interest on bonds and commercial paper         10,984,602         11,050,185           Total liabilities payable from restricted assets         22,074,602         21,745,185           Long-term liabilities:         \$2,074,602         21,745,185           Revolving line of credit         38,705,000         44,884,000           Other long-term liabilities         5,951,374         13,437,407           Long term debt - bonds net of amortized premium         1,293,160,625         1,308,521,623           Total long-term liabilities         1,337,816,999         1,366,843,030           Total liabilities         1,415,681,693         1,448,186,378           Deferred pension investment gains         8,167,978         -           Total liabilities and deferred inflows of resources         \$1,423,849,671         \$1,448,186,378           Net Position:         Invested in capital assets, net of related debt         379,235,088         385,918,074           Other restricted         182,893,473         173,306,279           Unrestricted:         Designated         39,559,901         22,469,458           Undesignated         167,930,125         153,859,138	Total current liabilities	55,790,092		59,598,163
Accrued interest on bonds and commercial paper 10,984,602 11,050,185 Total liabilities payable from restricted assets 22,074,602 21,745,185    Long-term liabilities: Revolving line of credit 38,705,000 44,884,000 Other long-term liabilities 5,951,374 13,437,407 13,437,407 14,293,160,625 1,308,521,623 1,009, term debt - bonds net of amortized premium 1,293,160,625 1,308,521,623 1,337,816,999 1,366,843,030 1,415,681,693 1,448,186,378    Deferred inflows of resources: Deferred pension investment gains 8,167,978 \$1,423,849,671 \$1,448,186,378    Net Position: Invested in capital assets, net of related debt 379,235,088 385,918,074 Other restricted 182,893,473 173,306,279 Unrestricted: Designated 39,559,901 22,469,458 Undesignated 167,930,125 153,859,138	Current liabilities - payable from restricted assets:			
and commercial paper         10,984,602         11,050,185           Total liabilities payable from restricted assets         22,074,602         21,745,185           Long-term liabilities:         8         22,074,602         21,745,185           Revolving line of credit         38,705,000         44,884,000         44,884,000         44,884,000         44,884,000         44,884,000         44,884,000         44,884,000         44,884,000         44,884,000         44,884,000         44,884,000         44,884,000         44,884,000         44,884,000         44,884,000         44,884,000         44,884,000         44,884,000         44,884,000         44,884,000         44,884,000         44,884,000         44,884,000         44,884,000         44,884,000         44,884,000         44,884,000         44,884,000         44,884,000         44,884,000         44,884,000         44,884,000         44,884,000         44,884,000         44,884,000         44,884,000         44,884,000         44,884,000         44,884,000         44,884,000         44,884,000         44,884,000         13,437,407         13,337,816,999         1,366,843,030         1,468,843,030         36,843,030         1,448,186,378         2,468,488         4,884,186,378         2,468,488         38,167,978         2,469,458         4,48,186,378         3,467,978         3,448,186,3	Current portion of long-term debt	11,090,000		10,695,000
Total liabilities payable from restricted assets         22,074,602         21,745,185           Long-term liabilities:         8,705,000         44,884,000           Other long-term liabilities         5,951,374         13,437,407           Long term debt - bonds net of amortized premium         1,293,160,625         1,308,521,623           Total long-term liabilities         1,337,816,999         1,366,843,030           Total liabilities         1,415,681,693         1,448,186,378           Deferred inflows of resources:           Deferred pension investment gains         8,167,978         -           Total liabilities and deferred inflows of resources         \$ 1,423,849,671         \$ 1,448,186,378           Net Position:           Invested in capital assets, net of related debt         379,235,088         385,918,074           Other restricted         182,893,473         173,306,279           Unrestricted:         Designated         39,559,901         22,469,458           Undesignated         167,930,125         153,859,138	Accrued interest on bonds			
Long-term liabilities:         Revolving line of credit       38,705,000       44,884,000         Other long-term liabilities       5,951,374       13,437,407         Long term debt - bonds net of amortized premium       1,293,160,625       1,308,521,623         Total long-term liabilities       1,337,816,999       1,366,843,030         Total liabilities       1,415,681,693       1,448,186,378         Deferred inflows of resources:         Deferred pension investment gains       8,167,978       -         Total liabilities and deferred inflows of resources       \$ 1,423,849,671       \$ 1,448,186,378         Net Position:         Invested in capital assets, net of related debt       379,235,088       385,918,074         Other restricted       182,893,473       173,306,279         Unrestricted:       20,949,458         Designated       39,559,901       22,469,458         Undesignated       167,930,125       153,859,138	and commercial paper	10,984,602		11,050,185
Revolving line of credit       38,705,000       44,884,000         Other long-term liabilities       5,951,374       13,437,407         Long term debt - bonds net of amortized premium       1,293,160,625       1,308,521,623         Total long-term liabilities       1,337,816,999       1,366,843,030         Total liabilities       1,415,681,693       1,448,186,378         Deferred inflows of resources:         Deferred pension investment gains       8,167,978       -         Total liabilities and deferred inflows of resources       \$ 1,423,849,671       \$ 1,448,186,378         Net Position:         Invested in capital assets, net of related debt       379,235,088       385,918,074         Other restricted       182,893,473       173,306,279         Unrestricted:       39,559,901       22,469,458         Undesignated       39,559,901       22,469,458         Undesignated       167,930,125       153,859,138	Total liabilities payable from restricted assets	22,074,602		21,745,185
Other long-term liabilities       5,951,374       13,437,407         Long term debt - bonds net of amortized premium       1,293,160,625       1,308,521,623         Total long-term liabilities       1,337,816,999       1,366,843,030         Total liabilities       1,415,681,693       1,448,186,378         Deferred inflows of resources:         Deferred pension investment gains       8,167,978       -         Total liabilities and deferred inflows of resources       \$ 1,423,849,671       \$ 1,448,186,378         Net Position:         Invested in capital assets, net of related debt       379,235,088       385,918,074         Other restricted       182,893,473       173,306,279         Unrestricted:       20,469,458         Designated       39,559,901       22,469,458         Undesignated       167,930,125       153,859,138	Long-term liabilities:			
Long term debt - bonds net of amortized premium       1,293,160,625       1,308,521,623         Total long-term liabilities       1,337,816,999       1,366,843,030         Total liabilities       1,415,681,693       1,448,186,378         Deferred inflows of resources:         Deferred pension investment gains       8,167,978       -         Total liabilities and deferred inflows of resources       \$ 1,423,849,671       \$ 1,448,186,378         Net Position:         Invested in capital assets, net of related debt       379,235,088       385,918,074         Other restricted       182,893,473       173,306,279         Unrestricted:       39,559,901       22,469,458         Undesignated       39,559,901       22,469,458         Undesignated       167,930,125       153,859,138	Revolving line of credit	38,705,000		44,884,000
Total long-term liabilities         1,337,816,999         1,366,843,030           Total liabilities         1,415,681,693         1,448,186,378           Deferred inflows of resources:           Deferred pension investment gains         8,167,978         -           Total liabilities and deferred inflows of resources         1,423,849,671         \$ 1,448,186,378           Net Position:           Invested in capital assets, net of related debt         379,235,088         385,918,074           Other restricted         182,893,473         173,306,279           Unrestricted:         39,559,901         22,469,458           Undesignated         167,930,125         153,859,138	Other long-term liabilities	5,951,374		
Deferred inflows of resources:         8,167,978         -           Deferred pension investment gains         8,167,978         -           Total liabilities and deferred inflows of resources         \$ 1,423,849,671         \$ 1,448,186,378           Net Position:         Invested in capital assets, net of related debt         379,235,088         385,918,074           Other restricted         182,893,473         173,306,279           Unrestricted:         39,559,901         22,469,458           Undesignated         167,930,125         153,859,138	Long term debt - bonds net of amortized premium	 1,293,160,625		1,308,521,623
Deferred inflows of resources:           Deferred pension investment gains         8,167,978         -           Total liabilities and deferred inflows of resources         \$ 1,423,849,671         \$ 1,448,186,378           Net Position:           Invested in capital assets, net of related debt         379,235,088         385,918,074           Other restricted         182,893,473         173,306,279           Unrestricted:         39,559,901         22,469,458           Undesignated         167,930,125         153,859,138	Total long-term liabilities			
Deferred pension investment gains         8,167,978         -           Total liabilities and deferred inflows of resources         \$ 1,423,849,671         \$ 1,448,186,378           Net Position:         Invested in capital assets, net of related debt         379,235,088         385,918,074           Other restricted         182,893,473         173,306,279           Unrestricted:         39,559,901         22,469,458           Undesignated         167,930,125         153,859,138	Total liabilities	 1,415,681,693		1,448,186,378
Net Position:         Invested in capital assets, net of related debt         379,235,088         385,918,074           Other restricted         182,893,473         173,306,279           Unrestricted:         39,559,901         22,469,458           Undesignated         167,930,125         153,859,138	Deferred inflows of resources:			
Net Position:         Invested in capital assets, net of related debt       379,235,088       385,918,074         Other restricted       182,893,473       173,306,279         Unrestricted:       39,559,901       22,469,458         Undesignated       167,930,125       153,859,138	Deferred pension investment gains	8,167,978		_
Invested in capital assets, net of related debt       379,235,088       385,918,074         Other restricted       182,893,473       173,306,279         Unrestricted:       39,559,901       22,469,458         Undesignated       167,930,125       153,859,138	Total liabilities and deferred inflows of resources	\$ 1,423,849,671		1,448,186,378
Other restricted       182,893,473       173,306,279         Unrestricted:       39,559,901       22,469,458         Undesignated       167,930,125       153,859,138	Net Position:			
Other restricted       182,893,473       173,306,279         Unrestricted:       39,559,901       22,469,458         Undesignated       167,930,125       153,859,138	Invested in capital assets, net of related debt	379,235,088		385,918,074
Designated       39,559,901       22,469,458         Undesignated       167,930,125       153,859,138		182,893,473		173,306,279
Undesignated167,930,125153,859,138	Unrestricted:			
	Designated	39,559,901		, ,
Total Net Position \$ 769,618,587 \$ 735,552,949	Undesignated			153,859,138
	Total Net Position	\$ 769,618,587	\$	735,552,949

## SAN DIEGO COUNTY REGIONAL AIRPORT AUTHORITY Statements of Revenues, Expenses, and Changes in Net Position For the Eight Months Ended February 29, 2016 and 2015 (Unaudited)

			Variance Favorable	%	Prior
0	Budget	Actual	(Unfavorable)	Change	Year
Operating revenues:					
Aviation revenue:	<b>A</b> 40 404 407	<b>A</b> 40 400 450	Ф 000 000		
Landing fees	\$ 16,124,467	\$ 16,423,159	\$ 298,692	2%	\$ 15,636,112
Aircraft parking fees	1,916,868	1,806,076	(110,792)	(6)%	1,819,274
Building rentals	35,471,679	35,342,534	(129,145)	(0)%	33,606,221
Security surcharge	18,456,540	17,653,991	(802,549)	(4)%	17,686,624
CUPPS Support Charges	804,352	804,360	8	0%	751,780
Other aviation revenue	1,057,231	1,071,735	14,504	1%	1,052,589
Terminal rent non-airline	951,531	587,531	(364,000)	(38)%	819,839
Terminal concessions	13,953,197	15,341,097	1,387,900	10%	14,092,882
Rental car license fees	16,556,166	17,141,011	584,845	4%	16,817,652
Rental car center cost recovery	-	200,033	200,033	-	· · ·
License fees other	3,052,218	2,889,742	(162,476)	(5)%	2,916,912
Parking revenue	25,653,659	28,359,985	2,706,326	11%	25,572,513
Ground transportation permits and citations	2,851,195	3,540,287	689,092	24%	2,120,728
Ground rentals	7,898,098	8,955,727	1,057,629	13%	7,562,428
Grant reimbursements	194,400	195,130	730	0%	194,330
Other operating revenue	315,536	561,537	246,001	78%	464,123
Total operating revenues	145,257,137	150,873,935	5,616,798	4%	141,114,007
0				-	
Operating expenses: Salaries and benefits	00 000 507	07.040.000	4.040.00=		
	28,923,597	27,612,692	1,310,905	5%	30,635,850
Contractual services	24,698,045	24,084,901	613,144	2%	19,635,618
Safety and security	16,666,166	16,130,608	535,558	3%	15,843,245
Space rental	6,952,326	6,891,279	61,047	1%	6,957,009
Utilities	8,319,530	7,912,255	407,275	5%	7,162,309
Maintenance	9,735,697	9,672,651	63,046	1%	8,637,945
Equipment and systems	353,946	357,090	(3,144)	(1)%	138,326
Materials and supplies	277,755	324,159	(46,404)	(17)%	252,793
Insurance	881,651	631,797	249,854	28%	708,690
Employee development and support	881,185	751,710	129,475	15%	562,607
Business development	1,873,647	1,228,368	645,279	34%	1,672,631
Equipment rentals and repairs	2,522,315	1,824,557	697,758	28%	1,516,967
Total operating expenses	102,085,860	97,422,067	4,663,793	5%	93,723,990
Total apprating revenues	445.057.407	450.070.005		_	
Total operating evenues	145,257,137	150,873,935	5,616,798	4%	141,114,007
Total operating expenses	102,085,860	97,422,067	4,663,793	_ 5% _	93,723,990
Income from operations	43,171,277	53,451,868	10,280,591	24%	47,390,017
Depreciation	53,881,315	53,881,316	(1)	0%	53,501,217
Operating income (loss)	(10,710,038)	(429,448)	10,280,592		(6,111,200)
				-	(0,1.1,100)
Nonoperating revenue (expenses):					
Passenger facility charges	24,641,127	26,079,381	1,438,254	6%	24,613,077
Customer facility charges (Rental Car Center)	21,436,393	21,826,908	390,515	2%	20,661,915
Quieter Home Program	(2,116,447)	(2,383,112)	(266,665)	(13)%	(1,817,612)
Interest income	3,264,177	4,235,109	970,932	30%	3,894,796
BAB interest rebate	3,087,479	3,099,802	12,323	0%	3,087,312
Interest expense	(36,791,463)	(39,585,367)	(2,793,904)	(8)%	(41,643,018)
Bond amortization	2,838,667	2,838,667	-	0%	2,895,969
Other nonoperating income (expenses)	(6,667)	908,389	915,056	-	(7,798)
Nonoperating revenue, net	16,353,266	17,019,777	666,511	4%	11,684,641
Change in net position before capital grant contributions	5,643,228	16,590,329	10,947,103	194%	5,573,441
Capital grant contributions	11,479,603	10,283,503	(1,196,100)	(10)%	2,963,084
Change in net position	\$ 17,122,831	\$ 26,873,832	\$ 9,751,001	57%	\$ 8,536,525
					,

### SAN DIEGO COUNTY REGIONAL AIRPORT AUTHORITY Statements of Revenues, Expenses, and Changes in Net Position For the Month Ended February 29, 2016 (Unaudited)

			Variance	0/	Delan
	Rudget	Actual	Favorable (Unfavorable)	% Change	Prior Year
Operating revenues:	Budget	Actual	(Offiavorable)	Change	Teal
Aviation revenue:					
Landing fees	\$ 1,748,097	\$ 1,896,565	\$ 148,468	8%	\$ 1,685,917
Aircraft parking Fees	239,608	219,234	(20,374)	(9)%	208,911
	4,427,004	4,460,169	33,165	1%	4,193,479
Building rentals	2,307,068	2,304,405	(2,663)	(0)%	
Security surcharge	100,544	100,545	(2,003)	0%	2,210,825
CUPPS Support Charges	132,100	· ·	EOE	, 0%	93,750
Other aviation revenue		132,695	595		130,672
Terminal rent non-airline	119,291	110,440	(8,851)	(7)%	102,767
Terminal concessions	1,610,835	1,761,555	150,720	9%	1,491,928
Rental car license fees	1,991,795	2,077,238	85,443	4%	2,140,073
Rental car center cost recovery	-	147,654	147,654	-	-
License fees other	348,862	340,997	(7,865)	(2)%	312,626
Parking revenue	2,701,933	3,057,320	355,387	13%	2,860,957
Ground transportation permits and citations	306,412	394,415	88,003	29%	173,624
Ground rentals	948,078	1,529,260	581,182	61%	1,046,766
Grant reimbursements	22,400	23,200	800	4%	22,400
Other operating revenue	39,441	119,798	80,357	204%	53,533
Total operating revenues	17,043,468	18,675,490	1,632,022	10%	16,728,228
0					
Operating expenses:	0.540.004	2.452.000	00.005	00/	0.000.000
Salaries and benefits	3,516,894	3,453,869	63,025	2%	3,662,006
Contractual services	3,273,007	3,503,894	(230,887)	(7)%	2,274,677
Safety and security	2,040,512	2,188,736	(148,224)	(7)%	1,792,464
Space rental	869,046	868,302	744	0%	867,545
Utilities	849,199	895,314	(46,115)	(5)%	342,404
Maintenance	1,122,956	1,102,226	20,730	2%	1,299,826
Equipment and systems	61,809	49,913	11,896	19%	22,951
Materials and supplies	33,403	32,163	1,240	4%	17,656
Insurance	110,207	78,592	31,615	29%	88,586
Employee development and support	130,947	95,927	35,020	27%	109,760
Business development	218,418	154,536	63,882	29%	193,877
Equipment rentals and repairs	316,842	303,352	13,490	4%	487,243
Total operating expenses	12,543,240	12,726,824	(183,584)	(1)%	11,158,995
<b>D</b> 444 5 8	0.074.000	0.074.000			0.077.404
Depreciation	6,871,808	6,871,808	4 440 420	- C40/	6,677,181
Operating income (loss)	(2,371,580)	(923,142)	1,448,438	61%	(1,107,948)
Nonoperating revenue (expenses):					
Passenger facility charges	3,794,544	5,215,969	1,421,425	37%	4,935,403
	2,663,982	2,631,785	- (32,197)	(1)%	2,548,267
Customer facility charges (Rental Car Center)	(278,266)		(125,924)	(45)%	
Quieter Home Program		(404,190)		130%	(305,731)
Interest income	374,521	862,681 385,851	488,160		508,123
BAB interest rebate	385,935	•	(84)	-	385,851
Interest expense	(5,623,821)	(5,160,402)	463,419	8%	(4,906,192)
Bond amortization cost	352,694	352,694 305,635	700.000	0%	359,942
Other nonoperating income (expenses)	(833)	725,235	726,068	4700/	(455,165)
Nonoperating revenue, net	1,668,756	4,609,623	2,940,867	176%	3,070,498
Change in net position before capital grant contribution	(702,824)	3,686,481	4,389,305	(625)% 3449/	1,962,550
Capital grant contributions	18,750	\$3,330	\$ 4,453,885	344% <b>651</b> %	27,169 <b>\$ 1,989,719</b>
Change in net position	\$ (684,074)	\$ 3,769,811	φ 4,400,000	03176	\$ 1,989,719

C;\Users\\goodbod\AppDala\Roaming\OpenTex\OTEdi\LEC\_ECMS\c10328507\{Income Statement Feb 16.xlsx|OperationsFinal Mo Only



# San Diego County Regional Airport Authority Authority Detail Income Statement - Supplemental Schedule

Print Date: 3/9/2016
Print Time: 1:12:48PM
Report ID: GL0012

For the eight months ended February 29, 2016

(Unaudited)

			Manth to Date					4		
	Budget	Actual	Variance Variance Favorable (Unfavorable)	Variance Percent	Prior Year Actual	Budget	Actual	- rear to Date Variance Favorable (Unfavorable)	Variance Percent	Prior Year Actual
Landing Fees 41112 - Landing Fees - Signatory	\$1,752,024	\$1,900,394	\$148,370	80	\$1,703,933	\$16,300,708	\$16,535,582	\$234.874	~	\$15.864.059
41113 - Landing Fee Rebate	(3,927)	(3,829)	26	2	(18,016)	(176,241)	(112,423)	63,818	36	(227,947)
Total Landing Fees	1,748,097	1,896,565	148,467	8	1,685,917	16,124,467	16,423,159	298,692	2	15,636,112
Aircraft Parking Fees 41150 - Terminal Aircraft Parking	203,441	194,400	(9,042)	(4)	191,503	1,627,529	1,555,196	(72,333)	(4)	1,523,316
41155 - Remote Aircraft Parking	36,167	24,834	(11,333)	(31)	17,409	289,339	250,880	(38,458)	(13)	295,958
Total Aircraft Parking Fees	239,609	219,234	(20,375)	(6)	208,912	1,916,868	1,806,077	(110,791)	(9)	1,819,274
Building and Other Rents 41210 - Terminal Rent	4,373,048	4,406,141	33,093	~	4,131,534	34,997,056	34,856,110	(140,946)	0	33,139,011
41215 - Federal Inspection Services	53,955	54,028	73	0	61,943	474,623	486,424	11,801	2	467,210
Total Building and Other Rents	4,427,004	4,460,169	33,165	  -	4,193,477	35,471,679	35,342,534	(129,145)	0	33,606,221
Security Surcharge	563 217	561 320	(1,897)	c	548 034	4 505 733	A 343 850	(101 874)	S	4 384 575
41320 - Terminal Security Charge	1,743,851	1,743,085	(997)	0	1,662,794	13,950,807	13,340,132	(610,675)	<del>.</del> 4	13,302,352
Total Security Surcharge	2,307,068	2,304,405	(2,663)	0	2,210,825	18,456,540	17,653,991	(802,549)	(4)	17,686,624
CUPPS Support Charges 41400 - CUPPS Support Charges	100,544	100,545	-	. 0	93,750	804,352	804,360	œ	0	751,780
Total CUPPS Support Charges	100,544	100,545	-	0	93,750	804,352	804,360	ω	0	751,780
Other Aviation Revenue	13.149	13.744	595	5	11.721	105.623	120.127	14.505	4	100.981
43105 - New Capital Recovery	118,951	118,951	0	0	118,951	951,608	951,608	0	0	951,608
Total Other Aviation Revenue	132,100	132,695	295	0	130,672	1,057,231	1,071,735	14,505	-	1,052,589
Non-Airline Terminal Rents 45010 - Terminal Rent - Non-Airline	119,291	110,440	(8,851)	(2)	102,767	951,531	587,531	(364,000)	(38)	819,839
Total Non-Airline Terminal Rents	119,291	110,440	(8,851)	  E	102,767	951,531	587,531	(364,000)	(38)	819,839

# Page 2 of 10

# Authority Detail Income Statement - Supplemental Schedule San Diego County Regional Airport Authority

Print Date: 3/9/2016
Print Time: 1:12:48PM
Report ID: GL0012

For the eight months ended February 29, 2016

(Unaudited)

			Month to Date					Year to Date		
	Budget	Actual	Favorable (Unfavorable)	Variance Percent	Prior Year Actual	Budget	Actual	Favorable (Unfavorable)	Variance Percent	Prior Year Actual
Concession Revenue					٠					
45111 - Term Concessions-Food & Bev	\$630,392	\$692,434	\$62,042	9	\$640,564	\$5,560,654	\$6,366,257	\$805,603	14	\$5,595,513
45112 - Terminal Concessions - Retail	426,499	470,764	44,265	10	418,511	3,848,452	4,112,825	264,374	7	3,774,890
45113 - Term Concessions - Other	221,802	274,131	52,329	24	212,121	1,853,880	2,242,353	388,473	21	2,150,011
45114 - Term Concessions Space Rents	77,721	71,170	(6,551)	(8)	80,709	621,770	570,313	(51,457)	(8)	623,114
45115 - Term Concessions Cost Recovery	92,419	91,198	(1,221)	Ξ	98,823	739,349	693,911	(45,438)	(9)	628,187
45116 - Rec Distr Center Cost Recovery	125,102	123,724	(1,379)	£)	4,740	1,000,818	992,406	(8,412)	(£)	993,659
45117 - Concessions Marketing Program	36,900	38,134	1,233	က	36,460	328,274	363,032	34,758	7	327,508
45120 - Rental car license fees	1,991,795	2,077,238	85,442	4	2,140,073	16,556,166	17,141,011	584,845	4	16,817,652
45121 - Rental Car Center Cost Recover	0	147,654	147,654	0	0	0	200,033	200,033	0	0
45130 - License Fees - Other	348,862	340,997	(7,865)	(2)	312,626	3,052,218	2,889,742	(162,476)	(2)	2,916,912
Total Concession Revenue	3,951,492	4,327,443	375,950	10	3,944,627	33,561,582	35,571,884	2,010,302	9	33,827,446
Parking and Ground Transportat										
45210 - Parking	2,701,933	3,057,320	355,387	13	2,860,957	25,653,659	28,359,985	2,706,326	7	25,572,513
45220 - AVI fees	294,146	356,520	62,374	21	149,781	2,178,399	2,444,510	266,111	12	1,144,708
45240 - Ground Transportation Pe	8,611	33,872	25,261	293	11,436	618,634	940,281	321,647	52	887,975
45250 - Citations	3,655	4,023	368	10	12,407	54,162	155,496	101,335	187	88,045
Total Parking and Ground Transportat	3,008,346	3,451,736	443,390	15	3,034,580	28,504,853	31,900,272	3,395,419	12	27,693,241
Ground Rentals	040	70000	101	2	020 020	4 000	0 000 150	4 025 055	7	7 669 900
45310 - Ground Kental - Fixed 45320 - Ground Rental - Percenta	0,000	0,358,20,1	001,100	5 0	8,887	0 0 0 0 0 0 0 0 0 0 0 0 0 0 0 0 0 0 0 0	22,574	22,574	20	9,029
Total Ground Rentals	948,078	1,529,261	581,182	61	1,046,767	7,898,098	8,955,726	1,057,629	13	7,562,428
Grant Reimbursements 45410 - TSA Reimbursements	22,400	23,200	800	4	22,400	194,400	195,130	730	0	194,330
Total Grant Reimbursements	22,400	23,200	800	4	22,400	194,400	195,130	730	  • 	194,330

# Page 3 of 10

Authority Detail Income Statement - Supplemental Schedule For the eight months ended February 29, 2016 San Diego County Regional Airport Authority

Print Date: 3/9/2016 Print Time: 1:12:48PM Report ID: GL0012

(Unaudited)

		111111111111111111111111111111111111111	Month to Date					Year to Date		
			Variance Favorable	Variance	Prior Year			Variance Favorable	Variance	Prior Year
	Budget	Actual	(Unfavorable)	Percent	Actual	Budget	Actual	(Unfavorable)	Percent	Actual
Other Operating Revenue										
45510 - Finger Printing Fee	\$7,574	\$14,482	\$6,908	91	\$8,311	\$60,591	\$134,923	\$74,332	123	\$61,328
45520 - Utilities Reimbursements	18,476	18,416	(61)	0	14,686	147,812	147,327	(485)	0	117,491
45530 - Miscellaneous Other Reve	5,417	65,215	59,798	1,104	7,995	43,333	93,127	49,793	115	85,434
45540 - Service Charges	6,250	6)208	3,259	52	14,919	50,000	65,828	15,828	32	166,186
45570 - FBO Landing Fees	1,725	12,175	10,450	909	5,622	13,800	112,012	98,212	712	17,684
45580 - Equipment Rental	0	0	0	0	2,000	0	8,320	8,320	0	16,000
Total Other Operating Revenue	39,442	119,797	80,355	204	53,534	315,536	561,536	246,000	78	464,123
Total Operating Revenue	17,043,471	18,675,489	1,632,018	10	16,728,227	145,257,137	150,873,935	5,616,799	4	141,114,009
Personnel Expenses										
Salaries										
51110 - Salaries & Wages	2,585,627	2,205,772	379,855	15	2,051,077	21,521,761	17,602,077	3,919,684	18	16,482,174
51210 - Paid Time Off	0	179,183	(179,183)	0	135,450	0	1,741,093	(1,741,093)	0	1,675,990
51220 - Holiday Pay	0	53,498	(53,498)	0	50,745	0	664,991	(664,991)	0	604,011
51240 - Other Leave With Pay	0	8,390	(8,390)	0	9,070	0	78,683	(78,683)	0	67,923
51250 - Special Pay	0	43,617	(43,617)	0	27,233	0	528,037	(528,037)	0	260,690
Total Salaries	2,585,627	2,490,460	95,167	4	2,273,573	21,521,761	20,614,881	906,879	4	19,390,788
52110 - Overtime	58,959	53,646	5,313	6	64,334	471,665	462,554	9,111	2	561,599

# Print Time: 1:12:48PM Print Date: 3/9/2016

Report ID: GL0012

# Authority Detail Income Statement - Supplemental Schedule San Diego County Regional Airport Authority For the eight months ended February 29, 2016

(Unaudited)

**Prior Year** (32) (177,231) (526,725)(1,938,642)(1,938,348)60,918 17,674 (67,086)(1,205,254)(480,285)(1,685,538) (241,635) (107,859) 238 141,919 26,153 23,852 72,043 14,834,074 67 ,948,039 401,540 3,896,000 4,080,952 ,628,250 195,724 Actual \$1,395,227 Variance Percent (82) (76) 48 0 (5) 0 000 0 2 8 0 0 12 0 5 (Unfavorable) (2,092)(200)(3,586)(19,562)(40,413)257,476 383,893 (3,137,989)(34,398)(28,260)5,594 82,544 16,059 208,039) 98,333 161,933 1,488 88,988 378,665 15,130 (2,880,513)500 2,169,325 2,168,720 Favorable \$107,948 1,877 ,054,480 52,227 Year to Date Variance (500)(670,469)(927,945)(98,333) (1,488)2,092 (2,169,325),773,055 19,562 40,413 (257,476)(226,539) (161,933) (2,168,720)118,789 25,208 62,048 76,849 ,671,600 486,805) 34,398 28,260 204,885 \$1,465,333 2,598,328 10,118,727 Actual (3,808,458)(434,579)220,015 ,955,599 383,893 (3,808,458)(434,579)000 0 27,085 67,643 73,263 ,687,659 207,777 2,976,993 11,173,207 \$1,573,281 Budget (10) (59,615)(33,279)(15,488)(21) Prior Year (18,354)(67,121) (142, 193)0 (177,519)(177,505)245,208 50,192 (201,807)9,002 113,655 1,770,528 1,717 303,573 24,753 3,004 7,504 517,651 304,763 \$172,735 16,771 Actual Variance Percent (84) (78) 44 (21)  $\mathbb{S}$ 00 0 0 0 9 2 5 0 0 0 42 13 8 (Unfavorable) (11,064)(451)Month to Date (650)(385, 121)(22,995)(763)(1,960)10,330) 25,115 45,975 83,944 29,702 (355,419) 12,693 1,355 451 2,645 245,693 48,837 592 (51,877)245,089 10,371 166 557 Favorable Variance (73,358)(29,015)(12,693)(1,355)(451)(29,702)(40,946)(103,060)1,960 (245,693) (245,089)210,400 14,512 10,330 3,220 9,808 142,560 ,298,855 26,231 7,864 451 \$187,622 334,431 51,877 Actual 24,883 383,268 3,386 8,455 9,158 45,975 (458,479)(52,010)0 (52,010)0 0 0 0 467,675 (458,479)210,957 1,382,799 \$200,165 28,877 Budget Total MM&JS Labor/Burden/OH Recharge Total QHP Labor/Burden/OH Recharge Total Cap Labor/Burden/OH Recharge 54312 - GABS 68 -Non-funded Retirement 54135 - Workers Comp Incident Expense MM&JS Labor/Burden/OH Recharge 54535 - MM & JS Burden Recharge 54120 - Unemployment Insurance-S QHP Labor/Burden/OH Recharge 54130 - Workers Compensation Ins Cap Labor/Burden/OH Recharge 54530 - MM & JS Labor Recharge 54320 - Amortization of Retireme 54515 - Capitalized Burden Rech 54510 - Capitalized Labor Recha 54525 - QHP Burden Recharge 54520 - QHP Labor Recharge 54526 - QHP OH Contra Acct 54531 - Joint Studies - Labor 54536 - Maintenance-Burden 54250 - Short Term Disability 54210 - Medical Insurance 54430 - Accrued Vacation 54220 - Dental Insurance 54230 - Vision Insurance 54410 - Taxable Benefits 54240 - Life Insurance 54310 - Retirement 54599 - OH Contra 54110 - FICA Tax **Total Benefits** 54315 - Retiree Benefits

Data Date: 3/8/2016 4:23:13PM

DataSource: ARP

# Page 5 of 10

Authority Detail Income Statement - Supplemental Schedule For the eight months ended February 29, 2016 San Diego County Regional Airport Authority

Print Date: 3/9/2016 Print Time: 1:12:48PM Report ID: GL0012

(Unaudited)

			Month to Date					Vector 12		
			Variance Favorable	Variance	Prior Year		·	Variance Eavorable	Variance	Prior Year
	Budget	Actual	(Unfavorable)	Percent	Actual	Budget	Actual	(Unfavorable)	Percent	Actual
Total Personnel Expenses	3,516,896	3,453,866	63,030	2	3,662,002	28,923,596	27,612,692	1,310,904	2	30,635,850
Non-Personnel Expenses										
Contract Services										
61100 - Temporary Staffing	\$11,403	\$37,693	\$(26,290)	(231)	\$36,657	\$75,535	\$237,087	\$(161,552)	(214)	\$288,052
61110 - Auditing Services	0	2,500	(2,500)	0	0	125,000	141,949	(16,949)	(14)	125,000
61120 - Legal Services	97,917	39,000	58,917	09	69,500	783,333	150,488	632,846	25	295,138
61130 - Services - Professional	738,077	1,183,633	(445,556)	(09)	431,210	7,242,592	7,951,776	(709,184)	(10)	4,801,629
61150 - Outside Svs - Other	298,443	293,486	4,957	2	271,661	2,454,869	2,225,549	229,319	တ	1,800,361
61160 - Services - Custodial	2,081,328	1,932,584	148,744	7	1,532,457	14,380,858	13,757,185	623,672	4	12,434,291
61190 - Receiving & Dist Cntr Services	131,179	129,019	2,160	2	130,292	1,049,432	1,043,894	5,538	_	1,031,421
61990 - OH Contra	0	(114,020)	114,020	0	(197,099)	0	(1,423,027)	1,423,027	0	(1,140,274)
61998 - Capital Proj OH Alloc Co	(85,340)	0	(85,340)	(100)	0	(1,413,574)	0	(1,413,574)	(100)	0
Total Contract Services	3,273,007	3,503,895	(230,888)	(2)	2,274,678	24,698,045	24,084,902	613,143	2	19,635,618
Safety and Security			٠							
61170 - Services - Fire, Police,	476,135	628,084	(151,950)	(32)	448,515	3,809,077	4,029,038	(219,961)	(9)	3,616,361
61180 - Services - SDUPD-Harbor	1,335,211	1,314,874	20,336	2	1,123,734	11,023,761	10,122,787	900,974	00	10,416,613
61185 - Guard Services	229,166	245,777	(16,611)	<u>(</u>	220,216	1,833,328	1,978,783	(145,455)	(8)	1,810,271
Total Safety and Security	2,040,512	2,188,736	(148,224)	  E	1,792,465	16,666,167	16,130,609	535,558	  က	15,843,245
Space Rental										
62100 - Rent	869,046	868,302	744	0	867,545	6,952,326	6,891,279	61,047	_	6,957,009
Total Space Rental	869,046	868,302	744	0	867,545	6,952,326	6,891,279	61,047	  - 	6,957,009
Utilities										
63100 - Telephone & Other Commun	35,674	11,859	23,815	29	31,359	284,006	264,843	19,163	7	257,196
63110 - Utilities - Gas & Electr	750,515	821,413	(70,899)	6)	253,774	7,405,248	7,005,639	399,609	5	6,337,630
63120 - Utilities - Water	63,010	62,043	296	2	57,271	630,276	641,773	(11,497)	(2)	567,483
Total Utilities	849,198	895,315	(46,117)	(2)	342,404	8,319,530	7,912,255	407,275	2	7,162,308

# Page 6 of 10

# Authority Detail Income Statement - Supplemental Schedule For the eight months ended February 29, 2016 San Diego County Regional Airport Authority

Print Date: 3/9/2016
Print Time: 1:12:48PM
Report ID: GL0012

(Unaudited)

			- Month to Date					Year to Date		
			Variance					Variance		
	Budget	Actual	Favorable (Unfavorable)	Variance Percent	Prior Year Actual	Budget	Actual	Favorable (Unfavorable)	Variance Percent	Prior Year Actual
Maintenance										
64100 - Facilities Supplies	\$84,134	\$67,882	\$16,251	. 19	\$56,233	\$678,142	\$588,312	\$89,830	13	\$522,107
64110 - Maintenance - Annual R	869,822	807,841	61,981	7	542,575	7,566,555	7,212,188	354,367	5	6,218,807
64122 - Contractor Labor	0	0	0	0	0	0	0	0	0	81
64123 - Contractor Burden	0	0	0	0	0	0	0	0	0	102
64124 - Maintenance-Overhead	0	0	0	0	80	0	(47)	47	0	512
64125 - Major Maintenance - Mat	137,000	200,458	(63,458)	(46)	706,057	1,069,000	1,212,183	(143,183)	(13)	1,600,330
64127 - Contract Overhead (co	0	0	0	0	0	0	394	(394)	0	91
64130 - Remediation	0	0	0	0	9,094	0	0	0	0	9,094
64140 - Refuse & Hazardous Waste	32,000	26,046	5,954	19	(14,213)	422,000	659,621	(237,621)	(99)	286,821
Total Maintenance	1,122,956	1,102,227	20,729	2	1,299,825	9,735,697	9,672,650	63,047	  - 	8,637,944
Equipment and Systems						4				
65100 - Equipment & Systems	64,742	50,070	14,672	23	22,968	378,727	358,473	20,254	2	139,070
65101 - OH Contra	(2,933)	(157)	(2,776)	(92)	(17)	(24,781)	(1,383)	(23,398)	(94)	(744)
Total Equipment and Systems	61,809	49,912	11,896	19	22,951	353,946	357,090	(3,144)	(£)	138,326
Materials and Supplies										
65110 - Office & Operating Suppl	29,455	10,207	19,248	92	11,526	236,783	260,451	(23,668)	(10)	237,073
65120 - Safety Equipment & Suppl	6,097	21,537	(15,441)	(253)	7,326	61,147	70,919	(9,772)	(16)	31,651
65130 - Tools - Small	1,250	365	885	71	543	10,000	8,731	1,269	13	6,769
65199 - OH Contra	(3,400)	54	(3,454)	(102)	(1,738)	(30,175)	(15,942)	(14,233)	(47)	(22,700)
Total Materials and Supplies	33,401	32,164	1,237	4	17,658	277,755	324,159	(46,404)	(17)	252,792
Insurance										
67170 - Insurance - Property	67,268	37,184	30,084	45	50,525	538,143	297,471	240,671	45	404,197
67171 - Insurance - Liability	17,254	17,254	0	0	17,254	138,029	138,029	0	0	138,029
67172 - Insurance - Public Offic	12,680	11,771	910	7	11,424	101,442	95,115	6,327	9	91,389
67173 - Insurance Miscellaneous	13,005	12,384	620	2	9,384	104,037	101,182	2,855	က	75,075
Total Insurance	110,206	78,593	31,614	-   53 	88,586	881,651	631,798	249,853	78	708,690

# Page 7 of 10

# Authority Detail Income Statement - Supplemental Schedule For the eight months ended February 29, 2016 San Diego County Regional Airport Authority

Print Date: 3/9/2016 Print Time: 1:12:48PM Report ID: GL0012

(Unaudited)

	Budget	Actual	Month to Date Variance Favorable (Unfavorable)	Variance Percent	Prior Year Actual	Budget	Actual	Year to Date Variance Favorable (Unfavorable)	Variance	Prior Year Actual
Employee Development and Suppo						,				
66120 - Awards - Service	\$6,500	\$620	\$5,880	06	\$(12,154)	\$55,300	\$17,819	\$37,481	89	\$(2,023)
66130 - Book & Periodicals	5,418	4,968	450	∞	4,831	49,402	34,714	14,688	30	37,706
66220 - Permits/Certificates/Lic	28,458	10,844	17,614	62	55,677	113,086	105,446	7,640	7	113,546
66260 - Recruiting	2,083	1,734	349	17	580	13,167	12,377	790	9	5,161
66280 - Seminars & Training	43,061	42,227	833	2	34,110	292,098	268,294	23,804	∞	191,928
66290 - Transportation	17,290	11,129	6,161	36	13,014	110,030	94,981	15,048	14	100,815
66299 - OH Contra	(2,380)	(3,065)	685	29	(1,004)	(26,476)	(18,045)	(8,431)	(32)	(16,168)
66305 - Travel-Employee Developm	18,583	21,348	(2,765)	(15)	6,979	166,511	166,460	51	0	70,184
66310 - Tuition	5,000	0	5,000	100	2,480	45,000	29,249	15,751	35	26,281
66320 - Uniforms	6,933	6,121	813	12	2,247	63,067	40,415	22,652	36	35,177
Total Employee Development and Suppo	130,946	95,926	35,020	27	109,760	881,184	751,711	129,473	15	562,607
Business Development										
66100 - Advertising	70,961	22,393	48,569	99	58,904	595,549	152,716	442,833	74	436,074
66110 - Allowance for Bad Debts	2,100	0	2,100	100	0	16,600	123,521	(106,921)	(644)	6,959
66200 - Memberships & Dues	24,351	20,482	3,869	16	34,349	265,484	219,581	45,903	17	271,523
66230 - Postage & Shipping	3,921	(2,976)	6,897	176	809	29,858	10,488	19,369	65	16,656
66240 - Promotional Activities	51,370	76,567	(25,197)	(49)	70,028	427,775	384,756	43,018	10	463,111
66250 - Promotional Materials	54,265	(13,220)	67,485	124	21,095	416,831	223,726	193,106	46	373,176
66300 - Travel-Business Developm	11,450	51,289	(39,839)	(348)	8,893	121,550	113,580	7,970	7	105,132
Total Business Development	218,418	154,535	63,884	-   58	193,877	1,873,647	1,228,369	645,278	34	1,672,631
Equipment Rentals and Repairs										
66140 - Computer Licenses & Agre	14,716	(5,744)	20,460	139	70,527	140,928	153,064	(12,136)	6)	305,887
66150 - Equipment Rental/Leasing	24,112	16,609	7,503	31	22,329	193,023	183,827	9,195	5	179,647
66160 - Tenant Improvements	000'06	39,494	50,506	26	242,486	677,000	329,833	347,167	51	158,484
66270 - Repairs - Office Equipme	197,151	246,526	(49,375)	(22)	172,810	1,624,413	1,268,181	356,232	22	1,055,033
66279 - OH Contra	(9,137)	6,467	(15,604)	(171)	(20,909)	(113,049)	(110,348)	(2,701)	(2)	(182,084)
Total Equipment Rentals and Repairs	316,842	303,353	13,489	4	487,243	2,522,315	1,824,557	697,758	78	1,516,967
Total Non-Personnel Expenses	9,026,341	9,272,958	(246,616)	(3)	7,496,993	73,162,263	69,809,378	3,352,885	5	63,088,138
Total Departmental Expenses before	12,543,237	12,726,823	(183,586)	E  E	11,158,995	102,085,859	97,422,070	4,663,789	5	93,723,988

# Page 8 of 10

# Authority Detail Income Statement - Supplemental Schedule For the eight months ended February 29, 2016 San Diego County Regional Airport Authority

Print Date: 3/9/2016
Print Time: 1:12:48PM
Report ID: GL0012

(Unaudited)

			- Month to Date					Year to Date		
			Variance Favorable	Variance	Prior Year			Variance Favorable	Variance	Prior Year
	Budget	Actual	(Unfavorable)	Percent	Actual	Budget	Actual	(Unfavorable)	Percent	Actual
Depreciation and Amortization 69110 - Depreciation Expense	\$6,871,808	\$6,871,808	\$0	0	\$6,677,181	\$53,881,315	\$53,881,316	0\$	0	\$53,501,217
Total Depreciation and Amortization	6,871,808	6,871,808	0	  0 	6,677,181	53,881,315	53,881,316	0	0	53,501,217
Non-Operating Revenue/(Expense)										
Passenger Facility Charges	3 704 544	5 215 060	1 101 105	37	7 035 703	24 6A1 127	26 079 381	1 438 254	ď	24 613 077
/ I I I U - Passenger Facility Chaig	440,40	0,610,900		5	1,000,1	24,041,121	100,010,02	1,100,001	)   	110,010,42
Total Passenger Facility Charges	3,794,544	5,215,969	1,421,425	37	4,935,403	24,641,127	26,079,381	1,438,254	ဖ	24,613,077
Customer Facility Charges 71120 - Customer facility charges (Con	.2,663,982	2,631,785	(32,196)	(5)	2,548,267	21,436,393	21,826,908	390,515	2	20,661,915
Total Customer Facility Charges	2,663,982	2,631,785	(32,196)	(E)	2,548,267	21,436,393	21,826,908	390,515	2	20,661,915
Quiter Home Program										
71212 - Quieter Home - Labor	0	(29,015)	(29,015)	0	(33,279)	0	(226,539)	(226,539)	0	(241,635)
71213 - Quieter Home - Burden	0	(12,693)	(12,693)	0	(15,488)	0	(98,333)	(98,333)	0	(107,859)
71214 - Quieter Home - Overhead	0	763	763	0	(18,354)	0	(161,933)	(161,933)	0	(177,231)
71215 - Quieter Home - Material	(1,301,058)	(770,656)	530,402	41	(1,298,288)	(9,899,621)	(8,083,695)	1,815,926	18	(7,621,126)
71216 - Quieter Home Program	1,039,462	433,486	(605,976)	(28)	1,130,181	7,916,494	6,362,303	(1,554,191)	(20)	6,889,388
71217 - Contract Labor	0	(82)	(82)	0	(24,511)	0	(38,636)	(38,636)	0	(206,651)
71218 - Contractor Burden	0	(104)	(104)	0	(31,195)	0	(49,173)	(49,173)	0	(263,011)
71222 - Contractor Labor	0	(22,948)	(22,948)	0	0	0	(22,948)	(22,948)	0	(331)
71223 - Contractor Burden	0	0	0	0	0	0	0	0	0	(422)
71224 - Joint Studies Overhead	0	(2,940)	(2,940)	0	0	0	(2,962)	(2,962)	0	0
71225 - Joint Studies - Material	(16,670)	0	16,670	100	(14,798)	(133,320)	(61,196)	72,124	54	(88,359)
71226 - Contractor Overhead	0	0	0	0	0	0	0	0	0	(375)
Total Quiter Home Program	(278,266)	(404,190)	(125,924)	(45)	(305,732)	(2,116,447)	(2,383,112)	(266,665)	(13)	(1,817,612)

Page 9 of 10

# Authority Detail Income Statement - Supplemental Schedule San Diego County Regional Airport Authority

Print Date: 3/9/2016
Print Time: 1:12:48PM
Report ID: GL0012

For the eight months ended February 29, 2016

(Unaudited)

			· Month to Date					Year to Date		
			Variance					Variance		
	Budget	Actual	Favorable (Unfavorable)	Variance Percent	Prior Year Actual	Budget	Actual	Favorable (Unfavorable)	Variance Percent	Prior Year Actual
Interest Income						٠				
71310 - Interest - Investments	\$210,918	\$228,286	\$17,368	∞	\$214,459	\$1,870,557	\$1,556,200	\$(314,356)	(17)	\$1,430,731
71330 - Interest - Commercial Pa	0	0	0	0	_	0	0	0	0	_
71340 - Interest - Note Receivab	163,603	163,603	0	0	164,623	1,393,620	1,393,620	0	0	1,444,852
71350 - Interest - Other	0	0	0	0	0	0	(858)	(858)	0	(592)
71360 - Interest - Bonds	0	0	0	0	0	0	(2,278)	(2,278)	0	· 0
71361 - Interest Income - 2010 Bonds	0	34,789	34,789	0	24,166	0	275,509	275,509	0	173,494
71363 - Interest Income - 2013 Bonds	0	37,937	37,937	0	36,388	0	277,666	277,666	0	288,269
71365 - Interest Income - 2014 Bond A	0	398,066	398,066	0	68,486	0	735,250	735,250	0	558,041
Total Interest Income	374,521	862,681	488,160	130	508,122	3,264,177	4,235,109	970,933	30	3,894,796
Interest income BAB's rebate										
71362 - BAB interest rebate	385,935	385,851	(84)	0	385,851	3,087,479	3,099,802	12,322	0	3,087,312
Total Interest income BAB's rebate	385,935	385,851	(84)	0	385,851	3,087,479	3,099,802	12,322	0	3,087,312
Interest Expense										
71411 - Interest Expense- 2010 Bonds	(2,595,983)	(2,595,983)	0	0	(2,623,700)	(20,767,866)	(20,767,866)	0	0	(20,989,599)
71412 - Interest Expense 2013 Bonds	(1,534,550)	(1,534,550)	0	0	(1,539,625)	(12,276,400)	(12,276,400)	0	0	(12,317,000)
71413 - Interest Expense 2014 Bond A	(1,361,768)	(1,361,768)	0	0	(1,361,768)	(10,894,140)	(10,894,140)	0	0	(10,894,140)
71420 - Interest Expense-Variable Debt	(48,296)	(27,862)	20,434	42	(23,635)	(386,370)	(195,730)	190,640	49	(159,364)
71430 - LOC Fees - C/P	(18,524)	(25,721)	(7,197)	(38)	(23,056)	(148,193)	(216,472)	(68,279)	(46)	(196,603)
71440 - Dealer Fees - C/P	0	0	0	0	0	0	0	0	0	(3,246)
71450 - Trustee Fee Bonds	(2,360)	(4,270)	3,090	45	0	(22,080)	(10,320)	11,760	53	(7,225)
71451 - Program Fees - Variable Debt	0	0	0	0	0	(5,000)	(3,300)	1,700	34	(5,950)
71458 - Capitalized Interest	0	462,092	462,092	0	724,307	0	5,256,880	5,256,880	0	4,216,984
71460 - Interest Expense - Other	0	(15,000)	(15,000)	0	0	8,170,605	(16,000)	(8,186,605)	(100)	(873,616)
71461 - Interest Expense - Cap Leases	(57,341)	(57,341)	0	0	(58,714)	(462,019)	(462,019)	0	0	(413,259)
Total Interest Expense	(5,623,822)	(5,160,402)	463,420	  ∞ 	(4,906,190)	(36,791,463)	(39,585,367)	(2,793,904)	  8) 	(41,643,019)
Amortization 60210 - Amortization - Pramium	352.694	352,694	C	0	359.942	2 838 667	2 838 667	C	c	2 895 969
Total Amortization	352 694	352 694			359 942	2 838 667	2 838 667		  -  -	2 895 969
ו סומו שוויסו הלמויסוו	T00,400	100,400		>	440,000	7,000,001	7,00,00,7	>	>	4,093,909

# Page 10 of 10

Authority Detail Income Statement - Supplemental Schedule San Diego County Regional Airport Authority For the eight months ended February 29, 2016

Print Date: 3/9/2016
Print Time: 1:12:48PM
Report ID: GL0012

(Unaudited)

			- Month to Date Variance	Variance	Prior Year			- Year to Date Variance	Variance	Prior Year
	Budget	Actual	(Unfavorable)	Percent	Actual	Budget	Actual	(Unfavorable)	Percent	Actual
Other Non-Operating Income (Expense)										
71510 - Legal Settlement Income	\$0	\$0	\$0	0	\$0	\$0	\$2,535	\$2,535	0	\$1,951
71520 - Fixed Asset Disposal-Pro	0	1,513	1,513	0	0	0	1,144,086	1,144,086	0	0
71530 - Gain/Loss On Investments	0	723,180	723,180	0	(454,769)	0	81,909	81,909	0	(58,482)
71540 - Discounts Earned	0	517	517	0	0	0	12,366	12,366	0	4,650
71610 - Legal Settlement Expense	(833)	0	833	100	(800)	(6,667)	(374,632)	(367,965)	(5,520)	(800)
71620 - Other non-operating revenue (e	0	25	25	0	404	0	42,125	42,125	0	50,911
71630 - Other Non-Operating Expe	0	0	0	0	0	0	0	0	0	(6,028)
73300 - DMJM and Auth OH Clearin	0	0	0	0	06	0	0	0	0	0
Total Other Non-Operating Income (Expense	(833)	725,235	726,068	87,129	(455,075)	(6,667)	908,389	915,056	13,726	(7,799)
Total Non-Operating Revenue/(Expense)	1,668,755	4,609,623	2,940,869	176	(3,070,589)	16,353,267	17,019,778	666,511	4	(11,684,638)
Capital Grant Contribution 72100 - AIP Grants	18,750	83,330	64,580	344	27,169	11,479,603	10,283,503	(1,196,100)	(10)	2,963,084
Total Capital Grant Contribution	18,750	83,330	64,580	344	27,169	11,479,603	10,283,503	(1,196,100)	(10)	2,963,084
Total Expenses Net of Non-Operating Revenue/	17,727,540	14,905,677	2,821,862	19	14,738,417	128,134,305	124,000,104	4,134,200	၉	132,577,483
LADSTINGT Net Income/(Loss)	(684,069)	3,769,811	4,453,880	651	1,989,810	17,122,832	26,873,831	9,750,999	57	8,536,526
<b>Equipment Outlay</b> 73200 - Equipment Outlay Expendi	(17,333)		17,333	100	(34,679)	(541,167)	(730,608)	(189,442)	(32)	(150,133)
73299 - Capitalized Equipment Co	0	0	0	0	34,679	0	730,608	730,608	0	150,133
Total Equipment Outlay	(17,333)	0	17,333	100	0	(541,167)	0	541,167	100	0



LET'S GO.

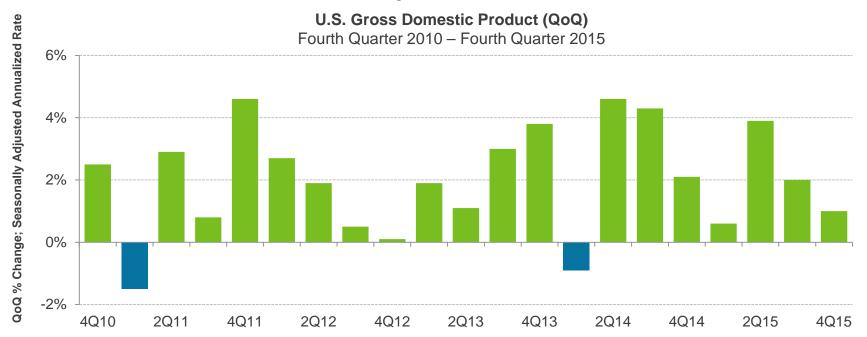
# Review of the Unaudited Financial Statements for the Eight Months Ended February 29, 2016 and 2015

Presented by:
Scott Brickner, CPA
Vice President, Finance and Asset Management/Treasurer
Kathy Kiefer
Senior Director, Finance & Asset Management

April 4, 2016

#### Fourth Quarter GDP

U.S. GDP grew at 1.0% (second estimate), which was up from the 0.7% advance estimate. An increase in inventory growth contributed to the upward revision, but with the economy growing at a slow pace the inventory growth could be unwarranted, which could detract from growth in future quarters. Personal consumption expenditures were revised downward in the second estimate which lowered the growth estimate.



#### Initial Claims For Unemployment

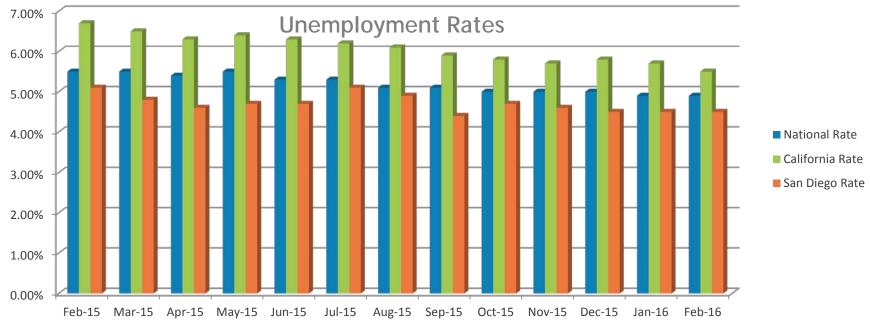
For the week ending March 5, 2016, initial claims for unemployment (seasonally adjusted) dropped by 18,000 to 259,000, its lowest level since October. The 4-week moving average, which helps smooth out some of the weekly volatility, fell by 2,500 to 267,500. The declines in initial claims after February's strong job report suggests continued strength in the labor market.





#### February Unemployment Rates

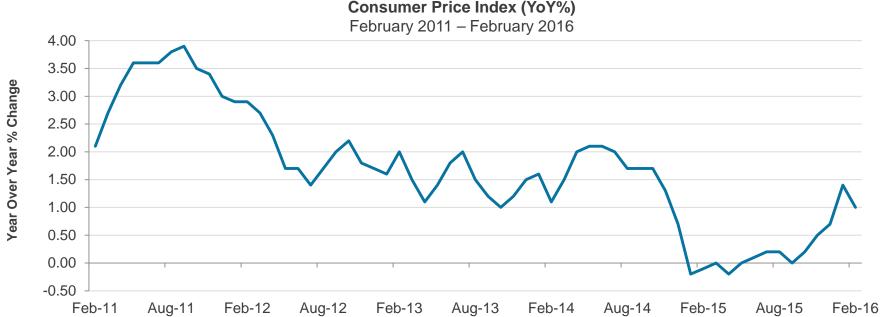
The National unemployment rate remained at 4.9 percent for February, which was the same as January. The National U-6 rate dropped 0.2 percentage points to 9.7 percent. In California the unemployment rate dropped 0.2 percentage points from the January rate of 5.7 percent to 5.5 percent for February, and down 1.2 percentage points from one year ago. Locally, San Diego's unemployment rate has remained unchanged, staying at 4.5 percent since December.





#### Consumer Price Index

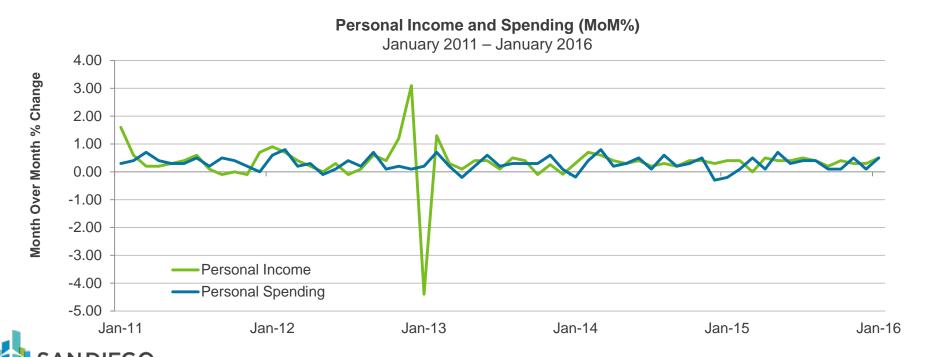
The Consumer Price Index (CPI) for the twelve months ending February was up 1.00% compared to a 1.40% increase in January. The fall in oil prices over the past year continues to put downward pressure of the headline inflation number. Core CPI, excluding food and energy, was up 2.30% for the twelve months ending February, which was up from the 2.20% increase in January.





#### Personal Income and Spending

Personal income rose by 0.50% in January, up from a 0.30% increase in December. Spending also rose by 0.50% up from no increase (0.00%) in December. The report was viewed as strongly positive with both income and spending up more than expected.



#### Consumer Confidence Index

The Consumer Confidence Index fell by 6.6 points to 92.2 in February. Although down for the month, consumers remained fairly optimistic with only modest declines in current and future expectations despite the global economic uncertainty and turmoil in the equity markets at the start of the year.



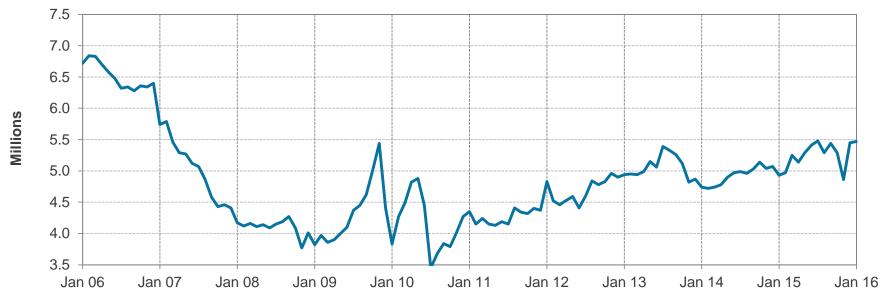


#### **Existing Home Up Slightly**

Existing home sales rose to a seasonally adjusted annualized rate of 5.47 million units in January, which was a 0.4% increase from the prior month and a 11.0% increase from the prior year. Existing home sales are now at their highest level in six months.

#### U.S. Existing Home Sales (MoM)

January 2006 – January 2016

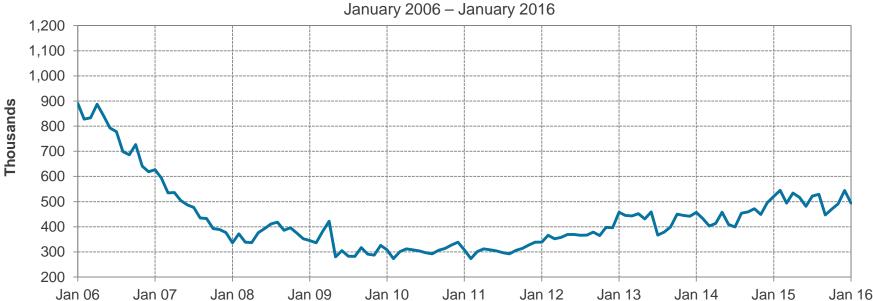




#### **New Home Sales Down**

After moving higher in December, new homes sales fell by 9.2% in January to a seasonally adjusted annualized rate of 494,000 units. New home sales are down 5.2% compared to January 2015. Although new home sales are volatile on a month-to-month basis, the general trend is relatively flat with new home sales averaging 506,000 units per month.







#### Oil At a High For 2016

Oil (WTI spot) closed at \$37.90 on March 7, its highest level during 2016, but still down 38.2% from its high during the past twelve months. A drop in U.S. crude production and favorable economic news have helped oil prices rebound. However, the continued combination of high global oil supplies, a strong dollar, and weakness in the global economy will continue to put downward pressure on prices.







Price per Barrel (\$s)

#### Jet Fuel At a High For 2016

Jet fuel (U.S. Gulf Coast Spot) closed at \$1.096 on March 7, which was a high for the year. However, jet fuel is still down 42.5% from its 12 month high. The price is up recently on higher crude prices, but further increases are likely to be limited given continued downward pressures on oil prices.

#### U.S. Gulf Coast Kerosene-Type Jet Fuel Spot Price FOB

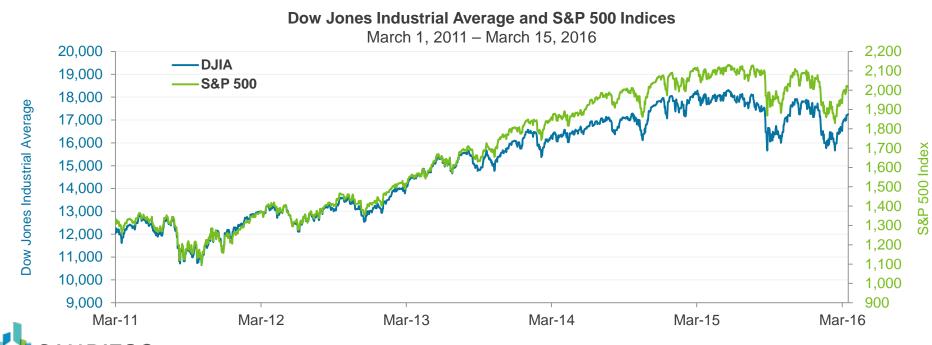
March 1, 2011 – March 7, 2016





#### U.S. Equity Markets

After falling sharply at the beginning of the year on global economic uncertainty and a general de-risking, the markets have improved recently as economic concerns have subsided somewhat and the market has repriced at lower levels. The equity markets have recovered most of their losses for the year. Year-to-date, the DJIA is down -1.00% and the S&P 500 is down -1.37%.

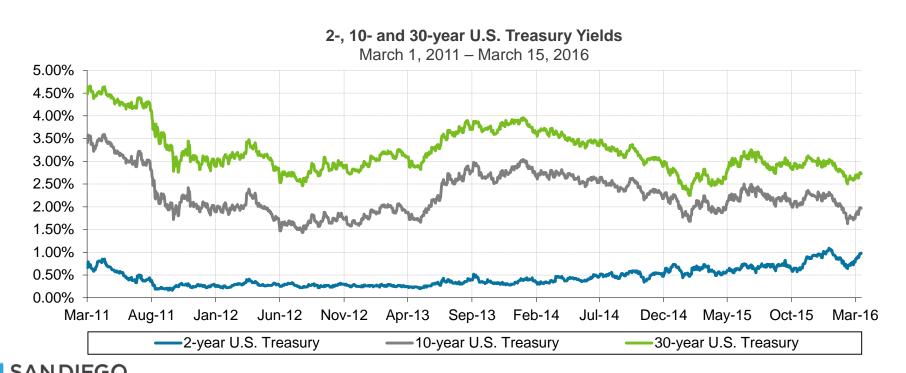


Source: Yahoo Finance

12

#### **Treasury Yields**

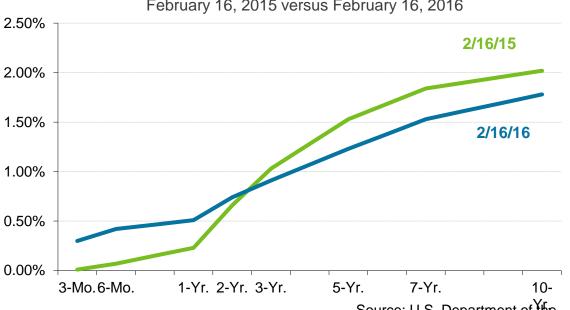
Treasury yields fell sharply to start the year on global economic concerns, lowered inflation expectations, and a flight to quality. However, rates have rebounded recently on improved economic expectations.



#### U.S. Treasury Yield Curve Flattens

While shorter-term Treasury yields are up on the hike in the federal funds target rate, longer-term yields have fallen from prior year levels driven by global economic concerns, lowered inflation expectations, and a flight to quality.

**U.S. Treasury Yield Curve** February 16, 2015 versus February 16, 2016



	2/16/15	2/16/16	Change
3-Mo.	0.01%	0.30%	0.29%
6-Mo.	0.07%	0.42%	0.35%
1-Yr.	0.23%	0.51%	0.28%
2-Yr.	0.66%	0.74%	0.08%
3-Yr.	1.03%	0.91%	(0.12%)
5-Yr.	1.53%	1.23%	(0.30%)
10-Yr.	2.02%	1.78%	(0.24%)
20-Yr.	2.39%	2.19%	(0.20%)
30-Yr.	2.63%	2.64%	0.01%



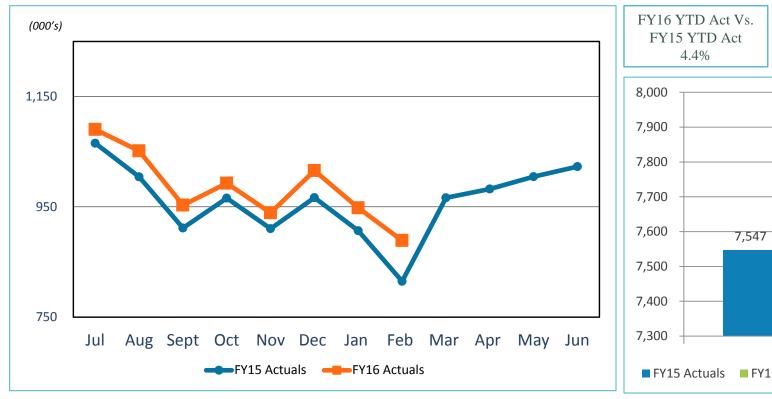
Source: U.S. Department of the



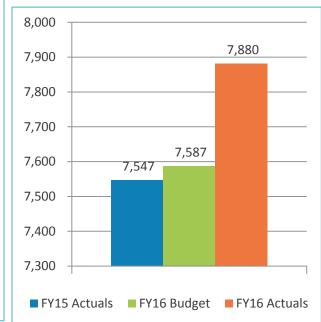
Revenue & Expenses (Unaudited)
For the Month Ended
February 2016 and 2015



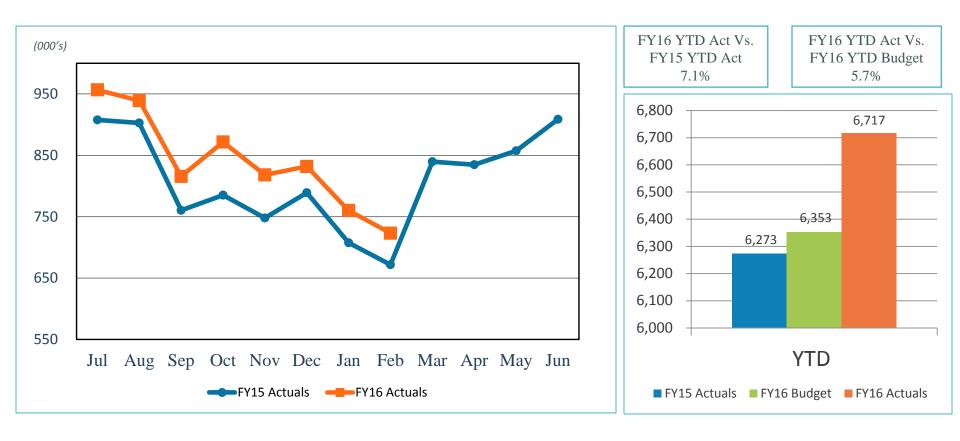
#### Gross Landing Weight Units (000 lbs)



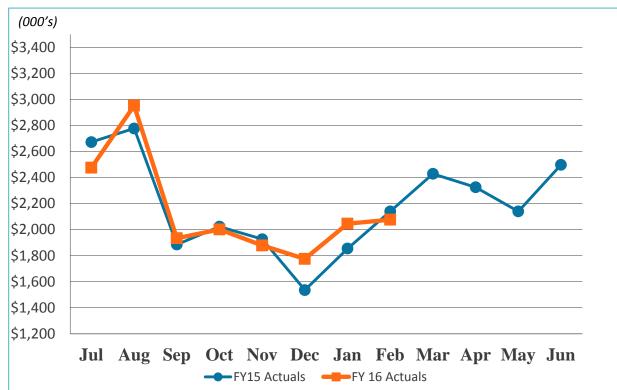
FY16 YTD Act Vs. FY16 YTD Budget 3.9%

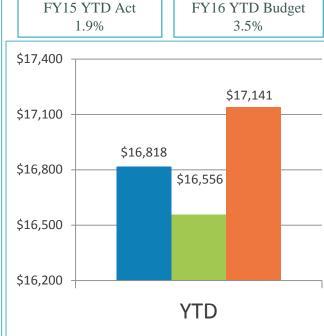


#### **Enplanements**



#### Car Rental License Fees





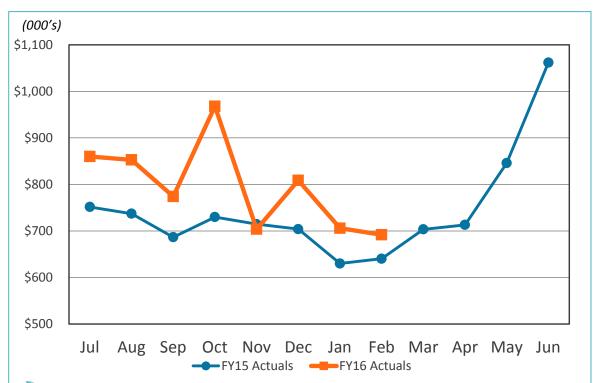
■ FY 15 Actuals ■ FY 16 Budget ■ FY 16 Actuals

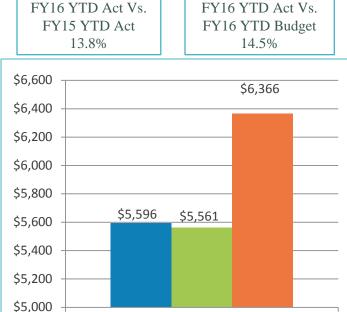
FY16 YTD Act Vs.



FY16 YTD Act Vs.

#### Food and Beverage Concessions Revenue





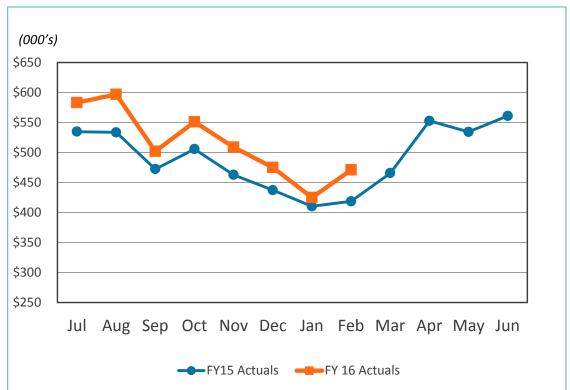
YTD

■ FY 15 Actuals ■ FY 16 Budget



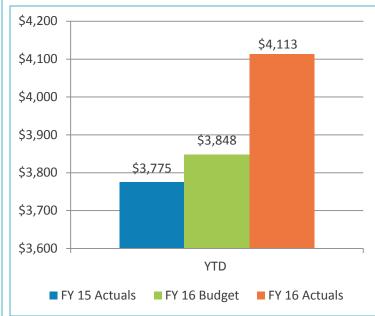
FY 16 Actuals

#### **Retail Concessions Revenue**



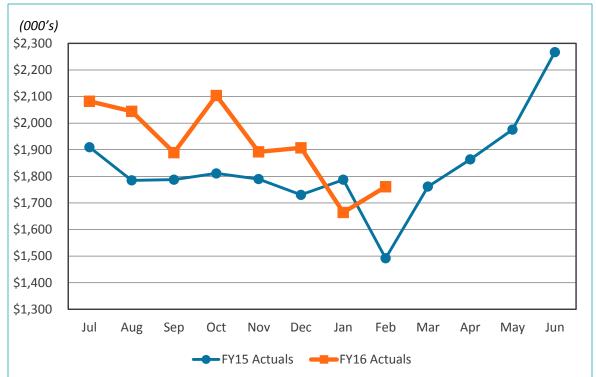
FY16 YTD Act Vs. FY15 YTD Act 9.0%

FY16 YTD Act Vs. FY16 YTD Budget 6.9%



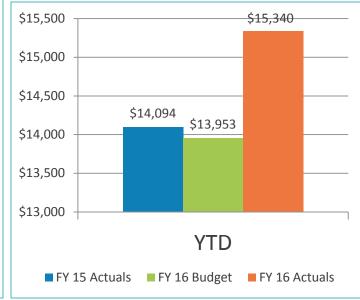


#### Total Terminal Concessions (Includes Cost Recovery)



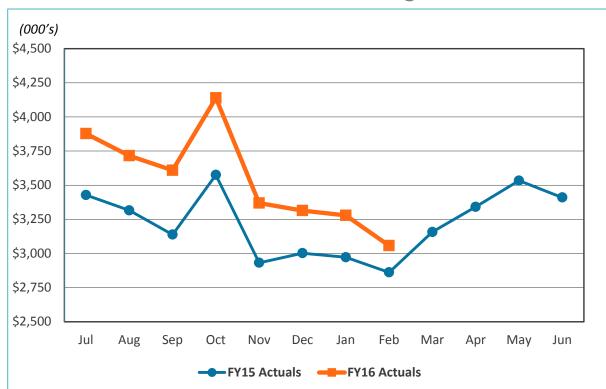


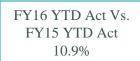
FY16 YTD Act Vs. FY16 YTD Budget 9.9%



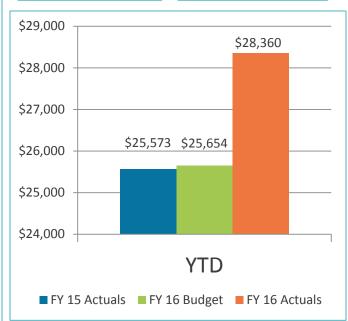


#### Parking Revenue





FY16 YTD Act Vs. FY16 YTD Budget 10.5%





### Operating Revenues for the Month Ended February 29, 2016

					Va	riance			
					Favorable		%		Prior
(In thousands)	B	Budget	lget Actual		(Unfavorable)		Change	. <u> </u>	Year
Aviation revenue:									
Landing fees	\$	1,748	\$	1,897	\$	149	8%	\$	1,686
Aircraft parking fees		240		219		(21)	(9)%		209
Building rentals		4,427		4,460		33	1%		4,193
Security surcharge		2,307		2,304		(3)	-		2,211
CUPPS Support Charges		101		101		-	-		94
Other aviation revenue		132		133		1	-		131
Total aviation revenue	\$	8,955	\$	9,114	\$	159	2%	\$	8,524



### Operating Revenues for the Month Ended February 29, 2016

(In thousands)	В	udget	Actua		Favorable Infavorable)	% Change	rior 'ear
Terminal rent non-airline	\$	119	\$ 11	0 \$	(9)	(7)%	\$ 103
Concession revenue:							
Terminal concession revenue:							
Food and beverage		630	69	2	62	10%	641
Retail		426	47	1	45	10%	419
Space storage		78	7	1	(7)	(8)%	81
Cost recovery		218	21	5	(3)	(1)%	104
Other (Primarily advertising)		259	31	2	53	21%	 249
Total terminal concession revenue		1,611	1,76	1	150	9%	 1,494
Car rental and license fee revenue:							
Rental car and license fees		1,992	2,07	7	85	4%	2,140
Rental car center cost recovery		-	14	8	148	-	-
License fees-other		349	34	1	(8)	(2)%	 313
Total rental car and license fees		2,341	2,56	6	225	10%	2,453
Total concession revenue	\$	3,952	\$ 4,32	7 \$	375	10%	\$ 3,947

### Operating Revenues for the Month Ended February 29, 2016

				va	riance		
				Fav	orable/	%	Prior
(In thousands)	Budget		Actual	(Unfavorable)		Change	Year
Parking revenue:							
Short-term parking revenue	\$	1,691	\$ 1,960	\$	269	16%	\$ 1,895
Long-term parking revenue		1,011	1,097		86	9%	966
Total parking revenue		2,702	3,057		355	13%	2,861
Ground transportation permits and citations		306	394		88	29%	174
Ground rentals		948	1,529		581	61%	1,047
Grant reimbursements		22	23		1	-	22
Other operating revenue		39	120		81	204%	54
Subtotal		4,017	5,123		1,106	28%	4,158
Total operating revenues	\$	17,043	\$ 18,674	\$	1,631	10%	\$ 16,732

Varianco



### Operating Expenses for the Month Ended February 29, 2016

(In thousands)	В	Budget	Actual	vorable vorable)	% Change	Prior Year
Operating expenses:				 		
Salaries and benefits	\$	3,517	\$ 3,454	\$ 63	2%	\$ 3,662
Contractual services		3,273	3,504	(231)	(7)%	2,275
Safety and security		2,041	2,189	(148)	(7)%	1,792
Space rental		869	868	1	-	868
Utilities		849	895	(46)	(5)%	342
Maintenance		1,123	1,102	21	2%	1,300
Equipment and systems		62	50	12	19%	23
Materials and supplies		33	32	1	4%	18
Insurance		110	79	31	29%	89
Employee development and support		131	96	35	27%	110
Business development		218	155	63	29%	194
Equipment rental and repairs		317	303	14	4%	487
Total operating expenses	\$	12,543	\$ 12,727	\$ (184)	(1)%	\$ 11,160

Variance

### Financial Summary for the Month Ended February 29, 2016

					Va	riance		
					Fav	vorable	%	Prior
(In thousands)	E	Budget	Α	ctual	(Unfa	avorable)	Change	Year
Total operating revenues	\$	17,043	\$	18,674	\$	1,631	10%	\$ 16,732
Total operating expenses		12,543		12,727	\$	(184)	(1)%	11,160
Income from operations		4,500		5,947		1,447	32%	5,572
Depreciation		6,872		6,872		<u>-</u> _	-	6,677
Operating income (loss)	\$	(2,372)	\$	(925)	\$	1,447	61%	\$ (1,105)



### Non-operating Revenues & Expenses for the Month Ended February 29, 2016

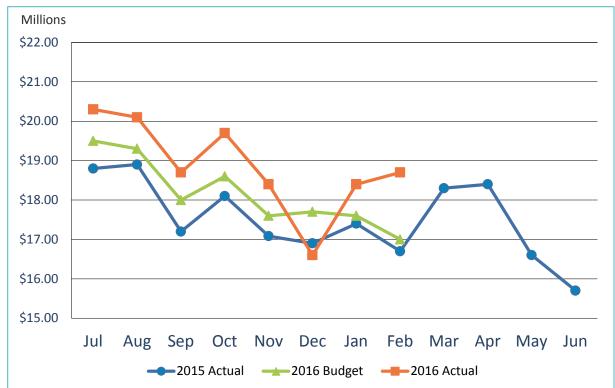
					Fa	vorable	%	Prior
(In thousands)	Budget		Actual		(Unfavorable)		Change	Year
Nonoperating revenues (expenses):				_				
Passenger facility charges	\$	3,795	\$	5,216	\$	1,421	37%	\$ 4,935
Customer facility charges (Rental Car Center)		2,664		2,632		(32)	(1)%	2,548
Quieter Home Program, net		(278)		(404)		(126)	(45)%	(306)
Interest income		375		863		488	130%	508
BAB interest rebate		386		386		-	-	386
Interest expense & debt issuance costs		(5,624)		(5,160)		464	8%	(4,906)
Bond amortization		353		353		-	-	360
Other nonoperating revenue (expenses)		(1)		725		726	-	(455)
Nonoperating revenue, net		1,670		4,611		2,941	176%	3,070
Change in net position before grant contributions		(702)		3,686		4,388		1,965
Capital grant contributions		19		83		64	344%	27
Change in net position	\$	(683)	\$	3,769	\$	4,452	651%	\$ 1,992

Variance



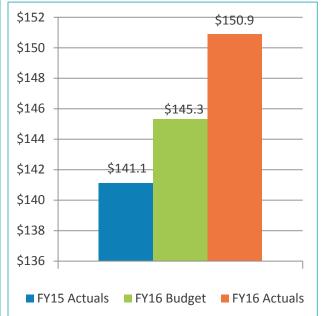
Revenue & Expense (Unaudited) For the Eight Months Ended February 29, 2016 and 2015

#### Monthly Operating Revenue (Unaudited)





FY16 YTD Act Vs. FY16 YTD Budget 3.9%





### Operating Revenues for the Eight Months Ended February 29, 2016 (Unaudited)

						riance orable	%		Prior
(In thousands)	В	Budget Act		Actual	(Unfavorable)		Change	Year	
Aviation revenue:					•				
Landing fees	\$	16,124	\$	16,423	\$	299	2%	\$	15,636
Aircraft parking fees		1,917		1,806		(111)	(6)%		1,819
Building rentals		35,472		35,343		(129)	-		33,606
Security surcharge		18,457		17,654		(803)	(4)%		17,687
CUPPS Support Charges		804		804		-	-		752
Other aviation revenue		1,057		1,072		15	1%		1,053
Total aviation revenue	\$	73,831	\$	73,102	\$	(729)	(1)%	\$	70,552



### Operating Revenues for the Eight Months Ended February 29, 2016 (Unaudited)

Variance

					· · ·	1101100		
					Fav	orable	%	Prior
(In thousands)	Bud	Budget Actual		(Unfa	vorable)	Change	Year	
Terminal rent non-airline	\$	952	\$	588	\$	(364)	(38)%	\$ 820
Concession revenue:								
Terminal concession revenue:								
Food and beverage	į	5,561		6,366		805	14%	5,596
Retail	;	3,848		4,113		265	7%	3,775
Space storage		622		570		(52)	(8)%	623
Cost recovery	•	1,740		1,686		(54)	(3)%	1,622
Other (Primarily advertising)		2,182		2,605		423	19%	2,478
Total terminal concession revenue	1;	3,953		15,340		1,387	10%	14,094
Car rental and license fee revenue:								
Rental car license fees	10	6,556		17,141		585	4%	16,818
Rental car center cost recovery		-		200		200	-	-
License fees-other	;	3,052		2,890		(162)	(5)%	2,917
Total rental car and license fees	19	9,608	2	20,231		623	3%	19,735
Total concession revenue	\$ 33	3,561	\$ 3	35,571	\$	2,010	6%	\$ 33,829



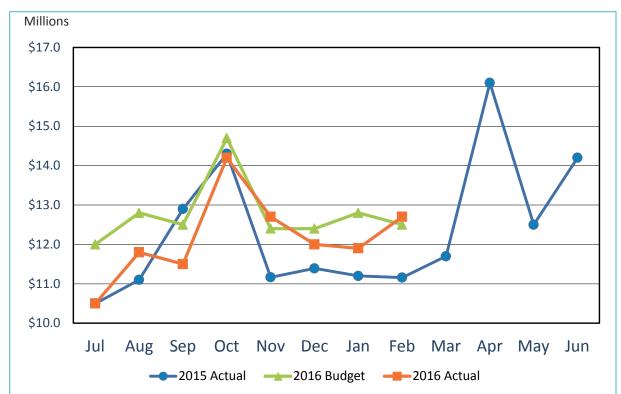
### Operating Revenues for the Eight Months Ended February 29, 2016 (Unaudited)

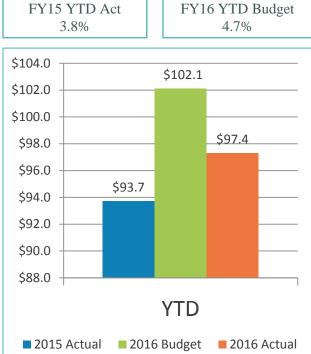
Varianco

			variance		
			Favorable	%	Prior
(In thousands)	Budget	Actual	(Unfavorable)	Change	Year
Parking revenue:					
Short-term parking revenue	\$ 16,250	\$ 17,692	\$ 1,442	9%	\$ 16,452
Long-term parking revenue	9,404	10,668	1,264	13%	9,121
Total parking revenue	25,654	28,360	2,706	11%	25,573
Ground transportation permits and citations	2,851	3,540	689	24%	2,121
Ground rentals	7,898	8,956	1,058	13%	7,562
Grant reimbursements	194	195	1	-	194
Other operating revenue	316	562	246	78%	464
Subtotal	36,913	41,613	4,700	13%	35,914
Total operating revenues	\$ 145,257	\$ 150,874	\$ 5,617	4%	\$ 141,115



#### Monthly Operating Expenses (Unaudited)





FY16 YTD Act Vs.

FY16 YTD Act Vs.



## Operating Expenses for the Eight Months Ended February 29, 2016 (Unaudited)

			Favorable	%	Prior	
(In thousands)	Budget	Actual	(Unfavorable)	Change	<u>Year</u>	
Operating expenses:						
Salaries and benefits	\$ 28,924	\$ 27,613	\$ 1,311	5%	\$ 30,636	
Contractual services	24,698	24,085	613	2%	19,636	
Safety and security	16,666	16,131	535	3%	15,843	
Space rental	6,952	6,891	61	1%	6,957	
Utilities	8,320	7,912	408	5%	7,162	
Maintenance	9,736	9,673	63	1%	8,638	
Equipment and systems	354	357	(3)	(1)%	138	
Materials and supplies	278	324	(46)	(17)%	253	
Insurance	882	632	250	28%	709	
Employee development and support	881	752	129	15%	563	
Business development	1,874	1,228	646	34%	1,673	
Equipment rental and repairs	2,523	1,825	697	28%	1,517	
Total operating expenses	\$ 102,087	\$ 97,423	\$ 4,664	5%	\$ 93,725	



### Financial Summary for the Eight Months Ended February 29, 2016 (Unaudited)

			Variance		
			Favorable	%	Prior
(In thousands)	Budget	Actual	(Unfavorable)	Change	Year
Total operating revenues	\$ 145,257	\$ 150,874	\$ 5,617	4%	\$ 141,115
Total operating expenses	102,087	97,423	4,664	5%	93,725
Income from operations	43,170	53,451	10,281	24%	47,390
Depreciation	53,881	53,881	-	-	53,501
Operating income (loss)	\$ (10,711)	\$ (430)	\$ 10,281	96%	\$ (6,111)




### Nonoperating Revenues & Expenses for the Eight Months Ended February 29, 2016 (Unaudited)

Variance

(In thousands)	В	udget	Actual	Fav	vorable avorable)	% Change		Prior Year
Nonoperating revenues (expenses):			 _					
Passenger facility charges	\$	24,641	\$ 26,079	\$	1,438	6%	\$	24,613
Customer facility charges (Rental Car Center)		21,436	21,827		391	2%		20,662
Quieter Home Program, net		(2,116)	(2,383)		(267)	(13)%		(1,818)
Interest income		3,264	4,235		971	30%		3,895
BAB interest rebate		3,087	3,100		13	-		3,087
Interest expense & debt issuance costs		(36,791)	(39,585)		(2,794)	(8)%		(41,643)
Bond amortization		2,839	2,839		-	-		2,896
Other nonoperating revenue (expenses)		(7)	908		915	-		(8)
Nonoperating revenue, net		16,353	17,020		667	4%		11,684
Change in Net Position before grant contributions		5,642	16,590		10,948	194%		5,573
Capital grant contributions		11,480	 10,284		(1,196)	(10)%		2,963
Change in Net Position	\$	17,122	\$ 26,874	\$	9,752	57%	\$_	8,536
	_		 					





Statements of Net Position (Unaudited) February 29, 2016 and 2015

	 2016	2015
Current assets:		
Cash and investments	\$ 59,929	\$ 82,614
Tenant lease receivable, net of allowance		
of 2016: (\$182,983) and 2015: (\$55,857)	6,130	7,818
Grants receivable	8,013	3,608
Notes receivable-current portion	1,609	1,528
Prepaid expenses and other current assets	7,506	7,608
Total current assets	83,187	103,176
Cash designated for capital projects and other	\$ 39.560	\$ 16.779



	 2016	2015
Restricted assets:		
Cash and investments:		
Bonds reserve	\$ 58,681	\$ 56,518
Passenger facility charges and interest unapplied	65,427	59,647
Customer facility charges and interest applied	42,441	41,762
SBD bond guarantee	4,000	4,000
Bond proceeds held by trustee	187,817	334,286
Passenger facility charges receivable	4,749	4,203
Customer facility charges receivable	4,178	2,480
OCIP insurance reserve	 3,772	4,683
Total restricted assets	\$ 371,065	\$ 507,579



	2016	2015
Noncurrent assets:		
Capital assets:		
Land and land improvements	\$ 83,598	\$ 71,082
Runways, roads and parking lots	590,461	570,134
Buildings and structures	1,117,193	1,042,821
Machinery and equipment	42,849	14,293
Vehicles	14,542	5,520
Office furniture and equipment	32,395	32,512
Works of art	8,103	2,629
Construction-in-progress	439,483	395,417
	2,328,624	2,134,408
Less: accumulated depreciation	(786,402)	(710,336)
Total capital assets, net	\$ 1,542,222	\$ 1,424,072



Total assets and deferred outflows of resources

	2016	2015
Other assets:		
Notes receivable - long-term portion	\$ 35,687	\$ 37,347
Investments - long-term portion	115,544	87,768
Net pension asset	-	6,518
Security deposit	350	500
Total other assets	 151,581	132,133
Deferred outflows of resources:		
Deferred pension contributions:	5,853	-



\$ 2,183,739

\$ 2,193,468

**Total liabilities payable from restricted assets** 

	•		
		2016	 2015
Current liabilities:			
Accounts payable and accrued liabilities	\$	48,298	\$ 54,497
Deposits and other current liabilities		7,492	5,101
Total current liabilities		55,790	59,598
Current liabilities payable from restricted assets:			
Current portion of long-term debt		11,090	10,695
Accrued interest on bonds and variable debt		10,985	 11,050



21,745

22,075

		2016		2015
Long-term liabilities:		_		
Variable debt	\$	38,705	\$	44,884
Other long-term liabilities		5,951		13,437
Long-term debt - bonds net of amortized premium	1	,293,161	1	1,308,522
Total long-term liabilities	1	,337,817	1	,366,843
Total liabilities	1	,415,682	1	,448,186
Deferred inflows of resources				
Deferred pension investment gains		8,168		-
Total liabilities and deferred inflows of resources	<u> </u>	.423.850	\$ 1	.448.186



	2016		2015
Net Position:			
Invested in capital assets, net of related debt	\$ 379,235	\$	385,918
Other restricted	182,893		173,306
Unrestricted:			
Designated	39,560		22,470
Undesignated	167,930	· <u></u>	153,859
Total net position	\$ 769,618	_\$	735,553





### Questions?

## 中 中 中 中 生 中 生 中 生



### San Diego County Regional Airport Authority

Review of the Authority's Investment Report As of February 29, 2016

Presented by: Geoff Bryant Manager, Airport Finance

**April 4, 2016** 

This report is prepared for the San Diego County Regional Airport Authority (the "Authority") in accordance with California Government Code Section 53646, which states that "the treasurer or chief fiscal officer may render a quarterly report to the chief executive officer, the internal auditor, and the legislative body of the local agency within 30 days following the end of the quarter covered by the report."

The investment report was compiled in compliance with California Government Code Section 53646 and the Authority's approved Investment Policy. All investment transactions made in the Authority's portfolio during this period were made on behalf of the Authority. Sufficient liquidity and anticipated revenue are available to meet expenditure requirements for the next six months.

fort the

Scott Brickner, C.P.A.

V.P. Finance & Asset Management / Treasurer San Diego County Regional Airport Authority

### Total Portfolio Summary

	Current Period	Prior Period	Change From
	February 29, 2016	January 31, 2016	Prior
Book Value (1)	\$386,296,000	\$372,841,000	\$13,455,000
Market Value (1)	\$386,638,000	\$373,047,000	\$13,591,000
Market Value%	100.09%	100.06%	0.03%
Unrealized Gain / (Loss)	\$342,000	\$206,000	\$136,000
Weighted Average Maturity (Days)	357 days	338 days	19
Weighted Average Yield as of Period End	0.80%	0.78%	0.02%
Cash Interest Received- Current Month	\$204,000	(\$10,000)	\$214,000
Cash Interest Received- Year-to-Date	\$1,545,000	\$1,341,000	\$204,000
Accrued Interest	\$573,000	\$549,000	\$24,000

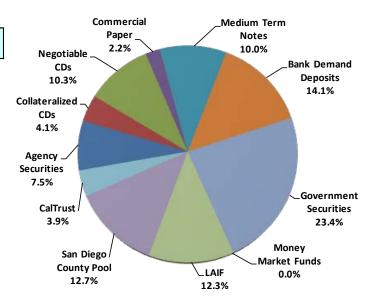
#### Notes:

(1) Increase in portfolio value is primarily due to capital receipts exceeding capital expenditures.



### Portfolio Composition by Security Type

	February 2	9, 2016	January 31	, 2016	
	Market Value	Percent of Portfolio	Market Value	Percent of Portfolio	Permitted by Policy
Agency Securities	\$ 28,590,000	7.4%	\$ 28,046,000	7.5%	100%
Collateralized CDs	15,282,000	4.0%	15,275,000	4.1%	30%
Negotiable CDs	38,503,000	10.0%	38,497,000	10.3%	30%
Commercial Paper	8,488,000	2.2%	8,482,000	2.3%	25%
Medium Term Notes	38,488,000	10.0%	32,474,000	8.7%	15%
Bank Demand Deposits	55,048,000	14.1%	51,299,000	13.7%	100%
Government Securities	90,366,000	23.4%	86,909,000	23.3%	100%
Money Market Funds	144,000	0.0%	364,000	0.1%	20%
LAIF	47,660,000	12.3%	47,660,000	12.8%	\$50 million (1)
San Diego County Pool	48,941,000	12.7%	48,920,000	13.1%	\$50 million (2)
CalTrust	15,128,000	3.9%	15,121,000	4.1%	\$50 million (3)
Total:	\$ 386,638,000	100.0%	\$ 373,047,000	100.0%	

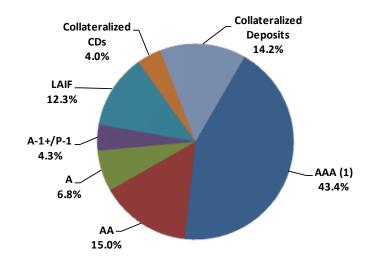


#### Notes:

- 1.) The \$50 million limit on LAIF is a non-statutory LAIF internal limit. It does not apply to bond proceeds.
- 2.) The San Diego County Investment Pool mirrors the LAIF internal limit and does not apply to bond proceeds.
- 3.) The CalTrust mirrors the LAIF internal limit and does not apply to bond proceeds.

### Portfolio Composition by Credit Rating

	February 2	9, 2016	January 31	, 2016
		Percent of		Percent of
	Market Value	Portfolio	Market Value	Portfolio
AAA <sup>(1)</sup>	\$ 168,040,000	43.4%	\$ 164,241,000	44.0%
AA	57,922,000	15.0%	51,875,000	13.9%
A	26,196,000	6.8%	26,216,000	7.0%
A-1+/P-1	16,489,000	4.3%	16,482,000	4.4%
LAIF	47,660,000	12.3%	47,660,000	12.8%
Collateralized CDs	15,282,000	4.0%	15,275,000	4.1%
Collateralized Deposits	55,049,000	14.2%	51,298,000	13.8%
Total:	\$ 386,638,000	100.0%	\$ 373,047,000	100.0%



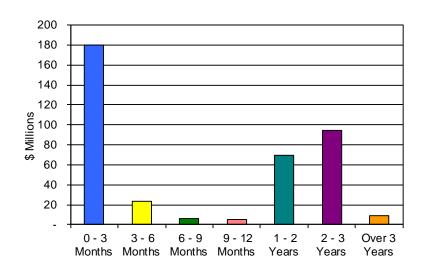
#### Notes:

1.) Includes investments that have split ratings between S&P (AA+), Moodys (AAA) and Fitch (AAA)



### Portfolio Composition by Maturity (1)

	February 29	9, 2016	January 31	, 2016
	Market Value	Percent of Portfolio	Market Value	Percent of Portfolio
0 - 3 Months	\$ 179,926,000	46.5%	\$ 172,364,000	46.2%
3 - 6 Months	23,504,000	6.1%	23,504,000	6.3%
6 - 9 Months	5,799,000	1.5%	18,015,000	4.8%
9 - 12 Months	4,997,000	1.3%	5,798,000	1.6%
1 - 2 Years	69,080,000	17.9%	65,197,000	17.5%
2 - 3 Years	94,323,000	24.4%	88,169,000	23.6%
Over 3 Years	9,009,000	2.3%	-	0.0%
Total:	\$ 386,638,000	100.0%	\$ 373,047,000	100.0%

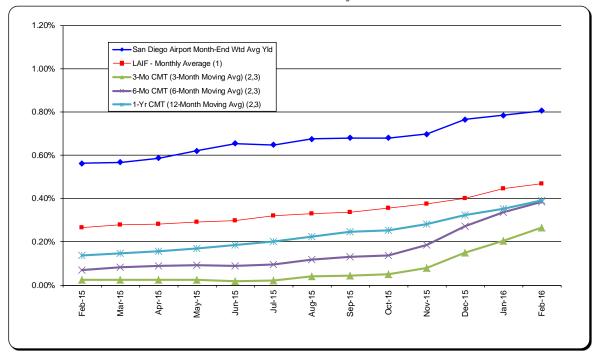


#### Notes:

1.) The 0-3 Quarter category includes investments held in the LAIF, CalTrust, and the San Diego County Investment Pool.



### Benchmark Comparison



#### Notes:

- 1.) Benchmark data for LAIF is the average monthly effective yield.
- 2.) CMT stands for Constant Maturity Treasury. This data is published in Federal Reserve Statistical Release H.15 and represents an average of all actively traded Treasury securities having that time remaining until maturity. This is a standard industry benchmark for Treasury securities.
- 3.) The CMT benchmarks are moving averages. The 3-month CMT is the daily average for the previous 3 months, the 6-month CMT is the daily average for the previous 6 months, and the 1-year CMT is the daily average for the previous 12-months.



### Detail of Security Holdings As of February 29, 2016

Settlement	Security		Maturity		Purchase		Market	Market	Days to	Yield to
Date	Description	Coupon	Date	Par Value	Price	Book Value	Price	Value	Maturity	Maturity
10/16/15	FNMA	1.125	10/19/18	5,000,000	100.550	5,027,500	100.40	5,020,200	963	0.939
	FNMA	1.030	01/30/18	3,500,000	99.990	3,499,650	100.01	3,500,245	701	1.032
12/10/13	FHLB	0.625	12/28/16	5,000,000	99.816	4,990,800	99.94	4,996,900	303	0.438
02/03/16	FNMA	1.375	01/28/19	6,000,000	100.842	6,050,520	100.99	6,059,520	1064	1.088
02/25/16	FHLB	0.875	03/19/18	3,500,000	100.021	3,500,735	99.94	3,498,040	749	0.865
09/08/14	FNMA	1.000	09/27/17	5,500,000	99.722	5,484,710	100.27	5,514,630	576	1.093
	Agency Total			28,500,000		28,553,915		28,589,535	736	0.915
07/02/15	East West Bk CD	0.600	07/02/16	10,274,886	100.000	10,274,886	100.00	10,274,886	124	0.600
10/21/15	East West Bk CD	0.400	04/25/16	5,007,338	100.000	5,007,338	100.00	5,007,338	56	0.400
	Outletonelle ad ODs Tatal			45,000,000		45 000 000		45,000,000	400	0.504
	Collateralized CDs Total			15,282,223		15,282,223		15,282,223	102	0.534
09/11/14	US Bank CD	1.375	09/11/17	4,000,000	100.000	3,993,560	100.05	4,002,120	560	1.430
11/17/15	SKANDINAV ENSKD CD	1.480	11/16/17	4,500,000	100.000	4,500,000	100.00	4,500,000	626	1.480
11/18/15	HSBC BK C/D	0.954	11/17/17	4,000,000	100.000	4,000,000	100.00	4,000,000	627	0.954
09/29/14	Toronto Dominion CD	0.900	09/29/16	5,000,000	100.000	5,000,000	100.00	5,000,000	213	0.900
04/10/15	CANADIAN IMP CD	1.010	04/06/17	5,000,000	100.000	5,000,000	100.00	5,000,000	402	1.010
04/27/15	RABOBANK CD	1.070	04/21/17	4,000,000	100.000	4,000,000	100.00	4,000,000	417	1.070
05/29/15	NORDEA BK CD	1.150	05/26/17	4,000,000	100.000	4,000,000	100.00	4,000,000	452	1.150
08/11/15	CREDIT SUISSE CD	0.670	05/06/16	4,000,000	100.000	4,000,000	100.02	4,000,760	67	0.670
08/19/14	Goldman Sachs CD	0.900	08/12/16	4,000,000	100.000	4,000,000	100.00	4,000,000	165	0.900
	Negotiable CDs Total			38,500,000		38,493,560		38,502,880	391	1.062



### Detail of Security Holdings As of February 29, 2016

Settlement	Security		Maturity		Purchase		Market	Market	Days to	Yield to
Date	Description	Coupon	Date	Par Value	Price	Book Value	Price	Value	Maturity	Maturity
07/15/15	BNP PARIBAS FIN DC/P	0.570	04/08/16	4,000,000	99.576	3,983,027	99.95	3,997,880	39	0.572
12/31/15	TOYOTA MTR CRED DC/P	0.800	06/22/16	4,500,000	99.566	4,481,800	99.78	4,490,235	114	0.803
	Commercial Paper Total			8,500,000		8,464,827		8,488,115	79	0.694
05/12/15	APPLE INC NOTES	1.000	05/03/18	4,000,000	99.121	3,964,840	99.74	3,989,480	794	1.302
01/15/15	BERKSHIRE HATHAWAY	0.553	01/12/18	5,000,000	100.000	5,000,000	99.96	4,998,100	683	0.554
07/18/14	WELLS FARGO CO Notes	3.678	06/15/16	4,700,000	105.559	4,961,273	100.83	4,738,822	107	0.737
07/17/15	GECC MTN	1.625	04/02/18	4,950,000	105.364	4,968,018	100.95	4,996,877	763	1.487
12/28/15	JPM CHASE & CO NT	1.800	01/25/18	5,000,000	99.888	4,994,400	99.80	4,989,950	696	1.855
11/19/14	CHEVRON CORP	1.345	11/15/17	5,000,000	100.199	5,009,950	99.78	4,988,900	625	1.345
02/29/16	CISCO SYSTEMS	1.600	02/28/19	3,000,000	100.330	3,009,900	100.60	3,017,880	1095	1.487
02/24/16	IBM CORP NOTES	1.800	05/17/19	3,000,000	100.119	3,003,570	100.07	3,002,160	1173	1.761
09/14/15	AMERICAN EXPRESS MTN	1.800	07/31/18	2,980,000	99.759	2,972,818	99.58	2,967,544	883	1.886
11/01/13	COCA COLA CORP NOTE	0.750	11/01/16	800,000	100.080	799,080	99.86	798,872	246	0.789
	Medium Term Notes			38,430,000		38,683,849		38,488,584	701	1.318
	U.S. Treasury	0.750	02/28/18	10,145,000	99.203	10,050,669	99.91	10,136,275	730	1.015
	U.S. Treasury	1.500	12/31/18	15,200,000	100.516	15,295,391	101.68	15,455,360	1036	1.325
	U.S. Treasury	1.000	03/31/17	6,000,000	100.175	6,013,594	100.30	6,017,820	396	0.940
	U.S. Treasury	0.750	03/31/18	16,050,000	99.477	15,965,988	99.89	16,032,506	761	0.927
11/13/15	U.S. Treasury	1.250	11/30/18	11,000,000	100.234	11,002,578	101.01	11,111,320	1005	1.242
02/03/16	U.S. Treasury	1.375	02/28/19	2,950,000	100.988	2,979,154	101.31	2,988,498	1095	1.047
02/25/16	U.S. Treasury	0.750	10/31/17	3,470,000	100.020	3,470,678	99.94	3,467,849	610	0.738
12/30/14	U.S. Treasury	0.750	12/31/17	6,600,000	98.730	6,528,242	99.91	6,594,060	671	1.182
06/10/15	U.S. Treasury	1.000	05/31/18	15,000,000	99.762	14,964,258	100.38	15,056,250	822	1.082
06/18/14	U.S. Treasury	0.875	06/15/17	3,500,000	99.967	3,488,516	100.18	3,506,160	472	0.987
	Government Total			89,915,000		89,759,067		90,366,097	807	1.088



### Detail of Security Holdings As of February 29, 2016

Settlement	Security		Maturity		Purchase		Market	Market	Days to	Yield to
Date	Description	Coupon	Date	Par Value	Price	Book Value	Price	Value	Maturity	Maturity
	East West Bank			103,940	100.000	103,940	100.00	103,940	1	0.350
	East West Bank			27,146,177	100.000	27,146,177	100.00	27,146,177	1	0.350
	Wells Fargo Bank			4,057,072	100.000	4,057,072	100.00	4,057,072	1	0.150
	US Bank General Acct			18,682,092	100.000	18,682,092	100.00	18,682,092	1	0.000
	Torrey Pines Bank			5,059,835	100.000	5,059,835	100.00	5,059,835	1	0.400
	Bank Demand Deposits			55,049,116		55,049,116		55,049,116	1	0.221
	DREYFUS GOVT INVEST			143,595	100.000	143,595	100.00	143,595	1	0.000
	Money Market Fund			143,595		143,595		143,595	1	0.000
	Local Agency Invstmnt Fd			47,709,173	100.000	47,709,173	99.90	47,659,623	1	0.467
	San Diego County Inv Pool			49,029,146	100.000	49,029,146	99.82	48,940,507	1	0.750
	CalTrust			15,127,912	100.000	15,127,912	100.00	15,127,912	1	0.650
	Grand Total			\$ 386,186,165	100.10	\$ 386,296,384	100.09	\$ 386,638,187	357	0.804

### Portfolio Investment Transactions From February 1st, 2016 - February 29th, 2016

Settle	Security	Security			Mature	Call	Unit		
Date	Description	Туре	CUSIP	Coupon	Date	Date	Price		Amount
PURCHASE	S								
02/03/16	FNMA	AGCY	3135G0H63	1.375	01/28/19		100.842		6,051,666
02/03/16	US TREAS NTS	US TREAS NTS	912828SH4	1.375	02/28/19		100.988		6,043,885
02/24/16	IBM CORP NOTES	MTN	459200JE2	1.800	05/17/19		100.119		3,004,320
02/25/16	US TREAS NTS	US TREAS NTS	912828TW0	0.750	10/31/17		100.020		3,479,043
02/25/16	FHLB	AGCY	3130A7CX1	0.875	03/19/18		100.021		3,501,330
02/29/16	CISCO SYSTEMS	MTN	17275RBB7	1.600	02/28/19		100.330		3,009,900
								\$	25,090,144
CALLS									
								\$	
								*	
MATURITIES	3								
								\$	-
WITHDRAW	ALS / SALES / TRANSFERS								
02/03/16	US TREAS NTS	US TREAS NTS	912828SC5	0.875	01/31/17		100.219		3,076,937
02/03/16	FHLMC	AGCY	3137EADS5	0.875	10/14/16		100.170		9,039,144
02/24/16	US TREAS NTS	US TREAS NTS	912828SH4	1.375	02/28/19		101.297		3,058,965
								\$	15,175,045



### Bond Proceeds Summary

SUMMARY OF 2010, 2013 & 2014 BOND PROCEEDS\*

#### As of: February 29, 2016

(in thousands)

	Ser	ies 2010	Se	eries 2013	9	Series 2014	Total	Yield	Rating
Project Fund									
LAIF	\$	-	\$	-	\$	295	\$ 295	0.47%	N/R
SDCIP		-		20,393		35,725	56,118	0.75%	AAAf
	\$	-	\$	20,393	\$	36,020	\$ 56,413		
Debt Service Reserve & C	Coverage Fund	<u>s</u>							
SDCIP	\$	30,260	\$	33,309	\$	28,690	\$ 92,259	0.75%	AAAf
East West Bank CD		20,852		-		-	20,852	0.80%	N/R
	\$	51,112	\$	33,309	\$	28,690	\$ 113,111		
	\$	51,112	\$	53,702	\$	64,710	\$ 169,524	0.76%	

<sup>\*</sup>Bond proceeds are not included in deposit limits as applied to operating funds

### Bond Proceeds Investment Transactions From February 1<sup>st</sup>, 2016 - February 29<sup>th</sup>, 2016

Settle		Security			Mature	Call	Unit	
Date	Description	Туре	CUSIP	Coupon	Date	Date	Price	Amount
DUDGUAGEG								
PURCHASES								
							\$	_
							Ψ.	
CALLS								
							\$	-
NAATI IDITIES								
MATURITIES								
							\$	_
DEPOSITS								
							\$	-
WITHDRAW	ALC / CALEC							
WIIIDKAW	ALS / SALES							
2/12/2016	SDCIP (2013 Bonds)	SDCIP		0.75	_		1.000	8,399,668
2/23/2016	SDCIP (2014 Bonds)	SDCIP		0.75			1.000	8,067,797
2/23/2016	LAIF (2014 Bonds)	LAIF		0.47			1.000	4,258,881
							\$	20,726,346





## **Questions?**



Item No.

Meeting Date: APRIL 4, 2016

#### Subject:

Pre-Approval of Travel Requests and Approval of Business and Travel Expense Reimbursement Requests for Board Members, the President/CEO, the Chief Auditor and General Counsel

#### Recommendation:

Pre-approve Travel Requests and approve Business and Travel Expense Reimbursement Requests.

#### Background/Justification:

Authority Policies 3.30 (2)(b) and (4)(b) require that business expenses reimbursements of Board Members, the President/CEO, the Chief Auditor and the General Counsel be approved by the Executive Committee and presented to the Board for its information at its next regularly scheduled meeting.

Authority Policy 3.40 (2)(b) and (3)(b) require that travel expense reimbursements of Board Members, the President/CEO, the Chief Auditor and the General Counsel be approved by the Executive Committee and presented to the Board for its information at its next regularly scheduled meeting.

The attached reports are being presented to comply with the requirements of Policies 3.30 and 3.40.

#### Fiscal Impact:

Funds for Business and Travel expenses are included in the FY 2015-2016 Budget.

#### **Environmental Review:**

- A. This Board action is not a project that would have a significant effect on the environment as defined by the California Environmental Quality Act (CEQA), as amended. 14 Cal. Code Regs. §15378. This Board action is not a "project" subject to CEQA. Cal. Pub. Res. Code §21065.
- B. California Coastal Act Review: This Board action is not a "development" as defined by the California Coastal Act. Cal. Pub. Res. Code §30106.

#### Page 2 of 2

#### **Application of Inclusionary Policies:**

Not applicable

#### Prepared by:

TONY R. RUSSELL DIRECTOR, CORPORATE & INFORMATION GOVERNANCE/AUTHORITY CLERK

# TRAVEL REQUEST

# THELLA F. BOWENS

### SAN DIEGO COUNTY REGIONAL AIRPORT AUTHORITY <u>OUT-OF-TOWN TRAVEL REQUEST</u>

#### **GENERAL INSTRUCTIONS:**

A.	All travel requ	uests must	conform to	o applicable i	provisions (	of Policies	3.30 and	3.40.

B. Personnel traveling at Authority expense shall, consistent with the provisions of Policies <u>3.30</u> and <u>3.40</u>, use the most economical means available to affect the travel.

1. TRAVELER Travelers Nar		ens			Dept:	6
Position:	Board Member	President/CEC	) Ge	n. Counsel	_ ' '	Chief Auditor
T GOILIOII.	All other Authority	employees (does not	require exec	utive commit	tee admin	istrator approval)
2. DATE OF R	REQUEST: 3/14/16	PLANNED DATE (				<i>J</i> 5/18/16
of paper as Destination	IONS/PURPOSE (Provi necessary): n: Houston, TX	de detailed explanat	Purpose: A		·	ontinue on extra sheets onference, and Policy
Explanatio	on:					
A. TR  B. LO C. ME D. SE E. EN	ED OUT-OF-TOWN TRANSPORTATION COSTAINSPORTATION COSTAINSPORTATION COSTAINSPORTATION CONFERING AND CONFERING TERTAINMENT (If application ap	TS: ATION (Taxi, Train, ENCE FEES icable) PENSES		\$ \$ \$ \$ \$	600.00 100.00 1,000.00 300.00 795.00 50.00 2845.00	) ) ) )
CERTIFICA	TION BY TRAVELE	<b>R</b> By my signature	below, I certi	fy that the at	ove liste	d out-of-town travel and
	penses conform to the A			and are reas		nd directly related to the
CERTIFICA	TION BY ADMINIS	TRATOR (Where	Administrato	or is the Exec	cutive Cor	nmittee, the Authority
Clerk's signatu By my signatu 1. I have 2. The co Author 3. The co	re is required). re below, I certify the fo	llowing: ed the above out-of-t vel and all identified onable in compariso vel and all identified	town travel re expenses ar n to the antic	equest and the re necessary ipated benefi	e details for the ac it to the A	provided on the reverse. dvancement of the uthority.
Administrato	or's Signature:				Date	
	Y CLERK CERTIFIC					
			ı	nereby certify	, that this	document was approved
(Please leave bla	ank. Whoever clerk's the mee	ting will insert their name	and title.)	ielenà ceitti	y utat utiS	document was approved
by the Execut	MAC COMMUNICES OF ITS	(Leave blank and we will		11100	eting.	

## PAUL ROBINSON

### SAN DIEGO COUNTY REGIONAL AIRPORT AUTHORITY <u>OUT-OF-TOWN TRAVEL REQUEST</u>

#### **GENERAL INSTRUCTIONS:**

- A. All travel requests must conform to applicable provisions of Policies 3.30 and 3.40.
- B. Personnel traveling at Authority expense shall, consistent with the provisions of Policies <u>3.30</u> and <u>3.40</u>; use the most economical means available to affect the travel.

1. TRAVEI Travelers		Paul Robinso	on			Dept: 2	2
Position:	Г Во	pard Member	President/CEO	∫ Ger	n. Counsel	· ·	Chief Auditor
POSILION.	j***** ΛΙ	Lathar Authority	employees (does not re	auiro eveet	itivo aamm	vittaa adminia	strator approval)
0 0475		·		,			
2. DATE C	OF REQUE	51: _03/1//201	6 PLANNED DATE OF	DEPARTUR	E/RETURN	1: 5/24/201	6 <i>I</i> 5/25/2016
of pape	er as neces	•	ride detailed explanation P	n as to the ր 'urpose: At	•	•	ntinue on extra sheets
Explar	nation: Sa	n Diego Region	al Chamber of Commer	ce "Chamb	er Leaders	ship Delegati	on to Sacramento"
	TRANSPO	ORTATION CO	RAVEL EXPENSES STS:				
	AIRFA  OTUE		FATION (Tavi Train Co	D	\$	300.00 100.00	-
В	LODGING		ГАТІОN (Taxi, Train, Ca	ar Keman	\$ \$ \$ \$ \$	260.00	_
	MEALS	•			\$	150.00	
		R AND CONFER	RENCE FEES		\$	225.00	-
E.	ENTERTA	AINMENT (If ap	olicable)		\$		-
		NCIDENTAL EX			\$		_
	TOT	AL PROJECTE	D TRAVEL EXPENSE		\$	1,035.00	=
CERTIF	ICATION	BY TRAVEL	<b>.ER</b> By my signature be	elow. I certif	fv that the	above listed	out-of-town travel and
		.,	Authority's Policies <u>3.30</u>		•		
	business.		<u> </u>	-			. • • · · · · · · · · · · · · · · · · ·
	s Signature:					Date:	
110101010	J - 1.5, 1.4, 1.4, 1.4	Management of the State of the		<del></del>			The second secon
CERTIF	<u>ICATION</u>	BY ADMINIS	STRATOR (Where A	dministrato	r is the Ex	ecutive Com	mittee, the Authority
Clerk's sig	gnature is re	equired).					
By my sig	nature belo	ow, I certify the f	ollowing:				
		•	ved the above out-of-tov ravel and all identified e		•	•	
Αι	uthority's bเ	usiness and rea	sonable in comparison t	to the antici	pated ben	efit to the Au	ıthority.
		ed out-of-town ti olicies <u>3.30</u> and	ravel and all identified e <u>3.40</u> .	xpenses co	nform to t	he requireme	ents and intent of
Adminis	strator's Sig	nature:			· · · · · · · · · · · · · · · · · · ·	Date:	-
<u>AUTHO</u>	RITY CLE	ERK CERTIF	ICATION ON BEHA	ALF OF E	XECUTI	VE COMM	<u>IITTEE</u>
1.				ŀ	nereby cer	tify that this o	document was approved
(Please lea	ave blank, Wh	oever clerk's the mo	eeting will insert their name a	nd title.)			accomment was approved
by the Ex	xecutive Co	mmittee at its	// eave blank and we will in	and the mart!	m	eeting.	

# **BUSINESS EXPENSE**

# **LLOYD HUBBS**

# SAN DIEGO COUNTY REGIONAL AIRPORT AUTHORITY 2016

#### MONTHLY MILEAGE and PARKING FEE REIMBURSEMENT REPORT

EMPLOYEE N	IAME		PERIOD COVERED  March 2016	
4	OYD	HUBBS	March 2016	<del>,,,,</del> ,
DEPARTMEN	TOUSION		,	
				T
Date	Mìles driven	Destination and purpose of trip	Parking fees & other transportation costs paid	\$\$\$
3/17/16	· 60	BOARD MRETINE		
/ '	<del></del>			
	*****			
<u></u>	<del>,, ,, ,, ,, ,, ,, ,, ,, ,, ,, ,, ,, ,, </del>			
ļ				
				· · · · · · · · · · · · · · · · · · ·
	<del></del>			
	~~~~~~~~~~~~~~~~~~~~~~~~~~~~~~~~~~~~~~			
		**************************************		
<del></del>				
<u> </u>				
			**************************************	
	·			
		**************************************		
SUBTOTAL			SUBTOTAL	
PODI GIAL	gur jague Penjarandul		I I SORIOI Wi	

#### Computation of Reimbursement

		60	ク-
REIMBURSEMENT RATE: (see below) *	Rate as of January 2016	X C	).540
TOTAL MILEAGE REIMBURSEMENT			-
PARKING FEES/TOLL CHARGES (ATTACH RECEIPTS)			-
TOTAL REIMBURSEMENT REQUESTED		\$32	-40
l acknowledge that I have read, understand and agree to *Authority Policy 3.30 - Business Expense Reimbursement Policy and that any purchases/claims that are not allowed will be my responsibility. I further certify that this report of business expenses were incurred in connection with official Authority business and is true and correct.  Business Expense Reimbursement Policy 3.30			
SIGNATURE OF EMPLOYEE	DEPT./DIV. HEAD APPROVAL		

#### Item 5

### SAN DIEGO COUNTY REGIONAL AIRPORT AUTHORITY

#### **Board Members**

Robert H. Gleason Board Chair

David Alvarez
C. April Boling
Greg Cox
Jim Desmond
Lloyd B. Hubbs
Jim Janney
Paul Robinson
Mary Sessom

#### <u>DRAFT</u> BOARD AGENDA

Thursday, April 21, 2016 9:00 A.M.

San Diego International Airport SDCRAA Administration Building – Third Floor Board Room 3225 N. Harbor Drive San Diego, California 92101

#### **Ex-Officio Board Members**

Laurie Berman Eraina Ortega Col. Jason G. Woodworth

#### **President / CEO**

Thella F. Bowens

Live webcasts of Authority Board meetings can be accessed at <a href="http://www.san.org/Airport-Authority/Meetings-Agendas/Authority-Board">http://www.san.org/Airport-Authority/Meetings-Agendas/Authority-Board</a>

This Agenda contains a brief general description of each item to be considered. The indication of a recommended action does not indicate what action (if any) may be taken. *Please note that agenda items may be taken out of order.* If comments are made to the Board without prior notice or are not listed on the Agenda, no specific answers or responses should be expected at this meeting pursuant to State law.

Staff Reports and documentation relating to each item of business on the Agenda are on file in Corporate & Information Governance and are available for public inspection.

**NOTE:** Pursuant to Authority Code Section 2.15, all Lobbyists shall register as an Authority Lobbyist with the Authority Clerk within ten (10) days of qualifying as a lobbyist. A qualifying lobbyist is any individual who receives \$100 or more in any calendar month to lobby any Board Member or employee of the Authority for the purpose of influencing any action of the Authority. To obtain Lobbyist Registration Statement Forms, contact the Corporate & Information Governance/Authority Clerk Department.

PLEASE COMPLETE A "REQUEST TO SPEAK" FORM PRIOR TO THE COMMENCEMENT OF THE MEETING AND SUBMIT IT TO THE AUTHORITY CLERK. PLEASE REVIEW THE POLICY FOR PUBLIC PARTICIPATION IN BOARD AND BOARD COMMITTEE MEETINGS (PUBLIC COMMENT) LOCATED AT THE END OF THE AGENDA.

The Authority has identified a local company to provide oral interpreter and translation services for public meetings. If you require oral interpreter or translation services, please telephone the Corporate & Information Governance /Authority Clerk Department with your request at (619) 400-2400 at least three (3) working days prior to the meeting.

#### **CALL TO ORDER:**

#### **PLEDGE OF ALLEGIANCE:**

#### **ROLL CALL:**

#### **PRESENTATIONS:**

### REPORTS FROM BOARD COMMITTEES, AD HOC COMMITTEES, AND CITIZEN COMMITTEES AND LIAISONS:

#### STANDING BOARD COMMITTEES

#### • AUDIT COMMITTEE:

Committee Members: Gleason, Hollingworth, Hubbs, Robinson (Chair), Sessom, Tartre, Van Sambeek

#### • CAPITAL IMPROVEMENT PROGRAM OVERSIGHT COMMITTEE:

Committee Members: Alvarez, Gleason, Hubbs (Chair), Janney, Robinson

#### • EXECUTIVE PERSONNEL AND COMPENSATION COMMITTEE:

Committee Members: Boling, Cox, Desmond (Chair), Hubbs, Sessom

#### • FINANCE COMMITTEE:

Committee Members: Alvarez, Boling (Chair), Cox, Janney, Sessom

#### ADVISORY COMMITTEES

#### • AUTHORITY ADVISORY COMMITTEE:

Liaison: Robinson (Primary), Boling

#### • ART ADVISORY COMMITTEE:

Committee Member: Gleason

#### LIAISONS

#### AIRPORT LAND USE COMPATIBILITY PLAN:

Liaison: Janney

#### • CALTRANS:

Liaison: Berman

#### • INTER-GOVERNMENTAL AFFAIRS:

Liaison: Cox

#### MILITARY AFFAIRS:

Liaison: Woodworth

PORT:

Liaisons: Boling, Cox, Gleason (Primary), Robinson

#### • WORLD TRADE CENTER:

Representatives: Gleason (Primary)

#### **BOARD REPRESENTATIVES (EXTERNAL)**

#### SANDAG TRANSPORTATION COMMITTEE:

Representatives: Boling (Alternate), Janney (Primary)

#### **CHAIR'S REPORT:**

#### PRESIDENT/CEO'S REPORT:

#### **NON-AGENDA PUBLIC COMMENT:**

Non-Agenda Public Comment is reserved for members of the public wishing to address the Board on matters for which another opportunity to speak **is not provided on the Agenda**, and which is within the jurisdiction of the Board. Please submit a completed speaker slip to the Authority Clerk. *Each individual speaker is limited to three (3) minutes. Applicants, groups and jurisdictions referring items to the Board for action are limited to five (5) minutes.* 

**Note:** Persons wishing to speak on specific items should reserve their comments until the specific item is taken up by the Board.

#### CONSENT AGENDA (Items 1-11):

The consent agenda contains items that are routine in nature and non-controversial. Some items may be referred by a standing Board Committee or approved as part of the budget process. The matters listed under 'Consent Agenda' may be approved by one motion. Any Board Member may remove an item for separate consideration. Items so removed will be heard before the scheduled New Business Items, unless otherwise directed by the Chair.

#### 1. APPROVAL OF MINUTES:

The Board is requested to approve minutes of prior Board meetings. RECOMMENDATION: Approve the minutes of the March 7, 2016 special meeting and the March 17, 2016 regular meeting.

# 2. ACCEPTANCE OF BOARD AND COMMITTEE MEMBERS WRITTEN REPORTS ON THEIR ATTENDANCE AT APPROVED MEETINGS AND PREAPPROVAL OF ATTENDANCE AT OTHER MEETINGS NOT COVERED BY THE CURRENT RESOLUTION:

The Board is requested to accept the reports.

RECOMMENDATION: Accept the reports and pre-approve Board member attendance at other meetings, trainings and events not covered by the current resolution.

(Corporate & Information Governance: Tony Russell, Director/Authority Clerk)

3. AWARDED CONTRACTS, APPROVED CHANGE ORDERS FROM FEBRUARY 22, 2016 THROUGH MARCH 20, 2016 AND REAL PROPERTY AGREEMENTS GRANTED AND ACCEPTED FROM FEBRUARY 22, 2016 THROUGH MARCH 20, 2016:

The Board is requested to receive the report. RECOMMENDATION: Receive the report.

(Procurement: Jana Vargas, Director)

4. APRIL 2016 LEGISLATIVE REPORT:

The Board is requested to approve the report.

RECOMMENDATION: Adopt Resolution No. 2016-\_\_\_\_, approving the

April 2016 Legislative Report.

(Inter-Governmental Relations: Michael Kulis, Director)

5. AUTHORIZE AND ADOPT CREATION OF A SEASONAL INTERNATIONAL AIR SERVICE INCENTIVE PROGRAM (SIASIP):

The Board is requested to authorize revisions.

RECOMMENDATION: Adopt Resolution No. 2016-\_\_\_\_, authorizing creation of a Seasonal International Air Service Incentive Program (SIASIP).

(Air Service Development: Hampton Brown, Director)

6. AMEND AUTHORITY POLICY 1.30 – MEETINGS, AGENDAS AND VOTING OF THE BOARD OF DIRECTORS:

The Board is requested to approve an amendment.

RECOMMENDATION: Adopt Resolution No. 2016-\_\_\_\_\_, amending Authority Policy 1.30 – Meetings, Agendas and Voting of the Board of Directors.

(Corporate & Information Governance: Tony Russell, Director/Authority Clerk)

#### CLAIMS

7.	REJECT THE CLAIM OF ANTHONY NACIN: The Board is requested to reject a claim. RECOMMENDATION: Adopt Resolution No. 2016, rejecting the claim of Anthony Nacin. (Legal: Breton Lobner, General Counsel)
COMI	MITTEE RECOMMENDATIONS
CONT	TRACTS AND AGREEMENTS
8.	APPROVE AND AUTHORIZE AN INCREASE IN THE PRESIDENT/CEO'S CHANGE ORDER AUTHORITY FOR NORTH SIDE UTILITY (NSU) STORM DRAIN TRUNK:  The Board is requested to approve an increase in the change order authority. RECOMMENDATION: Adopt Resolution No. 2016, approving and authorizing an increase in the President/CEO's change order authority from \$415,867.20 to an amount not to exceed \$439,895.88, for Project No. 1041818E, NSU Storm Drain Trunk at San Diego International Airport. (Facilities Development: Iraj Ghaemi, Director)
9.	AUTHORIZE THE PRESIDENT/CEO TO EXECUTE THE VEBA TRUST AGREEMENT WITH MATRIX TRUST COMPANY:  The Board is requested to approve an agreement.  RECOMMENDATION: Approval of Resolution No. 2016, authorizing the President/CEO to execute the VEBA Trust Agreement with Matrix Trust Company and perform any and all other actions necessary to maintain administration of the VEBA plan with Genesis Employee Benefits, a division of TASC.  (Talent, Culture & Capability: Kurt Gering, Director)
10.	APPROVE THE ASSIGNMENT OF AUTHORITY AGREEMENT 2091730S WITH STUTZ ARTIANO SHINOFF & HOLTZ APC FOR GENERAL LEGAL SERVICES TO DEVANEY PATE MORRIS & CAMERON LLP: The Board is requested to approve an assignment. RECOMMENDATION: Adopt Resolution No. 2016, approving the assignment of Authority Agreement No. 2091730S with Stutz Artiano Shinoff & Holtz APC for General Legal Services to Devaney Pate Morris & Cameron LLP. (Legal: Breton Lobner, General Counsel)

### 11. GRANT A RENTAL CAR CENTER LEASE AND CONCESSION AGREEMENT TO GREEN MOTION SAN, LLC:

The Board is requested to approve an agreement.

RECOMMENDATION: Adopt Resolution No. 2016-\_\_\_\_\_, authorizing the President/CEO to negotiate and execute a Non-Exclusive On-Airport Rental Car Concession Agreement and a Rental Car Center Lease Agreement with Green Motion SAN, LLC.

(Real Property and Concessions: Eric Podnieks, Program Manager)

CONTRACTS AND AGREEMENTS AND/OR AMENDMENTS TO CONTRACTS AND AGREEMENTS EXCEEDING \$1 MILLION

#### **PUBLIC HEARINGS:**

#### **OLD BUSINESS:**

#### **NEW BUSINESS:**

# 12. APPROVE AND AUTHORIZE THE PRESIDENT/CEO TO EXECUTE A FOURTH AMENDMENT TO THE CONTRACT WITH ACE PARKING FOR PARKING SHUTTLE OPERATIONS:

The Board is requested to approve an amendment.

RECOMMENDATION: Adopt Resolution No. 2016- \_\_\_\_\_, authorizing the President/CEO to execute a Fourth Amendment to the contract with ACE Parking for Parking Shuttle Operations.

(Ground Transportation: David Boenitz, Director)

### 13. STATUS UPDATE AND POSSIBLE DIRECTION ON COMMUNITY NOISE ISSUES:

The Board is requested to receive the report.

RECOMMENDATION: Receive the report.

(Airport Planning & Noise Mitigation: Keith Wilschetz, Director)

#### **CLOSED SESSION:**

#### 14. CONFERENCE WITH LEGAL COUNSEL-EXISTING LITIGATION:

(Cal. Gov. Code § 54956.9(a) and (d)(1).)

<u>Diego Concession Group, Inc. v. San Diego County Regional Airport Authority,</u> San Diego Superior Court Case No. 37-2012-00088083-CU-BT-CTL

#### 15. CONFERENCE WITH LEGAL COUNSEL-EXISTING LITIGATION:

(Cal. Gov. Code § 54956.9(a) and (d)(1).)

<u>Dryden Oaks, LLC v. San Diego County Regional Airport Authority, et al.,</u> San Diego Superior Court, North County, Case No. 37-2014-00004077-CU-EI-NC

#### 16. CONFERENCE WITH LEGAL COUNSEL – EXISTING LITIGATION:

(Cal. Gov. Code § 54956.9(a) and (d)(1).)

Donna Wilson; John Wilson v. San Diego County Regional Airport Authority; Turner-PCL-Flatiron, a joint venture.

San Diego Superior Court Case No. 37-2014-00015326-CU-PO-CTL (Meyer)

#### 17. CONFERENCE WITH LEGAL COUNSEL – EXISTING LITIGATION:

(Cal. Gov. Code § 54956.9(a)):

Maria Paula Bermudez v. San Diego County Regional Airport Authority, American Airlines, Inc., et al.

San Diego Superior Court Case No. 37-2015-00022911-CU-PO-CTL

#### 18. CONFERENCE WITH LEGAL COUNSEL – EXISTING LITIGATION:

(Cal. Gov. Code §54956.9(a) and (d)(1))

Stanley Moore v. San Diego County Regional Airport Authority, et al., San Diego Superior Court Case No. 37-2015-00030676-CU-OE-CTL

#### 19. CONFERENCE WITH LEGAL COUNSEL – EXISTING LITIGATION:

Cal. Gov. Code § 54956.9(a) and (d).

In the matter of the Petition of San Diego County Regional Airport Authority for Review of Action by the California Regional Water Quality Control Board in Issuing Order No. R9-2013-0001, as amended by Orders Nos. R9-2015-0001 and R9-2015-0100 (NPDES NO. CAS0109266) [Water Code §§ 13320(a) and 13321(a)]

### 20. CONFERENCE WITH LEGAL COUNSEL – ANTICIPATED LITIGATION AND EXISTING LITIGATION:

(Significant exposure to litigation pursuant to Cal. Gov. Code §§ 54956.9(a) and 54956.9(b).)

Jay A. Bass, et al v. San Diego City Employees' Retirement System, et al., San Diego Superior Court Case No. 37-2013-00077566-CU-OE-CTL

#### 21. CONFERENCE WITH LEGAL COUNSEL – ANTICIPATED LITIGATION:

(Significant exposure to litigation pursuant to Cal. Gov. Code §§ 54956.9 (b) and 54954.5.)

Re: Investigative Order No. R9-2012-0009 by the California Regional Water Quality Control Board regarding submission of technical reports pertaining to an investigation of bay sediments at the Downtown Anchorage Area in San Diego. Number of potential cases: 1

#### 22. CONFERENCE WITH LEGAL COUNSEL – ANTICIPATED LITIGATION:

(Initiation of litigation pursuant to Cal. Government Code § 54956.9(d).) Number of cases: 2

#### **REPORT ON CLOSED SESSION:**

#### **NON-AGENDA PUBLIC COMMENT:**

Non-Agenda Public Comment is reserved for members of the public wishing to address the Board on matters for which another opportunity to speak **is not provided on the Agenda**, and which is within the jurisdiction of the Board. Please submit a completed speaker slip to the Authority Clerk. *Each individual speaker is limited to three (3) minutes. Applicants, groups and jurisdictions referring items to the Board for action are limited to five (5) minutes.* 

**Note:** Persons wishing to speak on specific items should reserve their comments until the specific item is taken up by the Board.

#### **GENERAL COUNSEL REPORT:**

BUSINESS AND TRAVEL EXPENSE REIMBURSEMENT REPORTS FOR BOARD MEMBERS, PRESIDENT/CEO, CHIEF AUDITOR AND GENERAL COUNSEL WHEN ATTENDING CONFERENCES, MEETINGS, AND TRAINING AT THE EXPENSE OF THE AUTHORITY:

**BOARD COMMENT:** 

**ADJOURNMENT:** 

### Policy for Public Participation in Board, Airport Land Use Commission (ALUC), and Committee Meetings (Public Comment)

- 1) Persons wishing to address the Board, ALUC, and Committees shall complete a "Request to Speak" form prior to the initiation of the portion of the agenda containing the item to be addressed (e.g., Public Comment and General Items). Failure to complete a form shall not preclude testimony, if permission to address the Board is granted by the Chair.
- 2) The Public Comment Section at the beginning of the agenda is limited to eighteen (18) minutes and is reserved for persons wishing to address the Board, ALUC, and Committees on any matter for which another opportunity to speak is not provided on the Agenda, and on matters that are within the jurisdiction of the Board. A second Public Comment period is reserved for general public comment later in the meeting for those who could not be heard during the first Public Comment period.
- 3) Persons wishing to speak on specific items listed on the agenda will be afforded an opportunity to speak during the presentation of individual items. Persons wishing to speak on specific items should reserve their comments until the specific item is taken up by the Board, ALUC and Committees. Public comment on specific items is limited to twenty (20) minutes ten (10) minutes for those in favor and ten (10) minutes for those in opposition of an item. Each individual speaker will be allowed three (3) minutes, and applicants and groups will be allowed five (5) minutes.
- 4) If many persons have indicated a desire to address the Board, ALUC and Committees on the same issue, then the Chair may suggest that these persons consolidate their respective testimonies. Testimony by members of the public on any item shall be limited to three (3) minutes per individual speaker and five (5) minutes for applicants, groups and referring jurisdictions.
- 5) Pursuant to Authority Policy 1.33 (8), recognized groups must register with the Authority Clerk prior to the meeting.
- 6) After a public hearing or the public comment portion of the meeting has been closed, no person shall address the Board, ALUC, and Committees without first obtaining permission to do so.

#### **Additional Meeting Information**

**NOTE:** This information is available in alternative formats upon request. To request an Agenda in an alternative format, or to request a sign language or oral interpreter, or an Assistive Listening Device (ALD) for the meeting, please telephone the Authority Clerk's Office at (619) 400-2400 at least three (3) working days prior to the meeting to ensure availability.

For your convenience, the agenda is also available to you on our website at www.san.org.

For those planning to attend the Board meeting, parking is available in the public parking lot located directly in front of the Administration Building (formerly the Commuter Terminal). Bring your ticket to the third floor receptionist for validation.

You may also reach the Administration Building by using public transit via the San Diego Metropolitan Transit System, Route 992. The MTS bus stop at Terminal 1 is a very short walking distance from the Administration Building. ADA paratransit operations will continue to serve the Administration Building as required by Federal regulation. For MTS route, fare and paratransit information, please call the San Diego MTS at (619) 233-3004 or 511. For other Airport related ground transportation questions, please call (619) 400- 2685.

UPCOMING MEETING SCHEDULE				
Date	Day	Time	Meeting Type	Location
May 19	Thursday	9:00 a.m.	Regular	Board Room

#### Item 6

#### SAN DIEGO COUNTY REGIONAL AIRPORT AUTHORITY

# DRAFT AIRPORT LAND USE COMMISSION AGENDA

Thursday, April 21, 2016 9:00 A.M. or immediately following the Board Meeting

San Diego International Airport
SDCRAA Administration Building – Third Floor
Board Room
3225 N. Harbor Drive
San Diego, California 92101

#### **Board Members**

Robert H. Gleason Board Chair

David Alvarez
C. April Boling
Greg Cox
Jim Desmond
Lloyd B. Hubbs
Jim Janney
Paul Robinson
Mary Sessom

#### **Ex-Officio Board Members**

Laurie Berman Eraina Ortega Col. Jason G. Woodworth

**President / CEO** 

Thella F. Bowens

Live webcasts of Authority Board meetings can be accessed at <a href="http://www.san.org/Airport-Authority/Meetings-Agendas/ALUC">http://www.san.org/Airport-Authority/Meetings-Agendas/ALUC</a>

Pursuant to California Public Utilities Code §§ 21670-21679.5, the Airport Land Use Commission ("Commission") is responsible for coordinating the airport planning of public agencies within San Diego County. The Commission has the legal responsibility to formulate airport land use compatibility plans ("ALUCPs") that will (a) provide for the orderly growth of each public airport and the areas surrounding the airport within the County and (b) safeguard the general welfare of the inhabitants within the vicinity of each airport and the public in general. Pursuant to §21670.3, the San Diego County Regional Airport Authority serves as the Commission.

This Agenda contains a brief general description of each item to be considered. The indication of a recommended action does not indicate what action (if any) may be taken. *Please note that agenda items may be taken out of order.* If comments are made to the Commission without prior notice or are not listed on the Agenda, no specific answers or responses should be expected at this meeting pursuant to State law.

Staff Reports and documentation relating to each item of business on the Agenda are on file in the Corporate & Information Governance/Authority Clerk Department and are available for public inspection.

**NOTE:** Pursuant to Authority Code Section 2.15, all Lobbyists shall register as an Authority Lobbyist with the Authority Clerk within ten (10) days of qualifying as a lobbyist. A qualifying lobbyist is any individual who receives \$100 or more in any calendar month to lobby any Commission Member or employee of the Authority for the purpose of influencing any action of the Authority. To obtain Lobbyist Registration Statement Forms, contact the Corporate & Information Governance/Authority Clerk Department.

PLEASE COMPLETE A "REQUEST TO SPEAK" FORM PRIOR TO THE COMMENCEMENT OF THE MEETING AND SUBMIT IT TO THE AUTHORITY CLERK. PLEASE REVIEW THE POLICY FOR PUBLIC PARTICIPATION IN BOARD AND BOARD COMMISSION MEETINGS (PUBLIC COMMENT) LOCATED AT THE END OF THE AGENDA.

DRAFT - Airport Land Use Commission Agenda Thursday, April 21, 2016 Page 2 of 4

#### **CALL TO ORDER:**

#### **PLEDGE OF ALLEGIANCE:**

#### **ROLL CALL:**

#### **NON-AGENDA PUBLIC COMMENT:**

Non-Agenda Public Comment is reserved for members of the public wishing to address the Commission on matters for which another opportunity to speak **is not provided on the Agenda**, and which is within the jurisdiction of the Commission. Please submit a completed speaker slip to the Authority Clerk. *Each individual speaker is limited to three (3) minutes. Applicants, groups and jurisdictions referring items to the Board for action are limited to five (5) minutes.* 

**Note:** Persons wishing to speak on specific items should reserve their comments until the specific item is taken up by the Commission.

#### **CONSENT AGENDA (Items 1-3):**

The Consent Agenda contains items that are routine in nature and non-controversial. It also contains consistency determinations that have been deemed consistent or conditionally consistent. The matters listed under 'Consent Agenda' may be approved by one motion. Any Commission Member may remove an item for separate consideration. Items so removed will be heard before the scheduled New Business items, unless otherwise directed by the Chair.

#### 1. APPROVAL OF MINUTES:

The Airport Land Use Commission is requested to approve minutes of prior Commission meetings.

RECOMMENDATION: Approve the minutes of the March 17, 2016 regular meeting.

#### CONSISTENCY DETERMINATIONS

2. CONSISTENCY DETERMINATION – SAN DIEGO INTERNATIONAL AIRPORT - AIRPORT LAND USE COMPATIBILITY PLAN – CONSTRUCTION OF 25 ATTACHED RESIDENTIAL UNITS WITH LEASABLE COMMERCIAL SPACE AT 2466 FIRST AVENUE, CITY OF SAN DIEGO:

The Commission is requested to make a consistency determination on a proposed project in the City of San Diego.

RECOMMENDATION: Adopt Resolution No. 2016-\_\_\_\_\_ ALUC, making the determination that the project is conditionally consistent with the San Diego International Airport - Airport Land Use Compatibility Plan.

(Airport Planning: Angela Jamison, Manager)

DRAFT - Airport Land Use Commission Agenda Thursday, April 21, 2016 Page 3 of 4

#### **PUBLIC HEARINGS:**

#### **OLD BUSINESS:**

#### **NEW BUSINESS:**

### 3. STATUS UPDATE AND POSSIBLE POLICY DIRECTION ON AIRPORT LAND USE COMPATIBILITY PLANS:

The Commission is requested to receive a status update presentation on Airport Land Use Compatibility Plans.

RECOMMENDATION: Receive the presentation and possibly provide policy direction to staff.

(Airport Planning: Angela Jamison, Manager)

#### **COMMISSION COMMENT:**

#### **ADJOURNMENT:**

### Policy for Public Participation in Board, Airport Land Use Commission (ALUC), and Committee Meetings (Public Comment)

- 1) Persons wishing to address the Board, ALUC, and Committees shall complete a "Request to Speak" form prior to the initiation of the portion of the agenda containing the item to be addressed (e.g., Public Comment and General Items). Failure to complete a form shall not preclude testimony, if permission to address the Board is granted by the Chair.
- 2) The Public Comment Section at the beginning of the agenda is limited to eighteen (18) minutes and is reserved for persons wishing to address the Board, ALUC, and Committees on any matter for which another opportunity to speak is not provided on the Agenda, and on matters that are within the jurisdiction of the Board. A second Public Comment period is reserved for general public comment later in the meeting for those who could not be heard during the first Public Comment period.
- 3) Persons wishing to speak on specific items listed on the agenda will be afforded an opportunity to speak during the presentation of individual items. Persons wishing to speak on specific items should reserve their comments until the specific item is taken up by the Board, ALUC and Committees. Public comment on specific items is limited to twenty (20) minutes ten (10) minutes for those in favor and ten (10) minutes for those in opposition of an item. Each individual speaker will be allowed three (3) minutes, and applicants and groups will be allowed five (5) minutes.
- 4) If many persons have indicated a desire to address the Board, ALUC and Committees on the same issue, then the Chair may suggest that these persons consolidate their respective testimonies. Testimony by members of the public on any item shall be limited to three (3) minutes per individual speaker and five (5) minutes for applicants, groups and referring jurisdictions.
- 5) Pursuant to Authority Policy 1.33 (8), recognized groups must register with the Authority Clerk prior to the meeting.
- 6) After a public hearing or the public comment portion of the meeting has been closed, no person shall address the Board, ALUC, and Committees without first obtaining permission to do so.

#### **Additional Meeting Information**

**NOTE:** This information is available in alternative formats upon request. To request an Agenda in an alternative format, or to request a sign language or oral interpreter, or an Assistive Listening Device (ALD) for the meeting, please telephone the Authority Clerk's Office at (619) 400-2400 at least three (3) working days prior to the meeting to ensure availability.

For your convenience, the agenda is also available to you on our website at www.san.org.

For those planning to attend the Board meeting, parking is available in the public parking lot located directly in front of the Administration Building (formerly the Commuter Terminal). Bring your ticket to the third floor receptionist for validation.

You may also reach the Administration Building by using public transit via the San Diego Metropolitan Transit System, Route 992. The MTS bus stop at Terminal 1 is a very short walking distance from the Administration Building. ADA paratransit operations will continue to serve the Administration Building as required by Federal regulation. For MTS route, fare and paratransit information, please call the San Diego MTS at (619) 233-3004 or 511. For other Airport related ground transportation questions, please call (619) 400- 2685.

UPCOMING MEETING SCHEDULE				
Date	Day	Time	Meeting Type	Location
May 19	Thursday	9:00 a.m.	Regular	Board Room