Quieter Home Program
 Curfew Violation Review
 Missed Approach Statistics
 Early Turn Statistics
 Noise Complaints Statistics

#### **OUIETER HOME PROGRAM**



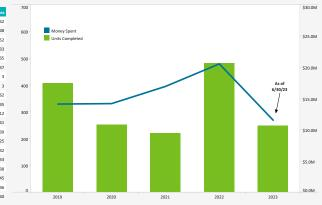
QNRP: Quieter Non-Residential Program

Quieter	Home	Program	As Of:	6/30/2023

Quieter Home Frogram As Or. 0/30/2023	
Status of Homes	
Added this Month	15
Homes Completed this Month	48
Estimated Homes to Complete in CY 2023	400
Homes on Wait List	508
Total Homes Completed	5,39
Amount Spent on Multi-Family Units (USD) this Month	1,166,078,96

From 2001 – 2009, \$89.8 Million Was Spent To Complete 1,334 Homes

Project	Estimated Construction Start	# Home
11.10	In Process	142
11.11	In Process	48
11.12	In Process	52
12.1	Summer 2023	33
12.2	In Process	35
12.3	Summer 2023	37
12.4 (QNRP)	Winter 2024	3
12.5 (QNRP)	Summer 2024	
12.6	Summer 2023	62
12.7	Fall 2023	35
12.8	Winter 2023	12
12.9	Spring 2024	41
12.10	Winter 2024	39
12.11	Spring 2024	25
12.12	Spring 2024	32
13.1	Summer 2024	33
13.2	Summer 2024	38
13.3	Fall 2024	45
13.4	Fall 2024	36
13.5	Winter 2024	40



Program Boundary Maps







Data Disclaimer: We do our best to ensure that the data we release is complete, accurate and unful. However, because we do not create the data, and because the processing required to make the data unful is complex, we are not liable for omissions, inaccuracies or changes in the data.




Noise Curfew Violations: Any aircraft that departs after 11:30 p.m. and before 6:30 a.m. is subject to a penalty.

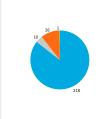
### Curfew Violations (May - June 2023)

current violations (may	- Julic 2023)		
Date, Time	Airline	Aircraft Type	Status
5/20/2023, 01:54 AM	Frontier Airlines	A20N	Pending Review
5/20/2023, 11:31 PM	Frontier Airlines	A20N	Pending Review
5/20/2023, 12:30 AM	Frontier Airlines	A320	Pending Review
5/21/2023, 11:42 PM	Frontier Airlines	A20N	Pending Review
5/21/2023, 12:00 AM	Frontier Airlines	A20N	Pending Review
5/23/2023, 11:35 PM	Frontier Airlines	A20N	Pending Review
5/23/2023, 11:53 PM	Frontier Airlines	A20N	Pending Review
5/25/2023, 12:13 AM	Frontier Airlines	A20N	Pending Review
5/30/2023, 11:52 PM	United Airlines	B739	Pending Review
5/30/2023, 12:25 AM	American Airlines	A21N	Pending Review
6/4/2023, 12:14 AM	Air Canada	B38M	Pending Review
6/6/2023, 11:45 PM	American Airlines	A21N	Not Fined
6/6/2023, 11:47 PM	FedEx Express	B763	Pending Review
6/18/2023, 01:07 AM	Air Canada	B38M	Pending Review
6/20/2023, 11:56 PM	Delta Air Lines	A321	Pending Review
6/20/2023, 12:24 AM	Execaire Inc	B38M	Pending Review
6/22/2023, 12:12 AM	United Airlines	A320	Pending Review
6/23/2023, 11:59 PM	Air Canada	B38M	Pending Review
6/24/2023, 11:57 PM	United Airlines	B738	Pending Review
6/25/2023, 11:32 PM	Delta Air Lines	A321	Pending Review
6/26/2023, 02:13 AM	Air Canada	B38M	Pending Review

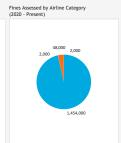
## Annual Violations and Penalties Assessed (Year-to-Date)

Year	Total Violations	Fines Assessed
2019	46	\$132,000
2020	18	\$16,000
2021	52	\$204,000
2022	89	\$804,000
2023	97	\$484,000





M - Mil



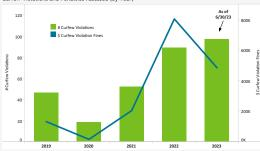
irline Category	# Curfew Violations	\$ Curfew Violation Fines
- Air	218	\$1,454,000
- Cargo	10	\$2,000
i - G/A	26	\$48,000
и - Mil	1	\$2,000

## Curfew Violations and Penalties Assessed (by Year)

Air Canada

6/26/2023, 11:32 PM

6/26/2023, 11:50 PM



United Airlines B739 Pending Review

B38M

Pending Review

Data Disclaimer: We do our best to ensure that the data we release is complete, accurate and useful. However, because we do not create the data, and because the processing required to make the data useful is complex, we are not liable for omissions, inaccuracies or changes in the data.

### MISSED APPROACH STATISTICS



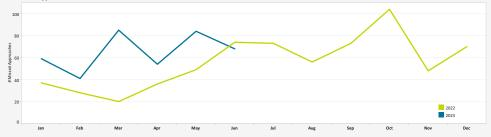
Missed Approaches: A procedure to maintain safety, initiated by the pilot or Air Traffic Control (ATC) for a pilot to abandon the approach to landing.



## Missed Approach Location Statistics

	Apr		May		Jun					
	Day	Night	Day	Night	Day	Night		Apr	May	Jur
Between Noise Dot #1 - Noise Dot #2	1	1	0	2	0	0	Between 265*-295* Heading (Standard)	27	50	32
Between Noise Dot #2 - JETTI	14	2	22	6	15	3	East of Airport	14	18	16
Between JETTI - Noise Dot #3	6	3	19	1	13	1	Left of 265*	10	10	1
Between Noise Dot #3 - Noise Dot #4	9	0	7	0	12	1	Right of 295"	3	3	!
Retween Noise Dat #4 - Noise Dat #5	1	0	1	0	1	0				

# Total Missed Approaches



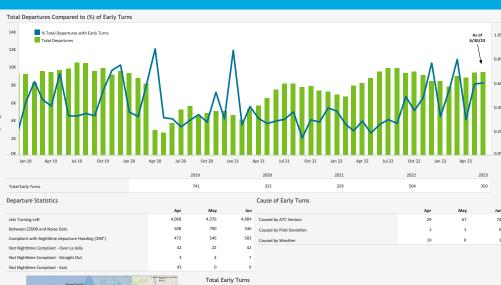
Data Disclaimer: We do our best to ensure that the data we release is complete, accurate and useful. However, because we do not create the data, and because the processing required to make the data useful is complex, we are not liable for omissions, inaccuracies or changes in the data.

### **EARLY TURN STATISTICS**

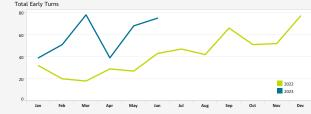


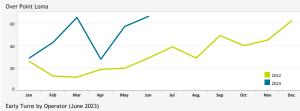
The Airport Authority has defined early turns as those aircraft that turn right prior to FAA Noise Dot #1 at the 295-degree heading or turn left prior to the FAA Noise Dot #3 at the 265-degree heading.

CRAIG AIR LLC
WESTWAYS AVIATION LLC











Airline		Total Operator Departures	% Departures with Left Early Turns
Southwest Airlines	13	6,280	0.2%
United Airlines	7	1,728	0.4%
Alaska Airlines	4	1,623	0.2%
SkyWest Airlines	1	1,600	0.1%
Delta Air Lines	12	1,597	0.8%
American Airlines	10	1,379	0.7%
General Aviation	5	682	0.7%
Frontier Airlines	5	445	1.1%
jetBlue Airways	3	299	1.0%
Air Canada	1	150	0.7%
British Airways	1	58	1.7%
Flight Options	1	14	7.1%
let Linx Aviation Corp	1	9	11.1%

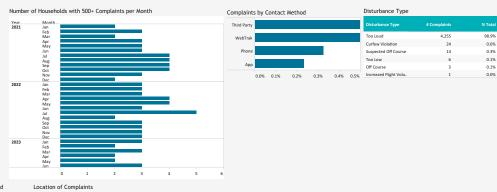
Airline	Right Early Turns	Total Operator Departures	% Departures with Right Early Turns
Southwest Airlines	2	6,280	0.0%
Alaska Airlines	1	1,623	0.1%
Delta Air Lines	1	1,597	0.1%
General Aviation	3	682	0.4%
Air Canada	1	150	0.7%
Chrysler Aviation Inc	1	13	7.7%

Data Disclaimer: We do our best to ensure that the data we release is complete, accurate and useful. However, because we do not create the data, and because the processing required to make the data useful is complex, we are not liable for omissions, inaccuracies or changes in the data





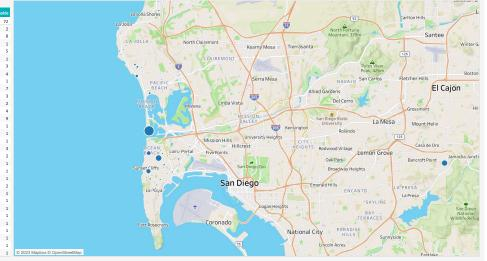
The Authority reports all complaints.



Number of Complaints by Neighborhood (June 2023)

University Heights

Neighborhood	Total Complaints	Total Househo
Grand Total	4,303	
Mission Beach	1,786	
Point Loma Heights	702	
Spring Valley	596	
Sunset Cliffs	387	
Ocean Beach	287	
Bird Rock	183	
Pacific Beach	77	
Muirlands	58	
Loma Portal	46	
Beach Barber Tract	38	
La Jolla Heights	33	
Roseville-Fleet Ridge	29	
Wooded Area	19	
Casa De Oro-Mount Helix	10	
Bay Terraces	9	
Del Mar Heights	8	
a Playa	7	
Bankers Hill	5	
La Jolla Mesa	4	
La Jolla Shores	4	
Lower Hermosa	4	
Roseville Fleetridge	2	
Del Mar	1	
Golden Hill	1	
La Jolla Alta	1	
La Jolla Shores	1	
La Mesa	1	
Laguna Niguel	1	
Loma Heights	1	
Roseville Fleetride	1	



te and useful. However, because we do not create the data, and because the processing required to make the data useful is