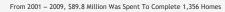
### QUIETER HOME PROGRAM



Quieter Home Program As Of: 4/30/2020						
Status of Homes						
Homes on Wait List	887					
Homes Added to Wait List This Month	16					
Homes Completed This Month	10					
Total Homes Completed	4,340					
Estimated Homes to Complete in CY 2020	400					

Project	Estimated Construction Start	# Homes
9.12	Underway	32
10.2	Underway	63
10.3	Summer 2020	10
10.4	Fall 2020	57
10.5	Fall 2020	13
10.6	Winter 2020	27
10.7	Winter 2020	40
10.8	Spring 2021	51
10.9	Spring 2021	18
10.10	Summer 2021	41
10.11	Fall 2021	65





Overall Experience



#### Effectiveness

Post – Construction Homeowner Survey Results

Question	Answer	
Effectiveness of Doors	Significant Improvement	82%
	Slight Improvement	13%
	No Improvement	4%
	Not Installed	1%
Effectiveness of Ventilation	Significant Improvement	74%
	Slight Improvement	12%
	No Improvement	8%
	Not Installed	5%
Effectiveness of Windows	Significant Improvement	87%
	Slight Improvement	12%
	No Improvement	2%
	Not Installed	0%

Data Disclaimer: We do our best to ensure that the data we release is complete, accurate and useful. However, because we do not create the data, and because the processing required to make the data useful is complex, we are not liable for omissions, inaccuracies or changes in the data.

Quieter Home Program	Curfew Violation Review	Missed Approach Statistics	Early Turn Statistics	Noise Complaints S	tatistics
CURFEW VIOLATIONS					
a l	Curfew Violations (None for April, 2020)		Annual Violations	and Penalties Assessed (Year-t	.o-Date)
SAN DIEGO			Year	Total Violations	Fines Assessed
LET'S GO.			2014	47	\$178,000
Noise Curfew Violations: Any aircraft			2015	55	\$152,000
that departs after 11:30 p.m. and before 6:30 a.m. is subject to a			2016	84	\$558,000
penalty.			2017	71	\$376,000
			2018	60	\$254,000
			2019	46	\$132,000
			2020	10	\$4,000
			2020	10	\$4,00



Data Disclaimer: We do our best to ensure that the data use release is complete, accurate and useful. However, because we do not create the data, and because the processing required to make the data useful is complex, we are not liable for omissions, inaccuracies or changes in the data.

760

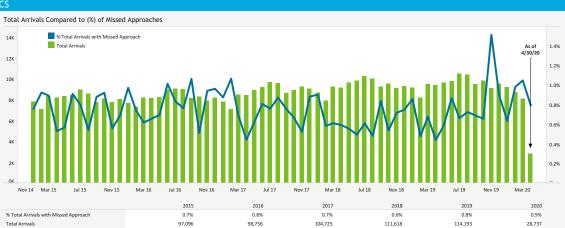
895

721

264

#### MISSED APPROACH STATISTICS





Missed Approaches: A procedure to maintain safety, initiated by the pilot or Air Traffic Control (ATC) for a pilot to abandon the approach to landing.



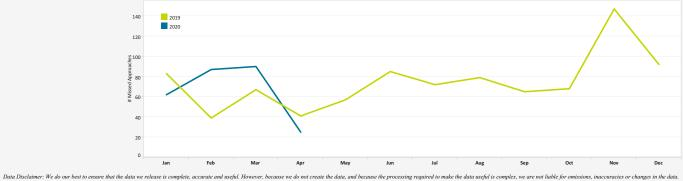
Total Arrivals Total Missed Approaches


missed Approach Edución Statistics										
	Feb		Mar		Apr			Feb		
	Day	Night	Day	Night	Day	Night		Feb	Mar	
Between Noise Dot #1 - Noise Dot #2	2	1	2	3	0	1	Between 265°-295* Heading (Standard)	65	62	
Between Noise Dot #2 - JETTI	31	5	30	11	9	3	East of Airport	4	18	
Between JETTI - Noise Dot #3	14	6	10	6	1	0	Left of 265"	13	7	
Between Noise Dot #3 - Noise Dot #4	13	0	5	1	1	0	Right of 295"	5	3	
Between Noise Dot #4 - Noise Dot #5	0	0	1	0	0	0				

795

832





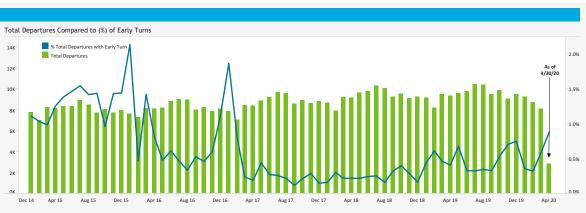


Early Turn Statistics

## EARLY TURN STATISTICS

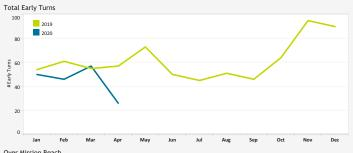


The Airport Authority has defined early turns as those aircraft that turn right prior to FAA Noise Dot #1 at the 295-degree heading or turn left prior to the FAA Noise Dot #3 at the 265-degree heading.



	2015		2016	2017	2018	2019		2020
Total Early Turns	1,421		914	558	395	741		179
Departure Statistics (Apr 2020)								
	Feb	Mar	Apr			Feb	Apr	Mar
Jets Turning Left	4,071	3,776	1,360	# Caused by ATC Vectors		41	18	49
Between ZZ000 & Noise Dots	600	744	290	# Caused by Pilot Deviation		2	0	0
Compliant with Nighttime Departure Heading (290°)	207	366	63	# Caused by Weather		3	8	8
Not Nighttime Compliant: Straight Out	5	11	1					
Not Nighttime Compliant: East	12	0	0					
Not Nighttime Compliant: Over La Jolla	11	11	6					





Over Point Loma 80 2019 2020 40 multiple for the formula fo 20 0 Jan Feb Mar Apr May Jun Jul Aug Oct Nov Dec Early Turns by Operator (Apr 2020)

15	2019		$\Delta$	~	$\overline{\ }$						/	/
10	7	Γ					_			$\checkmark$		
0	Jan	Feb	Mar	Apr	May	Jun	Jul	Aug	Sep	Oct	Nov	Dec

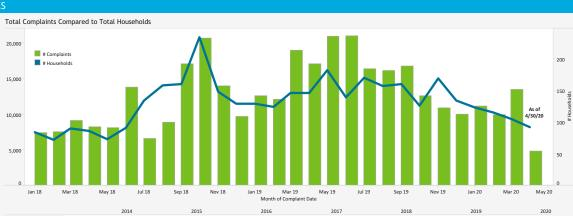
Larty runns by Operator (Apr 20.	20)			Larty Turn by Operato	n (Api 2020)		
Airline	Early Turns Over Point Loma	Total Operator Departures	% Departures with Early Turns Over Point Loma	Airline	Early Turns Over Mission Beach	Total Operator Departures	% Departures with Early Turns Over Mission Beach
Southwest Airlines	11	2,352	0.5%	General Aviation	2	290	0.7%
United Airlines	4	242	1.7%	Southwest Airlines	1	2,352	0.0%
American Airlines	4	617	0.6%				
Delta Air Lines	3	418	0.7%				
Alaska Airlines	1	235	0.4%				

Data Disclaimer: We do our best to ensure that the data we release is complete, accurate and useful. However, because we do not create the data, and because the processing required to make the data useful is complex, we are not liable for omissions, inaccuracies or changes in the data.

Total Complaints

# NOISE COMPLAINT STATISTICS





139 Number of Households with 500+ Complaints per Month Complaints by Contact Method (Apr 2020)

1,698

30,932 75,312

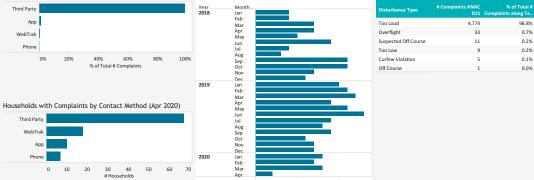
5 10 # Households GT 500 Complaints

Disturbance Type (Apr 2020)

185,771

39,487

131,295



0

The Authority reports all complaints.

Number of Complaints by Neighborhood (Apr 2020) Location of Complaints (Apr 2020) Neighb Grand Total 4.833 1,307 1,190 Point Loma Heights Mission Beach Sunset Cliffs Pacific Beach 437 431 304 258 249 Spring Valley Bird Rock El Cerrito Del Mar Heights The Muirlands 2 205 78 Ocean Beach 56 49 35 30 Beach Barber Tract Wooded Area La Playa Roseville-Fleet Ridge 28 28 24 24 Upper Hermosa La Jolla Shores Lower Hermos Casa De Oro-Mt. Helix 22 18 Fallbrook La Jolla Alta 18 • La Jolla Mesa 16 La Mesa Clairemont Mesa W Dana Point La Jolla Heights Loma Portal South Park Allied Gardens Carlsbad Eastlake Greens Hidden Valley La Jolla Village Middletown Old Town Point Loma Rancho San Diego

Data Disclaimer: We do our best to ensure that the data we release is complete, accurate and useful. However, because we do not create the data, and because the processing required to make the data useful is complex, we are not liable for omissions, inaccuracies or changes in the data