# SAN DIEGO COUNTY REGIONAL AIRPORT AUTHORITY

#### SPECIAL BOARD MEETING and EXECUTIVE/FINANCE COMMITTEE

#### AGENDA

Thursday, February 15, 2018 9:00 A.M.

San Diego International Airport SDCRAA Administration Building -- Third Floor Board Room 3225 N. Harbor Drive San Diego, CA 92101

This Agenda contains a brief general description of each item to be considered. The indication of a recommended action does not indicate what action (if any) may be taken. If comments are made to the Board or Committee without prior notice or are not listed on the Agenda, no specific answers or responses should be expected at this meeting pursuant to State law. *Please note that agenda items may be taken out of order.* 

Staff Reports and documentation relating to each item of business on the Agenda are on file in Corporate & Information Governance and are available for public inspection.

Board members who are not members of the Committee may attend and participate in Committee discussions. To preserve the proper function of the Committee, only members officially assigned to the Committee are entitled to vote on any item before the Committee. The Committee only has the power to review items and make recommendations to the Board. Accordingly, the Committee cannot, and will not, take any final action that is binding on the Board or the Authority, even if a quorum of the Board is present.

PLEASE COMPLETE A "REQUEST TO SPEAK" FORM PRIOR TO THE COMMENCEMENT OF THE MEETING AND SUBMIT IT TO THE AUTHORITY CLERK. PLEASE REVIEW THE POLICY FOR PUBLIC PARTICIPATION IN BOARD AND BOARD COMMITTEE MEETINGS (PUBLIC COMMENT) LOCATED AT THE END OF THE AGENDA.



C. April Boling Chairman

**Board Members** 

Greg Cox Jim Desmond Mark Kersey Paul Robinson Michael Schumacher Mary Sessom Mark B. West

#### **Ex-Officio Board Members**

Cory Binns Col. Jason Woodworth

> President / CEO Kimberly J. Becker

Special Board & Executive/Finance Committee Agenda Thursday, February 15, 2018 Page **2** of **4** 

#### CALL TO ORDER:

#### PLEDGE OF ALLEGIANCE:

#### ROLL CALL:

Board

Board Members:	Boling (Chair), Binns (Ex-Officio) Cox, Desmond, Kersey,
	Robinson, Schumacher, Sessom, West, Woodworth (Ex-
	Officio)

#### Executive Committee

#### Finance Committee

Committee Members: Boling (Chair), Cox, Sessom, West

#### NON-AGENDA PUBLIC COMMENT

Non-Agenda Public Comment is reserved for members of the public wishing to address the Board or Committee on matters for which another opportunity to speak **is not provided on the Agenda**, and which is within the jurisdiction of the Board or Committee. Please submit a completed speaker slip to the Authority Clerk. *Each individual speaker is limited to three (3) minutes. Applicants, groups and jurisdictions referring items to the Board for action are limited to five (5) minutes.* 

**Note:** Persons wishing to speak on specific items should reserve their comments until the specific item is taken up by the Board or Committee.

#### **NEW BUSINESS:**

1. APPROVAL OF MINUTES: RECOMMENDATION: Approve the minutes of the January 22, 2018 regular meeting.

#### FINANCE COMMITTEE

#### **NEW BUSINESS:**

2. REVIEW OF THE UNAUDITED FINANCIAL STATEMENTS FOR THE SEVEN MONTHS ENDED JANUARY 31, 2018: Presented by: Kathy Kiefer, Senior Director, Finance and Asset Management Special Board & Executive/Finance Committee Agenda Thursday, February 15, 2018 Page **3** of **4** 

# 3. REVIEW OF THE AUTHORITY'S INVESTMENT REPORT AS OF JANUARY 31, 2018:

Presented by: Geoff Bryant, Manager, Airport Finance

#### EXECUTIVE COMMITTEE

#### **NEW BUSINESS:**

4. PRE-APPROVAL OF TRAVEL REQUESTS AND APPROVAL OF BUSINESS AND TRAVEL EXPENSE REIMBURSEMENT REQUESTS FOR BOARD MEMBERS, THE PRESIDENT/CEO, THE CHIEF AUDITOR AND GENERAL COUNSEL:

RECOMMENDATION: Pre-approve travel requests and approve business and travel expense reimbursement requests. Presented by: Tony R. Russell, Director, Corporate & Information

Governance/Authority Clerk

#### **REVIEW OF FUTURE AGENDAS:**

5. REVIEW OF THE DRAFT AGENDA FOR THE MARCH 1, 2018 BOARD MEETING:

Presented by: Kimberly J. Becker, President/CEO

6. REVIEW OF THE DRAFT AGENDA FOR THE MARCH 1, 2018 AIRPORT LAND USE COMMISSION MEETING: Presented by: Kimberly J. Becker, President/CEO

#### BOARD

#### NEW BUSINESS:

7. APPROVE AND AUTHORIZE THE PRESIDENT/CEO TO EXECUTE A SECOND AMENDMENT TO AN EXISTING REVOLVING LINE OF CREDIT WITH U.S. BANK NATIONAL ASSOCIATION:

The Board is requested to approve the amendment.

RECOMMENDATION: Adopt Resolution No. 2018-0015, approving a second amendment to an existing revolving line of credit and certain other documents and matters related to the revolving line of credit with U.S. Bank National Association.

#### **CLOSED SESSION:**

#### **REPORT ON CLOSED SESSION:**

#### **BOARD AND COMMITTEE MEMBER COMMENTS:**

#### ADJOURNMENT:

#### Policy for Public Participation in Board, Airport Land Use Commission (ALUC), and Committee Meetings (Public Comment)

- Persons wishing to address the Board, ALUC, and Committees shall complete a "Request to Speak" form prior to the announcement of that portion of the agenda containing the item to be addressed (e.g., Public Comment and General Items). Failure to complete a form shall not preclude testimony, if permission to address the Board is granted by the Chair.
- 2) The Public Comment period at the beginning of the agenda is limited to eighteen (18) minutes and is reserved for persons wishing to address the Board, ALUC, or Committee on any matter for which another opportunity to speak is not provided on the Agenda, and on matters that are within the jurisdiction of the Board. A second Public Comment period is reserved for general public comment later in the meeting for those who were not heard during the first Public Comment period.
- 3) Persons wishing to speak on a specific item listed on the agenda will be afforded an opportunity to speak during the presentation of that individual item. Persons wishing to speak on a specific item should reserve their comments until the item is taken up by the Board, ALUC or Committee. Public comment on a specific item is limited to twenty (20) minutes ten (10) minutes for those in favor and ten (10) minutes for those in opposition of an item. Each individual speaker will be allowed three (3) minutes, and applicants and groups will be allowed five (5) minutes.
- 4) If many persons have indicated a desire to address the Board, ALUC or Committees on the same issue, then the Chair may suggest that these persons consolidate their respective testimonies. Testimony by members of the public on any item shall be limited to three (3) minutes per individual speaker and five (5) minutes for applicants, groups and referring jurisdictions.
- 5) Pursuant to Authority Policy 1.33 (8), recognized groups must register with the Authority Clerk prior to the meeting.
- After a public hearing or the Public Comment portion of the meeting has been closed, no person shall address the Board, ALUC, and Committees without first obtaining permission to do so.

#### Additional Meeting Information

**NOTE:** This information is available in alternative formats upon request. To request an Agenda in an alternative format, or to request a sign language or oral interpreter, or an Assistive Listening Device (ALD) for the meeting, please telephone the Authority Clerk's Office at (619) 400-2400 at least three (3) working days prior to the meeting to ensure availability.

For your convenience, the agenda is also available to you on our website at <u>www.san.org</u>.

For those planning to attend the Board meeting, parking is available in the public parking lot located directly in front of the SDCRAA Administration Building. Bring your ticket to the third floor receptionist for validation.

You may also reach the SDCRAA Administration Building by using public transit via the San Diego MTS system, Route 992. For route and fare information, please call the San Diego MTS at (619) 233-3004 or 511.

	UPCOMIN	IG MEETING SC	HEDULE	
Date	Day	Time	Meeting Type	Location
March 26	Monday	9:00 A.M.	Regular	Board Room
April 23	Monday	9:00 A.M.	Regular	Board Room
May 24	Thursday	9:00 A.M.	Regular	Board Room

#### DRAFT SAN DIEGO COUNTY REGIONAL AIRPORT AUTHORITY EXECUTIVE AND FINANCE COMMITTEE MEETING MINUTES MONDAY, JANUARY 22, 2018 BOARD ROOM

**CALL TO ORDER:** Chairman Boling called the Executive and Finance Committee Meeting to order at 9:03 a.m., on Monday, January 22, 2018, in the Board Room of the San Diego International Airport, Administration Building, 3225 N Harbor Drive, San Diego, CA 92101.

PLEDGE OF ALLEGIANCE: Board Member Sessom led the Pledge of Allegiance.

#### ROLL CALL:

#### **Executive Committee**

Present:	Committee Members:	Boling (Chairman), Janney, Robinson
	Board Members:	Kersey
Absent:	Committee Members:	None

#### Finance Committee

Present:	Committee Members:	Boling (Chairman), Cox, Janney, Sessom
Absent:	Committee Members:	None

Also Present: Kimberly J. Becker, President/CEO; Amy Gonzalez, General Counsel; Tony Russell, Director, Corporate & Information Governance/Authority Clerk; Martha Morales, Assistant Authority Clerk I

#### NON-AGENDA PUBLIC COMMENT: None

#### NEW BUSINESS:

#### 1. APPROVAL OF MINUTES:

RECOMMENDATION: Approve the minutes of the December 21, 2017, regular meeting.

ACTION: Moved by Board Member Janney and seconded by Chairman Boling to approve staff's recommendation. Motion carried unanimously noting Board Member Robinson's ABSTENTION.

#### FINANCE COMMITTEE NEW BUSINESS:

# 2. REVIEW OF THE UNAUDITED FINANCIAL STATEMENTS FOR THE SIX MONTHS ENDED DECEMBER 31, 2017:

Kathy Kiefer, Senior Director, Finance and Asset Management, provided a presentation on the Review of the Unaudited Financial Statements for the Six Months Ended December 31, 2017, which included Enplanements, Gross Landing Weight Units, Car Rental License Fees, Food and Beverage Concessions Revenue, Retail Concessions Revenue, Total Terminal Concessions, Parking Revenue, Operating Revenues for the Month Ended December 31, 2017, Operating Expenses for the Month Ended December 31, 2017, Net Operating Income Summary for the Month Ended December 31, 2017, Nonoperating Revenues & Expenses for the Month Ended December 31, 2017, Operating Revenues for the Six Months Ended December 31, 2017, Operating Revenues for the Six Months Ended December 31, 2017, Net Operating Income Summary for the Six Months Ended December 31, 2017, Net Operating Income Summary for the Six Months Ended December 31, 2017, Net Operating Revenues for the Six Months Ended December 31, 2017, Net Operating Income Summary for the Six Months Ended December 31, 2017, Net Operating Income Summary for the Six Months Ended December 31, 2017, Net Operating Income Summary for the Six Months Ended December 31, 2017, Net Operating Income Summary for the Six Months Ended December 31, 2017, Net Operating Income Summary for the Six Months Ended December 31, 2017, Net Operating Income Summary for the Six Months Ended December 31, 2017, Net Operating Income Summary for the Six Months Ended December 31, 2017, Net Operating Income Summary for the Six Months Ended December 31, 2017, Statements of Net Positions as of December 31, 2017.

#### ACTION: Moved by Board Member Janney and seconded by Board Member Cox to approve staff's recommendation. Motion carried unanimously.

Board Member Kersey arrived to the meeting at 9:10 a.m.

# 3. REVIEW OF THE AUTHORITY'S INVESTMENT REPORT AS OF DECEMBER 31, 2017:

Geoff Bryant, Manager, Airport Finance, provided a presentation on the Authority's Investment Report as of December 31, 2017 which included Total Portfolio Summary, Portfolio Composition by Security Type, Portfolio Composition by Credit Rating, Portfolio Composition by Maturity, Benchmark Comparison, Detail of Security Holdings as of December 31, 2017, Portfolio Investment Transactions from October 1, 2017 – December 31, 2017, Bond Proceeds Summary, Bond Proceeds Investment Transactions.

ACTION: Moved by Board Member Cox and seconded by Board Member Janney to approve staff's recommendation. Motion carried unanimously.

#### EXECUTIVE COMMITTEE NEW BUSINESS:

4. PRE-APPROVAL OF TRAVEL REQUESTS AND APPROVAL OF BUSINESS AND TRAVEL EXPENSE REIMBURSEMENT REQUESTS FOR BOARD MEMBERS, THE PRESIDENT/CEO, THE CHIEF AUDITOR AND GENERAL COUNSEL:

RECOMMENDATION: Pre-approve travel requests and approve business and travel expense reimbursement requests.

Draft - Executive and Finance Committee Meeting Minutes Monday, January 22, 2018 Page 3 of 3

ACTION: Moved by Board Member Robinson and seconded by Janney to approve staff's recommendation. Motion carried unanimously.

#### **REVIEW OF FUTURE AGENDAS:**

5. REVIEW OF THE DRAFT AGENDA FOR THE FEBRUARY 1, 2018 BOARD MEETING:

Kimberly J. Becker, President/CEO, provided an overview of the draft agenda for the February 1, 2018, Board meeting.

6. REVIEW OF THE DRAFT AGENDA FOR THE FEBRUARY 1, 2018 AIRPORT LAND USE COMMISSION MEETING: Kimberly J. Becker, President/CEO, provided an overview of the draft agenda for

the February 1, 2018, ALUC meeting.

#### COMMITTEE MEMBER COMMENTS: None

**ADJOURNMENT:** The meeting adjourned at 9:31 a.m.

APPROVED BY A MOTION OF THE SAN DIEGO COUNTY REGIONAL AIRPORT AUTHORITY EXECUTIVE COMMITTEE THIS 15<sup>th</sup> DAY OF FEBRUARY, 2018.

ATTEST:

TONY R. RUSSELL DIRECTOR, CORPORATE & INFORMATION GOVERNANCE/AUTHORITY CLERK

APPROVED AS TO FORM:

AMY GONZALEZ GENERAL COUNSEL

### Item 2

#### SAN DIEGO COUNTY REGIONAL AIRPORT AUTHORITY Statements of Net Position as of January 31, 2018 (Unaudited)

#### ASSETS

	Jar	nuary
	2018	2017
Current assets:		
Cash and investments <sup>(1)</sup>	\$ 74,780,543	\$ 82,736,516
Tenant lease receivable, net of allowance		
of 2017: (\$211,125) and 2016: (\$213,232)	8,069,779	7,887,848
Grants receivable	11,303,076	3,952,883
Notes receivable-current portion	1,801,694	1,705,491
Prepaid expenses and other current assets	10,074,893	7,131,106
Total current assets	106,029,985	103,413,844
Cash designated for capital projects and other $^{(1)}$	27,194,620	22,205,496
Restricted assets:		
Cash and investments:		
Bonds reserve (1)	60,779,648	57,872,255
Passenger facility charges and interest unapplied <sup>(1)</sup>	75,028,942	68,552,848
Customer facility charges and interest unapplied <sup>(1)</sup>	42,741,813	33,773,544
SBD Bond Guarantee <sup>(1)</sup>	4,000,000	4,000,000
Bond proceeds held by trustee <sup>(1)</sup>	359,592,975	144,327,879
Passenger facility charges receivable	3,787,508	2,249,384
Customer facility charges receivable	3,202,491	3,434,810
OCIP insurance reserve	5,246,385	2,697,635
Total restricted assets	554,379,762	316,908,355
Noncurrent assets: Capital assets:		
Land and land improvements	115,970,892	109,974,224
Runways, roads and parking lots	638,214,763	590,788,831
Buildings and structures	1,426,198,170	1,409,497,276
Machinery and equipment	54,268,006	48,890,762
Vehicles	18,628,131	15,032,750
Office furniture and equipment	33,983,366	32,356,892
Works of art	10,065,769	9,579,436
Construction-in-progress	295,499,451	187,561,001
	2,592,828,548	2,403,681,172
Less accumulated depreciation Total capital assets, net	(951,579,481) <b>1,641,249,067</b>	(866,003,924) <b>1,537,677,248</b>
Other assets:	<u></u>	
Notes receivable - long-term portion	32,213,914	34,071,634
Investments-long-term portion <sup>(1)</sup>	171,663,185	177,532,994
Security deposit	349,943	349,943
Total other assets	204,227,042	211,954,571
	207,221,042	211,354,571
Deferred outflows of resources:		
Deferred pension contributions	6,191,382	5,668,195
Other deferred pension outflows	15,047,685	288,051
Total assets and deferred outflows of resources	\$ 2,554,319,543	\$ 2,198,115,760

<sup>(1)</sup> Total cash and investments, \$828,018,110 for 2018 and \$591,001,532 for 2017

#### SAN DIEGO COUNTY REGIONAL AIRPORT AUTHORITY Statements of Net Position as of January 31, 2018 (Unaudited)

#### LIABILITIES AND NET POSITION

	Jar	nuary	
	 2018		2017
Current liabilities:			
Accounts payable and accrued liabilities	\$ 62,801,225	\$	29,271,715
Deposits and other current liabilities	 10,386,982		8,251,333
Total current liabilities	 73,188,207		37,523,048
Current liabilities - payable from restricted assets:			
Current portion of long-term debt	17,070,000		11,585,000
Accrued interest on bonds and variable debt	6,616,836		13,621,224
Total liabilities payable from restricted assets	 23,686,836		25,206,224
Long-term liabilities:			
Variable debt	26,448,000		52,331,000
Other long-term liabilities	7,876,217		8,669,608
Long term debt - bonds net of amortized premium	1,595,295,821		1,277,737,202
Net pension liability	18,743,453		1,680,759
Total long-term liabilities	 1,648,363,491		1,340,418,569
Total liabilities	 1,745,238,534		1,403,147,841
Deferred inflows of resources:			
Deferred pension inflows	3,506,867		1,807,420
Total liabilities and deferred inflows of resources	\$ 1,748,745,401	\$	1,404,955,261
Net Position:			
Invested in capital assets, net of related debt	354,714,395		332,662,042
Other restricted	192,140,702		172,388,172
Unrestricted:			
Designated	27,194,620		22,205,496
Undesignated	231,524,425		265,904,789
Total Net Position	\$ 805,574,142	\$	793,160,499

#### SAN DIEGO COUNTY REGIONAL AIRPORT AUTHORITY Statements of Revenues, Expenses, and Changes in Net Position For the Month Ended January 31, 2018 (Unaudited)

						Variance	<i></i>		5.
	F	Budget		Actual	-	avorable nfavorable)	% Change		Prior Year
Operating revenues:		Judget		Actual	(01		onunge		i cai
Aviation revenue:									
Landing fees	\$	2,153,721	\$	2,230,477	\$	76,756	4%	\$	2,199,937
Aircraft parking Fees		251,617		266,714		15,097	6%		242,298
Building rentals		4,888,586		4,863,382		(25,204)	(1)%		4,597,413
Security surcharge		2,737,068		2,736,414		(654)	-		2,486,660
CUPPS Support Charges		116,784		116,304		(480)	-		103,646
Other aviation revenue		14,811		12,668		(2,143)	(14)%		135,012
Terminal rent non-airline		131,793		184,276		52,483	40%		129,949
Terminal concessions		1,917,746		2,288,361		370,615	19%		2,023,010
Rental car license fees		2,005,398		2,070,054		64,656	3%		2,110,067
Rental car center cost recovery		144,308		139,453		(4,855)	(3)%		187,377
License fees other		382,642		439,493		56,851	15%		428,713
Parking revenue		3,185,656		3,252,472		66,816	2%		3,149,354
Ground transportation permits and citations		619,152		654,055		34,903	6%		669,506
Ground rentals		1,622,697		1,642,400		19,703	1%		1,548,312
Grant reimbursements		-		24,800		24,800	-		24,800
Other operating revenue		64,455		110,644		46,189	72%		75,305
Total operating revenues	2	20,236,434		21,031,967		795,533	4%		20,111,359
Operating expenses:									
Salaries and benefits		4,097,787		5,821,743		(1,723,956)	(42)%		3,625,900
Contractual services		3,780,245		3,455,157		325,088	9%		3,554,493
Safety and security		2,429,876		2,441,228		(11,352)	-		2,221,766
Space rental		850,014		850,005		9	-		849,963
Utilities		930,510		933,194		(2,684)	-		991,039
Maintenance		1,157,983		782,417		375,566	32%		1,294,833
Equipment and systems		34,529		38,691		(4,162)	(12)%		77,167
Materials and supplies		45,803		71,281		(25,478)	(56)%		63,196
Insurance		90,375		87,156		3,219	4%		83,599
Employee development and support		100,764		53,424		47,340	47%		93,563
Business development		199,843		200,204		(361)	-		117,637
Equipment rentals and repairs		305,376		233,591		71,785	24%		207,567
Total operating expenses	1	14,023,105		14,968,091		(944,986)	(7)%		13,180,723
Depreciation		8,543,782		8,543,782					7,898,484
Operating income (loss)		(2,330,453)		(2,479,906)		(149,453)	(6)%		(967,848)
operating income (1033)		(2,330,433)		(2,477,700)		(147,433)	(0)70		(707,040)
Nonoperating revenue (expenses):									
Passenger facility charges		2,198,418		2,285,201		86,783	4%		2,110,335
Customer facility charges (Rental Car Center)		2,934,612		2,969,447		34,835	1%		3,057,751
Quieter Home Program		(481,342)		531,567		1,012,909	210%		(103,200)
Interest income		774,398		900,196		125,798	16%		704,642
BAB interest rebate		388,017		388,849		832	-		385,851
Interest expense		(6,791,563)		(6,195,937)		595,626	9%		(5,141,880)
Bond amortization costs		337,950		489,368		151,418	45%		345,786
Other nonoperating income (expenses)		(1,000)		(1,368,377)		(1,367,377)	136738%		75,415
Nonoperating revenue, net		(640,510)		314		640,824	100%		1,434,700
Change in net position before capital grant contributions		(2,970,963)		(2,479,592)		<b>491,371</b>	17%		466,852
Capital grant contributions Change in net position	¢	821,250 (2,149,713)	\$	2,630,962 151,370	\$	1,809,712 2,301,083	220% <b>107%</b>	\$	1,028,681 1,495,533
	ą	(2,147,113)	ф.	131,370	φ	2,301,003	10770	φ	1,473,333

#### SAN DIEGO COUNTY REGIONAL AIRPORT AUTHORITY Statements of Revenues, Expenses, and Changes in Net Position For the Seven Months Ended January 31, 2018 and 2017 (Unaudited)

					Va	riance			
						vorable	%		Prior
	В	udget		Actual	(Unfa	ivorable)	Change		Year
Operating revenues:									
Aviation revenue:	<u> </u>	( 070 711	•	1 / 000 047	¢	212 124	00/	•	15 04/ 0//
Landing fees		6,070,711	\$	16,382,847	\$	312,136	2%	\$	15,946,266
Aircraft parking fees		1,761,323		1,866,994		105,671	6%		1,696,093
Building rentals		34,350,538		34,645,720		295,182	1%		32,038,395
Security surcharge	I	9,202,164		19,203,845		1,681	-		17,392,630
CUPPS Support Charges		817,488		818,364		876	-		724,502
Other aviation revenue		115,515		109,036		(6,479)	(6)%		946,572
Terminal rent non-airline	1	925,964		1,141,961		215,997	23%		894,680
Terminal concessions		4,888,834		16,181,049		1,292,215	9%		14,781,695
Rental car license fees		6,716,393		17,076,160		359,767	2%		16,803,552
Rental car center cost recovery		1,010,158		761,933		(248,225)	(25)%		1,277,702
License fees other		2,833,275		3,271,703		438,428	15%		2,800,590
Parking revenue	2	24,567,238		24,627,155		59,917	-		24,507,350
Ground transportation permits and citations		4,331,885		5,359,616		1,027,731	24%		4,658,746
Ground rentals	1	1,676,045		11,807,780		131,735	1%		10,794,367
Grant reimbursements		-		328,943		328,943	-		172,000
Other operating revenue		451,191		792,302		341,111	76%		839,551
Total operating revenues	14	19,718,722		154,375,408	. <u> </u>	4,656,686	3%		146,274,691
Operating expenses:									
Salaries and benefits	2	26,347,304		26,155,172		192,132	1%		24,544,446
Contractual services		26,672,918		25,552,634		1,120,284	4%		25,379,651
Safety and security		7,425,164		17,065,423		359,741	2%		15,570,217
Space rental		5,945,252		5,945,427		(175)			5,944,893
Utilities		7,350,502		7,229,028		121,474	2%		6,590,808
Maintenance		8,608,530		6,583,747		2,024,783	24%		8,133,759
Equipment and systems		195,946		202,715		(6,769)	(3)%		188,702
Materials and supplies		272,222		344,999		(72,777)	(27)%		315,326
Insurance		673,855		662,085		11,770	2%		563,051
Employee development and support		772,254		671,215		101,039	13%		630,492
Business development		1,482,142		1,608,975		(126,833)	(9)%		1,169,218
Equipment rentals and repairs		1,949,527		1,669,854		279,673	14%		1,816,389
Total operating expenses	9	97,695,616		93,691,274		4,004,342	4%		90,846,952
Depreciation		57,370,236		57,370,236					53,544,280
Operating income (loss)		(5,347,130)		3,313,898		8,661,028	-		1,883,459
		(0,017,100)		0,010,070		0,001,020			1,000,107
Nonoperating revenue (expenses):									
Passenger facility charges		22,241,110		23,619,913		1,378,803	6%		21,349,987
Customer facility charges (Rental Car Center)		23,309,754		23,228,753		(81,001)	-		19,816,297
Quieter Home Program		(1,630,861)		(126,320)		1,504,541	92%		(462,620)
Interest income		5,368,621		6,205,057		836,436	16%		4,442,609
BAB interest rebate		2,716,116		2,721,944		5,828	-		2,711,453
Interest expense	(4	18,357,411)		(43,719,215)		4,638,196	10%		(35,804,348)
Bond amortization costs		2,379,540		3,285,364		905,824	38%		2,433,840
Other nonoperating income (expenses)		(5,000)		(3,140,659)		<u>3,135,659)</u>	-		(2,129,214)
Nonoperating revenue, net		6,021,869		12,074,837		6,052,968	101%	. <u> </u>	12,358,004
Change in net position before capital grant contributions		674,739		15,388,735		4,713,996	2181%		14,241,463
Capital grant contributions	<u>~</u>	3,500,000	<i>*</i>	7,012,376		3,512,376	100%	<b>*</b>	1,245,980
Change in net position	\$	4,174,739	\$	22,401,111	\$ 1	<u>8,226,372</u>	437%	\$	15,487,443

C	OHAL . AU
AINO	
0037	NYS - LES

# Authority Detail Income Statement - Supplemental Schedule San Diego County Regional Airport Authority For the seven months ended January 31, 2018

(Unaudited)

	Budget	Actual	Montn to Date Variance Favorable (Unfavorable)	Variance Percent	Prior Year Actual	Budget	Actual	Tear to Date Variance Favorable (Unfavorable)	Variance Percent	Prior Year Actual
Landing Fees										
41112 - Landing Fees - Signatory 41113 - Landing Fee Rebate	\$2,153,721 0	\$2,230,477 0	\$/6,/5/ 0	4 0	\$2,219,300 (19,363)	\$16,123,994 (53,283)	\$16,429,067 (46,220)	\$305,073 7,063	чф	\$16,143,376 (197,110)
Total Landing Fees	2,153,721	2,230,477	76,757	4	2,199,937	16,070,711	16,382,847	312,136	2	15,946,266
Aircraft Parking Fees										
41150 - Terminal Aircraft Parking	216,391	226,455	10,064	<u>،</u> ۲	208,376	1,514,738	1,575,119 001 000	60,381	4	1,458,635
41155 - Remote Aircraft Parking	35,226	40,259	5,032	4   4   1	33,923	246,585	291,875	45,290	20 20 20 20 20 20 20 20 20 20 20 20 20 2	237,458
	201,010	200,/13	060,61	D	242,233	1,701,324	1,000,334	1./0'001	D	1,090,093
building and Other Kents 41210 - Terminal Rent	4,826,451	4,788,809	(37,642)	(1)	4,536,794	33,808,046	34,084,779	276.733	~	31,548,308
41215 - Federal Inspection Services	62,134	74,573	12,439	20	60,617	542,492	560,941	18,449	ю	490,087
Total Building and Other Rents	4,888,585	4,863,382	(25,202)	(7)	4,597,411	34,350,537	34,645,720	295,182	-	32,038,395
Security Surcharge										
41310 - Airside Security Charges	660,928	660,149	(622)	0	612,707	4,638,234	4,638,787	552	0	4,286,071
41320 - Terminal Security Charge	2,076,140	2,076,265	125	0	1,873,953	14,563,930	14,565,058	1,128	0	13,106,559
Total Security Surcharge	2,737,068	2,736,414	(654)	0	2,486,660	19,202,164	19,203,845	1,680	0	17,392,630
CUPPS Support Charges									c	
41400 - CUPPS Support Charges	116,784	116,304	(480)	>	103,646	817,488	818,364	8/6	D	124,502
Total CUPPS Support Charges	116,784	116,304	(480)	0	103,646	817,488	818,364	876	0	724,502
Other Aviation Revenue									Ş	
43100 - Fuel Franchise Fees 43105 - New Canital Recoverv	14,611	12,008	(2,143)	(+-)	10,001 118.951	0	000	(0,4/9) 0	<u>(</u> ) 0	832.657
Total Other Aviation Revenue	14,811	12,668	(2,143)	(14)	135,012	115,515	109,036	(6,479)	(9)	946,572
Non-Airline Terminal Rents 45010 - Terminal Rent - Non-Airline	131,793	184,276	52,483	40	129,949	925,964	1,141,961	215,997	23	894,680
Total Non-Airline Terminal Rents	104 100	101 776	50.400			100 100		100 170		

Page 1 of 10

			Month to Date					Year to Date		
	Budget	Actual	Variance Favorable (Unfavorable)	Variance Percent	Prior Year Actual	Budget	Actual	Variance Favorable (Unfavorable)	Variance Percent	Prior Year Actual
Concession Revenue										
45111 - Term Concessions-Food & Bev	\$794,770	\$999,546	\$204,776	26	\$860,598	\$6,330,308	\$6,946,515	\$616,207	10	\$6,279,119
45112 - Terminal Concessions - Retail	473,666	560,250	86,583	18	526,363	4,027,363	4,417,826	390,464	10	4,127,372
45113 - Term Concessions - Other	262,045	344,270	82,225	31	312,416	1,789,781	2,131,372	341,591	19	2,040,227
45114 - Term Concessions Space Rents	72,689	77,915	5,227	7	72,591	508,823	523,198	14,376	с	508,134
45115 - Term Concessions Cost Recovery	126,328	123,752	(2,576)	(2)	80,564	887,958	866,463	(21,495)	(2)	595,878
45116 - Rec Distr Center Cost Recovery	135,036	134,044	(866)	(1)	126,412	911,259	907,406	(3,853)	0	875,964
45117 - Concessions Marketing Program	53,212	48,584	(4,628)	(6)	44,066	433,342	388,269	(45,074)	(10)	355,001
45120 - Rental car license fees	2,005,398	2,070,054	64,656	с	2,110,067	16,716,393	17,076,160	359,768	7	16,803,552
45121 - Rental Car Center Cost Recover	144,308	139,453	(4,855)	(3)	187,377	1,010,158	761,933	(248,225)	(25)	1,277,702
45130 - License Fees - Other	382,642	439,493	56,851	15	428,713	2,833,275	3,271,703	438,428	15	2,800,590
Total Concession Revenue	4,450,095	4,937,361	487,265	7	4,749,167	35,448,659	37,290,845	1,842,186	5	35,663,538
Parking and Ground Transportat										
45210 - Parking	3,185,656	3,252,472	66,816	2	3,149,354	24,567,238	24,627,155	59,918	0	24,507,350
45220 - AVI fees	524,959	614,181	89,223	17	583,461	4,078,078	5,109,333	1,031,255	25	3,957,461
45240 - Ground Transportation Pe	78,781	20,273	(58,508)	(74)	77,664	145,923	109,303	(36,620)	(25)	582,332
45250 - Citations	15,412	19,601	4,189	27	8,381	107,884	140,980	33,096	31	118,953
Total Parking and Ground Transportat	3,804,808	3,906,528	101,720	   M	3,818,860	28,899,123	29,986,771	1,087,649	4	29,166,096
Ground Rentals										
45310 - Ground Rental Fixed - N	1,622,697	1,642,401	19,704	-	1,548,312	11,676,045	11,807,780	131,735	<del></del>	10,794,367
Total Ground Rentals	1,622,697	1,642,401	19,704	<del>~</del>	1,548,312	11,676,045	11,807,780	131,735	- -	10,794,367
Grant Reimbursements										
45410 - TSA Reimbursements	0	24,800	24,800	0	24,800	0	172,000	172,000	0	172,000
45420 - Planning Grants	0	0	0	0	0	0	156,943	156,943	0	0
Total Orant Daimburgamenta										

Data Date: 2/2/2018 1:03:03PM DataSource: ARP

Page 2 of 10

Print Date: 2/7/2018 Print Time: 2:15:19PM Report ID: GL0012

San Diego County Regional Airport Authority Authority Detail Income Statement - Supplemental Schedule For the seven months ended January 31, 2018

		For the s	For the seven months ended January 31, 2018 (Unaudited)	nths ended Ja (Unaudited)	anuary 31, 20	For the seven months ended January 31, 2018 (Unaudited)				7100
	Budget Actual		Month to Date Variance Favorable Variance (Unfavorable) Percent	Variance Percent	Prior Year Actual	Budget	Actual	Year to Date Variance Favorable (Unfavorable)	Variance Percent	Prior Year Actual
Other Operating Revenue										
45510 - Finger Printing Fee	\$17,605	\$20,737	\$3,132	18	\$16,452	\$123,238	\$154,353	\$31,115	25	\$114,539
45520 - Utilities Reimbursements	19,427	16,613	(2,814)	(14)	19,427	135,987	116,291	(19,696)	(14)	135,987
45530 - Miscellaneous Other Reve	4,274	3,797	(477)	(11)	1,478	29,916	266,177	236,262	790	381,346
45540 - Service Charges	7,314	52,374	45,060	616	20,576	51,197	116,723	65,525	128	83,714
45570 - FBO Landing Fees	15,836	15,962	126	-	16,212	110,853	135,278	24,425	22	120,485
45580 - Equipment Rental	0	1,160	1,160	0	1,160	0	3,480	3,480	0	3,480
Total Other Operating Revenue	64,456	110,642	46,187	72	75,305	451,190	792,302	341,111	76	839,551
Total Operating Revenue	20,236,435	21,031,967	795,532	4	20,111,358	149,718,720	154,375,407	4,656,687	3	146,274,690
Personnel Expenses										
Salaries										
51110 - Salaries & Wages	2,952,568	2,034,533	918,035	31	1,968,088	20,178,915	15,802,543	4,376,371	22	15,825,291
51210 - Paid Time Off	0	369,031	(369,031)	0	285,388	0	2,062,281	(2,062,281)	0	1,635,443
51220 - Holiday Pay	0	277,631	(277,631)	0	278,001	0	555,802	(555,802)	0	551,227
51240 - Other Leave With Pay	0	3,330	(3,330)	0	9,662	0	73,353	(73,353)	0	55,948
51250 - Special Pay	0	3,458	(3,458)	0	75,784	0	121,103	(121,103)	0	428,731
Total Salaries	2,952,568	2,687,983	264,585	6	2,616,923	20,178,915	18,615,082	1,563,833	8	18,496,641
52110 - Overtime	55.100	55.801	(00)	(1)	45.631	411.847	355.951	55.896	1 4	403.921

Print Date: 2/7/2018 Print Time: 2:15:19PM

San Diego County Regional Airport Authority

Data Date: 2/2/2018 1:03:03PM DataSource: ARP

Page 3 of 10

	Budget	Actual	- Month to Date Variance Favorable (Unfavorable)	Variance Percent	Prior Year Actual	Budget	Actual	Year to Date Variance Favorable (Unfavorable)	Variance Percent	Prior Year Actual
Benefits				c					c	
54110 - FICA Tax	\$217,434 0	\$201,102 10,102	\$16,332 /10 107)	x c	\$196,202 0	\$1,465,465 0	\$1,326,558 22 626	\$138,907 /22 626)	<b>თ</b> ი	\$1,300,251 44 E20
54120 - Unempioyment insurance-S 54130 - Workers Commensation Ins	0 23 478	10,40/ 14.659	(10,40/) 8.819	3% C	n 66	0 169.045	33,030 103.176	(33,830) 65,869	0 68	111.940
54135 - Workers Comp Incident Expense	0	2.258	(2.258)		14,955	0	50.724	(50,724)	0	42.685
54210 - Medical Insurance	346,605	315,264	31,341		345,868	2,375,445	2,212,026	163,419	7	2,395,328
54220 - Dental Insurance	28,264	25,419	2,845	10	25,979	189,123	177,662	11,461	9	181,884
54230 - Vision Insurance	3,360	3,208	152	5	3,216	23,518	22,304	1,214	£	22,324
54240 - Life Insurance	8,838	8,885	(46)	(1)	8,705	61,867	59,721	2,147	с	57,739
54250 - Short Term Disability	8,710	10,183	(1,473)	(17)	10,024	62,709	70,742	(8,033)	(13)	69,714
54310 - Retirement	814,259	760,983	53,276	7	519,759	4,043,143	3,439,353	603,790	15	3,273,890
54312 - GABS 68 -Non-funded Retirement	0	2,010,451	(2,010,451)	0	0	0	2,010,451	(2,010,451)	0	0
54315 - Retiree	179,078	178,217	861	0	174,250	1,253,546	1,246,317	7,229	~	1,218,600
54410 - Taxable Benefits	0	0	0	0	0	0	(4,233)	4,233	0	20,630
54430 - Accrued Vacation	0	17,755	(17,755)	0	(4,028)	0	(145,798)	145,798	0	(207,155)
54440 - Relocation	0	0	0	0	0	0	52,807	(52,807)	0	0
Total Benefits	1,630,027	3,566,871	(1,936,844)	(119)	1,295,028	9,643,862	10,655,447	(1,011,585)	(10)	8,529,351
Cap Labor/Burden/OH Recharge										
54510 - Capitalized Labor Recha	(484,744)	(80,097)	(404,647)	(83)	(62,300)	(3,490,158)	(782,936)	(2,707,222)	(78)	(529,009)
54515 - Capitalized Burden Rech	0	(34,423)	34,423	0	(23,451)	0	(325,897)	325,897	0	(198,840)
54599 - OH Contra	0	(302,433)	302,433	0	(245,476)	0	(2,052,387)	2,052,387	0	(1,993,364)
Total Cap Labor/Burden/OH Recharge	(484,744)	(416,952)	(67,792)	(14)	(331,227)	(3,490,158)	(3,161,220)	(328,938)	(6)	(2,721,213)
QHP Labor/Burden/OH Recharge									Í	
54520 - QHP Labor Recharge	(55,161)	(15,283)	(39,878)	C	(307)	(397,161)	(140,050)	(257,111)	(69)	(47,595)
54525 - QHP Burden Recharge	0	(6,883)	6,883	0	(152)	0	(62,754)	62,754	0	(20,048)
54526 - QHP OH Contra Acct	0	(28,934)	28,934	0	0	0	(100,807)	100,807	0	(99,109)
Total QHP Labor/Burden/OH Recharge	(55,161)	(51,101)	(4,060)	6	(459)	(397,161)	(303,611)	(93,550)	(24)	(166,752)
MM&JS Labor/Burden/OH Recharge	·									
54530 - MM & JS Labor Recharge	0	(138)	138	0	0	0	(12,899)	12,899	0	2,500
54531 - Joint Studies - Labor	0	(20,722)	20,722	0	0	0	6,423	(6,423)	0	0
54535 - MM & JS Burden Recharge	0	(64)	64	0	0	0	(2,572)	2,572	0	0
54536 - Maintenance-Burden	0	64	(64)	0	0	0	2,572	(2,572)	0	0
Total MM& IS I ahor/Runden/OH Recharde					  •					

Data Date: 2/2/2018 1:03:03PM DataSource: ARP

Page 4 of 10

	Authority Detail Incom For the seven	Potail Inc. For the se	ound had	<b>tatement</b> - tatement - nths ended Ja (Unaudited)	fy Detail Income Statement - Supplemental Soft For the seven months ended January 31, 2018 (Unaudited)	Inty regrotted Auport Automy le Statement - Supplemental Schedule 1 months ended January 31, 2018 (Unaudited)	ule	. Έ δ	Print Time: 2:15:19PM Report ID: GL0012	15:19PM 0012
			- Month to Date					Year to Date		
	Budget	Actual	Variance Favorable (Unfavorable)	Variance Percent	Prior Year Actual	Budget	Actual	Variance Favorable (Unfavorable)	Variance Percent	Prior Year Actual
Total Personnel Expenses	4,097,789	5,821,741	(1,723,952)	(42)	3,625,895	26,347,304	26,155,172	192,132	-	24,544,448
Noi-reisonnei Expenses Contract Sonvices										
61100 - Temporary Staffing	\$24,113	\$31,388	\$(7,274)	(30)	\$24,426	\$171,472	\$242,785	\$(71,313)	(42)	\$249,669
61110 - Auditing Services	0	0	0	0	0	108,900	107,900	1,000	~	154,800
61120 - Legal Services	30,000	52,642	(22,642)	(22)	50,250	310,000	279,152	30,848	10	288,574
61130 - Services - Professional	888,794	617,380	271,414	31	1,023,057	6,998,474	5,965,906	1,032,567	15	7,332,919
61150 - Outside Svs - Other	414,823	295,012	119,812	29	348,168	2,400,464	2,209,011	191,453	80	1,982,999
61160 - Services - Custodial	2,460,073	2,405,470	54,603	2	2,196,433	16,990,911	16,929,090	61,822	0	15,880,201
61190 - Receiving & Dist Cntr Services	141,551	139,766	1,785	~	133,885	955,221	955,135	86	0	922,263
61990 - OH Contra	(179,109)	(86,500)	(92,610)	(52)	(221,725)	(1,262,524)	(1,136,345)	(126,179)	(10)	(1,431,774)
Total Contract Services	3,780,245	3,455,157	325,088	6	3,554,493	26,672,918	25,552,634	1,120,284	4	25,379,651
Safety and Security									c	
61170 - Services - Fire, Police,	512,166	512,421	(992)	D	462,237	3,585,162	3,528,103	60,10	N	3,299,788
61180 - Services - SDUPD-Harbor	1,547,338	1,524,605	22,732	-	1,349,632	10,955,830	10,348,474	607,356	9	9,551,390
61185 - Guard Services	253,704	317,126	(63,422)	(25)	297,775	2,067,505	2,248,732	(181,227)	(6)	1,895,622
61188 - Other Safety & Security Serv	116,667	87,075	29,592	25	112,121	816,667	940,114	(123,447)	(15)	823,417
Total Safety and Security	2,429,874	2,441,227	(11,353)	0	2,221,765	17,425,164	17,065,423	359,741	2	15,570,216
Space Rental										
62100 - Rent	850,014	850,005	0	0	849,963	5,945,252	5,945,427	(175)	0	5,944,893
Total Space Rental	850,014	850,005	6	0	849,963	5,945,252	5,945,427	(175)	0	5,944,893
Utilities										
63100 - Telephone & Other Commun	40,075	41,617	(1,541)	(4)	32,916	276,814	285,103	(8,290)	(3)	284,647
63110 - Utilities - Gas & Electr	805,446	796,018	9,428	-	882,858	6,420,666	6,264,504	156,162	7	5,677,169
63120 - Utilities - Water	84,989	95,647	(10,658)	(13)	76,026	653,022	680,069	(27,046)	(4)	631,071
63190 - OH Contra	0	(87)	87	0	(191)	0	(648)	648	0	(2,079)
Total Utilities	930.510	933.194	(2.683)	   0	991.039	7.350.502	7.229.028	121.475	5	6.590.809

# Data Date: 2/2/2018 1:03:03PM DataSource: ARP

Page 5 of 10

		San Diego County Regional Airport Authority Authority Detail Income Statement - Supplemental Schedule For the seven months ended January 31, 2018 (Unaudited)	Diego ( Detail Inc For the s	County Re ome State even months (Une	Regional / tatement nths ended Ja (Unaudited)	San Diego County Regional Airport Authority ity Detail Income Statement - Supplemental So For the seven months ended January 31, 2018 (Unaudited)	hority ntal Sched <sup>8</sup>	ule	P TI	Print Date: 2/7/2018 Print Time: 2:15:19PM Report ID: GL0012	2018 5:19PM 012
Eavorable         Variance         Prior Year           Budget         Actual         (Unravorable)         Percent         Actual         Budget         Actual $850,267$ $84,791$ $815,476$ $26$ $379,109$ $844,167$ $8370,337$ $87,411$ $422,513$ $374,899$ $45$ $1,096,979$ $6,544,068$ $4905,103$ $0$ $0$ $0$ $0$ $2,871$ $0$ $164$ $0$ $0$ $0$ $0$ $2,871$ $0$ $1411$ $210,000$ $197,676$ $42,324$ $20$ $63,366$ $1,411$ $0$ $0$ $0$ $0$ $0$ $0$ $0$ $0$ $1,411$ $210,000$ $197,676$ $42,326$ $32,366$ $1,311,812$ $999,197$ $0$ $0$ $0$ $0$ $0$ $0$ $1,411$ $210,303$ $36,503$ $107,39$ $310,643$ $310,643$ $310,643$ $55,31,47$ $315,516$ $32$				Month to Date Variance					Year to Date Variance		
860,267 $844,791$ $815,476$ $26$ $879,109$ $8.441,167$ $8370,337$ $870,163$ $1,033$ $87,411$ $422,513$ $374,899$ $45$ $1,096,979$ $6,544,908$ $4,905,163$ $1,033$ $0$ $0$ $0$ $0$ $0$ $209$ $1,041$ $1,033$ $0$ $0$ $0$ $0$ $0$ $1,311,112$ $999,187$ $310,332$ $210,000$ $167,676$ $42,324$ $20$ $65,886$ $0$ $0$ $1,411$ $0,1$ $0$ $0$ $0$ $0$ $0$ $0$ $0$ $1,411$ $0,1$ $0$ $0$ $0$ $0$ $0$ $0$ $0$ $0$ $0$ $1,411$ $0,1$ $0$ $0$ $0$ $0$ $1,716$ $310,634$ $2,023$ $2,024$ $0$ $0$ $0$ $0$ $0$ $0$ $0$ $0$ $0$ $0$ $0$ </th <th></th> <th>Budget</th> <th>Actual</th> <th>Favorable (Unfavorable)</th> <th></th> <th>Prior Year Actual</th> <th>Budget</th> <th>Actual</th> <th>Favorable (Unfavorable)</th> <th>Variance Percent</th> <th>Prior Year Actual</th>		Budget	Actual	Favorable (Unfavorable)		Prior Year Actual	Budget	Actual	Favorable (Unfavorable)	Variance Percent	Prior Year Actual
\$80,267 $544,76$ $26$ $579,100$ $544,167$ $5370,337$ $5320,337$ $5320,337$ $5320,337$ $5320,337$ $5320,337$ $5320,337$ $5320,337$ $5320,337$ $5320,337$ $5320,337$ $5320,337$	Maintenance										
837,411 $462,513$ $374,890$ $45$ $1,096,979$ $6,544,908$ $4,905,163$ $1,638$ 0         70         70         0         2,871         0         1,411         (1)           2         0         70         700         0         5,886         1,311,812         969,187         342           2         10         0         0         0         5,886         1,311,812         969,187         342           0         0         0         0         0         0         1,411         (1)           0         0         0         0         0         0         1,413         969,187         342           0         0         0         0         0         1,131 $46,549$ 310,643         336,834         (20           1,157,983         18,593         (57,063)         (110)         77,464         32,02,142         202,837         (20           35,123         36,684         1,235         (593)         (12,11)         17,167         (12,22)         (20         (20           35,123         38,683         (4,163)         (12,21)         (12,1)         1	64100 - Facilities Supplies	\$60,267	\$44,791	\$15,476	26	\$79,109	\$441,167	\$370,337	\$70,830	16	\$482,556
	64110 - Maintenance - Annual R	837,411	462,513	374,899	45	1,096,979	6,544,908	4,905,163	1,639,745	25	6,088,549
	64122 - Contractor Labor	0	0	0	0	2,871	0	164	(164)	0	3,560
0         70         (70)         0         53         0         1,411         (1)           210,000         167,676         42,324         20         63,386         1,311,812         969,87         345           0         0         0         0         5886         0         461         345           50,305         107,368         (57,063)         (113)         46,549         310,643         336,834         (26)           50,305         107,368         (57,063)         (113)         46,549         310,643         336,834         (26)           55,123         38,693         (3,571)         (10)         77,608         202,142         202,837         (26)           (594)         (2)         (592)         (10)         (441)         (6,196)         (122)         (23)           35,123         38,693         (3,576)         (12)         77,668         202,142         202,837         (26)           36,592         (12,25)         (532)         (12)         77,668         202,142         202,715         (6)           39,325         24,609         (12,25)         (532)         (12)         77,167         195,947         202,715         (7) <td>64123 - Contractor Burden</td> <td>0</td> <td>0</td> <td>0</td> <td>0</td> <td>0</td> <td>0</td> <td>209</td> <td>(209)</td> <td>0</td> <td>877</td>	64123 - Contractor Burden	0	0	0	0	0	0	209	(209)	0	877
210,000 $167,676$ $42,324$ $20$ $63,386$ $1,311,812$ $969,187$ $345$ 0         0         0         0         0         6,5,886         0         461         461           50,305 $107,368$ $(57,063)$ $(113)$ $46,549$ $310,643$ $336,334$ $(29)$ $7,157,983$ $782,417$ $375,566$ $32$ $1,294,833$ $8,608,530$ $(19)$ $(26)$ $785,123$ $38,693$ $(3,571)$ $(10)$ $77,608$ $202,142$ $202,337$ $202,323$ $34,529$ $38,692$ $(4,163)$ $(122)$ $(72)$ $(72)$ $(72)$ $34,529$ $38,692$ $(4,163)$ $(122)$ $(122)$ $(122)$ $(122)$ $(122)$ $(13,61)$ $(17,63)$ $(17,63)$ $(17,63)$ $(17,63)$ $(17,63)$ $(17,63)$ $(17,63)$ $(17,63)$ $(17,63)$ $(17,63)$ $(17,63)$ $(17,63)$ $(17,63)$ $(17,63)$ $(17,63)$ $(17,63)$ $(17,63)$ $(17,63)$ <	64124 - Maintenance-Overhead	0	20	(02)		53	0	1,411	(1,411)	0	323
	64125 - Major Maintenance - Mat	210,000	167,676	42,324		63,386	1,311,812	969,187	342,625	26	1,268,627
	64127 - Contract Overhead (co	0	0	0	0	5,886	0	461	(461)	0	7,298
50,305 $107,368$ $(57,063)$ $(113)$ $46,549$ $310,643$ $336,834$ $336,834$ $1,157,983$ $782,417$ $375,566$ $32$ $1,294,833$ $8,608,530$ $6,583,747$ $2$ $35,123$ $38,693$ $(3,571)$ $(10)$ $77,608$ $202,142$ $202,837$ $2$ $(594)$ $(2)$ $(2)$ $(592)$ $(100)$ $(441)$ $(6,196)$ $(122)$ $34,529$ $38,692$ $(4,163)$ $(12)$ $77,167$ $195,947$ $202,715$ $2$ $34,529$ $38,692$ $(4,163)$ $(12)$ $77,167$ $195,947$ $202,715$ $2$ $34,529$ $38,692$ $(4,163)$ $(12)$ $77,167$ $195,947$ $202,715$ $2$ $39,328$ $48,6957$ $(1,25)$ $(13,1866$ $49,023$ $48,957$ $(17,04)$ $11,690$ $10,465$ $1,225$ $(538)$ $4,795$ $11,813$ $41,973$ $(7,493)$ $(2,407)$ $(5,086)$ $(68)$ $(3,576)$ $(49,569)$ $(17,635)$ $(7,493)$ $(2,407)$ $(5,086)$ $(68)$ $(3,576)$ $(49,569)$ $(17,635)$ $44,725$ $43,466$ $1,2262$ $(550)$ $(550)$ $(33,075)$ $301,444$ $17,842$ $17,826$ $1,284$ $1,286$ $313,075$ $301,444$ $17,842$ $16,832$ $(1,577)$ $(10)$ $19,601$ $147,205$ $11,1,679$ $44,725$ $43,466$ $1,259$ $30$ $41,972$ $313,075$	64130 - Remediation	0	0	0	0	0	0	(19)	19	0	0
1,157,983782,417375,566321,294,8338,608,5306,583,7472, $35,123$ $38,693$ $(3,571)$ $(10)$ $77,608$ $202,142$ $202,837$ $(122)$ $(594)$ $(2)$ $(592)$ $(10)$ $(741)$ $(6,196)$ $(1122)$ $34,529$ $38,692$ $(4,163)$ $(12)$ $77,608$ $202,142$ $202,837$ $(12)$ $34,529$ $38,692$ $(4,163)$ $(12)$ $77,608$ $202,146$ $202,716$ $34,529$ $38,692$ $(4,163)$ $(12)$ $77,167$ $195,947$ $202,716$ $34,529$ $38,692$ $(4,163)$ $(1,22)$ $(13,886$ $49,023$ $48,957$ $11,690$ $10,466$ $1,226$ $(12,23)$ $(3,576)$ $(11,813)$ $41,973$ $(7,493)$ $(2,407)$ $(5,086)$ $(68)$ $(3,576)$ $(49,569)$ $(17,635)$ $(7,493)$ $(2,407)$ $(5,086)$ $(68)$ $(3,576)$ $(49,569)$ $(17,635)$ $45,802$ $71,281$ $(25,480)$ $(56)$ $(53)$ $(3,576)$ $(49,569)$ $(17,635)$ $44,725$ $43,466$ $1,2269$ $3$ $40,919$ $313,075$ $301,444$ $17,842$ $16,832$ $(1,257)$ $(10)$ $93,307$ $301,444$ $17,842$ $16,832$ $(1,557)$ $(10)$ $93,307$ $301,444$ $17,842$ $16,832$ $(1,557)$ $(10)$ $91,773$ $82,774$ $15,726$ $16,832$ $(1,557)$ $(10)$ $14,726$ $106,186$	64140 - Refuse & Hazardous Waste	50,305	107,368	(57,063)	(113)	46,549	310,643	336,834	(26,191)	(8)	281,969
35,123 $38,693$ $(3,571)$ $(10)$ $77,608$ $202,142$ $202,837$ $(594)$ $(2)$ $(592)$ $(100)$ $(441)$ $(6,196)$ $(122)$ $34,529$ $38,692$ $(4,163)$ $(12)$ $(71,616)$ $(12)$ $(12)$ $34,529$ $38,692$ $(4,163)$ $(12)$ $77,167$ $195,947$ $202,716$ $34,529$ $38,695$ $(4,163)$ $(12,25)$ $(53)$ $47,965$ $11,813$ $41,973$ $2,277$ $14,528$ $(12,252)$ $(533)$ $4,796$ $11,813$ $41,973$ $2,277$ $14,528$ $(12,252)$ $(533)$ $4,796$ $11,813$ $41,973$ $2,774$ $17,407$ $(5,086)$ $(68)$ $(3,576)$ $(49,669)$ $(17,635)$ $44,726$ $11,826$ $43,060$ $(55,08)$ $47,956$ $(17,636)$ $44,726$ $11,826$ $12,264$ $(56,94)$ $(17,637)$ $(17,637)$ $44,726$ $11,826$ <td>Total Maintenance</td> <td>1,157,983</td> <td>782,417</td> <td>375,566</td> <td>32</td> <td>1,294,833</td> <td>8,608,530</td> <td>6,583,747</td> <td>2,024,782</td> <td>24</td> <td>8,133,758</td>	Total Maintenance	1,157,983	782,417	375,566	32	1,294,833	8,608,530	6,583,747	2,024,782	24	8,133,758
(594) $(2)$ $(592)$ $(10)$ $(441)$ $(6,196)$ $(122)$ $34,529$ $38,692$ $(4,163)$ $(12)$ $77,167$ $195,947$ $202,715$ $34,529$ $48,695$ $(4,165)$ $(1,225)$ $(12)$ $77,167$ $195,947$ $202,715$ $39,328$ $48,695$ $(4,165)$ $(1,225)$ $(24)$ $48,092$ $260,955$ $271,704$ $11,690$ $10,465$ $1,225$ $(10)$ $13,886$ $49,023$ $48,957$ $2,277$ $14,528$ $(12,252)$ $(538)$ $4,795$ $11,813$ $41,973$ $(7,493)$ $(2,407)$ $(5,086)$ $(68)$ $(3,576)$ $(49,569)$ $(17,635)$ $45,802$ $71,281$ $(25,480)$ $(56)$ $(3,576)$ $(49,569)$ $(17,635)$ $45,802$ $71,281$ $(25,480)$ $(56)$ $(3,576)$ $(49,569)$ $(17,635)$ $45,802$ $71,281$ $(25,480)$ $(56)$ $(3,576)$ $(49,569)$ $(17,635)$ $45,802$ $71,281$ $(25,480)$ $(56)$ $(53)$ $313,075$ $301,444$ $12,533$ $11,825$ $709$ $6$ $11,825$ $87,733$ $82,774$ $15,276$ $16,832$ $(1,557)$ $(10)$ $11,255$ $125,842$ $106,188$ $15,276$ $15,808$ $16$ $11,255$ $125,842$ $106,188$ $15,276$ $87,756$ $30,744$ $17,670$ $17,1679$ $15,276$ $87,156$ $32,19$ $4$ $83,600$ $673,855$ $662,085$ <td>Equipment and Systems 65100 - Fourinment &amp; Systems</td> <td>35.123</td> <td>38.693</td> <td>(3.571)</td> <td></td> <td>77.608</td> <td>202.142</td> <td>202.837</td> <td>(694)</td> <td>0</td> <td>190.862</td>	Equipment and Systems 65100 - Fourinment & Systems	35.123	38.693	(3.571)		77.608	202.142	202.837	(694)	0	190.862
34,52938,692(4,163)(12)77,167195,947202,71539,32848,695(9,367)(24)48,092260,955271,70411,69010,4651,2251013,88649,02348,9572,27714,528(12,252)(538)4,79511,81341,973(7,493)(2,407)(5,086)(68)(3,576)(49,569)(17,635)45,80271,281(25,480)(56)(63)(3,576)(49,569)(17,635)44,72543,4661,259340,919313,075301,44412,53311,825709611,82587,73382,77415,27516,832(15,57)(10)19,601147,205171,67990,37587,1563,219483,600673,855662,085	65101 - OH Contra	(204)	(2)	(592)	Ċ	(441)	(6,196)	(122)	(6,073)	(86)	(2,160)
39,328 $48,695$ $(9,367)$ $(24)$ $48,092$ $260,955$ $271,704$ $11,690$ $10,465$ $1,225$ $10$ $13,886$ $49,023$ $48,957$ $2,277$ $14,528$ $(12,252)$ $(538)$ $4,795$ $11,813$ $41,973$ $(7,493)$ $(2,407)$ $(5,086)$ $(68)$ $(3,576)$ $(49,569)$ $(17,635)$ $45,802$ $71,281$ $(25,480)$ $(56)$ $(53,197)$ $272,222$ $345,000$ $45,802$ $71,281$ $(25,480)$ $(56)$ $63,197$ $272,222$ $301,444$ $47,725$ $43,466$ $1,259$ $3$ $40,919$ $313,076$ $301,444$ $12,533$ $11,825$ $709$ $6$ $11,825$ $87,733$ $82,774$ $17,842$ $15,034$ $2,808$ $16$ $11,255$ $125,842$ $106,188$ $15,275$ $16,832$ $(1,557)$ $(10)$ $19,601$ $147,205$ $171,679$ $90,375$ $87,166$ $3,219$ $4$ $83,600$ $673,855$ $662,085$	Total Equipment and Systems	34,529	38,692	(4,163)		77,167	195,947	202,715	(6,768)	(3)	188,703
39,32848,695(9,367)(24)48,092260,955 $271,704$ 11,69010,4651,2251013,88649,02348,9572,27714,528(12,252)(538)4,79511,81341,973(7,493)(2,407)(5,086)(68)(3,576)(49,569)(17,635)(7,493)(2,407)(5,086)(68)(3,576)(49,569)(17,635) $45,802$ 71,281(25,480)(56)(63)(3,576)(49,569)(17,635) $44,725$ 43,4661,259340,919313,075301,444 $12,533$ 11,825709611,82587,73382,774 $17,842$ 15,0342,8081611,255125,842106,188 $15,275$ 16,832(1,557)(10)19,601147,205171,679 $90,375$ 87,1663,219483,600623,855662,085	Materials and Supplies										
11,690         10,465         1,225         10         13,886         49,023         48,957 $2,277$ 14,528         (12,252)         (538)         4,795         11,813         41,973 $7,493$ $(2,407)$ $(5,086)$ $(68)$ $(3,576)$ $(49,569)$ $(17,635)$ $45,802$ $71,281$ $(25,480)$ $(56)$ $(63)$ $(3,576)$ $(49,569)$ $(17,635)$ $45,802$ $71,281$ $(25,480)$ $(56)$ $(63,197)$ $272,222$ $345,000$ $44,725$ $43,466$ $1,259$ $3$ $40,919$ $313,075$ $301,444$ $12,533$ $11,825$ $709$ $6$ $11,825$ $87,733$ $82,774$ $17,842$ $15,034$ $2,808$ $16$ $11,255$ $126,842$ $106,188$ $15,275$ $16,832$ $(15,577)$ $(10)$ $19,601$ $147,205$ $171,679$ $90,375$ $87,156$ $3,219$ $4$ $83,600$ $623,855$ $662,085$	65110 - Office & Operating Suppl	39,328	48,695	(9,367)		48,092	260,955	271,704	(10,749)	(4)	252,831
$ \begin{array}{c c c c c c c c c c c c c c c c c c c $	65120 - Safety Equipment & Suppl	11,690	10,465	1,225	10	13,886	49,023	48,957	65	0	55,376
	65130 - Tools - Small	2,277	14,528	(12,252)	Ŭ	4,795	11,813	41,973	(30,160)	(255)	32,725
45,802         71,281         (25,480)         (56)         63,197         272,222         345,000           44,725         43,466         1,259         3         40,919         313,075         301,444           12,533         11,825         709         6         11,825         87,733         82,774           17,842         15,034         2,808         16         11,255         125,842         106,188           15,275         16,832         (1,557)         (10)         19,601         147,205         171,679           90,375         87,156         3,219         4         83,600         673,855         662,085	65199 - OH Contra	(7,493)	(2,407)	(5,086)		(3,576)	(49,569)	(17,635)	(31,934)	(64)	(25,606)
44,725       43,466       1,259       3       40,919       313,075       301,444         12,533       11,825       709       6       11,825       87,733       82,774         17,842       15,034       2,808       16       11,255       125,842       106,188         15,275       16,832       (1,557)       (10)       19,601       147,205       171,679       (         90,375       87,156       3,219       4       83,600       673,855       662,085       (	Total Materials and Supplies	45,802	71,281	(25,480)		63,197	272,222	345,000	(72,778)	(27)	315,325
$\begin{array}{cccccccccccccccccccccccccccccccccccc$	Insurance										
12,533         11,825         709         6         11,825         87,733         82,774           17,842         15,034         2,808         16         11,255         125,842         106,188           15,275         16,832         (1,557)         (10)         19,601         147,205         171,679         (           90,375         87,156         3,219         4         83,600         673,855         662,085	67170 - Insurance - Property	44,725	43,466	1,259		40,919	313,075	301,444	11,631	4	286,436
$\begin{array}{cccccccccccccccccccccccccccccccccccc$	67171 - Insurance - Liability	12,533	11,825	209	9	11,825	87,733	82,774	4,960	9	82,775
$\begin{array}{c ccccccccccccccccccccccccccccccccccc$	67172 - Insurance - Public Offic	17,842	15,034	2,808		11,255	125,842	106,188	19,654	16	79,736
<u>90,375</u> 87,156 3,219 4 83,600 673,855 662,085	67173 - Insurance Miscellaneous	15,275	16,832	(1,557)		19,601	147,205	171,679	(24,474)	(17)	114,104
· ·	Total Insurance	90,375	87,156	3,219	4	83,600	673,855	662,085	11,770	5	563,052

# Data Date: 2/2/2018 1:03:03PM DataSource: ARP

Page 6 of 10

		For the se	even months (Una	nths ended J. (Unaudited)	For the seven months ended January 31, 2018 (Unaudited)	18				4
			- Month to Date					Year to Date		
			Variance	Varianco	Drior Voor			Variance	Varianco	Drior Voar
	Budget	Actual	ravorable (Unfavorable)	Percent	Actual	Budget	Actual	ravorable (Unfavorable)	Percent	Actual
Employee Development and Suppo										
66120 - Awards - Service	\$5,091	\$4,811	\$280	9	\$7,946	\$35,962	\$21,676	\$14,286	40	\$47,982
66130 - Book & Periodicals	2,562	3,401	(839)	(33)	3,079	22,601	27,046	(4,446)	(20)	17,437
66220 - Permits/Certificates/Lic	17,412	2,685	14,727	85	8,253	136,387	113,124	23,263	17	108,041
66260 - Recruiting	2,181	1,498	683	31	3,588	83,086	107,908	(24,822)	(30)	7,671
66280 - Seminars & Training	42,015	10,911	31,104	74	41,470	228,370	124,927	103,443	45	202,558
66290 - Transportation	12,468	11,685	783	9	12,045	89,544	76,602	12,942	<u>4</u>	82,370
66299 - OH Contra	(4,927)	(1,139)	(3,787)	(77)	(1,337)	(34,857)	(21,270)	(13,587)	(39)	(16,943)
66305 - Travel-Employee Developm	18,533	10,222	8,311	45	9,994	141,340	142,057	(717)	(1)	138,489
66310 - Tuition	3,333	1,922	1,411	42	7,721	28,333	29,007	(673)	(2)	17,623
66320 - Uniforms	2,095	7,427	(5,332)	(254)	804	41,488	50,138	(8,651)	(21)	25,264
Total Employee Development and Suppo	100,764	53,421	47,343	47	93,562	772,253	671,214	101,039	13	630,493
Business Development										
66100 - Advertising	41,329	37,866	3,463	80	55,526	285,329	420,749	(135,420)	(47)	462,067
66110 - Allowance for Bad Debts	0	0	0	0	0	5,000	(5,734)	10,734	215	(3,910)
66200 - Memberships & Dues	26,064	95,321	(69,257)	(266)	28,911	247,428	266,727	(19,300)	(8)	221,751
66230 - Postage & Shipping	1,725	973	752	4	579	12,635	10,030	2,605	21	9,955
66240 - Promotional Activities	115,183	51,460	63,722	55	18,597	802,522	799,516	3,006	0	300,465
66250 - Promotional Materials	1,303	1,323	(19)	(1)	1,417	15,728	23,107	(7,378)	(47)	56,964
66300 - Travel-Business Developm	14,239	13,260	679	7	12,607	113,500	94,580	18,920	17	121,926
Total Business Development	199,843	200,203	(360)	0	117,638	1,482,143	1,608,975	(126,833)	(6)	1,169,218
Equipment Rentals and Repairs										
66140 - Computer Licenses & Agre	56,575	27,841	28,734	51	(32,305)	189,125	100,763	88,362	47	174,712
66150 - Equipment Rental/Leasing	31,913	31,454	459	-	32,209	142,099	153,132	(11,033)	(8)	158,323
66160 - Tenant Improvements	60,000	36,191	23,809	40	26,403	475,000	313,853	161,147	34	267,695
66270 - Repairs - Office Equipme	163,225	139,471	23,754	15	182,710	1,272,099	1,193,305	78,794	9	1,311,687
66279 - OH Contra	(6,337)	(1,366)	(4,972)	(78)	(1,450)	(128,796)	(91,199)	(37,597)	(29)	(96,028)
Total Equipment Rentals and Repairs	305,375	233,591	71,784	24	207,567	1,949,527	1,669,853	279,673	14	1,816,389
Total Non-Personnel Expenses	9,925,314	9,146,344	778,970	8	9,554,825	71,348,311	67,536,101	3,812,210	5	66,302,507

Data Date: 2/2/2018 1:03:03PM DataSource: ARP

Page 7 of 10

	aan Authority I	San Diego Cou ity Detail Incom For the seve	ounty Rec ome State ven months (Una	Kegional / tatement - nths ended Ja (Unaudited)	Diego County Regional Airport Authority tail Income Statement - Supplemental So For the seven months ended January 31, 2018 (Unaudited)	San Diego County Regional Airport Authority Authority Detail Income Statement - Supplemental Schedule For the seven months ended January 31, 2018 (Unaudited)	ule		Frint Date: 2/1/2018 Print Time: 2:15:19PM Report ID: GL0012	5:19PM 012
			Month to Date					Year to Date		
	Budget	Actual	Variance Favorable (Unfavorable)	Variance Percent	Prior Year Actual	Budget	Actual	Variance Variance Favorable (Unfavorable)	Variance Percent	Prior Year Actual
Depreciation and Amortization 69110 - Depreciation Expense	\$8,543,782	\$8,543,782	0\$	0	\$7,898,484	\$57,370,236	\$57,370,236	0\$	0	\$53,544,280
Total Depreciation and Amortization	8,543,782	8,543,782	0	0	7,898,484	57,370,236	57,370,236	0	0	53,544,280
Non-Operating Revenue/(Expense) Passenger Facility Charges 71110 - Passenger Facility Charg	2,198,418	2,285,201	86,783	4	2,110,335	22,241,110	23,619,913	1,378,802	Q	21,349,987
Total Passenger Facility Charges	2,198,418	2,285,201	86,783	4	2,110,335	22,241,110	23,619,913	1,378,802	9	21,349,987
Customer Facility Charges 71120 - Customer facility charges (Con	2,934,612	2,969,447	34,835	~	3,057,751	23,309,754	23,228,753	(81,001)	0	19,816,297
Total Customer Facility Charges	2,934,612	2,969,447	34,835	<del>~</del>	3,057,751	23,309,754	23,228,753	(81,001)	0	19,816,297
Quiter Home Program										
71212 - Quieter Home - Labor	(41,667)	(15,283)	26,383	63	(307)	(291,667)	(140,050)	151,617	52	(47,595)
71213 - Quieter Home - Burden	0	(6,883)	(6,883)	0	(152)	0	(62,754)	(62,754)	0	(20,048)
71214 - Quieter Home - Overhead	(20,000)	(28,934)	(8,934)	(45)	0	(140,000)	(100,807)	39,193	28	(99,109)
71215 - Quieter Home - Material	(2,000,000)	(527,079)	1,472,921	74	(94,796)	(6,125,259)	(3,174,468)	2,950,791	48	(1,398,866)
71216 - Quieter Home Program	1,580,325	1,124,944	(455,381)	(29)	(7,946)	5,026,065	3,391,502	(1,634,563)	(33)	1,103,119
71217 - Contract Labor	0	(63)	(63)	0	0	0	(354)	(354)	0	(23)
71218 - Contractor Burden	0	(75)	(75)	0	0	0	(450)	(450)	0	(89)
71222 - Contractor Labor	0	(3,956)	(3,956)	0	0	0	(9,073)	(9,073)	0	0
71223 - Contractor Burden	0	(5,035)	(5,035)	0	0	0	(11,548)	(11,548)	0	0
71224 - Joint Studies Overhead	0	(138)	(138)	0	0	0	(4,263)	(4,263)	0	0
71225 - Joint Studies - Material	0	0	0	0	0	(100,000)	(325)	99,675	100	0
71226 - Contractor Overhead	0	(5,934)	(5,934)	0	0	0	(13,730)	(13,730)	0	0
Total Quiter Home Program	(481.342)	531,567	1,012,909	210	(103,201)	(1,630,861)	(126,320)	1,504,542	92	(462.621)

		For the sever	ven months (Una	nths ended Ja (Unaudited)	For the seven months ended January 31, 2018 (Unaudited)	n months ended January 31, 2018 (Unaudited)	5	ž	Report ID: GL0012	0012
	Budget	Actual		Variance Percent	Prior Year Actual	Budget	Actual	Year to Date Variance Favorable (Unfavorable)	Variance Percent	Prior Year Actual
Interest Income										
71310 - Interest - Investments	\$614,814	\$392,457	\$(222,357)	(36)	\$419,994	\$4,247,486	\$3,408,430	\$(839,056)	(20)	\$2,539,226
71340 - Interest - Note Receivab	159,584	159,584	0	0	167,774	1,121,135	1,121,135	0	0	1,177,161
71350 - Interest - Other	0	0	0	0	208	0	(1,695)	(1,695)	0	4,105
71361 - Interest Income - 2010 Bonds	0	104,103	104,103	0	68,824	0	424,083	424,083	0	306,785
71363 - Interest Income - 2013 Bonds	0	51,528	51,528	0	23,601	0	288,079	288,079	0	216,788
71364 - Interest Income - 2017 Bond A	0	120,000	120,000	0	0	0	681,440	681,440	0	0
71365 - Interest Income - 2014 Bond A	0	72,524	72,524	0	24,241	0	283,585	283,585	0	198,544
Total Interest Income	774,397	900,196	125,799	16	704,642	5,368,621	6,205,055	836,435	16	4,442,610
Interest income BAB's rebate										
71362 - BAB interest rebate	388,017	388,849	833	0	385,851	2,716,116	2,721,944	5,829	0	2,711,453
Total Interest income BAB's rebate	388,017	388,849	833	   0	385,851	2,716,116	2,721,944	5,829	0	2,711,453
Interest Expense										
71411 - Interest Expense- 2010 Bonds	(2,521,646)	(2,521,646)	0	0	(2,559,687)	(17,651,520)	(17,651,520)	0	0	(17,917,812)
71412 - Interest Expense 2013 Bonds	(1,521,979)	(1,521,979)	0	0	(1,529,163)	(10,653,854)	(10,653,854)	0	0	(10,704,138)
71413 - Interest Expense 2014 Bond A	(1,361,768)	(1,361,768)	0	0	(1,361,768)	(9,532,373)	(9,532,373)	0	0	(9,532,373)
71414 - Interest Expense 2017 Bond A	(1,250,229)	(1,211,442)	38,788	ი	0	(7,501,375)	(7,187,887)	313,488	4	0
71420 - Interest Expense-Variable Debt	(38,953)	(45,044)	(060'9)	(16)	(48,115)	(272,673)	(328,114)	(55,441)	(20)	(235,297)
71430 - LOC Fees - C/P	(34,724)	(24,638)	10,086	29	(21,289)	(352,044)	(257,704)	94,340	27	(187,223)
71450 - Trustee Fee Bonds	(7,933)	0	7,933	100	(3,300)	(15,867)	(1,050)	14,817	93	(10,350)
71451 - Program Fees - Variable Debt	0	0	0	0	0	(2,000)	(3,300)	1,700	34	0
71458 - Capitalized Interest	0	544,911	544,911	0	452,410	0	3,757,580	3,757,580	0	3,192,306
71460 - Interest Expense - Other	0	0	0	0	(15,000)	(1,989,435)	(1,477,723)	511,712	26	(15,000)
71461 - Interest Expense - Cap Leases	(54,332)	(54,332)	0	0	(55,967)	(383,270)	(383,270)	0	0	(394,461)
Total Interest Expense	(6,791,564)	(6,195,937)	595,627	6	(5,141,879)	(48,357,411)	(43,719,214)	4,638,196	10	(35,804,347)
Amortization										
69210 - Amortization - Premium	337,950	489,368	151,419	45	345,786	2,379,540	3,285,364	905,824	38	2,433,840
: : :								Í		

# Data Date: 2/2/2018 1:03:03PM DataSource: ARP

Page 9 of 10

			Month to Date					Year to Date		
	Budget	Actual	Variance Favorable (Unfavorable)	Variance Percent	Prior Year Actual	Budget	Actual	Variance Favorable (Unfavorable)	Variance ) Percent	Prior Year Actual
Other Non-Operating Income (Expense)										
71510 - Legal Settlement Income	\$0	\$0	\$0	0	\$0	\$0	\$27,316	\$27,316	0	\$0
71530 - Gain/Loss On Investments	0	(1,372,387)	(1,372,387)	0	34,053	0	(3,194,600)	(3,194,600)	0	(2,222,485)
71540 - Discounts Earned	0	0	0	0	0	0	5,560	5,560	0	10,994
71610 - Legal Settlement Expense	(1,000)	0	1,000	100	0	(2,000)	0	5,000	100	0
71620 - Other non-operating revenue (e	0	4,010	4,010	0	39,362	0	33,784	33,784	0	80,277
71630 - Other Non-Operating Expe	0	0	0	0	2,000	0	(12,719)	(12,719)	0	2,000
73300 - DMJM and Auth OH Clearin	0	0	0	0	0	0	0	0	0	0
Total Other Non-Operating Income (Expense	(1,000)	(1,368,377)	(1,367,377) 136,738)	136,738)	75,415	(5,000)	(3,140,660)	(3,135,660)	(62,713)	(2,129,214)
Total Non-Operating Revenue/(Expense)	(640,513)	314	640,827	100	(1,434,700)	6,021,868	12,074,835	6,052,967	(101)	(12,358,004)
Capital Grant Contribution 72100 - AIP Grants	821,250	2,630,962	1,809,712	220	1,028,681	3,500,000	7,012,376	3,512,376	100	1,245,980
Total Capital Grant Contribution	821,250	2,630,962	1,809,712	220	1,028,681	3,500,000	7,012,376	3,512,376	100	1,245,980
Total Expenses Net of Non-Operating Revenue/ Expense)	22,386,148	20,880,591	1,505,557	-   -	18,615,823	145,543,983	131,974,298	13,569,685	6	130,787,251
Net Income/(Loss)	(2,149,713)	151,376	2,301,089	107	1,495,535	4,174,737	22,401,109	18,226,372	437	15,487,438
<b>Equipment Outlay</b> 73200 - Equipment Outlay Expendi	(155,000)	(49,050)	105,950	68	(113,713)	(586,000)	(191,842)	394,158	67	(1,593,024)
73299 - Capitalized Equipment Co	0	49,050	49,050	0	113,713	0	191,842	191,842	0	1,593,024
Total Equipment Outlay	(155,000)	0	155,000	100	0	(586,000)	0	586,000	100	0

# San Diego County Regional Airport Authority Authority Detail Income Statement - Supplemental Schedule For the seven months ended January 31, 2018

**Print Date:** 2/7/2018 **Print Time:** 2:15:19PM **Report ID:** GL0012

Item 2



# Review of the Unaudited Financial Statements for the Seven Months Ended January 31, 2018 and 2017

# SANDIEGO

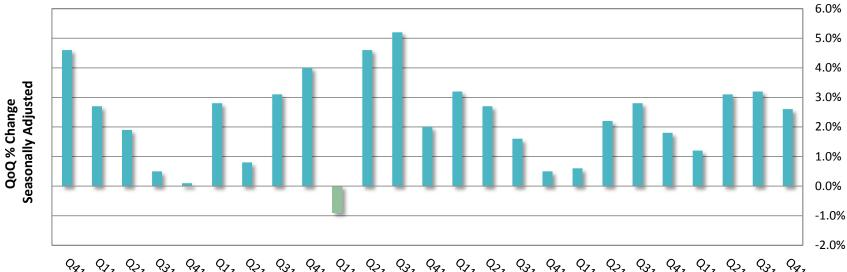
LET'S GO.

Presented by: Scott Brickner, CPA Vice President, Finance and Asset Management/Treasurer Kathy Kiefer Senior Director, Finance & Asset Management

February 15, 2018

# Third Quarter GDP

GDP growth was slightly weaker than expected in the fourth quarter, up 2.6% (versus the consensus estimate of 2.9%), down from 3.2% in the third guarter and 3.1% in the second guarter. Net exports and inventories were both a large drag on growth during the fourth guarter, however many of the other components of GDP growth were quite strong. Personal consumption expenditures as a contribution to GDP were 2.6% in the fourth quarter, up from 1.5% third quarter.



#### U.S. Gross Domestic Product (QoQ)

Fourth Quarter 2011 – Fourth Quarter 2017

Q<sub>414</sub> 9.7.75 Q417 Q125 9373 Q2JA Q31A Q272 Q375 Q<sub>AIS</sub> 9.176 9276 9376 QAIE 9115 PAIS



# **Initial Claims for Unemployment**

For the week ending January 27th, initial jobless claims decreased by 1,000 to 230,000. The 4-week moving average decreased by 5,000 to 234,500. Jobless claims reflect strong demand for labor and are consistent with a healthy labor market.

400 Jobless Claims 380 4-Week Moving Average 360 340 320 Thousands 300 280 260 240 220 200 Jan.I.A Jan. 16 1an.1> Jan-13 Jan.15 Jan. Io

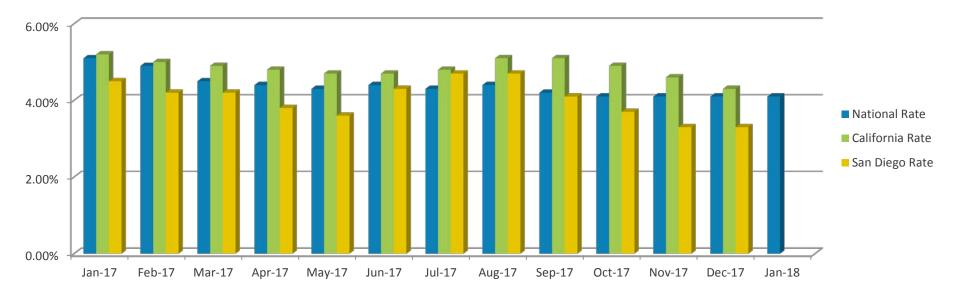
LET'S GO.

Initial Jobless Claims and 4-Week Moving Average January 25, 2013 – January 26, 2018

# **Unemployment Rates**

The National unemployment rate remained steady at 4.10 percent from December to January. The National U-6 rate rose from 8.1 percent in November to 8.2 percent in January. The California and San Diego unemployment rates for January have not yet been released.

#### **Unemployment Rates**





### **Consumer Price Index**

The Consumer Price Index (CPI) was up 2.1% year-over-year in December, versus up 2.2% year-over-year in November. Core CPI (CPI less food and energy) was up 1.8% year-over-year in December, versus up 1.7% year-over-year in November. Core CPI remains softer than the target level of inflation, but did edge higher in December.



LET'S GO.

Consumer Price Index (YoY%) December 2012 – December 2017

# Personal Income and Spending

Personal income rose by 0.4% in December, reflecting solid wage and salary growth. Consumer spending also rose by 0.4% in December, following very strong growth of 0.8% in November.

Personal Income and Spending (MoM%) December 2012 – December 2017



# **Consumer Confidence Index**

The Consumer Confidence Index remained very strong in January at 125.4 up from 123.1 in December. A strong labor market continues to have a positive impact on consumers' attitudes on the economy.

> **Consumer Confidence Index** January 2013 – January 2018



LET'S GO.

# **Existing Home Sales**

Existing home sales declined 3.6% in December to a seasonally adjusted rate of 5.570 million units. Supply constraints continue to pressure the market, but resales remain solid.

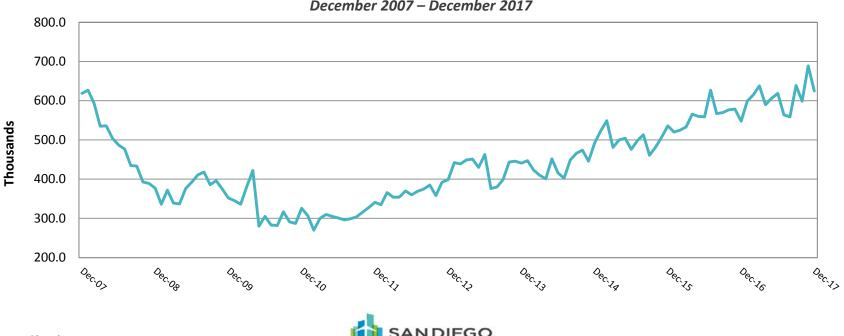
> U.S. Existing Home Sales (MoM) December 2007 – December 2017



LET'S GO.

### **New Home Sales**

New home sales fell 9.3% in December to an annualized rate of 625,000 units, following a big jump in sales in November. Housing data tends to be volatile on a monthly basis, but the pace of new home sales over the past few months suggests there is ongoing upward momentum in the housing market.

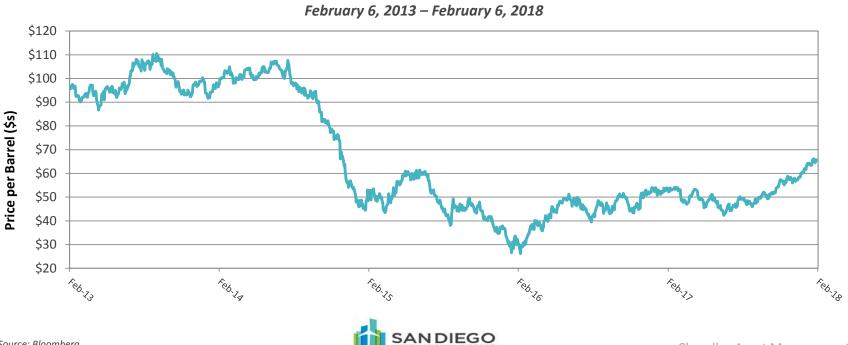


LET'S GO.

U.S. New Home Sales December 2007 – December 2017

# **Crude Oil Prices**

U.S. West Texas Intermediate (WTI) crude closed at \$64.15 per barrel on February 5th, slightly below its 30-day average of \$64.38 but above its 12-month average of \$51.88. The Energy Information Administration is forecasting an average WTI crude oil spot price of \$55/b in 2018 and \$57/b in 2019.



LET'S GO.

### West Texas Intermediate Oil Price Per Barrel (WTI Spot)

# Jet Fuel Prices

Jet fuel (U.S. Gulf Coast Spot) closed at \$1.925 per gallon on February 5th, which was above its 30-day average of \$1.960 and well above its 12-month average of \$1.600.

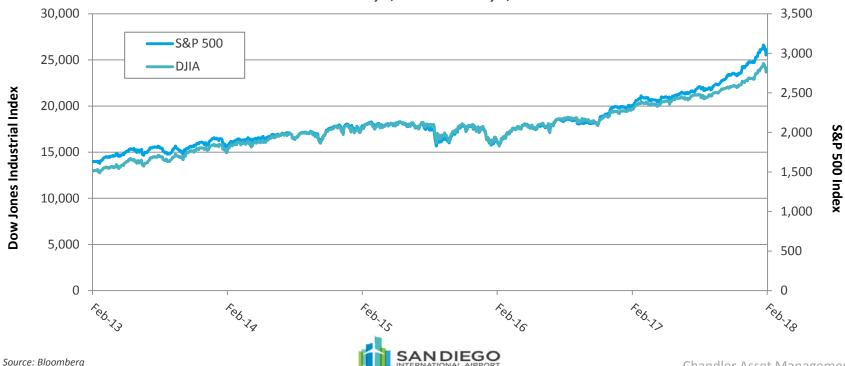
#### \$3.50 \$3.25 \$3.00 \$2.75 \$2.50 Price per Gallon (\$s) \$2.25 \$2.00 \$1.75 \$1.50 \$1.25 \$1.00 \$0.75 \$0.50 Feb.IA Feb. 15 Feb. 16 Feb. 1> re6.18 Feb.13

LET'S GO.

#### U.S. Gulf Coast Kerosene-Type Jet Fuel Spot Price FOB February 6, 2013 – February 6, 2018

# **U.S. Equity Markets**

U.S. equity markets have declined sharply in recent days, giving up January gains. The DJIA and S&P 500 are both down slightly year-to-date. We believe the recent rise in longer-term Treasury yields has fueled a reset of equity P/E (price-earnings) multiples and been a catalyst for the sell-off. Market participants may also be reacting to new leadership at the Federal Reserve, concerns about inflation, and/or political risk.



LET'S GO.

Dow Jones Industrial Average (DJIA) and S&P 500 Indices February 6, 2013 – February 6, 2018

# **Treasury Yield History**

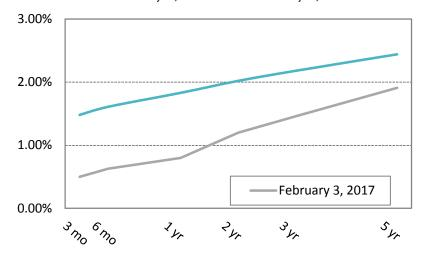
Treasury yields increased meaningfully in January. The 2-year Treasury yield increased about 26 basis points in January to 2.14% and the 10-year Treasury yield increased 30 basis points to 2.71%. All else being equal, we believe the Fed's plan to normalize the balance sheet could help promote a steeper yield curve over an intermediate time horizon. Tax reform may also be stimulative to the economy and drive yields at the long end of the curve higher.



# U.S. Treasury Yield Curve


We believe the recent move up in rates has been fueled by increased optimism about economic growth as a result of tax reform, relatively strong fourth quarter corporate earnings, and signs of increasing wage pressure (which is viewed as a precursor to overall inflation). Still, the yield curve remains quite flat by historical standards with the spread between 2-year and 10-year Treasuries just 56 basis points at the end of January. All else being equal, we believe the Fed's efforts to normalize the balance sheet will likely promote a steeper yield curve later this year. Tax reform may also be stimulative to the economy and drive yields at the long end of the curve higher.

U.S. Treasury Yield Curve February 3, 2017 and February 5, 2018



	2/3/17	2/5/18	Change
3-Mo.	0.50%	1.48%	0.98%
6-Mo.	0.63%	1.61%	0.99%
1-Yr.	0.80%	1.83%	1.03%
2-Yr.	1.20%	2.02%	0.83%
3-Yr.	1.46%	2.18%	0.72%
5-Yr.	1.91%	2.44%	0.53%
10-Yr.	2.47%	2.71%	0.24%
30-Yr.	3.09%	3.01%	(0.08%)

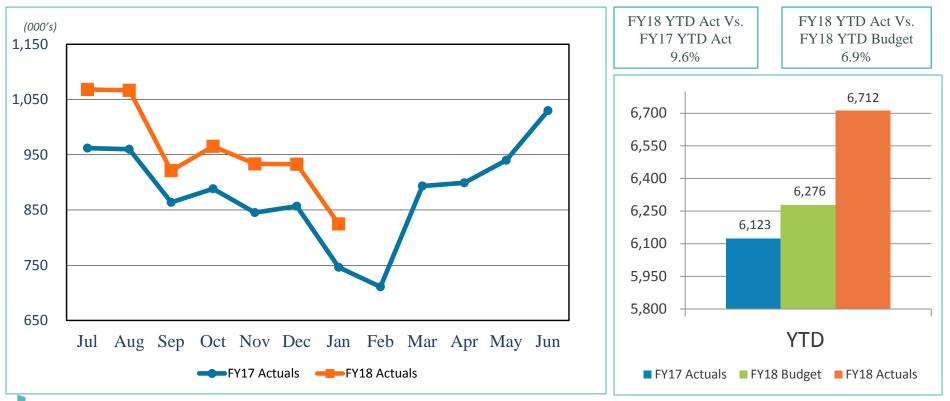




Revenue & Expenses (Unaudited) For the Month Ended January 31, 2018 and 2017

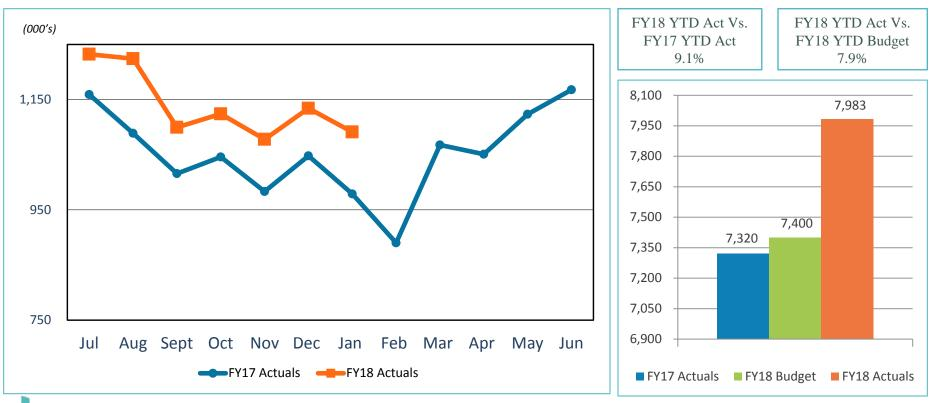


#### Enplanements





#### Gross Landing Weight Units (000 lbs)



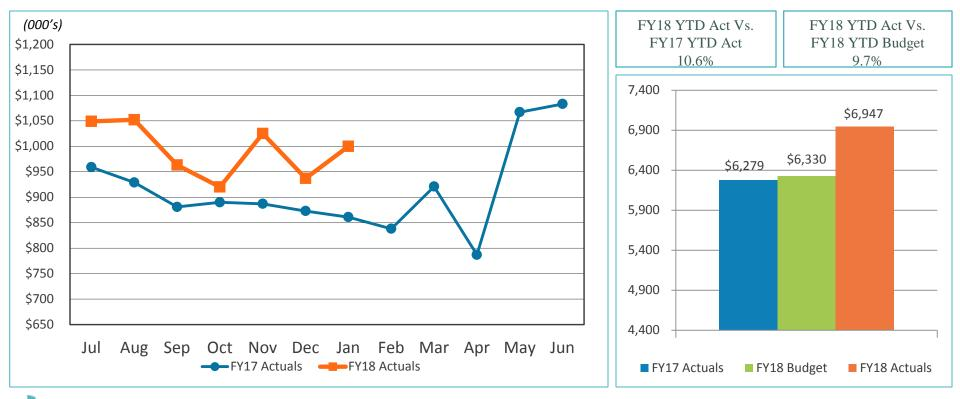


#### **Car Rental License Fees**





#### Food and Beverage Concessions Revenue



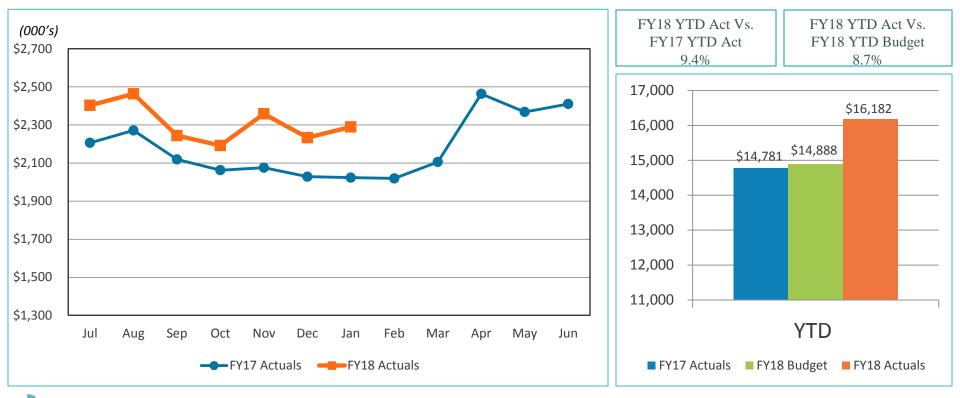


#### **Retail Concessions Revenue**



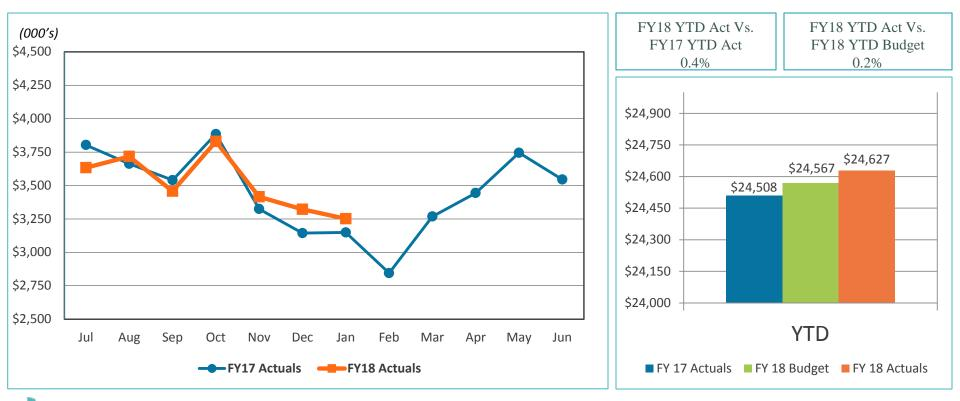


#### **Total Terminal Concessions (Includes Cost Recovery)**





#### Parking Revenue





# Operating Revenues for the Month Ended January 31, 2018 (Unaudited)

				-	iance orable	%	Prior
(In thousands)	E	Budget	Actual	(Unfa	vorable)	Change	Year
Aviation revenue:							
Landing fees	\$	2,154	\$ 2,230	\$	76	4%	\$ 2,200
Aircraft parking fees		252	267		15	6%	242
Building rentals		4,889	4,863		(26)	(1)%	4,597
Security surcharge		2,737	2,736		(1)	-	2,487
CUPPS Support Charges		117	116		(1)	-	104
Other aviation revenue		15	13		(2)	(14)%	135
Total aviation revenue	\$	10,164	\$ 10,225	\$	61	1%	\$ 9,765



### Operating Revenues for the Month Ended January 31, 2018 (Unaudited)

(In thousands)	B	udget	A	ctual	Fav	riance vorable vvorable)	% Change	Prior Year	
Terminal rent non-airline	\$	132	\$	184	\$	52	40%	\$	130
Concession revenue:									
Terminal concession revenue:									
Food and beverage		795		1,000		205	26%		861
Retail		474		560		86	18%		526
Space storage		73		78		5	7%		73
Cost recovery		261		258		(3)	(1)%		207
Other (Primarily advertising)		315		393		78	25%		356
Total terminal concession revenue		1,918		2,289		371	19%		2,023
Car rental and license fee revenue:									
Rental car and license fees		2,005		2,070		65	3%		2,110
Rental car center cost recovery		144		139		(5)	(3)%		187
License fees-other		383		439		56	15%		429
Total rental car and license fees		2,532		2,648		116	5%		2,726
Total concession revenue	\$	4,450	\$	4,937	\$	487	11%	\$	4,749



# Operating Revenues for the Month Ended January 31, 2018 (Unaudited)

					iance		
				Fav	orable	%	Prior
(In thousands)	E	Budget	Actual	(Unfa	vorable)	Change	Year
Parking revenue:							
Short-term parking revenue	\$	1,789	\$ 1,831	\$	42	2%	\$ 1,769
Long-term parking revenue		1,397	1,421		24	2%	1,380
Total parking revenue		3,186	3,252		66	2%	3,149
Ground transportation permits and citations		619	654		35	6%	670
Ground rentals		1,623	1,642		19	1%	1,548
Grant reimbursements		-	25		25	-	25
Other operating revenue		64	111		47	72%	75
Subtotal		5,492	5,684		192	3%	5,467
Total operating revenues	\$	20,238	\$ 21,030	\$	792	4%	\$20,111



# Operating Expenses for the Month Ended January 31, 2018 (Unaudited)

					V	ariance		
					Fa	ivorable	%	Prior
(In thousands)	Budget Actual		ctual	(Unfavorable)		Change	Year	
Operating expenses:								
Salaries and benefits	\$	4,098	\$	5,822	\$	(1,724)	(42)%	\$ 3,626
Contractual services		3,780		3,455		325	9%	3,554
Safety and security		2,430		2,441		(11)	-	2,222
Space rental		850		850		-	-	850
Utilities		931		933		(2)	-	991
Maintenance		1,158		782		376	32%	1,295
Equipment and systems		35		39		(4)	(12)%	77
Materials and supplies		46		71		(25)	(56)%	63
Insurance		90		87		3	4%	84
Employee development and support		101		53		48	47%	94
Business development		200		200		-	-	118
Equipment rental and repairs		305		234		71	23%	208
Total operating expenses	\$	14,024	\$	14,967	\$	(943)	(7)%	\$13,182



# Net Operating Income (Loss) Summary for the Month Ended January 31, 2018 (Unaudited)

					riance vorable	%	Prior
(In thousands)	E	Budget	Actual	(Unfa	vorable)	Change	Year
Total operating revenues	\$	20,238	\$ 21,030	\$	792	4%	\$20,111
Total operating expenses		14,024	14,967	\$	(943)	(7)%	13,182
Income from operations		6,214	6,063		(151)	(2)%	6,929
Depreciation		8,544	8,544		-	-	7,898
Operating income (loss)	\$	(2,330)	\$ (2,481)	\$	(151)	(6)%	\$ (969)



#### Nonoperating Revenues & Expenses for the Month Ended January 31, 2018 (Unaudited) Variance

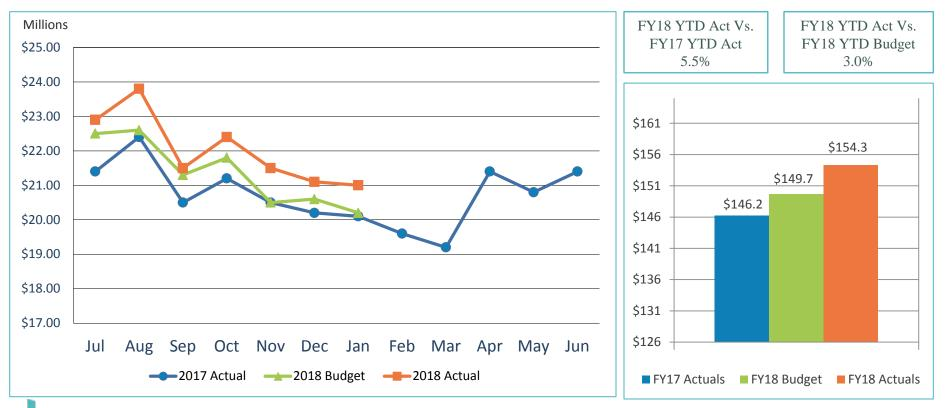
				Fa	vorable	%	Prior
(In thousands)	B	udget	 ctual	(Unf	avorable)	Change	Year
Nonoperating revenues (expenses):							
Passenger facility charges	\$	2,198	\$ 2,285	\$	87	4%	\$ 2,110
Customer facility charges (Rental Car Center)		2,935	2,969		34	1%	3,058
Quieter Home Program, net		(481)	532		1,013	210%	(103)
Interest income		774	900		126	16%	705
BAB interest rebate		388	389		1	-	386
Interest expense & debt issuance costs		(6,792)	(6,196)		596	9%	(5,142)
Bond amortization		338	489		151	45%	346
Other nonoperating revenue (expenses)		(1)	 (1,368)		(1,367)	-	75
Nonoperating revenue, net		(641)	 -		641	100%	1,435
Change in net position before grant contributions		(2,971)	(2,481)		490	16%	466
Capital grant contributions		821	 2,631		1,810	220%	1,029
Change in net position	\$	(2,150)	\$ 150	\$	2,300	107%	\$ 1,495





Revenue & Expense (Unaudited) For the Seven Months Ended January 31, 2018 and 2017

#### **Operating Revenue (Unaudited)**





#### Operating Revenues for the Seven Months Ended January 31, 2018 (Unaudited)

				Va	riance		
				Fav	orable	%	Prior
(In thousands)	B	Budget	Actual	(Unfa	vorable)	Change	Year
Aviation revenue:							
Landing fees	\$	16,071	\$ 16,383	\$	312	2%	\$ 15,946
Aircraft parking fees		1,761	1,867	\$	106	6%	1,696
Building rentals		34,351	34,646		295	1%	32,038
Security surcharge		19,202	19,204		2	-	17,393
CUPPS Support Charges		817	818		1	-	725
Other aviation revenue		116	109		(7)	(6)%	947
Total aviation revenue	\$	72,318	\$ 73,027	\$	709	1%	\$ 68,745



#### Operating Revenues for the Seven Months Ended January 31, 2018 (Unaudited)

					Va	ariance			
					Fa	vorable	%	Pri	or
(In thousands)	E	Budget	ļ	Actual (Unfavorab		avorable)	Change	Year	
Terminal rent non-airline	\$	926	\$	1,142	\$	216	23%	\$	895
Concession revenue: Terminal concession revenue:									
Food and beverage		6,330		6,947		617	10%	6	,279
Retail		4,027		4,418		391	10%	4	,127
Space storage		509		523		14	3%		508
Cost recovery		1,799		1,774		(25)	(1)%	1	,472
Other (Primarily advertising)		2,223		2,520		297	13%	2	,395
Total terminal concession revenue		14,888		16,182		1,294	9%	14	,781
Car rental and license fee revenue:									
Rental car license fees		16,716		17,076		360	2%	16	,804
Rental car center cost recovery		1,010		762		(248)	(25)%	1	,278
License fees-other		2,833		3,272		439	15%	2	.801
Total rental car and license fees		20,559		21,110		551	3%	20	,883
Total concession revenue	\$	35,447	\$	37,292	\$	1,845	5%	\$ 35	,664

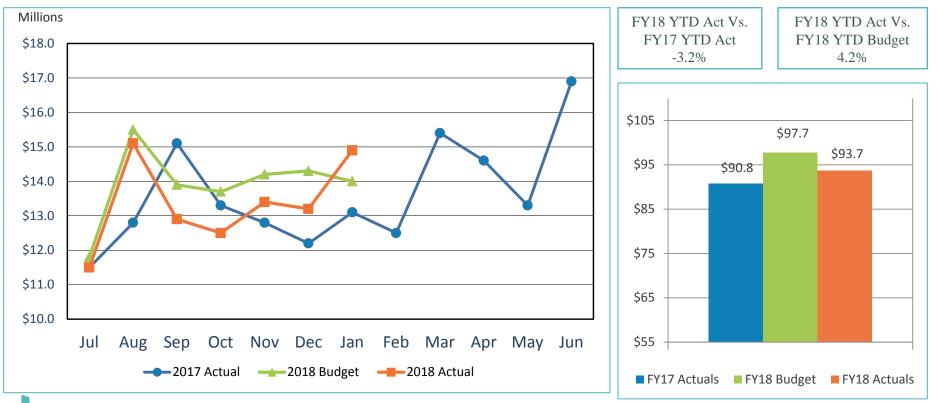


## Operating Revenues for the Seven Months Ended January 31, 2018 (Unaudited)

					-	riance /orable	%	Prior
(In thousands)	Bud	get	-	Actual	(Unfa	avorable)	Change	Year
Parking revenue:								
Short-term parking revenue	\$ 13	3,706	\$	13,659	\$	(47)	-	\$ 13,848
Long-term parking revenue	10	0,861		10,968		107	1%	10,660
Total parking revenue	24	4,567		24,627		60	-	24,508
Ground transportation permits and citations	2	4,332		5,360		1,028	24%	4,659
Ground rentals	11	1,676		11,808		132	1%	10,794
Grant reimbursements		-		329		329	-	172
Other operating revenue		451		792		341	76%	840
Subtotal	41	1,026		42,916		1,890	5%	40,973
Total operating revenues	\$ 149	9,717	\$	154,377	\$	4,660	3%	\$146,277



### **Operating Expenses (Unaudited)**





# Operating Expenses for the Seven Months Ended January 31, 2018 (Unaudited)

					Va	riance		
					Fa	vorable	%	Prior
(In thousands)	Βι	udget	ŀ	Actual	(Unf	avorable)	Change	Year
Operating expenses:								
Salaries and benefits	\$	26,347	\$	26,155	\$	192	1%	\$ 24,544
Contractual services		26,673		25,553		1,120	4%	25,380
Safety and security		17,425		17,065		360	2%	15,570
Space rental		5,945		5,945		-	-	5,945
Utilities		7,351		7,229		122	2%	6,591
Maintenance		8,609		6,584		2,025	24%	8,134
Equipment and systems		196		203		(7)	(3)%	189
Materials and supplies		272		345		(73)	(27)%	315
Insurance		674		662		12	2%	563
Employee development and support		772		671		101	13%	630
Business development		1,482		1,609		(127)	(9)%	1,169
Equipment rental and repairs		1,950		1,670		280	14%	1,816
Total operating expenses	\$	97,696	\$	93,691	\$	4,005	4%	\$ 90,846



# Net Operating Income (Loss) Summary for the Seven Months Ended January 31, 2018 (Unaudited)


			Va	riance		
			Fav	vorable	%	Prior
(In thousands)	Budget	Actual	(Unfa	avorable)	Change	Year
Total operating revenues	\$ 149,717	\$ 154,377	\$	4,660	3%	\$146,277
Total operating expenses	97,696	93,691		4,005	4%	90,846
Income from operations	52,021	60,686		8,665	17%	55,431
Depreciation	57,370	57,370		-	-	53,544
Operating income (loss)	\$ (5,349)	\$ 3,316	\$	8,665	-	\$ 1,887



### Nonoperating Revenues & Expenses for the Seven Months Ended January 31, 2018 (Unaudited)

					ariance vorable	%	Prior
(In thousands)	Budget Actual		(Unf	favorable) Change		Year	
Nonoperating revenues (expenses):							
Passenger facility charges	\$	22,241	\$ 23,620	\$	1,379	6%	\$ 21,350
Customer facility charges (Rental Car Center)		23,310	23,229		(81)	-	19,816
Quieter Home Program, net		(1,631)	(126)		1,505	92%	(463)
Interest income		5,369	6,205		836	16%	4,443
BAB interest rebate		2,716	2,722		6	-	2,711
Interest expense & debt issuance costs		(48,357)	(43,719)		4,638	10%	(35,804)
Bond amortization		2,380	3,285		905	38%	2,434
Other nonoperating revenue (expenses)		(5)	(3,141)		(3,136)	-	(2,129)
Nonoperating revenue, net		6,023	12,075		6,052	100%	12,358
Change in net position before grant contributions		674	15,391		14,717	2184%	14,245
Capital grant contributions		3,500	7,012		3,512	100%	1,246
Change in net position	\$	4,174	\$ 22,403	\$	18,229	437%	\$ 15,491





Statements of Net Position (Unaudited) January 31, 2018 and 2017

	 2018	2017
Current assets:	 	 
Cash and investments	\$ 74,780	\$ 82,736
Tenant lease receivable, net of allowance		
of 2017: (\$211,125) and 2016: (\$213,232)	8,070	7,888
Grants receivable	11,303	3,953
Notes receivable-current portion	1,802	1,705
Prepaid expenses and other current assets	10,075	7,131
Total current assets	 106,030	 103,413
Cash designated for capital projects and other	\$ 27,195	\$ 22,205



	 2018	 2017
Restricted assets:		
Cash and investments:		
Bonds reserve	\$ 60,780	\$ 57,872
Passenger facility charges and interest unapplied	75,029	68,553
Customer facility charges and interest applied	42,742	33,773
SBD bond guarantee	4,000	4,000
Bond proceeds held by trustee	359,593	144,329
Passenger facility charges receivable	3,787	2,249
Customer facility charges receivable	3,202	3,435
OCIP insurance reserve	5,246	2,698
Total restricted assets	\$ 554,379	\$ 316,909



	2018	2017
Noncurrent assets:		
Capital assets:		
Land and land improvements	\$ 115,971	\$ 109,974
Runways, roads and parking lots	638,215	590,789
Buildings and structures	1,426,198	1,409,497
Machinery and equipment	54,268	48,891
Vehicles	18,628	15,033
Office furniture and equipment	33,983	32,357
Works of art	10,066	9,579
Construction-in-progress	295,499	187,561
	2,592,828	2,403,681
Less: accumulated depreciation	(951,579)	(866,004)
Total capital assets, net	\$ 1,641,249	\$ 1,537,677



	 2018		2017
Other assets:			
Notes receivable - long-term portion	\$ 32,214	\$	34,072
Investments - long-term portion	171,663		177,533
Security deposit	350		350
Total other assets	 204,227		211,955
Deferred outflows of resources:			
Deferred pension contributions	6,191		5,668
Other deferred pension outflows	 15,048		288
Total assets and deferred outflows of resources	\$ 2,554,319	\$ 2	2,198,115



		2018		2017
Current liabilities:				
Accounts payable and accrued liabilities	\$	62,801	\$	29,272
Deposits and other current liabilities		10,387		8,251
Total current liabilities	73,188			37,523
Current liabilities payable from restricted assets:				
Current portion of long-term debt		17,070		11,585
Accrued interest on bonds and variable debt		6,617		13,621
Total liabilities payable from restricted assets	\$	23,687	\$	25,206



		2018		2017
Long-term liabilities:				
Variable debt	\$	26,448	\$	52,331
Other long-term liabilities		7,876		8,670
Long-term debt - bonds net of amortized premium	1	,595,296	1,	277,737
Net pension liability		18,743		1,681
Total long-term liabilities	1	,648,363	1,	340,419
Total liabilities	1	,745,238	1,	403,148
Deferred inflows of resources				
Deferred pension inflows		3,507		1,807
Total liabilities and deferred inflows of resources	\$ 1	,748,745	\$1,	404,955



		2018	2017
Net Position:			
Invested in capital assets, net of related debt	\$ 3	354,714 \$	\$ 332,662
Other restricted		192,141	172,388
Unrestricted:			
Designated		27,195	22,205
Undesignated	2	231,524	265,905
Total net position	\$ 8	05,574 \$	5 793,160





# Questions?

サキだがサ

Item 3



San Diego County Regional Airport Authority

Investment Report As of January 31, 2018

> Presented by: Geoff Bryant Manager, Airport Finance

This report is prepared for the San Diego County Regional Airport Authority (the "Authority") in accordance with California Government Code Section 53646, which states that "the treasurer or chief fiscal officer may render a quarterly report to the chief executive officer, the internal auditor, and the legislative body of the local agency within 30 days following the end of the quarter covered by the report."

The investment report was compiled in compliance with California Government Code Section 53646 and the Authority's approved Investment Policy. All investment transactions made in the Authority's portfolio during this period were made on behalf of the Authority. Sufficient liquidity and anticipated revenue are available to meet expenditure requirements for the next six months.

Never Per

Scott Brickner, C.P.A. V.P. Finance & Asset Management / Treasurer San Diego County Regional Airport Authority



# Total Portfolio Summary

	Current Period	Prior Period	Change From
	January 31, 2018	December 31, 2017	Prior
Book Value	\$460,622,000	\$464,988,000	(\$4,366,000)
Market Value	\$457,307,000	\$462,792,000	(\$5,485,000)
Market Value%	99.28%	99.53%	(0.25%)
Unrealized Gain / (Loss)	(\$3,315,000)	(\$2,196,000)	(\$1,119,000)
Weighted Average Maturity (Days)	512 days	502 days	10
Weighted Average Yield as of Period End	1.47%	1.41%	0.06%
Cash Interest Received- Current Month	\$504,000	\$340,000	\$164,000
Cash Interest Received- Year-to-Date	\$3,398,000	\$2,894,000	\$504,000
Accrued Interest	\$967,000	\$988,000	(\$21,000)

#### Notes:

LET'S GO.

(1) Decrease in portfolio value is primarily due to capital expenditures exceeding capital receipts.

# Portfolio Composition by Security Type

	January 31, 2018		December 31, 2017		
	Market Value	Percent of Portfolio	Market Value	Percent of Portfolio	Permitted by Policy
Agency Securities	\$ 72,250,000	15.8%	\$ 82,704,000	17.9%	100%
Collateralized CDs	15,544,000	3.4%	15,524,000	3.4%	30%
Negotiable CDs	39,649,000	8.7%	39,685,000	8.6%	30%
Supra Nationals	5,927,000	1.3%	5,949,000	1.3%	30%
Medium Term Notes	44,399,000	9.7%	44,554,000	9.6%	15%
Bank Demand Deposits	34,563,000	7.5%	38,986,000	8.3%	100%
Government Securities	124,472,000	27.2%	115,231,000	24.9%	100%
Money Market Funds	1,840,000	0.4%	1,516,000	0.3%	20%
LAIF <sup>4.)</sup>	48,363,000	10.6%	48,363,000	10.5%	\$65 million <sup>(1)</sup>
San Diego County Pool 4.)	54,889,000	12.0%	54,889,000	11.9%	\$65 million <sup>(2)</sup>
CalTrust	15,411,000	3.4%	15,391,000	3.3%	\$65 million <sup>(3)</sup>
Total:	\$ 457,307,000	100.0%	\$ 462,792,000	100.0%	

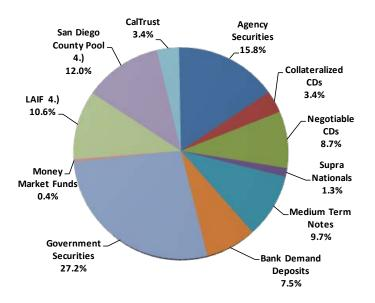
#### Notes:

1.) The \$65 million limit on LAIF is a non-statutory LAIF internal limit. It does not apply to bond proceeds.

2.) The San Diego County Investment Pool mirrors the LAIF internal limit and does not apply to bond proceeds.

3.) The CalTrust mirrors the LAIF internal limit and does not apply to bond proceeds.

4.) January 2018 data not available at publishing.



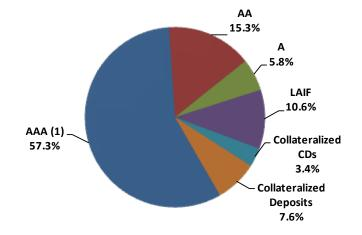


# Portfolio Composition by Credit Rating

	January 31, 2018		December 3	31, 2017
	Market Value	Percent of Portfolio	Market Value	Percent of Portfolio
AAA <sup>(1)</sup>	\$ 262,275,000	57.3%	\$ 263,212,000	56.8%
AA	70,094,000	15.3%	70,169,000	15.2%
A	26,467,000	5.8%	26,539,000	5.7%
LAIF	48,363,000	10.6%	48,363,000	10.5%
Collateralized CDs	15,544,000	3.4%	15,524,000	3.4%
Collateralized Deposits	34,564,000	7.6%	38,985,000	8.4%
Total:	\$ 457,307,000	100.0%	\$ 462,792,000	100.0%

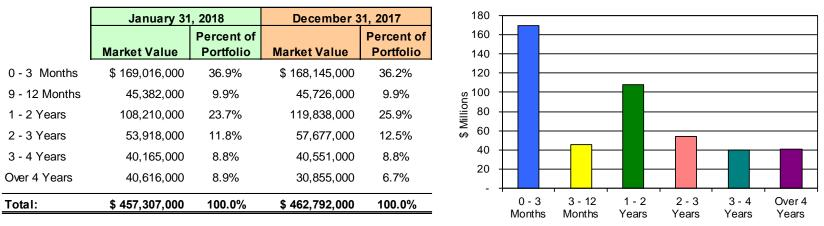


1.) Includes investments that have split ratings between S&P (AA+), Moodys (AAA) and Fitch (AAA)





# Portfolio Composition by Maturity (1)

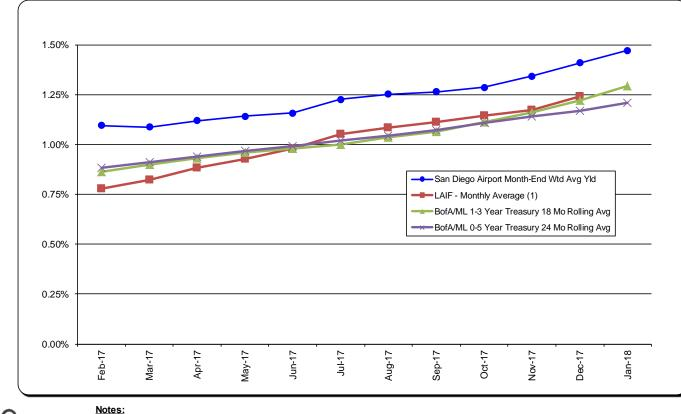


#### Notes:

1.) The 0-3 Quarter category includes investments held in the LAIF, CalTrust, and the San Diego County Investment Pool.



# Benchmark Comparison



(1) Benchmark data for LAIF is the average monthly effective yield. January 2018 yield not available at publishing.

LET'S GO.

# Detail of Security Holdings As of January 31, 2018

Settlement	Security		Maturity		Purchase		Market	Market	Days to	Yield to
Date	Description	Coupon	Date	Par Value	Price	Book Value	Price	Value	Maturity	Maturity
10/16/15	FNMA	1.125	10/19/18	5,000,000	100.550	5,027,500	99.51	4,975,400	261	0.939
08/15/16	FHLB	0.625	08/07/18	4,000,000	99.624	3,985,680	99.43	3,977,000	188	0.808
10/21/16	FHLB	0.875	08/05/19	12,000,000	99.568	11,948,160	98.16	11,779,320	551	1.032
10/07/16	FHLB	1.000	09/26/19	10,000,000	99.727	9,972,700	98.19	9,818,900	603	1.094
05/16/17	FHLB	1.875	03/13/20	3,000,000	100.836	3,025,080	99.30	2,978,910	772	1.571
07/08/16	FHLMC	1.250	08/01/19	5,000,000	101.285	5,064,250	98.75	4,937,500	547	0.824
09/06/16	FNMA	1.000	08/28/19	13,500,000	99.836	13,477,860	98.31	13,272,120	574	1.056
02/28/17	FNMA	1.500	02/28/20	13,035,000	99.936	13,003,050	98.60	12,851,858	758	1.529
08/02/16	FNMA	0.875	08/02/19	7,800,000	99.832	7,786,896	98.19	7,658,976	548	0.932
	Agency Total			73,335,000		73,291,176		72,249,984	568	1.112
07/02/16	East West Bk CD	1.550	07/07/19	10,466,946	100.000	10,360,123	100.00	10,466,946	522	1.550
10/24/17	East West Bk CD	1.300	10/24/18	5,077,134	100.000	5,077,134	100.00	5,077,134	266	1.300
10/24/17		1.500	10/24/10	5,077,154	100.000	5,077,154	100.00	5,077,154	200	1.500
	Collateralized CDs Total			15,544,081		15,437,257		15,544,081	438	1.468



# Detail of Security Holdings As of January 31, 2018

Settlement	Security		Maturity		Purchase		Market	Market	Days to	Yield to
Date	Description	Coupon	Date	Par Value	Price	Book Value	Price	Value	Maturity	Maturity
03/09/16	US Bank CD	1.060	03/09/18	4.000.000	100.000	4,000,000	100.00	4.000.000	37	1.060
08/04/17	SKANDINAV ENSKD CD	1.840	08/02/19	5,750,000	100.000	5,747,758	99.42	5,716,535	548	1.860
02/09/17	BK OF MONTREAL YC/D	1.880	02/07/19	5,000,000	100.000	5,000,000	100.02	5,001,100	372	1.880
12/05/16	NORDEA BK FINL YC/D	1.760	11/30/18	4,000,000	100.000	4,000,000	100.03	4,001,200	303	1.760
12/05/16	CANADIAN IMP BK YC/D	1.760	11/30/18	5,000,000	99.922	4,996,100	99.78	4,989,200	303	1.800
11/17/17	SWEDBANK NEW YORK YC	2.270	11/16/20	4,000,000	100.000	4,000,000	99.09	3,963,480	1020	2.270
05/04/17	SUMITOMO MITSUI YC/D	2.050	05/03/19	3,000,000	100.080	3,000,000	99.81	2,994,270	457	2.050
03/16/16	Toronto Dominion CD	1.720	03/14/18	5,000,000	100.000	5,000,000	100.02	5,000,750	42	1.720
04/06/17	BK NOVA SCOTIA YC/D	1.910	04/05/19	4,000,000	100.000	4,000,000	99.55	3,982,000	429	1.910
	Negotiable CDs Total			39,750,000		39,743,858		39,648,535	384	1.807
04/00/47		4 075	04/04/00	0 000 000	100.005	0 000 550	00.07	0.070.040	011	1 000
	INTL BK RECON & DEV	1.875	04/21/20	3,000,000	100.685	3,020,550	99.07	2,972,040	811	1.638
04/21/16	INTER-AMER DEV BANK	1.000	05/13/19	3,000,000	99.714	2,991,420	98.51	2,955,210	467	1.095
	Supranationals			6,000,000		6,011,970		5,927,250	640	1.368
12/12/16	BK NEW YORK NTS	2.300	09/11/19	2,000,000	101.107	2,022,140	99.84	1,996,780	588	1.884
	TOYOTA MOTOR CR CORP	2.125	07/18/19	1,000,000	101.670	1,016,700	99.74	997,400	533	1.505
10/14/16	TOYOTA MTR CR CORP	1.400	05/20/19	1,500,000	99.906	1,498,590	98.92	1,483,740	474	1.437
10/14/16	AMERICAN HONDA BDS	1.200	07/12/19	2,495,000	99.241	2,476,063	98.40	2,455,030	527	1.483
11/14/17	UNITED PARCEL BDS	2.050	04/01/21	2,280,000	99.842	2,276,398	98.50	2,245,709	1156	2.099
07/17/15	GECC MTN	1.625	04/02/18	4,950,000	105.364	4,968,018	99.97	4,948,416	61	1.487
05/15/17	CHEVRON CORP	1.991	03/03/20	3,500,000	100.275	3,509,660	99.24	3,473,365	762	1.889
02/29/16	CISCO SYSTEMS	1.600	02/28/19	3,000,000	100.330	3,009,900	99.39	2,981,640	393	1.487
02/24/16	IBM CORP NOTES	1.800	05/17/19	3,000,000	100.119	3,003,570	99.41	2,982,240	471	1.761
05/15/17	JPM CHASE & CO MTN	2.250	01/23/20	3,500,000	100.267	3,509,345	99.45	3,480,750	722	2.144
07/28/17	EXXON MOBIL CORP	1.912	03/06/20	3,000,000	100.381	3,011,430	99.03	2,970,930	765	1.757
09/15/17	MICROSOFT CORP NT	1.550	08/08/21	3,000,000	98.478	2,954,280	96.59	2,897,700	1285	1.958
09/15/17	APPLE INC BDS	2.150	02/09/22	4,000,000	100.217	4,008,680	97.68	3,907,160	1470	2.098
06/06/16	WELLS FARGO CO MTN	2.150	01/15/19	4,600,000	101.427	4,665,642	100.02	4,601,058	349	1.589
	AMERICAN EXPRESS MTN	1.800	07/31/18	2,980,000	99.759	2,972,818	99.90	2,976,871	181	1.886



# Detail of Security Holdings As of January 31, 2018

Date	Description								· · · · · · · · · · · · · · · · · · ·	Yield t
	Description	Coupon	Date	Par Value	Price	Book Value	Price	Value	Maturity	Matur
05/11/17	U.S. Treasury	1.500	05/31/20	5,000,000	99.754	4,987,695	98.38	4,919,150	851	1.58
	3	1.750	09/30/22	10,500,000	97.184	10,204,277	96.66	10,149,300	1703	2.387
	U.S. Treasury	1.250	01/31/20	7,000,000	99.170	6,940,820	98.24	6.876.940	730	1.53
	U.S. Treasury	1.250	03/31/21	3,500,000	98.035	3,431,230	96.68	3,383,800	1155	1.84
	U.S. Treasury	2.000	08/31/21	8,500,000	100.715	8,560,762	98.65	8,384,825	1308	1.80
	U.S. Treasury	1.125	02/28/21	8,500,000	98.023	8,331,992	96.43	8,196,890	1124	1.72
		1.000	09/15/18	4,900,000	100.367	4,917,992	99.53	4,876,823	227	0.84
	U.S. Treasury	1.500	11/30/19	13,400,000	100.125	13,416,750	98.88	13,249,786	668	1.45
	U.S. Treasury	1.625	07/31/20	5,400,000	100.203	5,410,969	98.51	5,319,648	912	1.55
	U.S. Treasury	1.250	10/31/21	7,700,000	97.309	7,492,762	95.84	7,379,988	1369	1.96
	U.S. Treasury	1.750	04/30/22	2,750,000	98.938	2,720,781	97.14	2,671,268	1550	2.00
	U.S. Treasury	1.750	11/15/20	7,700,000	99.781	7,683,156	98.59	7,591,738	1019	1.82
	U.S. Treasury	2.250	04/30/21	7,700,000	101.164	7,789,633	99.70	7,676,515	1185	1.89
	U.S. Treasury	1.750	06/30/22	8,200,000	98.359	8,063,547	96.93	7,947,932	1611	2.13
12/05/17	U.S. Treasury	1.750	05/15/22	8,200,000	98.547	8,080,844	97.10	7,962,036	1565	2.09
12/05/17	U.S. Treasury	1.875	08/31/22	8,200,000	98.805	8,101,984	97.30	7,978,354	1673	2.14
05/06/16	U.S. Treasury	1.250	10/31/18	9,950,000	101.066	10,034,779	99.57	9,906,817	273	0.81
	Government Total			127,100,000		126,169,975		124,471,810	1107	1.74
	East West Bank			105,004	100.000	105,004	100.00	105,004	1	0.95
	East West Bank			27,269,326	100.000	27,269,326	100.00	27,269,326	1	0.95
	US Bank General Acct			7,189,378	100.000	7,189,378	100.00	7,189,378	1	0.00
	Bank Demand Deposits			34,563,707		34,563,707		34,563,707	1	0.75
	DREYFUS GOVT INVEST			1,840,073	100.000	1,840,073	100.00	1,840,073	1	0.94
	Money Market Fund			1,840,073	1001000	1,840,073	100100	1,840,073	1	0.94
	Money Market Fund			1,040,070		1,040,070		1,040,010		0.04
	Local Agency Invstmnt Fd			48,361,140	100.000	48,361,140	100.00	48,362,882	1	1.23
	San Diego County Inv Pool			54,888,710	100.000	54,888,710	100.00	54,889,156	1	1.52
	CalTrust			15,411,018	100.000	15,411,018	100.00	15,411,018	1	1.42
	Grand Total			\$ 461,598,729	99.88	\$ 460,622,118	99.28	\$ 457,307,285	512	1.47

LET'S GO.

# Portfolio Investment Transactions From January 1<sup>st</sup>, 2018 - January 31<sup>st</sup>, 2018

Settle Date	Security Description	Security Type	CUSIP	Coupon	Mature Date	Call Date	Unit Price		Amount
2410		.,,,,,,,,,,,,,,,,,,,,,,,,,,,,,,,,,,,,,,			2000	2410			
PURCHASES									
01/19/18	US TREAS NTS	US TREAS NTS	912828 57	1.750	09/30/22		97.184	\$	10,260,31
								\$	10,260,311
CALLS									
								\$	-
								φ	-
MATURITIES									
								\$	
								φ	-
DEPOSITS									
								\$	
								φ	-
WITHDRAWAL	_S / SALES / TRANSFERS								
01/19/18	FHLB	AGCY	3130A8DB6	1.125	06/21/19		98.784	\$	10,282,636
								\$	10,282,636



# Bond Proceeds Summary SUMMARY OF 2010, 2013, 2014 & 2017 BOND PROCEEDS\*

#### As of: January 31, 2018

(in thousands)

	Ser	ies 2010	Sei	ries 2013	Sei	ries 2014	Se	ries 2017	 Total	Yield	Rating
Project Fund											
LAIF	\$	-	\$	-	\$	-	\$	107,625	\$ 107,625	1.24% <sup>1)</sup>	N/R
SDCIP		-		2		-		89,967	89,969	1.53% <sup>1)</sup>	AAAf
First Amer Govt Oblig Fd MM		-		-		-		8,681	8,681	1.24%	AAAm
	\$	-	\$	2	\$	-	\$	206,273	\$ 206,275		
Capitalized Interest											
SDCIP	\$	-	\$	-	\$	-		1,286	\$ 1,286	1.53% <sup>1)</sup>	AAAm
	\$	-	\$	-	\$	-	\$	1,286	\$ 1,286		
Debt Service Reserve & Cove	·	- Is	\$	-	\$	-	\$	1,286	\$ 1,286		
Debt Service Reserve & Cove	·	- <u>Is</u> 30,484		- 33,426	·	- 28,989	\$	1,286 15,103	1,286 108,002	1.53% <sup>1)</sup>	AAAf
	erage Fund			- 33,426 -	·	- 28,989 -	\$		·	1.53% <sup>1)</sup> 0.94%	AAAf AA+/AA
SDCIP	erage Fund	30,484	\$	- 33,426 - 33,426	\$	•			\$ 108,002		

1) SDCIP & LAIF Yield as of 12/31/17



# Bond Proceeds Investment Transactions January1<sup>st,</sup> 2018 - January 31<sup>st</sup>, 2018

Settle		Security			Mature	Call	Unit	
Date	Description	Туре	CUSIP	Coupon	Date	Date	Price	Amount
PURCHASES								
1/8/2018	Goldman Sachs Fin Sq Treas (2010 Bonds)	MM		0.94			1.000	
1/12/2018	First Amer Govt Oblig Fd MM (2017 Bonds)	MM		1.24			1.000	7,000,00
							:	\$ 28,202,15
CALLS								
							:	\$ -
MATURITIES								
								÷ -
DEPOSITS								
DEPOSITS								
								\$
WITHDRAW	ALS / SALES							
1/8/2018	First American Govt Oblig Fund (COI 2017 Bonds)	MM		1.24			1.000	\$ 119,95
1/10/2018	East West (2010 Bonds)	DDA		1.30			1.000	21,202,15
1/12/2018	LAIF (2017 Bonds)	LAIF		1.24			1.000	7,000,00
1/17/2018	SDCIP (2013 Bonds)	SDCIP	-	1.53			1.000	3,65
1/24/2018	First Amer Govt Oblig Fd MM (2017 Bonds)	MM	-	1.24			1.000	8,645,56
1/24/2018	SDCIP (2017 Bonds)	SDCIP		1.53			1.000	6,505,81
								\$ 43,477,14
DIE	<u>^</u>							., .,=





# Introducing

**Chandler Asset Management** 



# San Diego County Regional Airport Authority

Firm Overview & Approach

February 15, 2018

Jayson Schmitt, CFA Executive Vice President Portfolio Manager **Mia Corral Brown** Senior Vice President Relationship Manager



# **Experienced Engagement Team**





Investment Management, Compliance, Operations, Client Service and Administration

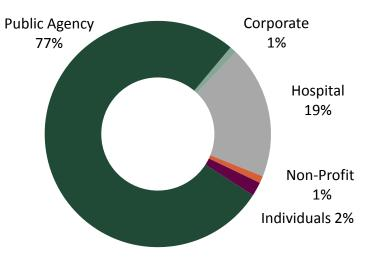
# Specializing in Investment Management for Public Sector



"We believe if we do what is right for our clients, our own success will follow."

- California Based, Independent, & Employee-Owned
  - Headquartered in San Diego since 1988
  - Certified Small Business through Cal eProcure (*Certification ID* 1747894)
  - Personalized, local perspective leveraging firm-wide resources
  - Founded by public investment professionals
  - Experts on California Government Code
- Custom Investment Programs
  - Solutions for SDCRAA's operating funds, bond proceeds, capital reserves and return goals
  - Direct access to investment management team
- Investment Expertise
  - Team averaging over 21 years portfolio management experience
  - Disciplined, repeatable investment philosophy and process

Assets Under Management \$13.9 Billion



## **Understanding Our Clients Needs**

# G

#### **Ten Largest Public Agency Clients**

Client	AUM	Managed Since
Transportation Corridor Agencies, CA	\$888 M	2015
CSAC Excess Insurance Authority, CA	\$748M	2015
Tulare County, CA	\$542 M	2002
City of Tacoma, WA	\$480 M	2015
City of Long Beach, CA	\$436 M	2009
City and County of Denver, CO	\$396 M	2009
Orange County Sanitation District, CA	\$383 M	2014
City of Boulder, CO	\$342 M	2013
Rancho California Water District, CA	\$294 M	1994
City of Westminster, CO	\$234 M	2015

#### Local and Transportation Clients

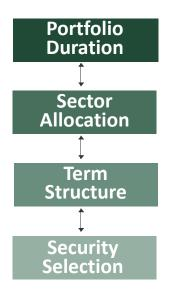
ACTA Corridor, CA	
City and County of Denver, CO (Airport Funds)	
E-470 Highway Authority, CO	
City of Imperial Beach, CA	
Los Angeles County Metropolitan Transportation Au	thority, CA
Meals on Wheels, CA	
City of National City, CA	
Sacramento Regional Transit District, CA	
City of San Clemente, CA	
City of San Marcos, CA	
City of Solana Beach, CA	
San Diego County Water Authority, CA	
Sharp Healthcare, CA	
Transportation Corridor Agencies, CA	

The list on the left includes Chandler's top ten public agency assets under management as of September 30, 2017. The list on the right includes sample San Diego County, California area clients and Transportation clients from California and Colorado as of September 30, 2017. Both lists only includes clients that have given permission to be listed. It is not known whether the clients listed approve or disapprove of Chandler Asset Management and the advisory services provided. Includes discretionary and non-discretionary relationships.

# Adding Value and Controlling Risk



## Four Key Elements of Our Approach



Constraining portfolio duration relative to the benchmark

Strategic allocations to key sectors, with value-based rotation

Positioning securities along the yield curve to capture value across maturities

Selecting bonds that we believe are undervalued and offer the greatest potential for risk-adjusted return

# We work with You on All Aspects of Your Program

G

SDCRAA's Mission is to Plan for and provide air transportation services to the region with safe, effective facilities that exceed our customer expectations.





CHANDLER ASSET MANAGEMENT | 800.317.4747 | chandlerasset.com | info@chandlerasset.com

# Questions?

© Ticketing U S Airways



SAN DIEGO COUNTY REGIONAL AIRPORT AUTHORITY

## EXECUTIVE COMMITTEE Meeting Date: FEBRUARY 15, 2018

### Subject:

Pre-Approval of Travel Requests and Approval of Business and Travel Expense Reimbursement Requests for Board Members, the President/CEO, the Chief Auditor and General Counsel

### **Recommendation:**

Pre-approve Travel Requests and approve Business and Travel Expense Reimbursement Requests.

### Background/Justification:

Authority Policies 3.30 (2)(b) and (4)(b) require that business expenses reimbursements of Board Members, the President/CEO, the Chief Auditor and the General Counsel be approved by the Executive Committee and presented to the Board for its information at its next regularly scheduled meeting.

Authority Policy 3.40 (2)(b) and (3)(b) require that travel expense reimbursements of Board Members, the President/CEO, the Chief Auditor and the General Counsel be approved by the Executive Committee and presented to the Board for its information at its next regularly scheduled meeting.

The attached reports are being presented to comply with the requirements of Policies 3.30 and 3.40.

### **Fiscal Impact:**

Funds for Business and Travel expenses are included in the FY 2017-2018 Budget.

### **Environmental Review:**

- A. This Board action is not a project that would have a significant effect on the environment as defined by the California Environmental Quality Act (CEQA), as amended. 14 Cal. Code Regs. §15378. This Board action is not a "project" subject to CEQA. Cal. Pub. Res. Code §21065.
- B. California Coastal Act Review: This Board action is not a "development" as defined by the California Coastal Act. Cal. Pub. Res. Code §30106.

# Application of Inclusionary Policies: Not applicable

## Prepared by:

TONY R. RUSSELL DIRECTOR, CORPORATE & INFORMATION GOVERNANCE/AUTHORITY CLERK

# **TRAVEL REQUEST**

# **KIM BECKER**

### SAN DIEGO COUNTY REGIONAL AIRPORT AUTHORITY **OUT-OF-TOWN TRAVEL REQUEST**

### **GENERAL INSTRUCTIONS:**

- A. All travel requests must conform to applicable provisions of Policies 3.30 and 3.40.
- B. Personnel traveling at Authority expense shall, consistent with the provisions of Policies 3.30 and 3.40, use the most economical means available to affect the travel.

Travelers Name:       Kimberly J. Becker       Dept:       BU 6         Position:       Board Member       Image: President/CEO       Image: Gen. Counsel       Image: Chief Auditor         Position:       Image: All other Authority employees (does not require executive committee administrator approval)       2         2. DATE OF REQUEST:       2/6/2018       PLANNED DATE OF DEPARTURE/RETURN:       4/25/2018       / 4/27/2018         3. DESTINATIONS/PURPOSE (Provide detailed explanation as to the purpose of the trip- continue on extra sheets of paper as necessary):       Durpose:       Attend U.S. Travel Assn Gateway Airports Council (GAC) CEO Roundtable & GAC Directors         Destination:       Washington, DC       Purpose: Attend U.S. Travel Assn Gateway Airports Council (GAC) CEO Roundtable & GAC Directors         Meeting       Explanation:       *       600.00         4. PROJECTED OUT-OF-TOWN TRAVEL EXPENSES       \$       600.00         • AIRFARE       \$       600.00         • AIRFARE       \$       600.00         • RENTAL CAR (Must complete page 2)       \$       \$         • OTHER TRANSPORTATION (Taxi, Train)       \$       100.00         B. LODGING       \$       \$       200.00         C. MEALS       \$       \$       \$         D. SEMINAR AND CONFERENCE FEES       \$       \$ <td< th=""><th>1. TRAVELER</th><th>1 s 1 s</th><th></th><th></th><th></th><th></th><th></th><th></th></td<>	1. TRAVELER	1 s 1 s						
Position:       Image: All other Authority employees (does not require executive committee administrator approval)         2. DATE OF REQUEST:       2/6/2018       PLANNED DATE OF DEPARTURE/RETURN:       4/25/2018       / 4/27/2018         3. DESTINATIONS/PURPOSE (Provide detailed explanation as to the purpose of the trip- continue on extra sheets of paper as necessary):       Destination:       Purpose: Attend U.S. Travel Assn Gateway Airports Council (GAC) CEO Roundtable & GAC Directors Meeting         Explanation:       Explanation:       \$ 600.00         4. PROJECTED OUT-OF-TOWN TRAVEL EXPENSES       \$ 600.00         A. TRANSPORTATION COSTS:       \$ 600.00         • AIRFARE       \$ 600.00         • RENTAL CAR (Must complete page 2)       \$ 100.00	Travelers Na	me: 🖊	(imberly J. E	lecker			Dept:	BU 6
<ul> <li>2. DATE OF REQUEST: <u>2/6/2018</u> PLANNED DATE OF DEPARTURE/RETURN: <u>4/25/2018</u> / <u>4/27/2018</u></li> <li>3. DESTINATIONS/PURPOSE (Provide detailed explanation as to the purpose of the trip continue on extra sheets of paper as necessary): Destination: Washington, DC Purpose: Attend U.S. Travel Assn Gateway Airports Council (GAC) CEO Roundtable &amp; GAC Directors Meeting</li> <li>4. PROJECTED OUT-OF-TOWN TRAVEL EXPENSES</li> <li>A. TRANSPORTATION COSTS:</li> <li>AIRFARE</li> <li>* RENTAL CAR (Must complete page 2)</li> <li>OTHER TRANSPORTATION (Taxi, Train)</li> </ul>	Position:	Board	Member	Resident/CEC	Ge	n. Counse	Ι	Chief Auditor
<ul> <li>3. DESTINATIONS/PURPOSE (Provide detailed explanation as to the purpose of the trip- continue on extra sheets of paper as necessary): <ul> <li>Destination:</li> <li>Purpose: Attend U.S. Travel Assn Gateway Airports Council (GAC) CEO Roundtable &amp; GAC Directors Meeting</li> </ul> </li> <li>Explanation: <ul> <li>PROJECTED OUT-OF-TOWN TRAVEL EXPENSES</li> <li>A. TRANSPORTATION COSTS: <ul> <li>AIRFARE</li> <li>AIRFARE</li> <li>OTHER TRANSPORTATION (Taxi, Train)</li> </ul> </li> </ul></li></ul>		T All oth	ner Authority	employees (does no	require exect	utive comn	nittee admir	istrator approval)
of paper as necessary):       Destination:       Purpose: Attend U.S. Travel Assn Gateway Airports Council (GAC) CEO Roundtable & GAC Directors Meeting         Explanation:       Explanation:         4. PROJECTED OUT-OF-TOWN TRAVEL EXPENSES       A. TRANSPORTATION COSTS:         • AIRFARE       \$ 600.00         • *RENTAL CAR (Must complete page 2)       \$ 100.00         • OTHER TRANSPORTATION (Taxi, Train)       \$ 100.00	2. DATE OF R	REQUEST:	2/6/2018	_ PLANNED DATE C	F DEPARTUR	E/RETURI	N: 4/25/20	18 / 4/27/2018
Meeting         Explanation:         4. PROJECTED OUT-OF-TOWN TRAVEL EXPENSES         A. TRANSPORTATION COSTS:         • AIRFARE         \$ 600.00         • *RENTAL CAR (Must complete page 2)         • OTHER TRANSPORTATION (Taxi, Train)	of paper as	necessary	):	de detailed explanat	Purpose: At	tend U.S.	Travel Ass	n Gateway Airports
<ul> <li>4. PROJECTED OUT-OF-TOWN TRAVEL EXPENSES         <ul> <li>A. TRANSPORTATION COSTS:</li> <li>AIRFARE</li> <li>\$ 600.00</li> </ul> </li> <li>*RENTAL CAR (Must complete page 2)         <ul> <li>OTHER TRANSPORTATION (Taxi, Train)</li> <li>\$ 100.00</li> </ul> </li> </ul>								* GAC Directors
A. TRANSPORTATION COSTS: <ul> <li>AIRFARE</li> <li>S</li> <li>600.00</li> </ul> • *RENTAL CAR (Must complete page 2)         \$           • OTHER TRANSPORTATION (Taxi, Train)         \$           • 100.00	Explanatio	on:						
OTHER TRANSPORTATION (Taxi, Train)     \$     100.00		ANSPORT	ATION COST		,	\$	600.00	I
OTHER TRANSPORTATION (Taxi, Train)     \$     100.00	-			omplete page 2)		\$	· · · · · · · · · · · · · · · · · · ·	
			•	• • • •			100.00	
C. MEALS\$D. SEMINAR AND CONFERENCE FEES\$E. ENTERTAINMENT (If applicable)\$F. OTHER INCIDENTAL EXPENSES\$ <b>TOTAL PROJECTED TRAVEL EXPENSE</b> \$ <b>1750.00</b>	B. LO							
D. SEMINAR AND CONFERENCE FEES\$E. ENTERTAINMENT (If applicable)\$F. OTHER INCIDENTAL EXPENSES\$ 50.00TOTAL PROJECTED TRAVEL EXPENSE\$ 1750.00						\$		_
E. ENTERTAINMENT (If applicable)\$F. OTHER INCIDENTAL EXPENSES\$ <b>TOTAL PROJECTED TRAVEL EXPENSE</b> \$ <b>1750.00</b>			D CONFERE	NCE FEES		\$		
F. OTHER INCIDENTAL EXPENSES\$ 50.00TOTAL PROJECTED TRAVEL EXPENSE\$ 1750.00	E. EN	TERTAIN	IENT (If appli	cable)		\$		
TOTAL PROJECTED TRAVEL EXPENSE \$ 1750.00						\$	50.00	_
		TOTAL P	ROJECTED	TRAVEL EXPENSI	<u> </u>	\$	1750.00	

\*Permitted in limited circumstances; must be pre-approved. Provide a copy of Out-of-Town Travel Request form to Risk Management prior to travel in order to obtain insurance identification card covering rental period.

CERTIFICATION BY TRAVELER By my signature below, I certify that the above listed out-of-town travel and associated expenses conform to the Authority's Policies 3.30 and 3.40 and are reasonable and directly related to the Authority's business.

Travelers Signature:

\_\_\_\_\_ Date: <u>2618</u>

**CERTIFICATION BY ADMINISTRATOR** (Where Administrator is the Executive Committee, the Authority

Clerk's signature is required).

By my signature below, I certify the following:

- 1. I have conscientiously reviewed the above out-of-town travel request and the details provided on the reverse.
- 2. The concerned out-of-town travel and all identified expenses are necessary for the advancement of the Authority's business and reasonable in comparison to the anticipated benefit to the Authority.
- 3. The concerned out-of-town travel and all identified expenses conform to the requirements and intent of Authority's Policies 3.30 and 3.40.

Administrator's Signature:

Date:

### AUTHORITY CLERK CERTIFICATION ON BEHALF OF EXECUTIVE COMMITTEE

# **BUSINESS EXPENSE**

# **KIM BECKER**

## SAN DIEGO COUNTY REGIONAL AIRPORT AUTHORITY

## BUSINESS EXPENSE REIMBURSEMENT REPORT

### NOV 2017-JAN 2018

Period Covered

DATE	G/L Account	Description			À	MOUNT
11/2/2017		Dinner with Kevin Burke (President of ACI-NA)			\$	135.58
12/5/2017		Parking for SD Chamber of Commerce Event			\$	30.00
1/11/2018		Parking for State of the City Address			\$	12.00
		-				
1						
		· · · ·				
		<u>-</u>				
			·			
			-	TOTAL		\$177.58
Lacknowledge th	at I have read und	lerstand and agree to Authority *Policy 3.30 - Business				
Expense Reimbu	ursement Policy an	d that any purchases that are not allowed will be my				
responsibility. I	further certify that t	his report of business expenses were incurred in	APPROVED:			
	official Authority bu	siness and is true and correct.				
<u>* Policy 3.30</u>	1.	$\cap$				
	Sol-	1 ( See	(			
NAME	Kimberly Becke	<u>د الم</u>	NAME			
DATE	1/24/2018		DATE			

## **RECEIPTS FOR BUSINESS EXPENSE REIMBURSEMENT** NOV 2017 - JAN 2018 **KIMBERLY J. BECKER**

Kerin Burke - PRESIDENT OF ACI

Island Prime & C Level GM: Jon Boyle 880 Harbor Island Drive San Diego, CA 92101 619-298-6802

Server: Seth Table 27/1 Guests: 2

11/02/2017
7:29 PM
20008

CAESAR SALAD SCALLOPS IP PLANK SALMON	11.00 40.00 36.00
BRULEE TRIO IP	12.00 99.00 <del>202.0</del> 0
Subtotal Tax	99.00 2 <del>02.</del> 00 7.92 <sup>16.12</sup>
3% Surcharge* Total	\$ 6.06 112.98 <del>224.18</del>
Balance Due	224.18

Balance Due

\*To support increasing costs Book Your Special Event with us. Please contact Samantha Minnema at 619-398-2947 or go online to www.islandprime.com. Thanks for dining with us!

Island Prime & C Level GM: Jon Boyle 880 Harbor Island Drive San Diego, CA 92101 619-298-6802

Server: Seth	DOB: 11/02/2017
07:35 PM	11/02/2017
Table 27/1	2/20008

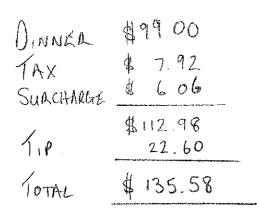
#### SALE

M/C 2097162 Card #XXXXXXXXXXXX Magnetic card present: BECKER KIMBERLY Card Entry Method: S

Approval: 05973Z

111 000 02			112.98
	Amount;		\$ <del>224.1</del> 8
	لاک :qiT +	22.60	45-
\$135.58	= Total:	26	<del>~</del> 1-8

I agree to pay the above total amount according to the card issuer agreement. Customer Copy



## RECEIPTS FOR BUSINESS EXPENSE REIMBURSEMENT NOV 2017 – JAN 2018 KIMBERLY J. BECKER

Hotel Del Coronado 1500 Orange Av. Coronado, 92118 Main Lot E 12/05/17 18:24 Receipt 096606 Short-term parking tkt MAIN - No. 092996 12/05/17 17:15 12/05/17 18:24 Period Odlh10' (Ust.) \$30.00 Total \$30.00 Payment Received MC \$30.00 Merch:008031560942 Auth:657576 Type: Swiped Sub Total \$30.00 All Amounts in USD. Deliv. Date=Receipt Date SD CHANGEL OF CONMEACE EVENT

SAN DIEGO STATE OF THE CITY ADDRESS

Pay Station Number:	6
Entered:	01/11/2018
	17:42
Exited:	01/11/2018
	19:00
Ticket Number:	7568
Transaction Number;	8696
Rate:	Α
Parking Fee:	\$12.00
Total Tax:	\$0.00
	<hr/>

( \$12.00 )/
\$12.00
626441

Thank you for your visit. Please come again!

# **APRIL BOLING**

SAN DIEGO COUNTY REGIONAL AIRPORT AUTHORITY

SDCRAA JAN 29 2018

2018

# MONTHLY MILEAGE and PARKING FEE REIMBURSEMENT REPORT

EMPLOYEE 1	NAME		PERIOD COVERED	
C. April Bo			January	
DEPARTMEN	IT/DIVISION			
Date	Miles driven	Destination and purpose of trip	Parking fees & other transportation costs paid	\$\$\$
1/4/18	29.40	Airport/ALUC/Board Mtg.		
1/11/18	25.80	US Grant Hotel/Lunch w/Gary Ke	lly (SWA) & Kim Becker	
1/11/18	26.00	Balboa Theatre/Mayor's State of I	he City Address	
1/22/18	29.40	Airport/ Exec./Finance Mtg.		
1/25/18	25.40	University Club/Lunch w/Harry Ma	athis (MTS)	
1/29/18	17.20	Lazy Dog Restaurant/Lunch w/Ma	ark Cafferty	
				·
1				
SPRIMTAL	153.20		SUBIOTAL	

### Computation of Reimbursement

		 153.20
REIMBURSEMENT RATE: (see below) *	Rate as of January 2018 X	 0.545
TOTAL MILEAGE REIMBURSEMENT		83.49
PARKING FEES/TOLL CHARGES (ATTACH RECEIPTS)		-
TOTAL REIMBURSEMENT REQUESTED		\$ 83.49
Facknowledge that I have read, understand and agree to "Authority Policy 3.30 - Business Expense Reimbursement Policy and that any purchases/claims that are not allowed will be my responsibility. I further certify that this report of business expenses were incurred in connection with official Authority business and is true and correct. Business Expense Reimbursement Policy 3.30		
SIGNATURE OF EMPLOYEE	DEPT./DIV. HEAD APPROVAL	 

# **TRAVEL EXPENSE**

# **KIM BECKER**

### SAN DIEGO COUNTY REGIONAL AIRPORT AUTHORITY TRAVEL EXPENSE REPORT

(To be completed within 30 days from travel return date)

TRAVELE	ER:	Kimberly J. Becker			DEPT. NAM	1E & NO.		Exe	cutive Of	fice/BU 6	
DEPARTI	JRE DATE:	1/22/2018	RETUR	N DATE:		1/23/2018		REPOR	RT DUE:	2	/22/18
DESTINA	TION:	San Francisco, CA - ACI-NA Aviatio	on Biometrics F	Roundtable							
and appro	vals. Please a	ority Travel and Lodging Expense Rel attach all required supporting docume explained in the space provided belov	ntation. All rec	olicy, Artic eipts must	le 3, Part 3 be detailed	.4, Section d, (credit c	n 3.40, ou ard receip	tlining appl Its do not j	ropriate re provide su	imbursable fficient det	e expenses aíl). Any
			Authority Expenses	Employee Expenses							
			(Prepaid by Authority)	SATURDAY	SUNDAY	MONDAY 1/22/18	TUESDAY 1/23/18	WEONESDAY	THURSDAY	FRIDAY	TOTALS
Air Fare, F	Railroad, Bus (	attach copy of itinerary w/charges)	\$177.96								0.00
Conferenc	e Fees (provid	e copy of flyer/registration expenses)									0.00
Rental Ca	r*										0.00
Gas and C	Dil*							ļ			0.00
Garage/Pa	arking*										0.00
Mileage - a	attach mileage	form*									0.00
Taxi and/o	or Shuttle Fare	(include tips pd.)*					-				0.00
Hotel*						240.74					240.74
Telephone	e, Internet and	Fax*									0.00
Laundry*											0.00
		naids,bellhop,other hotel srvs.)									0.00
Meals	Breakfast*	·									0.00
(include	Lunch*		<u>a kana kana</u>								0.00
tips pd.)	Dinner*					28.38					28.38
	Other Mea			THE OF IS POSSIBLE WITH	and State Constants and		1.1.1.1.1.147.1.1.100.0000	the second second second	we de las de las des	CONSTRUCTION PO	0.00
		sable expense									
Hospitality											0.00
Miscellane	eous: Baggag	e Fee									0.00
											0.00
											0.00
	letailed receipt	· · · · · · · · · · · · · · · · · · ·									0.00
2010 - 1942 - 1942 - 1943 - 1943 - 1943 - 1943 - 1943 - 1943 - 1943 - 1943 - 1943 - 1943 - 1943 - 1943 - 1943 - 1943 - 1944 - 1944 - 1944 - 1944 - 1944 - 1944 - 1944 - 1944 - 1944 - 1944 - 1944 - 1944 - 1944 - 1944 - 1944 -		Total Expenses prepaid by Authority	177.96	0.00	0.00	269.12	0.00	0.00	0.00	0.00	269.12
Explanatio	m:				Total Expe	enses Pre	paid by Au	uthority			177.96
					Total Expe (including		ances)				269.12
					Grand Tr						447.08
					Less Cas	h Advance	e (attach cop	y of Authority	ck)		
							paid by AL				177.96
					Due Trav						
	ies and busines: Check Request	s affillations of any persons whose meals v	vere paid by trave	eler.	Due Auth						269.12
		ayable to SDCRAA						to Account	ing even if	the amoun	t is \$0.

I as traveler or administrator acknowledge that I have read, understand and agree to Authority policies 3.40 - Travel and Lodging Expense Reimbursement Policy<sup>4</sup> and 3.30 - Business Expense Reimbursement Policy<sup>5</sup> and that any purchases/claims that are not allowed will be my responsibility. I further certify that this report of travel expenses were incurred in connection with official Authority business and is true and correct. <u>Travel and Lodging Expense Reimbursement Policy 3.40</u> <u>Business Expense Reimbursement Policy 3.30</u>

Prepared By:	Kim Ayers	Ext.:	2447
Traveler Signature: Approved By:	K-J-J Gerland	Date:	1)2~10

AUTHORITY CLERK CERTIFICATION ON BEHALF OF EXECUTIVE COMMITTEE (To be certified if used by President/CEO, Gen. Counsel, or Chief Auditor)
I. hereby certify that this document was approved by the Executive Committee at its

(Please leave blank. Whoever clerk's the meeting will insert their name and title.)

(Leave blank and we will insert the meeting date.)

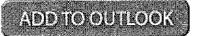
Failure to attach required documentation will result in the delay of processing reimbursement. If you have any questions, please see your department Administrative Assistant or call Accounting at ext. 2806.

### SAN DIEGO COUNTY REGIONAL AIRPORT AUTHORITY OUT-OF-TOWN TRAVEL REQUEST

GENERAL INSTRUCTIONS: A. All travel requests must conform to a B. Personnel traveling at Authority exp the most economical means availab	ense shall, consist	ent with the provision		and <u>3.40</u> , use
1. TRAVELER: Travelers Name: Kimberly J <u>Becker</u>			_ Dept: _6	
Position:	President/CEO	Gen. Counsel		Chief Auditor
T All other Authority employ	yees (does not req	uire executive commit	tee administrator	approval)
2. DATE OF REQUEST: PL	ANNED DATE OF D	EPARTURE/RETURN:	1/22/18 I	1/23/18
<ol> <li>DESTINATIONS/PURPOSE (Provide de of paper as necessary): Destination: San Francisco, CA</li> </ol>	Pul	pose: Attend ACI-NA		
Explanation:	<u>Ro</u>	undtable		
<ul> <li>4. PROJECTED OUT-OF-TOWN TRAVEL <ul> <li>A. TRANSPORTATION COSTS:</li> <li>AIRFARE</li> <li>OTHER TRANSPORTATION</li> </ul> </li> <li>B. LODGING <ul> <li>C. MEALS</li> <li>D. SEMINAR AND CONFERENCE</li> <li>E. ENTERTAINMENT (If applicable</li> <li>F. OTHER INCIDENTAL EXPENSE TOTAL PROJECTED TRAV</li> </ul> </li> </ul>	N (Taxi, Train, Car FEES 9) ES	Rental)	150.00 50.00 300.00 100.00 600.00	
CERTIFICATION BY TRAVELER By associated expenses conform to the Authori Authority's business. Travelers Signature:	• =	and <u>3.40</u> and are reas		
CERTIFICATION BY ADMINISTRATION BY ADMINISTRATION BY MUSIC Clerk's signature is required). By my signature below, I certify the followin 1. I have conscientiously reviewed the 2. The concerned out-of-town travel ar Authority's business and reasonable 3. The concerned out-of-town travel ar Authority's Policies 3.30 and 3.40.	g: above out-of-town nd all identified exp e in comparison to	travel request and th enses are necessary the anticipated benefi	e details provide for the advancer it to the Authority	d on the reverse. nent of the
Administrator's Signature:			Date:	
AUTHORITY CLERK CERTIFICATI				F .
I. Studie Whoever clerk's the meeting will (Please leave blank Whoever clerk's the meeting will by the Executive Committee at its	t Authorite	tite.)		► ent was approved

# **NTRAVEL**TRUST

Traveltrust Corporation 374 North Coast Hwy 101, Suite F Encinitas, CA 92024 Phone: (760) 635-1700



Friday, 10NOV 2017 12:50 PM EST

#### Passengers: KIMBERLY JANE BECKER (06)

Agency Reference Number: AJCXUU

Click here to view your current itinerary or ETicket receipt on-line: tripcase.com

Southwest Airlines Confirmation UWLRE7

Please review your itinerary and report any discrepancies to Traveltrust within 24hrs of receipt Be sure to visit <u>www.traveltrust.com</u> for additional travel information

TRAVELTRUST STRONGLY RECOMMENDS CHECKING IN ONLINE WITH YOUR AIRLINE AT LEAST 24 HOURS PRIOR TO EACH FLIGHT FOR THE MOST CURRENT TIMES AND ALERTS

R	Monday, 22JAN 2018		XÔ
19.00002.107	Southwest Airlines	Flight Number: 1614	Class: L-Coach/Economy
	From: San Diego CA, USA	Depart: 04:00 PM	
	To: San Francisco CA, USA	Arrive: 05:35 PM	
	Stops: Nonstop	Duration: 1 hour(s) 35 minute(s)	
		Status: CONFIRMED	Miles: 436 / 698 KM
	Equipment: Boeing 737-700 Jet		
	DEPARTS SAN TERMINAL 1 - ARRIVES SFO	O TERMINAL 1	
	FREQUENT FLYER NUMBER		
	Southwest Airlines Confirmation number is		
R	Tuesday, 23JAN 2018		
19302000 NO:	Southwest Airlines	Flight Number: 1131	Class: L-Coach/Economy
	From: San Francisco CA, USA	Depart: 06:20 PM	
	To: San Diego CA, USA	Arrive: 07:50 PM	
	Stops: Nonstop	Duration: 1 hour(s) 30 minute(s)	
		Status: CONFIRMED	Miles: 436 / 698 KM
	Equipment: Boeing 737-700 Jet		
	DEPARTS SFO TERMINAL 1 - ARRIVES SA	N TERMINAL 1	
	FREQUENT FLYER NUMBER		
	Southwest Airlines Confirmation number is	s UWLRE7	
	TION OF THIS TRIP MAY BE REFUNDABLE. PL ED PORTIONS TO TRAVELTRUST FOR POSS		
	HWEST AIRLINES CONFIRMATION NUMBER -		
	MERGENCY SERVICE FROM UNITED STATES		
cket	Invoice Information		

Ticket for: KIMBERLY JANE BECKER Ticket Nbr: WN8783422870 Electronic Tkt: No Amount: 117.96

Base: 83.32 Tax: 34.64 z KIMBERLY JANE BECKER Ticket for: Ticket Nbr: WN5566005641 Electronic Tkt: No Amount: 15.00 Base: 15.00 Tax: 0.00 Charged to: AX\*\*\*\*\*\*\*\*\*\*\*\*\*\* Ticket for: KIMBERLY JANE BECKER Ticket Nbr: WN5566005642 Electronic Tkt: No Amount: 15.00 Base: 15.00 Tax: 0.00 Service fee: KIMBERLY JANE BECKER Date issued: 11/10/2017 Document Nbr: XD0726743483 Amount: 30.00 Total Tickets: 147.96 30.00 Total Fees:

# Click here 24 hours in advance to obtain boarding passes: SOUTHWEST

Total Amount: 177.96

# Click here to review Baggage policies and guidelines: <u>SOUTHWEST</u>

TSA Guidance- a government issued photo id is needed for checkin. Please allow minimum 3 hour check-in for International flights and 2 hours for Domestic. For Additional security information visit www.tsa.gov.

Thank you for choosing Traveltrusti

Our Business Hours are Sunday - Friday 10pm - 5:30pm Pacific Saturday from 9am-1pm Pacific. For EMERGENCY AFTERHOURS assistance in the US, please call 888-221-6043 and use VIP Code SJE72. You can also use the Direct Dial Number 682-233-1914 or the collect number 682-647-0061. Each call is billable at a minimum \$25.00 per call/reservation

**#** 1975\_



## Airport Biometrics Roundtable

Biometrics: A New Vision for the International Airport Process "Building the Foundation for Success"

Date:Tuesday, January 23, 2018Time:8:00am - 4:30pmLocation:San Francisco International Airport (SFO)

#### Background

The direction of U.S. border security policy is clearly moving toward establishing a process based on biometric technology. Abroad, the use of biometric technology in airport security is catalyzing its wider use in ticketing, screening and even retail. In the U.S., airport directors want to develop a clear strategy on how biometrics may be applied in their airport and across the aviation industry. In order to ensure any biometric strategy can be executed in an orderly, effective and efficient manner for airport operations and the traveling public, airport leaders will want to consider the following:

- Precedents for the use of biometrics.
- Strategic implications of becoming a 'biometric airport'.
- Ethical, regulatory and legal challenges.
- Practical implementation approaches.
- Industry-wide biometrics policy needs.

#### Forum's Purpose

Convene airport directors, appropriate senior airport staff, aviation regulatory agencies and representatives of aviation trade organizations to learn about and develop alignment around approaches to using biometric technology in U.S. airports. Topics may include the following:

- 1. Establishment of guiding concepts and parameters
- 2. Review of aviation industry biometrics initiatives
- 3. Development of a process for standards creation
- 4. Formation of procedures to ensure implementation alignment
- 5. Understanding of role of airports
- 6. Creation of a stakeholder outreach/education program

#### Invited Participants:

- Airport directors of U.S. Airports receiving international flights
- One staff member designated by each airport director
- Appropriate representatives of ACI-NA and AAAE

#### AGENDA

#### Morning Session: Setting a Knowledge Baseline

- 8:00am Networking Breakfast
- 8:30am Welcome and Introduction
  - Speakers: Ivar Satero, Airport Director, San Francisco International Airport Kevin Burke, President and CEO, Airports Council International - North America Todd Hauptli, President and CEO, American Association of Airport Executives

#### 8:40am Setting the Stage

- Speaker: Matt Cornelius, Vice President, Air Policy, ACI-NA
  - Review of background material
    - o Latest research
    - o Recent advancements
    - o Application of technology
  - Outline anticipated goals of meeting

#### 9:00am Examples of Existing Implementation Strategies

Introduction: Ivar Satero, Airport Director, San Francisco International Airport

- Speakers: John Wagner, Acting Assistant Commissioner, U.S Customs and Border Protection Steve Karoly, Acting Assistant Administrator, Transportation Security Administration Simon Wilcox, Programme Manager - Automation of the Passenger Journey, Heathrow Airport
- 10:30am Break
- 11:00am CBP's Direction of Travel
- Introduction: Todd Hauptli, President and CEO, American Association of Airport Executives
  - Speaker: Ari Schuler, Advisor, Office of the Commissioner, U.S. Customs and Border Protection
- 11:30am Biometrics Legal Framework
- Introduction: Kevin Burke, President and CEO, Airports Council International North America
  - Speaker: Michael Stephens, Executive Vice President of IT and General Counsel, Tampa International Airport
- 12:00pm Networking Lunch

Welcome by Ivar Satero

#### **Afternoon Session - Policy Development**

#### 1:00pm Development of Guiding Concepts and Parameters

U.S. airports will benefit from speaking with one, united voice in the development of policies, parameters and standards related to the execution of biometrics within the airport environment.

Facilitator: Peter Gaarn, Senior Consultant, The Piras Group, LLC

#### 3:00pm Break

- 3:15pm A Vision for Airport Biometrics What leadership role should airports play?
- Facilitator: Peter Gaarn, Senior Consultant, The Piras Group, LLC

#### 4:15pm Conclusion

ACI-NA/AAAE engagement Wrap-up Next Steps

Facilitator: Peter Gaarn, Senior Consultant, The Piras Group, LLC

4:30pm Adjourn

#### **Hotel Information**

Attendees can select from a wide range of hotels that are located close to San Francisco International Airport. There is no designated hotel or special room rate available for this meeting.

For convenience, please ensure that the hotel offers a complimentary airport shuttle service.

#### Meeting Location

The meeting will take place at San Francisco International Airport in Terminal 2, Partnering Room Departure Level, Pre-Security.

Westin San Francisco Airport One Old Bayshore Highway Millbrae, CA 94030 United States Tel: 6506923500 Fax: 6508728111

Mrs. Kimberly Becker

WESTIN® HOTELS & RESORTS

Page Number 1 : 1865790 Guest Number ; Folio ID ; А 22-JAN-18 18:09 23-JAN-18 07:24 1 305 SPG -

Tax Invoice

#### Westin SFO JAN-23-2018 07:30 MARICHI

Date Refere	nce Descrip	tion Charges	/Credits (USD)
 22-JAN-18	921	Grill & Vine	28.38 - RECEIPT ATT.
22-JAN-18	RT305	Room Charge	213.00 7
22-JAN-18	RT305	CA Tourism Fee	0.43 ( \$21071
22-JAN-18	RT305	San Mateo Tour Fee	$1.75 \left( \frac{\Psi 2 \omega 0.14}{1.14} \right)$
22-JAN-18	RT305	City Occupancy Tax	25.56_)
 23-JAN-18	VI	Visa-	-269.12

Approve EMV Receipt for VI - Signature Captured TC:90811F13790E263B TVR:8080008000 AID:A000000031010 Application Label:Visa Credit

** Total	Charges	269.12
** Total	Credits	-269.12
*** Bala	nce	0.00

I agreed to pay all room & incidental charges.

Kong o-Bl

PACK LIGHT, STAY FIT - With the Westin Gear Lending program, New Balance(TM) workout gear is conveniently delivered to your room so you can keep moving. Experience it during your next stay. Learn more at westin.com/newbalance

Continued on the next page

Westin San Francisco Airport One Old Bayshore Highway Millbrae, CA 94030 United States Tel: 6506923500 Fax: 6508728111

Mrs. Kimberly Becker

Page Number Guest Number Folio ID

WE	<b>STIN</b> <sup>®</sup>
HOTELS	& RESORTS
2	

1865790 А 22-JAN-18 18:09 23-JAN-18 07:24 1 305 SPG -

As a Starwood Preferred Guest you have earned at least 483 Starpoints for this visit.

Tell us about your stay. www.westin.com/reviews. For billing questions or requests, please visit us at www.westinsfobilling.com

;

;

:

EXPENSE SUMMARY REPORT

Currency: USD

Date	ROOM/TAX	TELECOM	FOOD/BEV	Other	Total	Payment	
01-22-2018	240.74	0.00	28.38	0.00	269.12	0.00	
01-23-2018	0.00	0.00	0.00	0.00	0.00	-269.12	
			<b></b>		******		
Total	240.74	0.00	28,38	0,00	269.12	-269.12	

# TRAVEL EXPENSE RECEIPTS FOR KIMBERLY J. BECKER ACI-NA AVIATION BIOMETRICS ROUNDTABLE San Francisco, CA January 23, 2018

DINNER 1/22/18

The Westin San Francisco Airport Grill & Vine 65 Francis 1							
<b>31</b> /1 <b>921</b> GST 2 JAN22'18 6:26PM							
1 Diet Coke 3.50 1 CHICKEN PESTO 18.00 SUBTOTAL 21.50 TAX 1.88 PAYMENT DUE <b>23.38</b>							
GRATUITY: <u>5</u>							
TOTAL: 28.38							
ROOM NUMBER:							
PRINT NAME:							
Thank You							

# SAN DIEGO COUNTY REGIONAL AIRPORT AUTHORITY



Thursday, March 1, 2018 9:00 A.M.

San Diego International Airport SDCRAA Administration Building – Third Floor Board Room 3225 N. Harbor Drive San Diego, California 92101

#### Live webcasts of Authority Board meetings can be accessed at <u>http://www.san.org/Airport-Authority/Meetings-Agendas/Authority-Board</u>

This Agenda contains a brief general description of each item to be considered. The indication of a recommended action does not indicate what action (if any) may be taken. *Please note that agenda items may be taken out of order.* If comments are made to the Board without prior notice or are not listed on the Agenda, no specific answers or responses should be expected at this meeting pursuant to State law.

Staff Reports and documentation relating to each item of business on the Agenda are on file in Corporate & Information Governance and are available for public inspection.

**NOTE:** Pursuant to Authority Code Section 2.15, all Lobbyists shall register as an Authority Lobbyist with the Authority Clerk within ten (10) days of qualifying as a lobbyist. A qualifying lobbyist is any individual who receives \$100 or more in any calendar month to lobby any Board Member or employee of the Authority for the purpose of influencing any action of the Authority. To obtain Lobbyist Registration Statement Forms, contact the Corporate & Information Governance/Authority Clerk Department.

PLEASE COMPLETE A "REQUEST TO SPEAK" FORM PRIOR TO THE COMMENCEMENT OF THE MEETING AND SUBMIT IT TO THE AUTHORITY CLERK. PLEASE REVIEW THE POLICY FOR PUBLIC PARTICIPATION IN BOARD AND BOARD COMMITTEE MEETINGS (PUBLIC COMMENT) LOCATED AT THE END OF THE AGENDA.

The Authority has identified a local company to provide oral interpreter and translation services for public meetings. If you require oral interpreter or translation services, please telephone the Corporate & Information Governance /Authority Clerk Department with your request at (619) 400-2400 at least three (3) working days prior to the meeting.



# Item 5

**Board Members** 

C. April Boling Chairman

Greg Cox Jim Desmond Mark Kersey Paul Robinson Michael Schumacher Mary Sessom Mark B. West

Ex-Officio Board Members Cory Binns Col. Jason Woodworth

> President / CEO Kimberly J. Becker

DRAFT - Board Agenda Thursday, March 1, 2018 Page 2 of 9

### CALL TO ORDER:

#### PLEDGE OF ALLEGIANCE:

#### ROLL CALL:

#### **PRESENTATIONS:**

A. FISCAL YEAR 2019 AND FISCAL YEAR 2020 OPERATING BUDGET PARAMETERS:

Presented by John Dillon, Director, Business and Financial Management

#### <u>REPORTS FROM BOARD COMMITTEES, AD HOC COMMITTEES, AND CITIZEN</u> <u>COMMITTEES AND LIAISONS:</u>

#### STANDING BOARD COMMITTEES

- AUDIT COMMITTEE: Committee Members: Hollingworth, Robinson (Chair), Sessom, Tartre, Van Sambeek, West
- CAPITAL IMPROVEMENT PROGRAM OVERSIGHT COMMITTEE: Committee Members: Boling, Kersey (Chair), Schumacher, Robinson
- **EXECUTIVE PERSONNEL AND COMPENSATION COMMITTEE:** Committee Members: Boling, Cox, Desmond (Chair), Kersey
- FINANCE COMMITTEE: Committee Members: Boling (Chair), Cox, Sessom, West

#### ADVISORY COMMITTEES

- AUTHORITY ADVISORY COMMITTEE: Liaison: Robinson (Primary), Boling
- ART ADVISORY COMMITTEE: Committee Member: Gleason

## LIAISONS

- CALTRANS: Liaison: Binns
- INTER-GOVERNMENTAL AFFAIRS: Liaison: Cox
- MILITARY AFFAIRS: Liaison: Woodworth

DRAFT - Board Agenda Thursday, March 1, 2018 Page 3 of 9

- **PORT:** Liaisons: Boling, Cox, Robinson
- WORLD TRADE CENTER: Representatives: Gleason

# BOARD REPRESENTATIVES (EXTERNAL)

• **SANDAG TRANSPORTATION COMMITTEE:** Representatives: Boling (Primary)

## CHAIR'S REPORT:

## PRESIDENT/CEO'S REPORT:

#### NON-AGENDA PUBLIC COMMENT:

Non-Agenda Public Comment is reserved for members of the public wishing to address the Board on matters for which another opportunity to speak **is not provided on the Agenda**, and which is within the jurisdiction of the Board. Please submit a completed speaker slip to the Authority Clerk. *Each individual speaker is limited to three (3) minutes. Applicants, groups and jurisdictions referring items to the Board for action are limited to five (5) minutes.* 

**Note:** Persons wishing to speak on specific items should reserve their comments until the specific item is taken up by the Board.

## CONSENT AGENDA (Items 1-14):

The consent agenda contains items that are routine in nature and non-controversial. Some items may be referred by a standing Board Committee or approved as part of the budget process. The matters listed under 'Consent Agenda' may be approved by one motion. Any Board Member may remove an item for separate consideration. Items so removed will be heard before the scheduled New Business Items, unless otherwise directed by the Chair.

## 1. APPROVAL OF MINUTES:

The Board is requested to approve minutes of prior meetings. RECOMMENDATION: Approve the minutes of the February 1, 2018, regular meeting.

### 2. ACCEPTANCE OF BOARD AND COMMITTEE MEMBERS WRITTEN REPORTS ON THEIR ATTENDANCE AT APPROVED MEETINGS AND PRE-APPROVAL OF ATTENDANCE AT OTHER MEETINGS NOT COVERED BY THE CURRENT RESOLUTION:

The Board is requested to accept the reports.

RECOMMENDATION: Accept the reports and pre-approve Board member attendance at other meetings, trainings and events not covered by the current resolution.

(Corporate & Information Governance: Tony R. Russell, Director/Authority Clerk)

#### 3. AWARDED CONTRACTS, APPROVED CHANGE ORDERS FROM \_\_\_\_\_ THROUGH \_\_\_\_\_ AND REAL PROPERTY AGREEMENTS GRANTED AND ACCEPTED FROM \_\_\_\_\_ THROUGH \_\_\_\_: The Board is requested to receive the report. RECOMMENDATION: Receive the report. (Procurement: Jana Vargas, Director)

#### MARCH 2018 LEGISLATIVE REPORT: The Board is requested to approve the report. RECOMMENDATION: Adopt Resolution No. 2018-\_\_\_\_, approving the March 2018 Legislative Report. (Inter-Governmental Relations: Michael Kulis, Director)

## CLAIMS

## 5. REJECT THE CLAIM OF SENAIT DESTA: The Board is requested to reject the claim. RECOMMENDATION: Adopt Resolution No. 2018-\_\_\_\_, rejecting the claim of Senait Desta. (Legal: Amy Gonzalez, General Counsel)

# 6. REJECT THE CLAIM OF ROBERT BOBBETT:

The Board is requested to reject the claim. RECOMMENDATION: Adopt Resolution No. 2018-\_\_\_\_, rejecting the claim of Robert Bobbett.

(Legal: Amy Gonzalez, General Counsel)

#### 7. REJECT THE CLAIM OF DONNA KASHANI: The Board is requested to reject the claim. RECOMMENDATION: Adopt Resolution No. 2018-\_\_\_\_, rejecting the claim of Donna Kashani. (Legal: Amy Gonzalez, General Counsel)

# **COMMITTEE RECOMMENDATIONS**

 FISCAL YEAR 2018 SECOND QUARTER ACTIVITIES REPORT AND AUDIT RECOMMENDATIONS ISSUED BY THE OFFICE OF THE CHIEF AUDITOR: The Board is requested to accept the report. RECOMMENDATION: The Audit Committee recommends that the Board accept the report. (Chief Auditor: Mark A. Burchyett, Chief Auditor)

## CONTRACTS AND AGREEMENTS

9. APPROVE AND AUTHORIZE THE PRESIDENT/CEO TO EXECUTE A SECOND AMENDMENT TO THE AGREEMENT WITH MEYERS NAVE: The Board is requested to approve the amendment. RECOMMENDATION: Adopt Resolution No. 2018-\_\_\_\_, authorizing the President/CEO to execute a second amendment to the agreement for professional legal services with Meyers Nave extending the term for one year. (Legal: Amy Gonzalez, General Counsel)

# CONTRACTS AND AGREEMENTS AND/OR AMENDMENTS TO CONTRACTS AND AGREEMENTS EXCEEDING \$1 MILLION

# 10. APPROVE THE FIRST AMENDMENT TO THE AGREEMENT WITH AECOM TECHNICAL SERVICES, INC., AND AUTHORIZE THE PRESIDENT/CEO TO EXECUTE THE AMENDMENT:

The Board is requested to approve an amendment. RECOMMENDATION: Adopt Resolution No. 2018-\_\_\_\_, approving the first amendment to the agreement with AECOM Technical Services, Inc., and authorizing the President/CEO to execute the amendment to provide Program Management/Construction Management services in support of the San Diego County Regional Airport Authority's Capital Improvement and Major Maintenance Programs, exercising the first option to extend the term of the agreement from April 23, 2018 to April 22, 2019, and increasing the current agreement amount of \$60,000,000 by \$8,000,000 for a new total agreement amount not-to-exceed \$68,000,000.

(Facilities Development: Iraj Ghaemi, Director)

11. AWARD A CONTRACT TO \_\_\_\_\_ FOR QUIETER HOME PROGRAM PHASE 9, GROUP 4, PROJECT NO. 380904 THIRTY-FOUR (34) NON-HISTORIC MULTI-FAMILY AND SINGLE UNITS ON NINETEEN (19) RESIDENTIAL PROPERTIES LOCATED EAST AND WEST OF THE AIRPORT:

The Board is requested to award a contract.

RECOMMENDATION: Adopt Resolution No. 2018-\_\_\_\_, awarding a contract to\_\_\_\_\_\_. in the amount of \$\_\_\_\_\_\_ for Phase 9, Group 4, Project No. 380904, of the San Diego County Regional Airport Authority's ("Authority's") Quieter Home Program.

(Planning & Environmental Affairs: Brendan Reed, Director)

12. APPROVE AND AUTHORIZE THE PRESIDENT/CEO TO EXECUTE AN AGREEMENT WITH SERCO INC. TO PROVIDE RAMP CONTROL FACILITY SERVICES AT SAN DIEGO INTERNATIONAL AIRPORT:

The Board is requested to approve an agreement.

RECOMMENDATION: Adopt Resolution No. 2018-\_\_\_\_, approving and authorizing the President/CEO to execute an agreement with Serco, Inc. to provide Ramp Control Facility Services for three (3) years with two (2) one-year options exercisable at the sole discretion of the President/CEO, in an amount not to exceed \$3,845,000.00.

(Airside Operations: Dean Robbins, Manager)

#### 13. APPROVE AND AUTHORIZE THE PRESIDENT/CEO TO EXECUTE TWO ON-CALL AIRSIDE/LANDSIDE ENGINEERING CONSULTANT SERVICES AGREEMENTS AT SAN DIEGO INTERNATIONAL AIRPORT:

The Board is requested to approve agreements.

RECOMMENDATION: Adopt Resolution No. 2018-\_\_\_\_, approving and authorizing the President/CEO to execute an On-Call Airside/Landside Engineering Consultant Services Agreement with \_\_\_\_\_, and \_\_\_\_\_ for a term of three years, with the option for two one-year extensions, in an amount not-to-exceed \$10,000,000 each, and a maximum total aggregate amount not-to-exceed \$10,000,000, in support of the Capital Improvement and Major Maintenance Programs at San Diego International Airport.

(Facilities Development: Iraj Ghaemi, Director)

#### 14. APPROVE AND AUTHORIZE THE PRESIDENT/CEO TO EXECUTE A 12KV DISTRIBUTION SYSTEM OPERATIONS, MAINTENANCE AND REPAIRS SERVICES AGREEMENT:

The Board is requested to approve an agreement.

RECOMMENDATION: Adopt Resolution No. 2018-\_\_\_\_, approving and authorizing the President/CEO to execute a 12kV Distribution System Operations, Maintenance and Repairs Services Agreement with Chula Vista Electric Company, for a term of three years, with the option for two one-year extensions exercisable at the discretion of the President/CEO, for a total not-to-exceed amount of \$4,060,000, to provide 12kV distribution system operations, maintenance, and repair services at San Diego International Airport ("SDIA").

(Facilities Management: David LaGuardia, Director)

#### **PUBLIC HEARINGS:**

#### OLD BUSINESS:

#### **NEW BUSINESS:**

# 15. ADOPTION OF REVISED BOARD POLICY 9.20 – AIRPORT NOISE ADVISORY COMMITTEE:

The Board is requested to amend Board Policy 9.20.

RECOMMENDATION: Adopt Resolution No. 2018-\_\_\_\_, adopting the amendments of Authority Policy 9.20 – San Diego International Airport Noise Advisory Committee. (Planning & Environmental Affairs: Brendan Reed, Director)

## CLOSED SESSION:

## 16. CONFERENCE WITH LEGAL COUNSEL – EXISTING LITIGATION:

(Paragraph (1) of subdivision (d) of Cal. Gov. Code §54956.9) Name of Case: <u>GGTW LLC v San Diego County Regional Airport Authority, et al.</u>, San Diego Superior Court Case No. 37-2016-00032646-CU-BC-CTL

#### 17. **CONFERENCE WITH LEGAL COUNSEL – EXISTING LITIGATION:**

(Paragraph (1) of subdivision (d) of Cal. Gov. Code §54956.9) Name of Case: San Diego County Regional Airport Authority v. American Car Rental, Inc., San Diego Superior Court Case No. 37-2016-00024056-CL-BC-CTL

#### 18. **CONFERENCE WITH LEGAL COUNSEL – EXISTING LITIGATION:**

(Paragraph (1) of subdivision (d) of Cal. Gov. Code §54956.9) Dryden Oaks, LLC v. San Diego County Regional Airport Authority, et al., San Diego Superior Court, North County, Case No. 37-2014-00004077-CU-EI-NC

#### CONFERENCE WITH LEGAL COUNSEL-EXISTING LITIGATION: 19.

(Paragraph (1) of subdivision (d) of Cal. Gov. Code §54956.9) Name of Case: K.S.A.N. L.L.C v. San Diego County Regional Airport Authority, et al. San Diego Superior Court Case No. 37-2017-00024982-CU-NP-CTL

#### 20. **CONFERENCE WITH LEGAL COUNSEL – ANTICIPATED LITIGATION:**

(Significant exposure to litigation pursuant to paragraph (2) of subdivision (d) of Cal. Gov. Code §54956.9) Investigative Order No. R9-2012-0009 by the California Regional Water Quality

Control Board pertaining to an investigation of bay sediments at the Downtown Anchorage Area in San Diego.

Number of potential cases: 1

#### **CONFERENCE WITH LEGAL COUNSEL – ANTICIPATED LITIGATION:** 21. (Significant exposure to litigation pursuant to paragraph (2) of subdivision (d) of Cal. Gov. Code §54956.9) Navy Boat Channel Environmental Remediation Number of potential cases: 1

#### 22. CONFERENCE WITH LEGAL COUNSEL – ANTICIPATED LITIGATION: (Significant exposure to litigation pursuant to paragraph (2) of subdivision (d) of Cal. Gov. Code §54956.9)

Number of potential cases: 2

#### 23. **CONFERENCE WITH LEGAL COUNSEL – ANTICIPATED LITIGATION:**

(Initiation of litigation pursuant to paragraph (4) of subdivision (d) of Cal. Gov. Code §54956.9)

Number of cases: 1

#### CONFERENCE WITH LEGAL COUNSEL-EXISTING LITIGATION: 24.

(Paragraph (1) of subdivision (d) of Cal. Gov. Code §54956.9) Name of Case: Future DB International, Inc. v. San Diego County Regional Airport Authority, et al.

San Diego Superior Court Case No. 37-2018-00001531-CU-CR-CTL

#### 25. PUBLIC EMPLOYEE APPOINTMENT:

Cal. Gov. Code §54957 Title: Chief Auditor

DRAFT - Board Agenda Thursday, March 1, 2018 Page 8 of 9

#### **REPORT ON CLOSED SESSION:**

#### **GENERAL COUNSEL REPORT:**

BUSINESS AND TRAVEL EXPENSE REIMBURSEMENT REPORTS FOR BOARD MEMBERS, PRESIDENT/CEO, CHIEF AUDITOR AND GENERAL COUNSEL WHEN ATTENDING CONFERENCES, MEETINGS, AND TRAINING AT THE EXPENSE OF THE AUTHORITY:

**BOARD COMMENT:** 

**ADJOURNMENT:** 

#### Policy for Public Participation in Board, Airport Land Use Commission (ALUC), and Committee Meetings (Public Comment)

- Persons wishing to address the Board, ALUC, and Committees shall complete a "Request to Speak" form prior to the initiation of the portion of the agenda containing the item to be addressed (e.g., Public Comment and General Items). Failure to complete a form shall not preclude testimony, if permission to address the Board is granted by the Chair.
- 2) The Public Comment Section at the beginning of the agenda is limited to eighteen (18) minutes and is reserved for persons wishing to address the Board, ALUC, and Committees on any matter for which another opportunity to speak is not provided on the Agenda, and on matters that are within the jurisdiction of the Board. A second Public Comment period is reserved for general public comment later in the meeting for those who could not be heard during the first Public Comment period.
- 3) Persons wishing to speak on specific items listed on the agenda will be afforded an opportunity to speak during the presentation of individual items. Persons wishing to speak on specific items should reserve their comments until the specific item is taken up by the Board, ALUC and Committees. Public comment on specific items is limited to twenty (20) minutes ten (10) minutes for those in favor and ten (10) minutes for those in opposition of an item. Each individual speaker will be allowed three (3) minutes, and applicants and groups will be allowed five (5) minutes.
- 4) If many persons have indicated a desire to address the Board, ALUC and Committees on the same issue, then the Chair may suggest that these persons consolidate their respective testimonies. Testimony by members of the public on any item shall be limited to three (3) minutes per individual speaker and five (5) minutes for applicants, groups and referring jurisdictions.
- 5) Pursuant to Authority Policy 1.33 (8), recognized groups must register with the Authority Clerk prior to the meeting.
- 6) After a public hearing or the public comment portion of the meeting has been closed, no person shall address the Board, ALUC, and Committees without first obtaining permission to do so.

## Additional Meeting Information

**NOTE:** This information is available in alternative formats upon request. To request an Agenda in an alternative format, or to request a sign language or oral interpreter, or an Assistive Listening Device (ALD) for the meeting, please telephone the Authority Clerk's Office at (619) 400-2400 at least three (3) working days prior to the meeting to ensure availability.

For your convenience, the agenda is also available to you on our website at <u>www.san.org</u>.

For those planning to attend the Board meeting, parking is available in the public parking lot located directly in front of the Administration Building. Bring your ticket to the third floor receptionist for validation.

You may also reach the Administration Building by using public transit via the San Diego Metropolitan Transit System, Route 992. The MTS bus stop at Terminal 1 is a very short walking distance from the Administration Building. ADA paratransit operations will continue to serve the Administration Building as required by Federal regulation. For MTS route, fare and paratransit information, please call the San Diego MTS at (619) 233-3004 or 511. For other Airport related ground transportation questions, please call (619) 400- 2685.

UPCOMING MEETING SCHEDULE						
Date	Day	Time	Meeting Type	Location		
April	5	9:00 AM	Regular	Board Room		

# Item 6

#### **Board Members**

C. April Boling Chairman

# REGIONAL AIRPORT AUTHORITY DRAFT AIRPORT LAND USE COMMISSION AGENDA

SAN DIEGO COUNTY

Thursday, March 1, 2018 9:00 A.M. or immediately following the Board Meeting

San Diego International Airport SDCRAA Administration Building – Third Floor Board Room 3225 N. Harbor Drive San Diego, California 92101

# Live webcasts of Authority Board meetings can be accessed at <a href="http://www.san.org/Airport-Authority/Meetings-Agendas/ALUC">http://www.san.org/Airport-Authority/Meetings-Agendas/ALUC</a>

Pursuant to California Public Utilities Code §§ 21670-21679.5, the Airport Land Use Commission ("Commission") is responsible for coordinating the airport planning of public agencies within San Diego County. The Commission has the legal responsibility to formulate airport land use compatibility plans ("ALUCPs") that will (a) provide for the orderly growth of each public airport and the areas surrounding the airport within the County and (b) safeguard the general welfare of the inhabitants within the vicinity of each airport and the public in general. Pursuant to §21670.3, the San Diego County Regional Airport Authority serves as the Commission.

This Agenda contains a brief general description of each item to be considered. The indication of a recommended action does not indicate what action (if any) may be taken. *Please note that agenda items may be taken out of order.* If comments are made to the Commission without prior notice or are not listed on the Agenda, no specific answers or responses should be expected at this meeting pursuant to State law.

Staff Reports and documentation relating to each item of business on the Agenda are on file in the Corporate & Information Governance/Authority Clerk Department and are available for public inspection.

**NOTE:** Pursuant to Authority Code Section 2.15, all Lobbyists shall register as an Authority Lobbyist with the Authority Clerk within ten (10) days of qualifying as a lobbyist. A qualifying lobbyist is any individual who receives \$100 or more in any calendar month to lobby any Commission Member or employee of the Authority for the purpose of influencing any action of the Authority. To obtain Lobbyist Registration Statement Forms, contact the Corporate & Information Governance/Authority Clerk Department.

PLEASE COMPLETE A "REQUEST TO SPEAK" FORM PRIOR TO THE COMMENCEMENT OF THE MEETING AND SUBMIT IT TO THE AUTHORITY CLERK. PLEASE REVIEW THE POLICY FOR PUBLIC PARTICIPATION IN BOARD AND BOARD COMMISSION MEETINGS (PUBLIC COMMENT) LOCATED AT THE END OF THE AGENDA.



Greg Cox Jim Desmond Mark Kersey Paul Robinson Michael Schumacher Mary Sessom

Mark B. West

**Ex-Officio Board Members** 

Cory Binns Col. Jason Woodworth

> President / CEO Kimberly J. Becker

DRAFT - Airport Land Use Commission Agenda Thursday, March 1, 2018 Page 2 of 4

## CALL TO ORDER:

## PLEDGE OF ALLEGIANCE:

#### ROLL CALL:

#### **NON-AGENDA PUBLIC COMMENT:**

Non-Agenda Public Comment is reserved for members of the public wishing to address the Commission on matters for which another opportunity to speak **is not provided on the Agenda**, and which is within the jurisdiction of the Commission. Please submit a completed speaker slip to the Authority Clerk. *Each individual speaker is limited to three (3) minutes. Applicants, groups and jurisdictions referring items to the Board for action are limited to five (5) minutes.* 

**Note:** Persons wishing to speak on specific items should reserve their comments until the specific item is taken up by the Commission.

#### **CONSENT AGENDA (Items 1-2):**

The Consent Agenda contains items that are routine in nature and non-controversial. It also contains consistency determinations that have been deemed consistent or conditionally consistent. The matters listed under 'Consent Agenda' may be approved by one motion. Any Commission Member may remove an item for separate consideration. Items so removed will be heard before the scheduled New Business items, unless otherwise directed by the Chair.

#### 1. APPROVAL OF MINUTES:

The Airport Land Use Commission is requested to approve minutes of prior meetings.

RECOMMENDATION: Approve the minutes of the February 1, 2018 regular meeting.

#### **CONSISTENCY DETERMINATIONS**

2. REPORT OF DETERMINATIONS OF CONSISTENCY WITH AIRPORT LAND USE COMPATIBILITY PLANS:

The Airport Land Use Commission is requested to receive a report of determinations of consistency with Airport Land Use Compatibility Plans issued by staff.

RECOMMENDATION: Receive the report.

(Planning & Environmental Affairs: Brendan Reed)

DRAFT - Airport Land Use Commission Agenda Thursday, March 1, 2018 Page 3 of 4

#### **PUBLIC HEARINGS:**

#### **OLD BUSINESS:**

#### **NEW BUSINESS:**

### **COMMISSION COMMENT:**

#### ADJOURNMENT:

#### Policy for Public Participation in Board, Airport Land Use Commission (ALUC), and Committee Meetings (Public Comment)

- Persons wishing to address the Board, ALUC, and Committees shall complete a "Request to Speak" form prior to the initiation of the portion of the agenda containing the item to be addressed (e.g., Public Comment and General Items). Failure to complete a form shall not preclude testimony, if permission to address the Board is granted by the Chair.
- 2) The Public Comment Section at the beginning of the agenda is limited to eighteen (18) minutes and is reserved for persons wishing to address the Board, ALUC, and Committees on any matter for which another opportunity to speak is not provided on the Agenda, and on matters that are within the jurisdiction of the Board. A second Public Comment period is reserved for general public comment later in the meeting for those who could not be heard during the first Public Comment period.
- 3) Persons wishing to speak on specific items listed on the agenda will be afforded an opportunity to speak during the presentation of individual items. Persons wishing to speak on specific items should reserve their comments until the specific item is taken up by the Board, ALUC and Committees. Public comment on specific items is limited to twenty (20) minutes ten (10) minutes for those in favor and ten (10) minutes for those in opposition of an item. Each individual speaker will be allowed three (3) minutes, and applicants and groups will be allowed five (5) minutes.
- 4) If many persons have indicated a desire to address the Board, ALUC and Committees on the same issue, then the Chair may suggest that these persons consolidate their respective testimonies. Testimony by members of the public on any item shall be limited to three (3) minutes per individual speaker and five (5) minutes for applicants, groups and referring jurisdictions.
- 5) Pursuant to Authority Policy 1.33 (8), recognized groups must register with the Authority Clerk prior to the meeting.
- 6) After a public hearing or the public comment portion of the meeting has been closed, no person shall address the Board, ALUC, and Committees without first obtaining permission to do so.

#### Additional Meeting Information

**NOTE:** This information is available in alternative formats upon request. To request an Agenda in an alternative format, or to request a sign language or oral interpreter, or an Assistive Listening Device (ALD) for the meeting, please telephone the Authority Clerk's Office at (619) 400-2400 at least three (3) working days prior to the meeting to ensure availability.

For your convenience, the agenda is also available to you on our website at <u>www.san.org</u>.

For those planning to attend the Board meeting, parking is available in the public parking lot located directly in front of the Administration Building. Bring your ticket to the third floor receptionist for validation.

You may also reach the Administration Building by using public transit via the San Diego Metropolitan Transit System, Route 992. The MTS bus stop at Terminal 1 is a very short walking distance from the Administration Building. ADA paratransit operations will continue to serve the Administration Building as required by Federal regulation. For MTS route, fare and paratransit information, please call the San Diego MTS at (619) 233-3004 or 511. For other Airport related ground transportation questions, please call (619) 400- 2685.

UPCOMING MEETING SCHEDULE						
Date	Day	Time	Meeting Type	Location		
April	5	9:00 AM	Regular	Board Room		

Item 7 APPROVE AND AUTHOROIZE THE PRESIDENT/CEO TO EXECUTE A SECOND AMENDMENT TO AN EXISTING REVOLVING LINE OF CREDIT WITH U.S. BANK NATIONAL ASSOCIATION

# THE MATERIALS WILL BE PROVIDED TO THE BOARD PRIOR TO THE MEETING