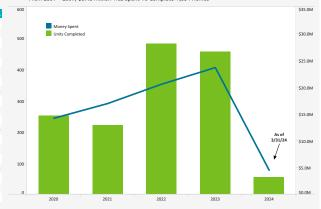
Quieter Home Program	Curfew Violation Review	Missed Approach Statistics	Early Turn Statistics	Noise Complaints Statistics

#### OUIETED HOME DROCEAN

# Quieteer Home Program As Of: 3/31/2024 Status of Momes Added this Month 11 Homes Completed this Month 31 Estimated Homes to Complete in CY 2024 300 Homes on Walt List 408 Total Homes Completed 5,657 Amount Spent on Multi-Family Units (USD) this Month 188,720

From 2001 – 2009, \$89.8 Million Was Spent To Complete 1,334 Homes

Project	Estimated Construction Start	# Homes
12.4 (QNRP)	In Process	3
12.5 (QNRP)	Winter 2024	3
12.8	In Process	12
12.9	In Process	36
12.10	In Process	35
12.11	In Process	25
12.12	Spring 2024	29
13.1	Summer 2024	30
13.2	Summer 2024	35
13.3	Summer 2024	25
13.4	Fall 2024	24
13.5	Winter 2024	20
13.6	Winter 2025	33
13.7	Winter 2025	27
13.8	Spring 2025	32
13.9	Spring 2025	30
13.10	Summer 2025	28
13.11	Summer 2025	25
13.12	Fall 2025	25



# Program Boundary Maps

QNRP: Quieter Non-Residential Program



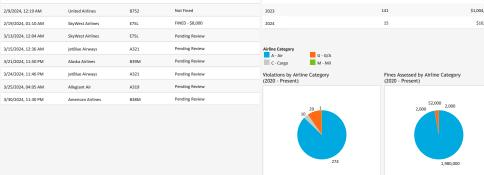


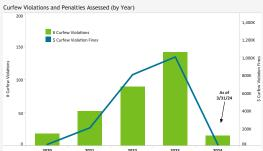


## **CURFEW VIOLATIONS**

#### Curfew Violations (February - March 2024) Annual Violations and Penalties Assessed (Year-to-Date) 2/8/2024, 11:32 PM American Airlines B738 2020 52 2/8/2024, 11:52 PM A321 Not Fined 2021 \$204,000 2/8/2024, 11:54 PM American Airlines B738 Not Fined 2022 \$804,000 2/9/2024, 12:19 AM United Airlines B752 Not Fined 2023 141 2/19/2024, 01:10 AM SkyWest Airlines E75L FINED - \$8,000 2024 15 \$10,000 SkyWest Airlines 3/13/2024, 12:04 AM E75L Pending Review

Noise Curfew Violations: Any aircraft that departs after 11:30 p.m. and before 6:30 a.m. is subject to a penalty.





Airline Category	# Curfew Violations	\$ Curfew Violation Fine:
A - Air	274	\$1,980,000
C - Cargo	10	\$2,000
G-G/A	29	\$52,000
M - Mil	1	\$2,000

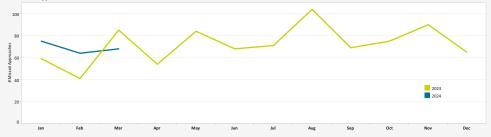
### MISSED APPROACH STATISTICS



# Missed Approach Location Statistics

	Jan		Jan Feb		Mar					
	Day	Night	Day	Night	Day	Night		Jan	Feb	Ma
Between Noise Dot #1 - Noise Dot #2	3	0	2		1	0	Between 265*-295* Heading (Standard)	47	34	
Between Noise Dot #2 - JETTI	22	1	19		18	1	East of Airport	15	17	
Between JETTI - Noise Dot #3	20	1	13		14	0	Left of 265*	12	9	
Between Noise Dot #3 - Noise Dot #4	11	0	9		10	0	Right of 295"	1	3	
Between Noise Dot #4 - Noise Dot #5	1	0	0		2	1				

# Total Missed Approaches

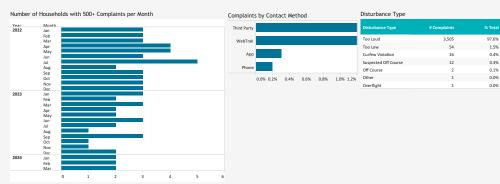


#### EARLY TURN STATISTICS Total Departures Compared to (%) of Early Turns 14K % Total Departures with Early Turns Total Departures As of 3/31/24 12K 10K 8K 6K -The Airport Authority has defined early turns as those aircraft that turn right prior to FAA Noise Dot #1 at the 295-degree heading or turn left prior to the FAA Noise Dot #3 at the 265-degree heading. 4K 321 Total Early Turns Departure Statistics Cause of Early Turns Jan 4,067 4,344 Caused by ATC Vectors Jets Turning Left 3,691 51 42 458 496 Caused by Pilot Deviation Between ZZ000 and Noise Dots 2 Compliant with Nighttime departure Heading (290° 288 283 421 Caused by Weather 11 10 Not Nighttime Compliant - Over La Jolla Not Nighttime Compliant - Straight Out 21 32 Not Nighttime Compliant - East 21 Total Early Turns 80 2023 Over Point Loma Over Mission Beach 20 2023 2023 Early Turns by Operator (March 2024) Early Turns by Operator (March 2024) Southwest Airlines 5,675 SkyWest Airlines 1,951 0.1% SkyWest Airlines 1,951 0.1% Alaska Airlines 1,708 0.1% Alaska Airlines 1,708 0.4% General Aviation 650 0.3% United Airlines 1,648 0.3% Flexjet 166 0.6% 1,530 0.3% Delta Air Lines 2.8% 1,516 0.3% American Airlines Marquis Jet Partners Inc 16.7% General Aviation 650 0.6% N1MM LLC 25.0% 337 0.6% NetJets 0.3% jetBlue Airways Air Canada 2.0% Westlet 2.2% Chrysler Aviation Inc 2.8% Atkin Air LLC 50.0%

### NOISE COMPLAINT STATISTICS



The Authority reports all complaints.



Number of Complaints by Neighborhood (March 2024) Location of Complaints Grand Total 3,591 Santee Spring Valley 557 Sunset Cliffs
Point Loma Heights 242 191 Kearny Mesa 142 108 64 Ocean Beach Beach Barber Trac Serra Mesa Muirlands El Cajon Bay Terraces Bird Rock La Jolla Heights La Mesa Mount Helix La Mesa 805 Ke Del Mar Wooded Area Loma Portal Roseville-Fleet Ridge Lemon Grov Del Mar Heights La Jolla Alta Lower Hermosa Seawatch Community San Diego South Park Village of La Jolla Coronado 75 PARADISE HILLS Casa De Oro-Mount Heli Midway District University Heights