#### **OUIETER HOME PROGRAM**



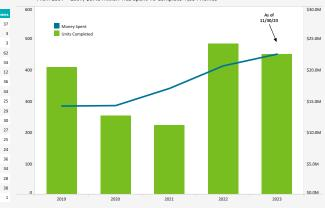
QNRP: Quieter Non-Residential Program

# Quieter Home Program As Of: 11/30/2023

Z		
Status of Homes		
Added this Month	12	
Homes Completed this Month	43	
Homes on Wait List	390	
Estimated Homes to Complete in CY 2023	400	
Total Homes Completed	5,595	
Amount Spent on Multi-Family Units (USD) this Month	364,043	

From 2001 – 2009, \$89.8 Million Was Spent To Complete 1,334 Homes

Project	Estimated Construction Start	# Homes
12.3	In Process	37
12.4 (QNRP)	Winter 2024	3
12.5 (QNRP)	Summer 2024	3
12.6	In Process	62
12.7	In Process	34
12.8	Winter 2023	12
12.9	Spring 2024	36
12.10	Winter 2024	34
12.11	Spring 2024	25
12.12	Spring 2024	29
13.1	Summer 2024	30
13.2	Summer 2024	27
13.3	Fall 2024	25
13.4	Fall 2024	24
13.5	Winter 2024	36
13.6	Winter 2025	34
13.7	Winter 2025	28
13.8	Spring 2025	38
13.12 (QNRP)	Summer 2025	1



# Program Boundary Maps







Data Disclaimer: We do our best to ensure that the data we release is complete, accurate and unful. However, because we do not create the data, and because the processing required to make the data unful is complex, we are not liable for omissions, inaccuracies or changes in the data.

### CURFEW VIOLATIONS



Noise Curfew Violations: Any aircraft that departs after 11:30 p.m. and before 6:30 a.m. is subject to a penalty.

# Curfew Violations (October - November 2023)

Curfew Violations and Penalties Assessed (by Year)

**Curfew Violation Review** 

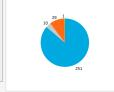
Date, Time	Airline	Aircraft Type	Status
10/5/2023, 11:49 PM	American Airlines	B738	Not Fined
10/7/2023, 11:39 PM	jetBlue Airways	A320	FINED - \$60,000
10/8/2023, 03:15 AM	Null	GALX	FINED - \$2,000
10/8/2023, 11:45 PM	jetBlue Airways	A320	Not Fined
10/15/2023, 12:29 AM	XOJET Inc	CL30	Not Fined
10/16/2023, 11:41 PM	Null	GLF4	FINED - \$2,000
10/18/2023, 11:54 PM	SkyWest Airlines	E75L	Not Fined
10/28/2023, 11:50 PM	Alaska Airlines	B39M	Not Fined
11/5/2023, 11:47 PM	United Airlines	B752	Not Fined
11/14/2023, 11:47 PM	United Airlines	B39M	Pending Review
11/15/2023, 11:31 PM	Alaska Airlines	B39M	Pending Review
11/15/2023, 11:34 PM	United Airlines	B752	Pending Review
11/16/2023, 12:30 AM	jetBlue Airways	A320	Pending Review
11/19/2023, 12:36 AM	United Airlines	B752	Pending Review
11/20/2023, 11:59 PM	Alaska Airlines	B738	Pending Review
11/21/2023, 11:30 PM	United Airlines	B739	Pending Review
11/26/2023, 12:49 AM	SUNRISE ASSET MANAGEMENT LLC	A320	FINED - \$6,000

# Annual Violations and Penalties Assessed (Year-to-Date)

Year	Total Violations	Fines Assessed
2019	46	\$132,000
2020	18	\$16,000
2021	52	\$204,000
2022	89	\$804,000
2023	133	\$972,000









	180			1,400K	
	160	_	As of 11/30/23	-1,200K	
	140	Curfew Violations Curfew Violation Fines	*	-1,000K	
sus	120				Fines
# Curfew Violations	100			-800K	\$ Curfew Violation
# Cur	80			600K	\$ Curfe
	60				

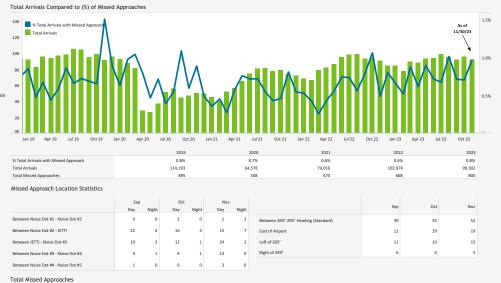
Airline Category	# Curfew Violations	\$ Curfew Violation Fines
A - Air	251	\$1,938,000
C - Cargo	10	\$2,000
G-G/A	29	\$52,000
M - Mil	1	\$2,000

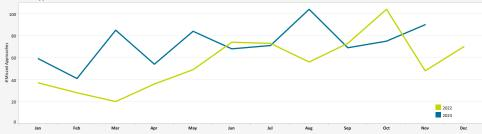
Data Disclaimer: We do our best to ensure that the data we release is complete, accurate and useful. However, because we do not create the data, and because the processing required to make the data useful is complex, we are not liable for omissions, inaccuracies or changes in the data.

#### MISSED APPROACH STATISTICS



Missed Approaches: A procedure to maintain safety, initiated by the pilot or Air Traffic Control (ATC) for a pilot to abandon the approach to landing.





Data Disclaimer: We do our best to ensure that the data we release is complete, accurate and uniful. However, because we do not create the data, and because the processing required to make the data uniful is complex, we are not liable for omissions, inaccuracies or changes in the data.




The Airport Authority has defined early turns as those aircraft that turn right prior to FAA Noise Dot #1 at the 295-degree heading or turn left prior to the FAA Noise Dot #3 at the 265-degree heading.

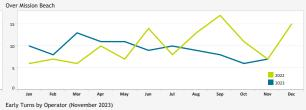
CITATION 0245 LLC







# Over Point Loma 20 2022 Early Turns by Operator (November 2023)



		Total Operator Departures	% Departures with Left Early Turns
Southwest Airlines	7	5,967	0.1%
SkyWest Airlines	1	1,776	0.1%
United Airlines	5	1,680	0.3%
Alaska Airlines	6	1,641	0.4%
Delta Air Lines	7	1,509	0.5%
American Airlines	5	1,455	0.3%
General Aviation	3	715	0.4%
Frontier Airlines	2	442	0.5%
NetJets	2	338	0.6%
jetBlue Airways	1	286	0.3%
Flexjet	1	135	0.7%
Horizon Air	1	80	1.3%
Swift Air	1	46	2.2%
Lufthansa	1	24	4.2%
Chrysler Aviation Inc	1	20	5.0%
Jetran International Ltd	1	14	7.1%
CHOICE EXCHANGE LLC	1	9	11.1%
CITATION 0245 LLC	1	7	14 3%

١	Airline	Right Early Turns	Total Operator Departures	% Departures with Right Early Turns
	United Airlines	2	1,680	0.1%
	Delta Air Lines	1	1,509	0.1%
	American Airlines	1	1,455	0.1%
	General Aviation	1	715	0.1%
	FedEx Express	1	147	0.7%
	Chrysler Aviation Inc	1	20	5.0%

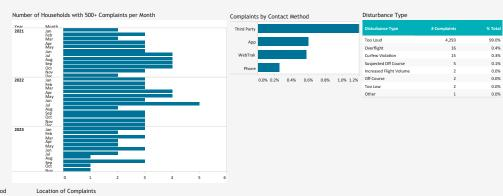
14.3%

#### NOISE COMPLAINT STATISTICS





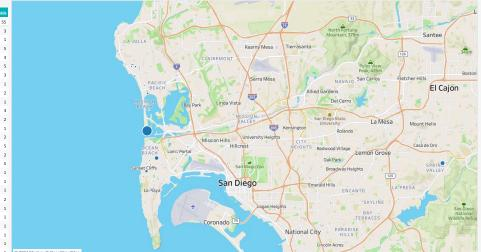
The Authority reports all complaints.



Number of Complaints by Neighborhood (November 2023)

Grand Total Mission Beach 4,336 Spring Valley 473 Point Loma Heights Sunset Cliffs Bird Rock 179 117 Pacific Beach Ocean Beach Del Mar Beach Barber Tract La Jolla Heights Wooded Area Casa De Oro-Mount Heli Loma Portal Del Mar Heights La Jolla Alta South Park Bankers Hill Liberty Station Lower Hermosa Middletown

Valencia Park



Data Disclaimer: We do our best to ensure that the data we release is complete, accurate and useful. However, because we do not create the data, and because the processing required to make the data useful is complex, we are not liable for emissions, inaccuracies or changes in the data