Quieter Home Program Curfew Violation Review Missed Approach Statistics Early Turn Statistics Noise Complaints Statistics

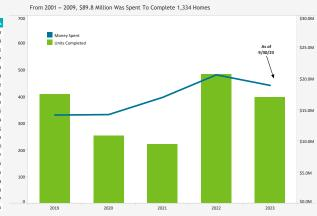


QNRP: Quieter Non-Residential Program

Ouieter	Home	Program	As Of.	9/30/2023

Quict	ci fionic i fograni M3 Or. 7/30/2023	
Status	of Homes	
Added	this Month	16
Home	Completed this Month	59
Home	on Wait List	370
Estima	ted Homes to Complete in CY 2023	400
Total I	lomes Completed	5,542
Amou	nt Spent on Multi-Family Units (USD) this Month	413,705

Project	Estimated Construction Start	# Hom
11.11	In Process	4
12.1	In Process	3
12.2	In Process	3
12.3	In Process	3
12.4 (QNRP)	Winter 2024	
12.5 (QNRP)	Summer 2024	
12.6	In Process	
12.7	Fall 2023	
12.8	Winter 2023	1
12.9	Spring 2024	
12.10	Winter 2024	
12.11	Spring 2024	
12.12	Spring 2024	
13.1	Summer 2024	
13.2	Summer 2024	
13.3	Fall 2024	
13.4	Fall 2024	
13.5	Winter 2024	4
13.6	Winter 2025	3
13.7	Winter 2025	
13.8	Spring 2025	4



# Program Boundary Maps







Data Disclaimer: We do our best to ensure that the data we release is complete, accurate and useful. However, because we do not complete, accurate and useful. the processing required to make the data useful is complex, we are not liable for omissions, inaccuracies or changes in the data.

### **CURFEW VIOLATIONS**



Noise Curfew Violations: Any aircraft that departs after 11:30 p.m. and before 6:30 a.m. is subject to a penalty.


### w Violations (August - September 2023) Annual Violations and Penalties Assessed (Year-to-Date)

Fines Assessed \$132,000
6433.000
\$132,000
\$16,000
\$204,000
\$804,000
\$864,000



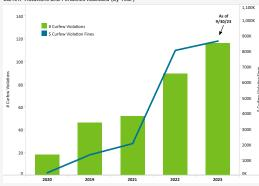
# 10 26 1





# Curfew Violations and Penalties Assessed (by Year)

**Curfew Violation Review** 



 Actine Category
 # Curfew Violations
 \$ Curfew Violations Fines

 A - Air
 237
 \$1,834,000

 C - Cargo
 10
 \$2,000

 G - G/A
 26
 \$48,000

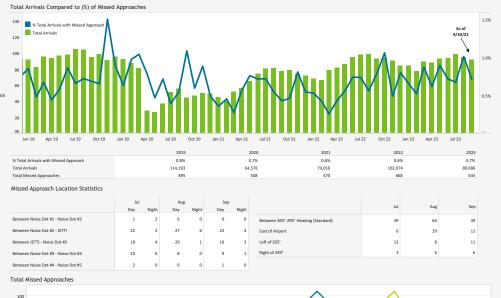
 M - Mill
 1
 \$2,000

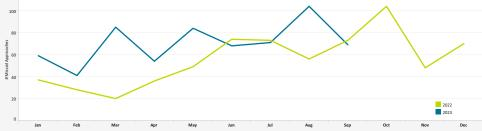
Data Disclaimer: We do our best to ensure that the data we release is complete, accurate and unful. However, because we do not create the data, and because the processing required to make the data unful is complex, we are not liable for omissions, inaccuracies or changes in the data.

### MISSED APPROACH STATISTICS



Missed Approaches: A procedure to maintain safety, initiated by the pilot or Air Traffic Control (ATC) for a pilot to abandon the approach to landing.





Data Disclaimer: We do our best to ensure that the data we release is complete, accurate and uniful. However, because we do not create the data, and because the processing required to make the data uniful is complex, we are not liable for omissions, inaccuracies or changes in the data.






The Airport Authority has defined early turns as those aircraft that turn right prior to FAA Noise Dot #1 at the 295-degree heading or turn left prior to the FAA Noise Dot #3 at the 265-degree heading.

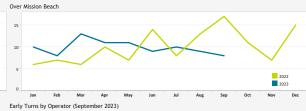
AEROWINGS LLC







Over	Point Lo	ma										
60			$\wedge$			<u></u>						
								_	_		$\mathcal{I}$	
40				$\setminus$			<u></u>			$\sim$		
20												
		\									2022	
0		Feb	Mar		May		Jul		· · ·	Oct	Nov	n
	Jan	reb		Apr		Jun	Jul	Aug	Sep	Uct	NOV	Dec



		Total Operator Departures	% Departures with Left Early Turn
Southwest Airlines	15	5,882	0.39
United Airlines	6	1,842	0.39
Delta Air Lines	7	1,616	0.49
Alaska Airlines	2	1,561	0.19
American Airlines	6	1,421	0.49
General Aviation	1	798	0.19
NetJets	2	342	0.69
jetBlue Airways	1	270	0.49
Aeromexico	1	32	3.19
CHOICE EXCHANGE LLC	1	8	12.59
ROMANZA AVIATION LLC	1	4	25.09
PC24 LLC	1	2	50.09

15	Airline	Right Early Turns	Total Operator Departures	% Departures with Right Early Turns
16	Southwest Airlines	1	5,882	0.0%
16	United Airlines	1	1,842	0.1%
36	Delta Air Lines	1	1,616	0.1%
86	Alaska Airlines	1	1,561	0.1%
	SkyWest Airlines	1	1,559	0.1%
16	General Aviation	1	798	0.1%
16	INTEL CORP	1	10	10.0%
%	GRB PARTNERS LLC	1	2	50.0%

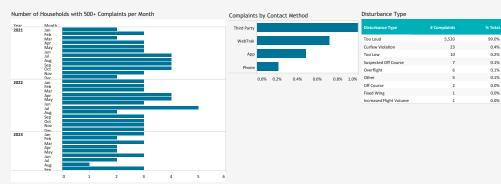
Data Disclaimer: We do our best to ensure that the data we release is complete, accurate and useful. However, because we do not create the data, and because the processing required to make the data useful is complex, we are not liable for omissions, inaccuracies or changes in the data

### NOISE COMPLAINT STATISTICS

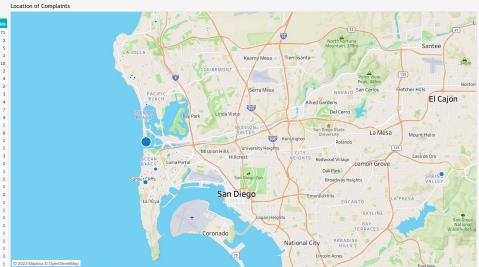




The Authority reports all complaints.



Number of Complaints by Neighborhood (September 2023)



Data Disclaimer: We do our best to ensure that the data we release is complete, accurate and useful. However, because we do not create the data, and because the processing required to make the data useful is complex, we are not liable for omissions, inaccuracies or changes in the data