Quieter Home Program
 Curfew Violation Review
 Missed Approach Statistics
 Early Turn Statistics
 Noise Complaints Statistics

OUIETER HOME PROGRAM



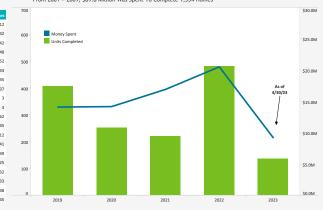
QNRP: Quieter Non-Residential Program

Quieter Home Program As Of: 4/30/2023

Quieter Home Program As Or. 475072025						
Status of Homes						
Added this Month	6					
Homes Completed this Month	41					
Estimated Homes to Complete in CY 2023	400					
Homes on Wait List	504					
Total Homes Completed	5,284					
Amount Spent on Multi-Family Units (USD) this Month	388,686					

From 2001 – 2009, \$89.8 Million Was Spent To Complete 1,334 Homes

Project	Estimated Construction Start	# Hom
11.8	In Process	1:
11.9	In Process	3
11.10	In Process	14
11.11	In Process	4
11.12	In Process	
12.1	Summer 2023	3
12.2	Spring 2023	3
12.3	Summer 2023	
12.4 (QNRP)	Winter 2024	
12.5 (QNRP)	Summer 2024	
12.6	Summer 2023	
12.7	Fall 2023	
12.8	Winter 2023	1
12.9	Spring 2024	4
12.10	Winter 2024	3
12.11	Spring 2024	
12.12	Spring 2024	3
13.01	Summer 2024	
13.02	Summer 2024	3
13.03	Fall 2024	4



Program Boundary Maps







Data Disclaimer: We do our best to ensure that the data we release is complete, accurate and unful. However, because we do not create the data, and because the processing required to make the data unful is complex, we are not liable for omissions, inaccuracies or changes in the data.

Curfew Violation Review

CURFFW VIOLATIONS



Noise Curfew Violations: Any aircraft that departs after 11:30 p.m. and before 6:30 a.m. is subject to a penalty.

Curfew Violations (March - April 2023)							
Date, Time	Airline	Aircraft Type	Status	l			
3/1/2023, 11:54 PM	Frontier Airlines	A20N	Pending Review				
3/10/2023, 11:35 PM	Frontier Airlines	A20N	Pending Review				
3/10/2023, 11:41 PM	American Airlines	A21N	Pending Review				
3/10/2023, 11:42 PM	Delta Air Lines	B753	Pending Review				
3/10/2023, 11:48 PM	Alaska Airlines	B39M	Pending Review				
3/11/2023, 11:30 PM	American Airlines	A321	Pending Review				
3/11/2023, 11:32 PM	American Airlines	B738	Pending Review				
3/11/2023, 11:34 PM	United Airlines	B39M	Pending Review				
3/11/2023, 11:35 PM	American Airlines	A21N	Pending Review				
3/11/2023, 12:05 AM	Frontier Airlines	A20N	Pending Review				
3/13/2023, 12:00 AM	Delta Air Lines	A21N	Pending Review	,			
3/13/2023, 12:01 AM	Frontier Airlines	A20N	Pending Review				
3/13/2023, 12:47 AM	Delta Air Lines	B753	Pending Review				
3/15/2023, 11:45 PM	Spirit Airlines	A20N	Pending Review				
3/16/2023, 12:01 AM	Spirit Airlines	A320	Pending Review	١			
3/19/2023, 11:37 PM	Alaska Airlines	B738	Pending Review	ľ			
3/19/2023, 11:52 PM	United Airlines	B739	Pending Review				
3/19/2023, 11:58 PM	Alaska Airlines	B39M	Pending Review				
3/20/2023, 01:45 AM	jetBlue Airways	A321	Pending Review				
3/20/2023, 11:39 PM	Frontier Airlines	A20N	Pending Review				
3/20/2023, 12:20 AM	American Airlines	A321	Pending Review				
3/20/2023, 12:22 AM	American Airlines	A21N	Pending Review				
3/20/2023, 12:24 AM	jetBlue Airways	A320	Pending Review				
3/20/2023, 12:25 AM	jetBlue Airways	A320	Pending Review				
3/20/2023, 12:27 AM	American Airlines	A21N	Pending Review				
3/22/2023, 12:49 AM	SkyWest Airlines	E75L	Pending Review				
3/22/2023, 12:52 AM	Frontier Airlines	A20N	Pending Review				
3/25/2023, 11:51 PM	American Airlines	A21N	Pending Review				
3/29/2023, 11:57 PM	jetBlue Airways	A320	Pending Review				
3/31/2023, 11:48 PM	Alaska Airlines	B739	Pending Review				
3/31/2023, 12:30 AM	American Airlines	A321	Pending Review				
3/31/2023, 12:32 AM	jetBlue Airways	A321	Pending Review				
4/5/2023, 12:22 AM	Frontier Airlines	A20N	Pending Review				
4/10/2023, 11:40 PM	Delta Air Lines	B753	Pending Review				
4/10/2023, 11:47 PM	jetBlue Airways	A320	Pending Review				
4/13/2023, 01:34 AM	United Airlines	A320	Pending Review				
4/13/2023, 12:16 AM	Frontier Airlines	A20N	Pending Review				
4/15/2023, 11:36 PM	Frontier Airlines	A20N	Pending Review				
4/16/2023, 11:36 PM	jetBlue Airways	A320	Unknown				
4/27/2023, 11:48 PM	Delta Air Lines	B753	Pending Review				

Annual Violations and Penalties Assessed (Year-to-Date)

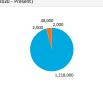
Year	Total Violations	Fines Assessed
2019	46	\$132,000
2020	18	\$16,000
2021	52	\$204,000
2022	89	\$804,000
2023	74	\$246,000

G - G/A M - Mil

Violations by Airline Category (2020 - Present)

Fines Assessed by Airline Category (2020 - Present)

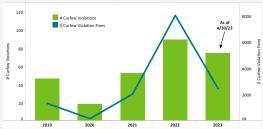




irline Category	# Curfew Violations	\$ Curfew Violation Fines
- Air	196	\$1,218,000
- Cargo	9	\$2,000
- G/A	26	\$48,000
1 - Mil	1	\$2,000

Curfew Violations and Penalties Assessed (by Year)

4/28/2023, 03:58 AM



Data Disclaimer: We do our best to ensure that the data we release is complete, accurate and unful. However, because we do not create the data, and because the processing required to make the data unful is complex, we are not liable for omissions, inaccuracies or changes in the data.

MISSED APPROACH STATISTICS



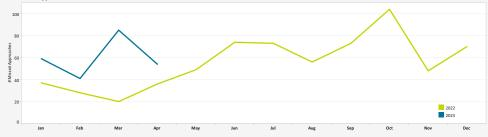
Missed Approaches: A procedure to maintain safety, initiated by the pilot or Air Traffic Control (ATC) for a pilot to abandon the approach to landing.



Missed Approach Location Statistics

	Feb		Mar		Apr					
	Day	Night	Day	Night	Day	Night		Feb	Mar	Apr
Between Noise Dot #1 - Noise Dot #2	1	3	2	0	1	1	Between 265*-295* Heading (Standard)	26	46	27
Between Noise Dot #2 - JETTI	12	1	28	1	14	2	East of Airport	5	33	14
Between JETTI - Noise Dot #3	7	2	15	0	6	3	Left of 265*	8	6	10
Between Noise Dot #3 - Noise Dot #4	7	0	4	0	9	0	Right of 295"	1	1	3
Retween Noise Dot #4 - Noise Dot #5	1	0	2	0	1	0				

Total Missed Approaches



Data Disclaimer: We do our best to ensure that the data we release is complete, accurate and useful. However, because we do not create the data, and because the processing required to make the data useful is complex, we are not liable for omissions, inaccuracies or changes in the data.

EARLY TURN STATISTICS



The Airport Authority has defined early turns as those aircraft that turn right prior to FAA Noise Dot #1 at the 295-degree heading or turn left prior to the FAA Noise Dot #3 at the 265-degree heading.



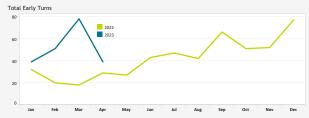
Caused by ATC Vectors

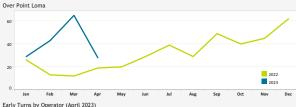
Caused by Pilot Deviatio

Caused by Weather

Noise Dot #1 Early Turns - Right Noise Dot #2	Mera	Total Ea	rly Turns
Not Nighttime Compliant - East	21	64	43
Not Nighttime Compliant - Straight Out	1	9	3
Not Nighttime Compliant - Over La Jolla	12	58	42
Compliant with Nighttime departure Heading (290*)	335	465	472
Between ZZ000 and Noise Dots	576	507	508
Jets Turning Left	3,635	4,044	4,068









Early Turns by Operator (April 2023)								
Airline		Total Operator Departures	% Departures with Left Early Turns					
Southwest Airlines	6	5,826	0.1%					
Alaska Airlines	1	1,623	0.1%					
SkyWest Airlines	3	1,551	0.2%					
Delta Air Lines	8	1,498	0.5%					
American Airlines	3	1,316	0.2%					
NetJets	2	385	0.5%					
Horizon Air	1	128	0.8%					
British Airways	1	60	1.7%					
DELUX PUBLIC CHARTER LLC	1	30	3.3%					
MLW LA PALOMA INC	1	6	16.7%					
MED AIR LLC	1	2	50.0%					

Airline	Right Early Turns	Total Operator Departures	% Departures with Right Early Turns
Southwest Airlines	2	5,826	0.0%
United Airlines	1	1,583	0.1%
SkyWest Airlines	1	1,551	0.1%
Delta Air Lines	3	1,498	0.2%
American Airlines	2	1,316	0.2%
General Aviation	1	721	0.1%
MLW LA PALOMA INC	1	6	16.7%

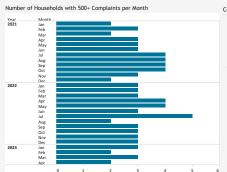
Data Disclaimer: We do our best to ensure that the data we release is complete, accurate and useful. However, because we do not create the data, and because the processing required to make the data useful is complex, we are not liable for omissions, inaccuracies or changes in the data

NOISE COMPLAINT STATISTICS





The Authority reports all complaints.



Complaints by Contact Method						Disturbance Type		
Third Party						Disturbance Type	# Complaints	% Total
WebTrak						Too Loud	4,000	99.0%
						Suspected Off Course	17	0.4%
App						Curfew Violation	16	0.4%
						Too Low	5	0.1%
Phone						Increased Flight Volu	1	0.0%
	0.0% (0.1%	0.2%	0.3%	0.4% 0.5%	Other	1	0.0%

Number of Complaints by Neighborhood (April 2023)

Grand Total 4,040 Mission Beach 2,200 Spring Valley 498 Sunset Cliffs 192 101 Bird Rock 86 55 La Jolla Heights Ocean Beach Del Mar Pacific Beach Loma Portal 31 Bankers Hill Beach Barber Tract La Mesa El Cerrito 17 17 Muirlands Bay Terraces Roseville-Fleet Ridge Wooded Area

South Park
Casa De Oro
Richland
Lower Hermosa

	Location of Complaints
holds 53	(a) folia Shores (a) folia Shores (a) folia Shores
3	North Fortuna Mountain, 379m Santee
1	LA JOLLA North Clairemont Kearny Mesa Tierrasanta Winter G.
9	
4	CLAIREMONT Pyles View 138 Polek AZem Boston
2	PACIFIC Serra Mesa NAVAJO San Carlos Fletcher Hills
3	BEACH Allied Gardens EI Cajon
1	MISSION Linda Vista Del Cerro
3	BEACH Morena Hill
3	MISSTON San Diego State University La Mesa Mount Helix
2	Kensington Ralando
2	Wission Hills University Heights CITY .
2	O É É AN BACH L Lona Portal Fixe Points HEIGHTS Redwood Village Lemon Grove
1	Day Bark Barrett Boiet Jamacha Juncti
1	Sunset Cliffs . San biggo Zgo Broadway Heights
1	San Diego Emerald Hills
1	La riaya San Diego Emeráld Hills ENCANTO LA PRESA
2	-SKYLIBE La Presa
3	togan Heights San Diego
2	TERRACES Wildlife Refug
1	Fort Roserrans Coronado White City PARADISE
1	National City PARADISE HILLS Sunnyside
1	Incoln Acres
1	© 2023 Mapbox © OpenStreetMap

Data Disclaimer: We do our best to ensure that the data we release is complete, accurate and useful. However, because we do not create the data, and because the processing required to make the data useful is complex, we are not liable for omissions, inaccuracies or changes in the data.