QUIETER HOME PROGRAM

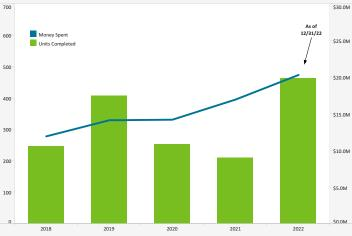


QNRP: Quieter Non-Residential Program

Quieter Home Program As Of: 12/31/2022					
Status of Homes					
Added this Month	6				
Homes Completed this Month 64					
Estimated Homes to Complete in CY 2022	460				
Homes on Wait List	610				
Total Homes Completed	5,116				
Amount Spent on Multi-Family Units (USD) this Month	1,163,022				



From 2001 - 2009, \$89.8 Million Was Spent To Complete 1,356 Homes



Program Boundary Maps



Projec

11.6

11.7

11.8

11.9

11.10

11.11

11.12

12.1

12.2

12.3

12.6

12.7

12.8

12.9

12.10

12.11

12.12

12.5 (QNRP)

Spring 2024

Fall 2023

Fall 2023

Winter 2023

Spring 2024

Winter 2024

Spring 2024

Summer 2024



3

62

35

12

41

39

25

40



Data Disclaimer: We do our best to ensure that the data we release is complete, accurate and useful. However, because we do not create the data, and because the processing required to make the data useful is complex, we are not liable for omissions, inaccuracies or changes in the data.

Early Turn Statistics

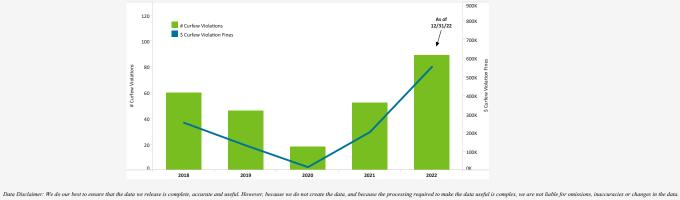
CURFEW VIOLATIONS



Noise Curfew Violations: Any aircraft that departs after 11:30 p.m. and before 6:30 a.m. is subject to a penalty.

Curfew Violations (No	ovember - December 20	22)		Annual Violations and Pe	nalties Assessed (Year-to	o-Date)		
Date, Time	Airline	Aircraft Type	Status	Year	Total Violations	Fines Assessed		
11/8/2022, 11:32 PM	American Airlines	A321	Not Fined	2018	60	\$254,000		
11/11/2022, 11:48 PM	Breeze Airways	E190	Pending Review	2019	46	\$132,000		
11/11/2022, 12:38 AM	Journey Aviation	GLF5	FINED - \$2,000	2020	18	\$16,000		
11/17/2022, 11:37 PM	jetBlue Airways	A21N	Pending Review	2021	52	\$204,000		
11/21/2022, 12:05 AM	United Airlines	A320	Pending Review	2022	89	\$554,000		
11/26/2022, 11:40 PM	American Airlines	A321	Pending Review					
11/28/2022, 12:11 AM	American Airlines	B738	Pending Review					
12/2/2022, 12:10 AM	jetBlue Airways	A321	Pending Review					
12/4/2022, 11:34 PM	Frontier Airlines	A20N	Pending Review					
12/6/2022, 11:38 PM	Small Plane LLC	BE9L	Pending Review	Airline Category	10			
12/15/2022, 11:41 PM	American Airlines	B738	Pending Review	C - Cargo M - M				
12/17/2022, 12:01 AM	jetBlue Airways	A321	Pending Review	Violations by Airline Categor (2020 - Present)	by Airline Category			
12/21/2022, 12:29 AM	Frontier Airlines	A20N	Pending Review	(2020 - Presenc)	(2020 - Present	(2020 - Present)		
12/22/2022, 01:14 AM	jetBlue Airways	A321	Pending Review	1	5,000 2,000			
12/22/2022, 11:47 PM	American Airlines	A321	Pending Review	26	2,000	2,000		
12/22/2022, 11:51 PM	Delta Air Lines	B752	Pending Review					
12/24/2022, 11:46 PM	Alaska Airlines	B39M	Pending Review					
12/25/2022, 12:34 AM	Jazz	CRJ9	Pending Review	12	5	724,000		
12/26/2022, 11:44 PM	Alaska Airlines	B739	Pending Review					
12/27/2022, 11:43 PM	American Airlines	A321	Pending Review	Airline Category	# Curfew Violations	\$ Curfew Violation Fines		
12/30/2022, 11:42 PM	Allegiant Air	A320	Pending Review	A - Air	# currew violations	\$724,000		
12/30/2022, 11:47 PM	Alaska Airlines	B739	Pending Review	C - Cargo	7	\$2,000		
				G - G/A M - Mil	26	\$46,000 \$2,000		





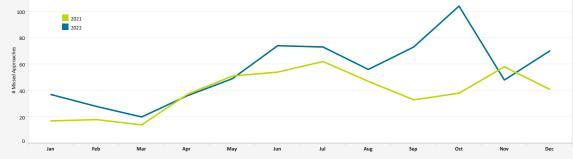
ľ SANDIEGO LET'S GO.



Missed Approach Location Statistics

· · · · · · · · · · · · · · · · · · ·											
	Oct		Nov		Dec			Oct	Nov	Dec	
	Day	Night	Day	Night	Day	Night					
Between Noise Dot #1 - Noise Dot #2	0	0	1	0	0	0	Between 265*-295* Heading (Standard)	73	31	43	
Between Noise Dot #2 - JETTI	38	4	14	2	19	5	East of Airport	14	8	15	
Between JETTI - Noise Dot #3	29	2	12	1	17	2	Left of 265*	8	6	11	
Between Noise Dot #3 - Noise Dot #4	6	1	5	1	6	1	Right of 295*	8	3	1	
Between Noise Dot #4 - Noise Dot #5	1	0	0	0	1	0					



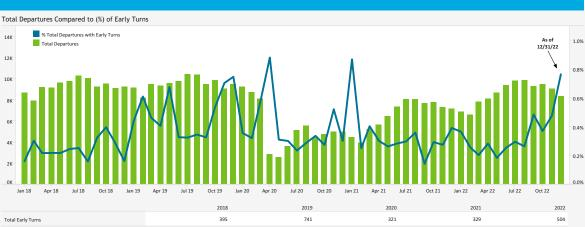


Data Disclaimer: We do our best to ensure that the data we release is complete, accurate and useful. However, because we do not create the data, and because the processing required to make the data useful is complex, we are not liable for omissions, inaccuracies or changes in the data.

EARLY TURN STATISTICS

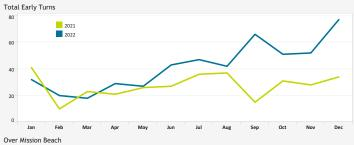
The Airport Authority has defined early turns as those aircraft that turn right prior to FAA Noise Dot #1 at the 295-degree heading or turn left prior to the FAA Noise Dot #3 at the 265-degree heading.



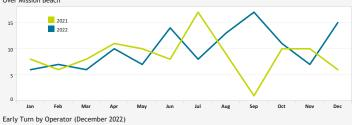


Departure Statistics				Cause of Early Turns			
	Oct	Nov	Dec		Oct	Nov	Dec
Jets Turning Left	4,391	4,149	4,076	Caused by ATC Vectors	50	50	64
Between ZZ000 and Noise Dots	514	443	615	Caused by Pilot Deviation	0	1	3
Compliant with Nighttime departure Heading (290*)	375	466	440	Caused by Weather	3	1	8
Not Nighttime Compliant - Over La Jolla	39	31	54				
Not Nighttime Compliant - Straight Out	7	3	4				
Not Nighttime Compliant - East	15	0	3				





Over Point Loma 60 2021 2022 40 20 0 Jan Feb Mar May Jul Oct Apr Jun Sep Nov Aug



Early Turns by Operator (December 2022)

Airline	Left Early Turns	Total Operator Departures	% Departures with Left Early Turns
Southwest Airlines	12	5,474	0.2%
SkyWest Airlines	3	1,483	0.2%
Alaska Airlines	1	1,463	0.1%
Delta Air Lines	11	1,445	0.8%
United Airlines	9	1,423	0.6%
American Airlines	6	1,300	0.5%
General Aviation	2	629	0.3%
Frontier Airlines	1	352	0.3%
NetJets	2	335	0.6%
jetBlue Airways	7	313	2.2%
FedEx	2	287	0.7%
Flexjet	1	113	0.9%
Western Air Charter Inc.	1	16	6.3%
MLW LA PALOMA INC	1	10	10.0%
TVPX AIRCRAFT SOLUTIONS INC TRUST	1	8	12.5%
ROYAL AIR CHARTER LLC	1	4	25.0%
HIGHLAND AIRCRAFT LLC	1	2	50.0%

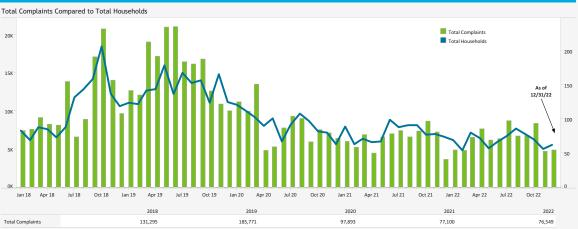
Airline	Right Early Turns	Total Operator Departures	% Departures with Right Early Turns
Southwest Airlines	2	5,474	0.0%
Alaska Airlines	1	1,463	0.1%
Delta Air Lines	1	1,445	0.1%
General Aviation	1	629	0.2%
Frontier Airlines	2	352	0.6%
NetJets	3	335	0.9%
Flexjet	1	113	0.9%
Lufthansa	1	38	2.6%
MLW LA PALOMA INC	1	10	10.0%
ROYAL AIR CHARTER LLC	1	4	25.0%
PORTLAND FALCON 20 LLC	1	2	50.0%

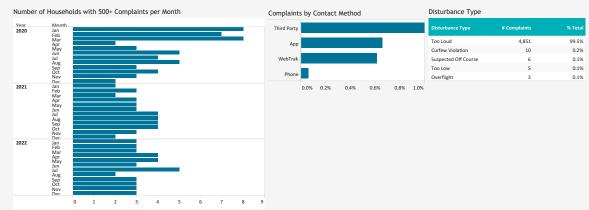
Data Disclaimer: We do our best to ensure that the data we release is complete, accurate and useful. However, because we do not create the data, and because the processing required to make the data useful is complex, we are not liable for omissions, inaccuracies or changes in the data.

Dec

NOISE COMPLAINT STATISTICS







Number of Complaints by Neighborhood (December 2022) Location of Complaints Neighborho La Jolla Shore arlton Hills Grand Total 4.875 62 La Jolla North For Mission Beach 2,494 3 Santee Point Loma Heights 958 11 North Clairemont Winter 0 Spring Valley 701 1 Kearny Mesa Tierrasanta Pacific Beach 292 2 Bird Rock 156 3 125 Pyles View Peak, 426m 5 Sunset Cliffs 84 4 Bostor 30 2 Muirlands Serra Mesa San Carlos Fletcher Hills NAVAJO PACIFI Ocean Beach 24 1 El Cajon Allied Gardens Loma Portal 23 10 • 805 1 Del Cerro La Jolla Heights 18 1 Linda Vista Hil Bay Terraces 10 1 San Diego State Beach Barber Tract 10 2 La Mesa 10 Del Mar 1 105 Kensington Calavo Gardens \bigcirc Rolando Mission Hills Hillcrest Wooded Area University Heights El Cerrito 8 Casa de Oro CEAN Redwood Village La Mesa I oma Portal Five Points Lemon Grove CI: Del Mar Heights 6 Jamacha Junct Oak Park San Diego Bancroft Point Lower Hermosa Sunset Cliffs Broadway Heights Roseville-Fleet Ridge Casa De Oro-Mount Helin San Diego Emerald Hills La Playa La Playa ENCANTO La Presa Carlsbad SKYLINE La Jolla Mesa 2 BAY Laguna Niguel 1 Mt Soledad Coronado 75 Fort Rose South Park 2 PARADISE National City La Jolla Alta 1 Sunnyside La Jolla Village Little Italy 1 © 2023 Mapbox © OpenStreetMap 1 Data Disclaimer: We do our best to ensure that the data we release is complete, accurate and useful. However, because we do not create the data, and because the processing required to make the data useful is complex, we are not liable for omissions, inaccuracies or changes in the data