# QUIETER HOME PROGRAM



## Quieter Home Program As Of: 11/30/2021

Curfew Violation Review

Status of Homes	
Homes on Wait List	906
Homes Completed this month	29
Total Homes Completed	4,641
Added this month	12
Estimated Homes to Complete in CY 2021	215

10.11 10.12 13 11.1 In Process 51 43 11.2 Winter 2022 Winter 2022 11.3 11.4 (QNRP) Spring 2022 Spring 2022 11.5 11.6 Spring 2022 119 11.7 Summer 2022 60 Summer 2022 112 11.8 Fall 2022 11.9 11.10 Winter 2022 142 11.11 Winter 2023 59 52 Winter 2022 11.12 12.1 Winter 2023 12.2 Spring 2023 73

From 2001 – 2009, \$89.8 Million Was Spent To Complete 1,356 Homes 500 Units Completed \$20.0M As of 11/30/21 400 \$15.0M \$10.0M 200 100 \$5.0M \$0.0M 2015

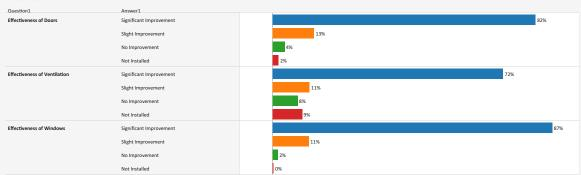
Early Turn Statistics

QNRP: Quieter Non-Residential Pr..

### Post – Construction Homeowner Survey Results

Excellent	Satisfied	Unsatisfied	
76%	22%	3%	

#### Effectiveness



Overall Experience

## Program Boundary Maps







Data Disclaimer: We do our best to ensure that the data we release is complete, accurate and useful. However, because we do not create the data, and because the processing required to make the data useful is complex, we are not liable for omissions, inaccuracies or changes in the data

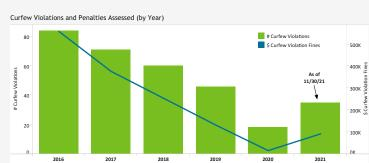
## CURFEW VIOLATIONS

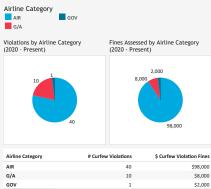


Noise Curfew Violations: Any aircraft that departs after 11:30 p.m. and before 6:30 a.m. is subject to a penalty.

## Curfew Violations (October-November 2021)

Curfew Violations (October-November 2021)					Annual Violations and Penalties Assessed (Year-to-Date)			
Date, Time	Airline	Aircraft Type	Status	Year	Total Violations Fines Assessed			
10/5/2021, 12:06 AM	SkyWest Airlines	E75L	Pending Review	2016	84 \$558,000			
10/7/2021, 11:55 PM	Delta Air Lines	B764	FINED - \$4,000	2017	71 \$376,000			
10/29/2021, 12:02 AM	FedEx Express	B763	Not Fined	2018	60 \$254,000			
11/3/2021, 11:37 PM	N702SJ LLC	CRJ2	Pending Review	2019	46 \$132,000			
11/8/2021, 12:57 AM	Mandalay Resort Group	E190	Pending Review	2020	18 \$16,000			
11/10/2021, 12:01 AM	jetBlue Airways	A321	Pending Review	2021	35 \$92,000			
11/18/2021, 11:30 PM	Elite Airways	CRJ2	Pending Review					





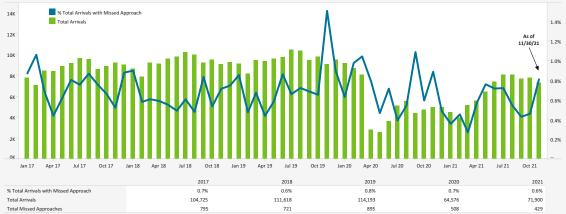
Data Disclaimer: We do our best to ensure that the data we release is complete, accurate and useful. However, because we do not create the data, and because the processing required to make the data useful is complex, we are not liable for omissions, inaccuracies or changes in the data.

## MISSED APPROACH STATISTICS



Missed Approaches: A procedure to maintain safety, initiated by the pilot or Air Traffic Control (ATC) for a pilot to abandon the approach to landing.

# Total Arrivals Compared to (%) of Missed Approaches



## Missed Approach Location Statistics

	Sep		Oct		Nov					
	Day	Night	Day	Night	Day	Night		Sep	Oct	
Between Noise Dot #1 - Noise Dot #2	0	0	0	0	2	2	Between 265*-295* Heading (Standard)	29	24	
Between Noise Dot #2 - JETTI	17	1	13	2	10	2	East of Airport	0	6	
Between JETTI - Noise Dot #3	9	2	9	0	13	3	Left of 265°	4	6	
Between Noise Dot #3 - Noise Dot #4	3	0	4	2	5	1	Right of 295°	0	2	
Retween Noise Dot #4 - Noise Dot #5	1	0	0	0	0	1				

#### Total Missed Approaches



Data Disclaimer: We do our best to ensure that the data we release is complete, accurate and useful. However, because we do not create the data, and because the processing required to make the data useful is complex, we are not liable for omissions, inaccuracies or changes in the data.

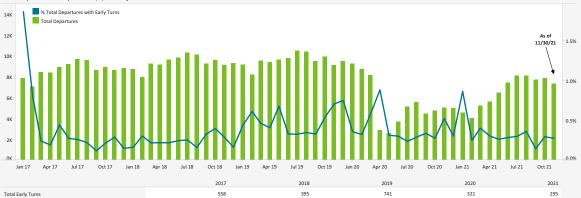
# EARLY TURN STATISTICS



The Airport Authority has defined early turns as those aircraft that turn right prior to FAA Noise Dot #1 at the 295-degree heading or turn left prior to the FAA Noise Dot #3 at the 265-degree heading.

## Total Departures Compared to (%) of Early Turns

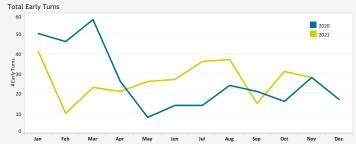
Curfew Violation Review

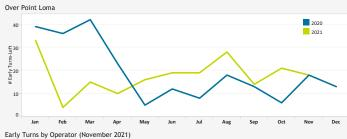


Departure Statistics				Cause of Early Turns
	Sep	Oct	Nov	
Jets Turning Left	3,854	3,975	3,683	Caused by ATC Vectors
Between ZZ000 and Noise Dots	509	378	359	Caused by Pilot Deviation
Compliant with Nighttime departure Heading (290°)	301	311	233	Caused by Weather
Not Nighttime Compliant - Over La Jolla	4	10	15	
Not Nighttime Compliant - Straight Out	3	8	3	
Not Nighttime Compliant - East	0	0	15	

Oct Sep 24 22 Caused by ATC Vectors 13 Caused by Pilot Deviation Caused by Weather Total Early Turns







2020 15 # Early Turns-Right 0 Feb Mar Oct Early Turn by Operator (November 2021)

Airline	Left Early Turns	Total Operator Departures	% Departures with Left Early Turns
General Aviation	5	2,258	0.2%
Southwest Airlines	3	3,916	0.1%
SkyWest Airlines	3	1,375	0.2%
Delta Air Lines	3	1,155	0.3%
United Airlines	2	1,395	0.1%
American Airlines	2	1,297	0.2%

Airline	Right Early Turns	Total Operator Departures	% Departures with Right Early Turns
General Aviation	7	2,258	0.3%
Southwest Airlines	1	3,916	0.0%
SkyWest Airlines	1	1,375	0.1%
Alaska Airlines	1	1,279	0.1%

Data Disclaimer: We do our best to ensure that the data we release is complete, accurate and useful. However, because we do not create the data, and because the processing required to make the data useful is complex, we are not liable for omissions, inaccuracies or changes in the data.

Over Mission Beach

## NOISE COMPLAINT STATISTICS



The Authority reports all complaints.

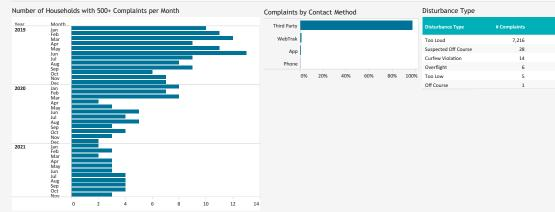


99.3%

0.4%

0.1% 0.1%

0.0%

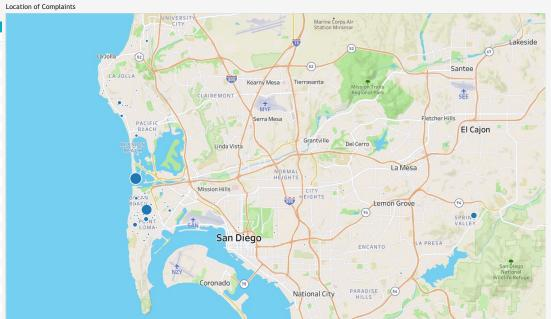


Number of Complaints by Neighborhood (November 2021)

Grand Total 7,270 2,479 Mission Beach Point Loma Heights 2,420 Spring Valley 622 327 Bird Rock Sunset Cliffs Loma Portal 162 Pacific Beach 119 La Jolla Heights 93 Roseville-Fleet Ridge 41 Bay Terraces 36 La Jolla Mesa 31 Beach Barber 21 Del Mar 19 La Playa El Cerrito Kensington Wooded Area La Mesa Lower Hermosa La Jolla Alta Del Mar Heights La Jolla Shores Mission Hills South Park Mt. Hope Bankers Hill Little Italy Midway District

1 © 2021 Mapbox © OpenStreetMap

Upper Hermosa



Data Disclaimer: We do our best to ensure that the data we release is complete, accurate and useful. However, because we do not create the data, and because the processing required to make the data useful is complex, we are not liable for omissions, inaccuracies or changes in the data.