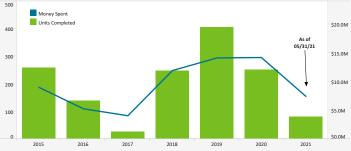
QUIETER HOME PROGRAM



Quieter Home Program As Of: 05/31/2021	
Status of Homes	
Homes on Wait List	1,211
Homes Added to Wait List This Month	10
Homes Completed This Month	20
Total Homes Completed	4,524
Estimated Homes to Complete in CY 2021	350

Project	Estimated Construction Start	# Homes
10.8	In Process	51
10.9	In Process	13
10.10	Spring 2021	36
10.11	Summer 2021	56
10.12	Summer 2021	13
11.1	Fall 2021	51
11.2	Winter 2022	43
11.3	Winter 2022	102
11.4 (QNRP)	Spring 2022	1
11.5	Spring 2022	39
11.6	Spring 2022	119
11.7	Summer 2022	60

From 2001 – 2009, \$89.8 Million Was Spent To Complete 1,356 Homes



Overall Experience

Post - Construction Homeowner Survey Results

Satisfied Excellent Unsatisfied 76% 22% 3%

QNRP: Quieter Non-Residential Pr..

Effectiveness			
Question1	Answer1		
Effectiveness of Doors	Significant Improvement		82%
	Slight Improvement	13%	
	No Improvement	4%	
	Not Installed	1%	
Effectiveness of Ventilation	Significant Improvement		72%
	Slight Improvement	12%	
	No Improvement	8%	
	Not Installed	8%	
Effectiveness of Windows	Significant Improvement		87%
	Slight Improvement	11%	
	No Improvement	2%	
	Not Installed	0%	

Program Boundary Maps

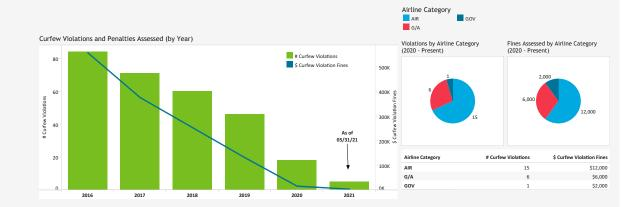


Quieter	Home	Program	
---------	------	---------	--

Early Turn Statistics

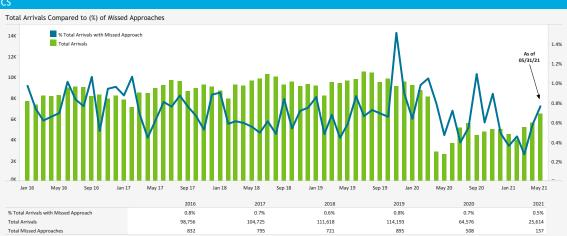
CURFEW VIOLATIONS

	Curfew Violations (M	lay 2021)			Annual Violation	and Penalties Assessed (Year-t	o-Date)
SAN DIEGO	Date, Time	Airline	Aircraft Type	Status	Year	Total Violations	Fines Assessed
LET'S GO.	5/20/2021, 12:01 AM	SkyWest Airlines	E75L	Pending Review	2016	84	\$558,000
	5/29/2021, 12:00 AM	Allegiant Air	A319	Pending Review	2017	71	\$376,000
					2018	60	\$254,000
Noise Curfew Violations: Any aircraft that departs after 11:30 p.m. and					2019	46	\$132,000
before 6:30 a.m. is subject to a penalty.					2020	18	\$16,000
penacy.					2021	5	\$4,000



MISSED APPROACH STATISTICS





Missed Approaches: A procedure to maintain safety, initiated by the pilot or Air Traffic Control (ATC) for a pilot to abandon the approach to landing.

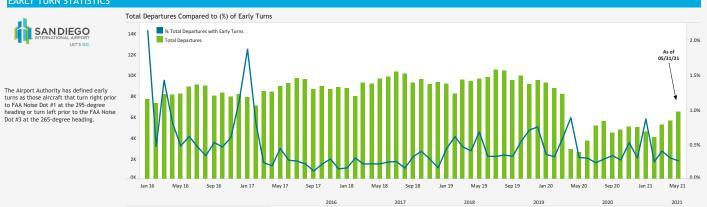
Missed Approach Location Statistics

hissed Approach Edución Statistics										
	Mar		Apr		May					
	Day	Night	Day	Night	Day	Night		Mar	Apr	
etween Noise Dot #1 - Noise Dot #2	0	0	0	1	0	0	Between 265"-295" Heading (Standard)	10	20	
etween Noise Dot #2 - JETTI	3	1	12	1	19	3	Left of 265*	1	3	
etween JETTI - Noise Dot #3	5	1	5	1	16	0	Right of 295*	1	1	
Between Noise Dot #3 - Noise Dot #4	1	0	3	0	3	0	East of Airport	1	12	
etween Noise Dot #4 - Noise Dot #5	0	0	0	0	1	0				



EARLY TURN STATISTICS

ł

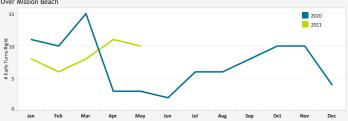


Total Early Turns	914		558	395	741	321		121
Departure Statistics (May 2021)				Cause of Early Turns (May 202	21)			
	Mar	Apr	May			Mar	Apr	May
Jets Turning Left	2,910	2,931	3,200	Caused by ATC Vectors		21	19	22
Between ZZ000 and Noise Dots	518	436	499	Caused by Pilot Deviation		2	2	5
Compliant with Nighttime departure Heading (290°)	167	154	221	Caused by Weather		0	0	0
Not Nighttime Compliant - Over La Jolla	10	12	14					
Not Nighttime Compliant - East	0	0	0					
Not Nighttime Compliant - Straight Out	5	3	1					









Early Turns by Operator (May 2021)				Early Turn by Operator (May 2	2021)		
Airline	Left Early Turns	Total Operator Departures	% Departures with Left Early Turns	Airline	Right Early Turns	Total Operator Departures %	Departures with Right Early Turns
Southwest Airlines	4	3,179	0.1%	General Aviation	6	1,688	0.4%
General Aviation	4	1,688	0.2%	Southwest Airlines	2	3,179	0.1%
Delta Air Lines	4	1,116	0.4%	FedEx Express	1	279	0.4%
American Airlines	3	1,306	0.2%	Alaska Airlines	1	1,243	0.1%
United Airlines	1	960	0.1%				

NOISE COMPLAINT STATISTICS



6 8 10 12 2 å 14 0

2021

	ints by Neighborhood		Location of Complaints (May 2021)
ay 2021)			Marine Čorps Air Station Miramar
ighborhood	Total Complaints Total He		Golden Triangle
nd Total	6,604	74	
on Beach	3,751	9	La Jolla
Loma Heights	677	10	
alley	652	1	LA JOLLA Kearny Mesa Tierrasanta
Cliffs ck	410	4	CLAIREMONT Regional Park
	341	7	• CLAIMER WINT
ach	251	2	
ach	235	4	PACIFIC BEACH Fietch
tal	78	6	
eights	51	3	Linda Vista Grantville Del Cerro
leet Ridge	39	3	MISSION A STORE TO A STORE T
	28	2	BEACH La Mesa
er Tract	21	2	ніўсянта
	16	3	Mission Hills City
	14	4	D GEAN HEIGHTS Lemon Grove
e Oro-Mt. Helix	11	2	
ermosa	5	1	• POINT SAN
	4	1	San Diego
	4	1	Sair Diego Encanto La Pres
	4	1	
11	3	1	
lrea	3	2	
lesa	2	1	National City PARADISE (6)
esa	1	1	Neuronal City Hills
ores	1	1	
dad	1	1	© 2021 Mapbox © OpenStreetMap