Quieter Home ProgramCurfew Violation ReviewMissed Approach StatisticsEarly Turn StatisticsNoise Complaints Statistics

QUIETER HOME PROGRAM



Quieter Home Program As Of: 8/31/2020

Status of Homes	
Homes on Wait List	757
Homes Added to Wait List This Month	14
Homes Completed This Month	7
Estimated Homes to Complete in CY 2020	230
Total Homes Completed	4,382

From 2001 – 2009, \$89.8 Million Was Spent To Complete 1,356 Homes

Project	Estimated Construction Start	# Homes
10.3	Underway	10
10.4	Summer 2020	57
10.5	Winder 2020	13
10.6	Winder 2020	27
10.7	Spring 2021	40
10.8	Summer 2021	51
10.9	Winter 2021	18
10.10	Spring 2021	41
10.11	Summer 2021	65
10.12	Summer 2021	21
11.1	Fall 2021	62
11.2	Winter 2022	75



 Effectiveness
 Excellent
 Satisfied
 Unsatisfied

 175%
 22%
 3%

Question1	Answer1		
Effectiveness of Doors	Significant Improvement		82%
	Slight Improvement	13%	
	No Improvement	4%	
	Not Installed	1%	
Effectiveness of Ventilation	Significant Improvement	74%	
	Slight Improvement	12%	
	No Improvement	3%	
	Not Installed	6%	
Effectiveness of Windows	Significant Improvement		87%
	Slight Improvement	11%	
	No Improvement	2%	
	Not Installed	0%	

Data Disclaimer: We do our best to ensure that the data we release is complete, accurate and useful. However, because we do not create the data, and because the processing required to make the data useful is complex, we are not liable for omissions, inaccuracies or changes in the data.

CURFEW VIOLATIONS



Noise Curfew Violations: Any aircraft that departs after 11:30 p.m. and before 6:30 a.m. is subject to a penalty.

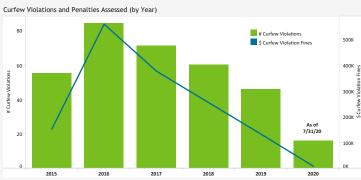
Curfew Violations (August 2020)

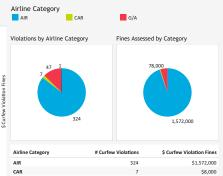
Curfew Violation Review

Date, Time	Airline	Aircraft Type	No Measure Value	
8/19/2020, 05:26 AM	Solairus Aviation	GLEX	Pending Review	

Annual Violations and Penalties Assessed (Year-to-Date)

Year	Total Violations	Fines Assessed
2015	55	152,000
2016	84	558,000
2017	71	376,000
2018	60	254,000
2019	46	132,000
2020	16	8,000





Airline Category	# Curfew Violations	\$ Curfew Violation Fines
AIR	324	\$1,572,000
CAR	7	\$8,000
G/A	47	\$78,000
GOV	1	\$0

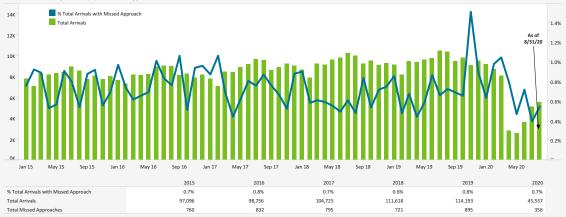
Data Disclaimer: We do our best to ensure that the data we release is complete, accurate and useful. However, because we do not create the data, and because the processing required to make the data useful is complex, we are not liable for omissions, inaccuracies or changes in the data.

MISSED APPROACH STATISTICS



Missed Approaches: A procedure to maintain safety, initiated by the pilot or Air Traffic Control (ATC) for a pilot to abandon the approach to landing.

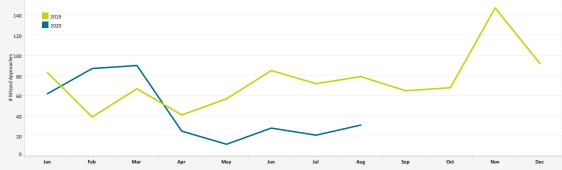
Total Arrivals Compared to (%) of Missed Approaches



Missed Approach Location Statistics

	Jun		Jul		Aug					
	Day	Night	Day	Night	Day	Night		Jun	Jul	Aug
Between Noise Dot #1 - Noise Dot #2	1		0	0	0	0	Between 265°-295° Heading (Standard)	23	18	21
Between Noise Dot #2 - JETTI	12		10	0	14	1	Left of 265°	2	2	5
Between JETTI - Noise Dot #3	10		7	1	5	1	Right of 295°	1	0	3
Between Noise Dot #3 - Noise Dot #4	0		2	0	4	0	East of Airport	2	0	1
Between Noise Dot #4 - Noise Dot #5	0		0	0	1	0				

Total Missed Approaches



Data Disclaimer: We do our best to ensure that the data we release is complete, accurate and useful. However, because we do not create the data, and because the processing required to make the data useful is complex, we are not liable for omissions, inaccuracies or changes in the data.

EARLY TURN STATISTICS



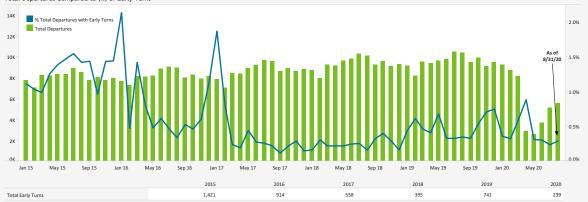
The Airport Authority has defined early turns as those aircraft that turn right prior to FAA Noise Dot #1 at the 295-degree heading or turn left prior to the FAA Noise Dot #3 at the 265-degree heading.

Early Turns by Operator (August 2020)

Spirit Airlines

Total Departures Compared to (%) of Early Turns

Curfew Violation Review

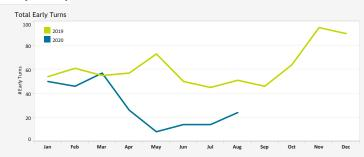


Departure Statistics (August 2020)				C
	Jun	Jul	Aug	
Jets Turning Left	1,690	2,628	2,804	
Between ZZ000 and Noise Dots	227	382	432	
Compliant with Nighttime departure Heading (290°)	20	53	33	
Not Nighttime Compliant - Over La Jolla	0	19	12	
Not Nighttime Compliant - East	0	0	1	

Cause of Early Turns (August 2020) Jul Caused by ATC Vectors 11 12 19 Caused by Pilot Deviation Caused by Weather



327



Over Point Loma 2019 2020 부 60 20



Airline	Left Early Turns	Total Operator Departures	% Departures with Left Early Turns
Southwest Airlines	5	3,724	0.1%
General Aviation	4	1,423	0.3%
United Airlines	2	577	0.3%
FedEx	2	230	0.9%
Delta Air Lines	2	912	0.2%
American Airlines	2	857	0.2%

Airline	Right Early Turns	Total Operator Departures	% Departures with Right Early Turns
General Aviation	2	1,423	0.1%
American Airlines	2	857	0.2%
SkyWest Airlines	1	1,281	0.1%
Frontier Airlines	1	150	0.7%

Data Disclaimer: We do our best to ensure that the data we release is complete, accurate and useful. However, because we do not create the data, and because the processing required to make the data useful is complex, we are not liable for omissions, inaccuracies or changes in the data.

0.3%

NOISE COMPLAINT STATISTICS







Number of Households with 500+ Complaints per Month Disturbance Type (August 2020) Too Loud Overflight 109 Suspected Off Course Pollution 34 Curfew Violation

1.2%

0.4%

0.0%

The Authority reports all complaints.

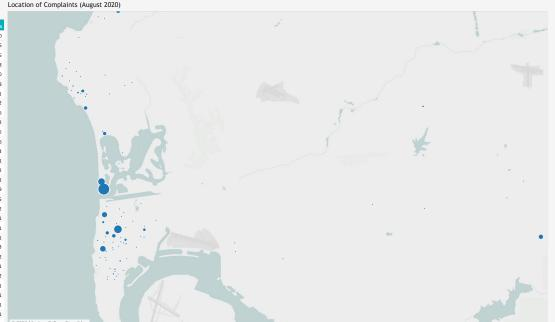


2020

Number of Complaints	by	Neig	hborl	hoo	d
(August 2020)					

Neighborhood	Total Complaints	Total Households
Grand Total	8.985	110
Mission Reach	3,418	6
Point Loma Heights	1.845	16
Ocean Beach	865	8
Sunset Cliffs	669	10
Bird Rock	538	8
Spring Valley	390	1
La Jolla Heights	273	2
Pacific Beach	255	6
Del Mar Heights	240	2
Loma Portal	141	5
	54	6
Roseville-Fleet Ridge The Muirlands	51	4
San Carlos	44	1
	38	2
Upper Hermosa Lower Hermosa	30	1
Wooded Area	28	9
	27	5
La Playa Beach Barber Tract	27	2
El Cerrito	16	1
		_
La Mesa	13	1
Alpine	4	1
Casa De Oro-Mt. Helix		
	4	2
Village of La Jolla	3	1
Bankers Hill	2	2
Carlsbad	2	1
Imperial Beach	2	1
South Park	2	1
La Jolla Alta	1	1

Location of Complaints (August 2020)



Data Disclaimer: We do our best to ensure that the data we release is complete, accurate and useful. However, because we do not create the data, and because the processing required to make the data useful is complex, we are not liable for omissions, inaccuracies or changes in the data