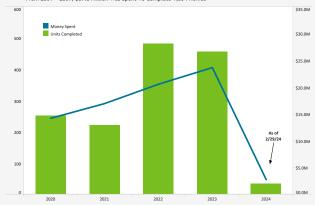
Quieter Home Program	Curfew Violation Review	Missed Approach Statistics	Early Turn Statistics	Noise Complaints Statistics

#### OLUETED HOME DROCKAM

Quieter Home Program As Of: 2/29/2024		
Status of Homes		
Added this Month	1	
Homes Completed this Month	1	
Estimated Homes to Complete in CY 2024	30	
Homes on Wait List	40	
Total Homes Completed	5,63	

From 2001 – 2009, \$89.8 Million Was Spent To Complete 1,334 Homes

Project	Estimated Construction Start	# Home
12.3	In Process	37
12.4 (QNRP)	In Process	3
12.5 (QNRP)	Winter 2024	3
12.6	In Process	62
12.7	In Process	35
12.8	Spring 2024	12
12.9	Spring 2024	36
12.10	Winter 2024	35
12.11	Spring 2024	25
12.12	Spring 2024	29
13.1	Summer 2024	30
13.2	Summer 2024	35
13.3	Summer 2024	25
13.4	Fall 2024	24
13.5	Winter 2024	20
13.6	Winter 2025	36
13.7	Winter 2025	26
13.8	Spring 2025	32
13.9	Spring 2025	30
13.10	Summer 2025	25
13.11	Summer 2025	25
13.12	Fall 2025	25



# Program Boundary Maps

QNRP: Quieter Non-Residential Program







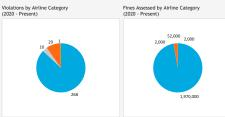
Data Disclaimer: We do our best to ensure that the data we release is complex, accurate and un(ful. However, because we do not create the data, and because the processing required to make the data un(ful is complex, we are not liable for omissions, inaccuracies or changes in the data.

Pending Review

## **CURFEW VIOLATIONS**

#### Curfew Violations (January - February 2024) Annual Violations and Penalties Assessed (Year-to-Date) 1/1/2024, 11:34 PM jetBlue Airways Pending Review A320 2020 52 \$204,000 1/8/2024, 12:22 AM Alaska Airlines B739 Pending Review 2021 1/20/2024, 12:44 AM jetBlue Airways A320 Pending Review 2022 \$804,000 1/22/2024, 11:50 PM United Airlines B752 Pending Review 2023 141 Pending Review \$0 2/8/2024, 11:32 PM American Airlines B738 2024 2/8/2024, 11:52 PM jetBlue Airways A321 Pending Review 2/8/2024, 11:54 PM Pending Review G - G/A M - Mil Pending Review 2/9/2024, 12:19 AM United Airlines B752

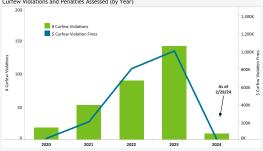
Noise Curfew Violations: Any aircraft that departs after 11:30 p.m. and before 6:30 a.m. is subject to a penalty.



## Curfew Violations and Penalties Assessed (by Year)

SkyWest Airlines

2/19/2024, 01:10 AM



Airline Category	# Curfew Violations	\$ Curfew Violation Fines
A - Air	268	\$1,970,000
C - Cargo	10	\$2,000
G-G/A	29	\$52,000
M - Mil	1	\$2,000

Data Disclaimer: We do our best to ensure that the data we release is complete, accurate and useful. However, because we do not create the data, and because the processing required to make the data useful is complex, we are not liable for omissions, inaccuracies or changes in the data.

## MISSED APPROACH STATISTICS



Missed Approaches: A procedure to maintain safety, initiated by the pilot or Air Traffic Control (ATC) for a pilot to abandon the approach to landing.





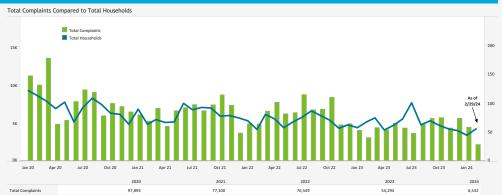
Data Disclaimer: We do our best to ensure that the data we release is complete, accurate and useful. However, because we do not create the data, and because the processing required to make the data useful is complex, we are not liable for omissions, inaccuracies or changes in the data.

#### EARLY TURN STATISTICS Total Departures Compared to (%) of Early Turns 14K % Total Departures with Early Turns Total Departures 1.0% 12K 10K 8K 6K -The Airport Authority has defined early turns as those aircraft that turn right prior to FAA Noise Dot #1 at the 295-degree heading or turn left prior to the FAA Noise Dot #3 at the 265-degree heading. 4K Total Early Turns Departure Statistics Cause of Early Turns 4,803 4,067 3,691 Caused by ATC Vectors Jets Turning Left 41 51 576 Between ZZ000 and Noise Dots Caused by Pilot Deviation 2 Compliant with Nighttime departure Heading (290° 413 288 283 11 Caused by Weather Not Nighttime Compliant - Over La Jolla Not Nighttime Compliant - Straight Out 23 21 32 Not Nighttime Compliant - East Total Early Turns 80 60 2023 Over Point Loma Over Mission Beach 20 2023 2023 Early Turns by Operator (February 2024) Early Turns by Operator (February 2024) Southwest Airlines SkyWest Airlines 0.1% 0.4% 0.5% 4,858 American Airlines 1,424 0.1% 1,424 American Airlines United Airlines 1,417 0.1% United Airlines Alaska Airlines 1,417 1,333 1,316 0.6% 0.3% 0.9% 0.2% 0.2% 1.1% 0.4% General Aviation 658 0.2% Jazz 172 0.6% Delta Air Lines 2.1% 658 448 285 jetBlue Airways 260 167 0.6% 0.7% 1.5% 12.5% 16.7% 16.7% UPS Airlines LIVE MAS ENTERPRISES LLC THRESHOLD VENTURES INC BOMBARDIER AEROSPACE CORP

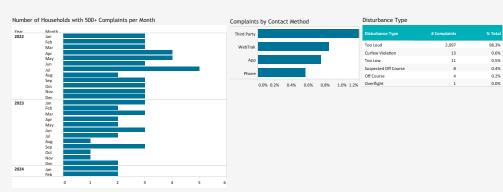
50.0%

Academi

## NOISE COMPLAINT STATISTICS



The Authority reports all complaints.



Number of Complaints by Neighborhood (February 2024) Location of Complaints Grand Total 2,134 Santee Spring Valley 554 Pacific Beach Sunset Cliffs 136 127 Kearny Mesa Point Loma Heights Beach Barber Tract Serra Mesa Ocean Beach El Cajon Del Mar La Jolla Heights Muirlands La Mesa La Mesa Mount Helix 805 Ke Loma Portal Bay Terraces Village of La Jolla Lemon Grov Oak Park Del Mar Heights San Diego Bankers Hill La Jolla Alta Casa De Oro-Moi City Heights
La Jolla Mesa Coronado Midway District Roseville - Fleet Ridg PARADISE HILLS South Park Talmadge

Data Disclaimer: We do our best to ensure that the data we release is complete, accurate and useful. However, because we do not create the data, and because the processing required to make the data useful is complex, we are not liable for omissions, inaccuracies or changes in the data