Winter 2022

In Process

In Process

In Process

Winter 2023

Winter 2023

Winter 2023

In Process

Summer 2023

Spring 2023

Summer 2023

Winter 2024

Winter 2024

Fall 2023

Fall 2023

Spring 2024

Spring 2024

Spring 2024

Summer 2024

Summer 2024

119

53

112

32

142

48

52

33

35

37

3

3

62

35

12

41

39

25

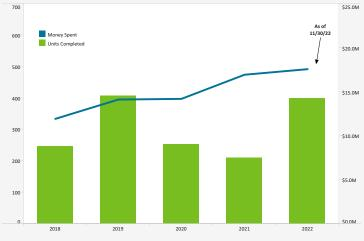
40

QUIETER HOME PROGRAM



Quieter Home Program As Of: 11/30/2022							
Status of Homes							
Added this Month	6						
Homes Completed this Month	18						
Estimated Homes to Complete in CY 2022	400						
Homes on Wait List	629						
Total Homes Completed	5,052						
Amount Spent on Multi-Family Units (USD) this Month	187,274						

From 2001 – 2009, \$89.8 Million Was Spent To Complete 1,356 Homes



QNRP: Quieter Non-Residential Program

Program Boundary Maps



Project 11.4 (QNRP)

11.6

11.7

11.8

11.9

11.10

11.11

11.12

12.1

12.2

12.3

12.6

12.7

12.8

12.9

12.10

12.11

12.12

12.4 (QNRP)

12.5 (QNRP)





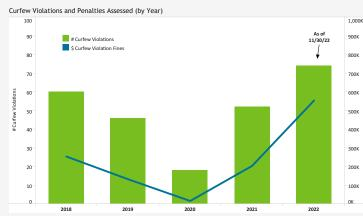
Early Turn Statistics

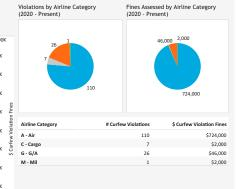
CURFEW VIOLATIONS

SANDIEGO
INTERNATIONAL AIRPORT

Noise Curfew Violations: Any aircraft that departs after 11:30 p.m. and before 6:30 a.m. is subject to a penalty.

Curfew Violations (O	few Violations (October - November 2022)					Annual Violations and Penalties Assessed (Year-to-Date)			
Date, Time	Airline	Aircraft Type	Status		Year	Total Violations	Fines Assessed		
10/1/2022, 12:31 AM	Delta Air Lines	B752	Not Fined		2018	60	\$254,000		
10/3/2022, 01:10 AM	American Airlines	A321	Not Fined		2019	46	\$132,000		
10/19/2022, 11:35 PM	National Airlines	A332	FINED - \$2,000		2020	18	\$16,000		
11/8/2022, 11:32 PM	American Airlines	A321	Not Fined		2021	52	\$204,000		
11/11/2022, 11:48 PM	Breeze Airways	E190	Pending Review		2022	74	\$554,000		
11/11/2022, 12:38 AM	Journey Aviation	GLF5	FINED - \$2,000						
11/17/2022, 11:37 PM	jetBlue Airways	A21N	Pending Review						
11/21/2022, 12:05 AM	United Airlines	A320	Pending Review						
11/26/2022, 11:40 PM	American Airlines	A321	Pending Review		Airline Category	G - G/A			
11/28/2022, 12:11 AM	American Airlines	8738	Pending Review		C - Cargo	G - G/A M - Mil			

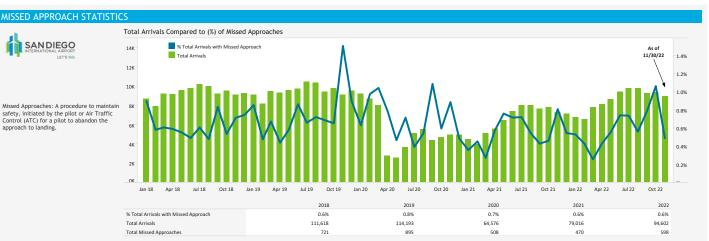




LET'S GO.

SANDIEGO

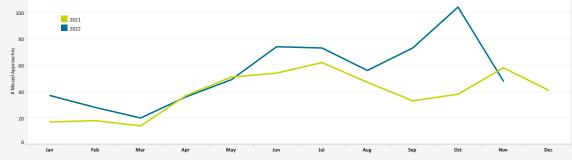
ľ



Missed Approach Location Statistics

The second												
	Sep		Oct		Nov				Oct			
	Day	Night	Day	Night	Day	Night		Sep	Uct			
Between Noise Dot #1 - Noise Dot #2	0	2	0	0	1	0	Between 265°-295° Heading (Standard)	49	73			
Between Noise Dot #2 - JETTI	23	2	38	4	14	2	East of Airport	10	14			
Between JETTI - Noise Dot #3	20	3	29	2	12	1	Left of 265"	9	8			
Between Noise Dot #3 - Noise Dot #4	6	1	6	1	5	1	Right of 295°	11	8			
Between Noise Dot #4 - Noise Dot #5	1	1	1	0	0	0						





EARLY TURN STATISTICS

SAN DIEGO

LET'S GO

ľ

The Airport Authority has defined early turns as those aircraft that turn right prior to FAA Noise Dot #1 at the 295-degree heading or turn left prior to the FAA Noise Dot #3 at the 265-degree heading.



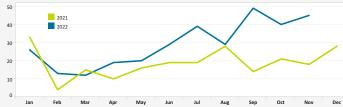
Total Early Turns

Total Early Turns	395		741 321		329	329			
Departure Statistics	Cau		Cause of Early Turns	Cause of Early Turns					
	Sep	Oct	Nov			Sej	Oct		Nov
Jets Turning Left	4,207	4,391	4,149	Caused by ATC Vectors		6	5 50		50
Between ZZ000 and Noise Dots	506	514	443	Caused by Pilot Deviation			0 0		1
Compliant with Nighttime departure Heading (290*)	367	375	466	Caused by Weather			3		1
Not Nighttime Compliant - Over La Jolla	43	39	31						
Not Nighttime Compliant - Straight Out	7	7	3						
Not Nighttime Compliant - East	0	15	0						



Total Early Turns 2021 60 2022 40 20 0 Jan Feb Ma Aug Sep Oct Dec

Over Point Loma





Early Turns by Operator (November 2022)

Airline	Left Early Turns	Total Operator Departures	% Departures with Left Early Turns
Southwest Airlines	10	6,348	0.2%
Alaska Airlines	3	1,520	0.2%
United Airlines	8	1,507	0.5%
Delta Air Lines	5	1,438	0.3%
American Airlines	4	1,276	0.3%
General Aviation	3	719	0.49
Frontier Airlines	2	329	0.69
NetJets	1	305	0.39
BOEING COMPANY	1	114	0.99
BANK OF UTAH TRUSTEE	1	70	1.49
JetBlue Airwaysx	1	58	1.79
DELTA AIR LINES INC	1	54	1.99
World Atlantic Airlines	1	28	3.69
SunWest Aviation	1	4	25.09
CITATION 0245 LLC	1	4	25.09
Royal Saudi Medical Services	1	2	50.09
LB EAGLE AVIATION LLC	1	2	50.0%

rlv	Turn	bu	Operator	(Novombor	2022	、 、
ιty	rum	Dy	operator	(November	ZUZZ	,

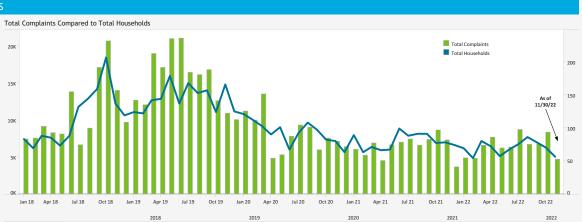
Airline	Right Early Turns	Total Operator Departures	% Departures with Right Early Turns
SkyWest Airlines	2	1,567	0.1%
General Aviation	3	719	0.4%
Chrysler Aviation Inc	1	10	10.0%
BELL AVENUE AVIATION LLC	1	2	50.0%

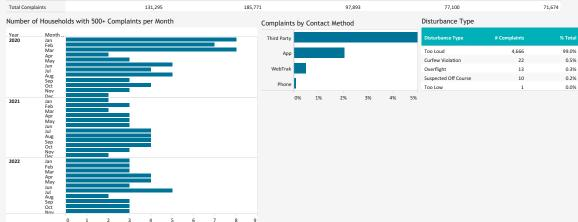
data, and because the processing required to make the data useful is complex, we are not liable for omissions, inaccuracies or changes in the data.

NOISE COMPLAINT STATISTICS



The Authority reports all complaints.





	0	1	2	3	4	5	

Number of Complaints by Neighborhood Location of Complaints (November 2022) La Jolla Shores Hille 4,712 56 Grand Total 2,170 3 Mission Beach Santee Point Loma Heights 946 9 North Clairemont 935 1 Kearny Mesa Spring Valley Bird Rock 337 LAIREMONT Pacific Beach 71 5 56 2 Sunset Cliffs Serra Mesa San Carlos etcher Hills Muirlands 51 NAVAJO PACIFIC El Cajon La Jolla Heights 31 2 Allied Gardens Loma Portal 26 805 5 Del Cerro Linda Vista Beach Barber Tract 18 2 San Diego State Del Mar 12 1 ALLEY La Mesa Lower Hermosa 805 Kensingtor Calavo Gardens Rolando Ocean Beach 8 University Heights Mission Hills Wooded Area 8 4 Hillcrest Casa de Oro CEAN Ranch La Mesa 7 Redwood Village 2 Five Points Loma Portal Lemon Grove ACH Del Mar Heights 5 1 Oak Park nacha . San Diego Bancroft Point North Clairemont 4 2 Sunset Cliffs Broadway Heights South Park л San Diego La Jolla Mesa 3 1 Emerald Hills lount Hope La Playa ENCANTO Laguna Niguel La Presa Casa De Oro-Mount Heli SKYLINE 2 1 + Roseville-Fleet Ridge 2 BAY La Jolla Alta 1 1 Coronado 75 Loma Heights 1 PARADISE National City Middletown 1 1 Sunnyside North Park 1 Otav Ranch 1 1 © 2022 Mapbox © OpenStreetMap