QUIETER HOME PROGRAM



 Quieter Home Program As Of: 9/30/2022

 Status of Homes

 Added this Month
 19

 Homes Completed this Month
 63

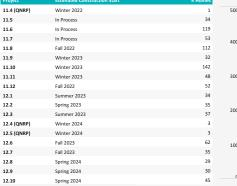
 Estimated Homes to Complete in CY 2022
 400

 Homes on Wait List
 664

 Total Homes Completed
 4,983

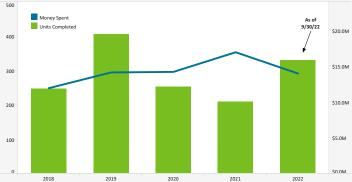
 Amount Spent on Multi-Family Units (USD) this Month
 661,488

 Project
 Estimated Construction Start
 # Homes



Post – Construction Homeowner Survey Results

From 2001 – 2009, \$89.8 Million Was Spent To Complete 1,356 Homes



QNRP: Quieter Non-Residential Pr..

Overall Experience

Excellent	Satisfied	Unsatisfied
76%	21%	3%

Effectiveness			
Question1	Answer1	,	
Effectiveness of Doors	Significant Improvement		82%
	Slight Improvement	13%	
	No Improvement	4%	
	Not Installed	2%	
Effectiveness of Ventilation	Significant Improvement	71%	
	Slight Improvement	11%	
	No Improvement	8%	
	Not Installed	10%	
Effectiveness of Windows	Significant Improvement		87%
	Slight Improvement	11%	
	No Improvement	2%	
	Not Installed	0%	

Program Boundary Maps



Data Disclaimer: We do our best to ensure that the data we release is complete, accurate and useful. However, because we do not create the data, and because the processing required to make the data useful is complex, we are not liable for omissions, inaccuracies or changes in the data.

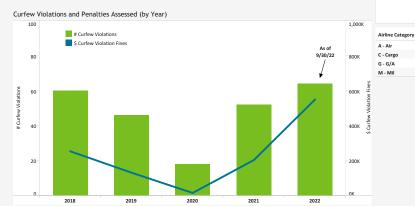
Early Turn Statistics

CURFEW VIOLATIONS



Noise Curfew Violations: Any aircraft that departs after 11:30 p.m. and before 6:30 a.m. is subject to a penalty.

Curfew Violations (A	ugust - September 2022	2)		Annual Violations and Penalties Assessed (Year-to-Date)
Date, Time	Airline	Aircraft Type	Status	Year Total Violations Fines Assesse
8/6/2022, 12:25 AM	United Airlines	B738	Not Fined	2018 60 \$254,00
8/8/2022, 12:45 AM	American Airlines	A321	Not Fined	2019 46 \$132,00
8/11/2022, 11:55 PM	FedEx	A306	Not Fined	2020 18 \$16,00
8/13/2022, 11:33 PM	Alaska Airlines	B739	Not Fined	2021 52 \$204,00
8/15/2022, 12:24 AM	Pentastar aviation	GLF4	FINED - \$2,000	2022 64 \$550,00
8/26/2022, 11:41 PM	Alaska Airlines	B39M	FINED - \$10,000	
9/1/2022, 11:30 PM	Alaska Airlines	B739	Not Fined	Airline Category
9/3/2022, 12:43 AM	United Airlines	B738	Not Fined	C - Cargo M - Mil
9/9/2022, 12:42 AM	Alaska Airlines	B39M	Not Fined	Violations by Airline Category Fines Assessed by Airline Category
9/26/2022, 11:32 PM	Alaska Airlines	B739	Pending Review	(2020 - Present) (2020 - Present)
9/27/2022, 11:30 PM	Delta Air Lines	B738	Pending Review	2000
9/29/2022, 11:30 PM	Alaska Airlines	B739	Pending Review	24 1 44,000 2,000
				6





 ategory
 # Curfew Violation
 \$ Curfew Violation Fines

 103
 \$724,000

 6
 \$0

 24
 \$44,000

 1
 \$2,000

103

Data Disclaimer: We do our best to ensure that the data we release is complete, accurate and useful. However, because we do not create the data, and because the processing required to make the data useful is complex, we are not liable for omissions, inaccuracies or changes in the data.

508

470

446

MISSED APPROACH STATISTICS

Missed Approaches: A procedure to maintain safety, initiated by the pilot or Air Traffic Control (ATC) for a pilot to abandon the approach to landing.



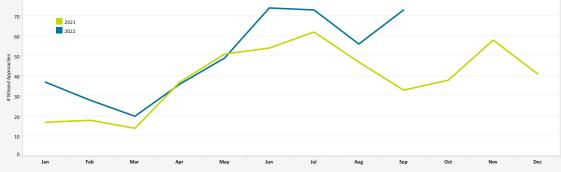


0.6%
111,618
721

Missed Approach Location Statistics										
	Jul		Aug		Sep			lut	Aug	Sep
	Day	Night	Day	Night	Day	Night		301	Aug	Jeb
Between Noise Dot #1 - Noise Dot #2	0	1	0	1	0	2	Between 265"-295" Heading (Standard)	47	31	49
Between Noise Dot #2 - JETTI	25	4	11	6	23	2	East of Airport	6	8	10
Between JETTI - Noise Dot #3	16	1	12	1	20	3	Left of 265"	13	8	9
Between Noise Dot #3 - Noise Dot #4	9	2	5	2	6	1	Right of 295*	5	8	11
Between Noise Dot #4 - Noise Dot #5	1	0	1	0	1	1				

895

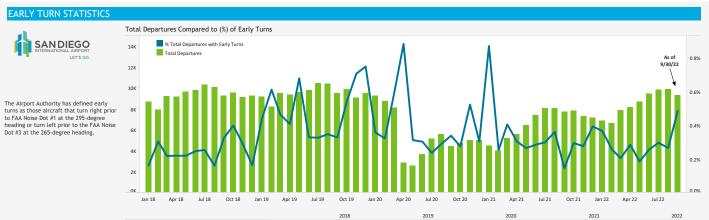




Data Disclaimer: We do our best to ensure that the data we release is complete, accurate and useful. However, because we do not create the data, and because the processing required to make the data useful is complex, we are not liable for omissions, inaccuracies or changes in the data.

EARLY TURN STATISTICS





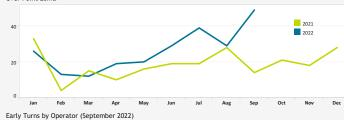
Total Early Turns		395		741	321	3	29		324
Departure Statistics				Cause of Early Tur	ns				
	Jul	Aug	Sep				Jul	Aug	Se
Jets Turning Left	4,454	4,595	4,207	Caused by ATC Vectors			46	41	6
Between ZZ000 and Noise Dots	571	652	506	Caused by Pilot Deviation	n		1	1	
Compliant with Nighttime departure Heading (290")	530	512	367	Caused by Weather			0	0	
Not Nighttime Compliant - Over La Jolla	25	31	43						
Not Nighttime Compliant - Straight Out	8	5	7						
Not Nighttime Compliant - East	0	0	0						

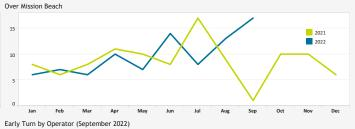
Total Early Turns



2021 60 40 20 0 Jan Feb Dec Oc

Over Point Loma





Airline	Left Early Turns	Total Operator Departures	% Departures with Left Early Turns	Airline
Southwest Airlines	11	6,296	0.2%	Southwest Airlines
SkyWest Airlines	2	1,814	0.1%	SkyWest Airlines
United Airlines	4	1,628	0.2%	United Airlines
Delta Air Lines	10	1,496	0.7%	American Airlines
Alaska Airlines	2	1,435	0.1%	General Aviation
American Airlines	4	1,210	0.3%	Spirit Airlines
General Aviation	5	735	0.7%	NetJets
NetJets	4	356	1.1%	BOEING COMPANY
Frontier Airlines	1	333	0.3%	Jazz
jetBlue Airways	2	287	0.7%	MED AIR LLC
FedEx	1	213	0.5%	MC HAWKER LLC
BOEING COMPANY	1	113	0.9%	JANKE CHERYL A
UNITED DEVELOPMENT GROUP INC	1	4	25.0%	
CASEY CO	1	2	50.0%	

Airline	Right Early Turns	Total Operator Departures	% Departures with Right Early Turns
Southwest Airlines	3	6,296	0.0%
SkyWest Airlines	4	1,814	0.2%
United Airlines	1	1,628	0.1%
American Airlines	1	1,210	0.1%
General Aviation	1	735	0.1%
Spirit Airlines	1	358	0.3%
NetJets	1	356	0.3%
BOEING COMPANY	1	113	0.9%
Jazz	1	60	1.7%
MED AIR LLC	1	2	50.0%
MC HAWKER LLC	1	2	50.0%
JANKE CHERYL A	1	2	50.0%

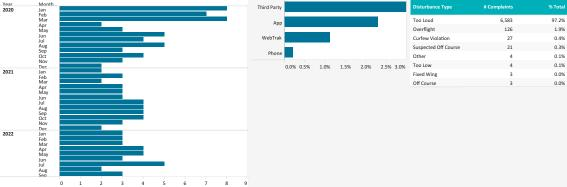
Data Disclaimer: We do our best to ensure that the data use release is complete, accurate and useful. However, because we do not create the data, and because the processing required to make the data useful is complex, we are not liable for omissions, inaccuracies or changes in the data.

NOISE COMPLAINT STATISTICS



The Authority reports all complaints.





umber of Complaint	s by Neighborhood		Location of Complaints	
eptember 2022)			TORREY PINES	
leighborhood	Total Complaints Total Ho	useholds		
nd Total	6,771	78	UNIVERSITY	
ion Beach	3,316	6	Marine Corps Air Station Miramar	
t Loma Heights	1,640	12		
ng Valley	561	1		
et Cliffs	254	8	La Jolla	SAT
ock	209	4		Santee
Portal	177	7	LA JOLLA	- Contraction
nds	103	2	· · · / CLAIREMONT	SEE
ar	100	1		SEC
Heights	67	2	• Source Messa	er Hills
each	59	1	PACIFIC	ELC
	37	2	Grantville	AM
	30	1	MISSION BEACH Linda Vista Chartovine Del Cerro	
Fleet Ridge	29	1		
ach	28	6	NORMAL HEIGHTS	
ber Tract	26	3		1. 1
Irea	24	6	UCEAN HEIGHTS	
ces	23	1	BEACH Lemon Grove	(94)
	22	2	POINT +	SPRIN
	19	2		VALLEY
lesa	17	3	San Diego	SA
leights	12	1	ENCANTO	1-0
Oro-Mount Helix	8	1		- E
ermosa	5	1	nžy t	
ta	2	1	Coronado 75	fn
ill	1	1	National City Hills (4)	123
Shores	1	1		JA SP
Park	1	1	© 2022 Mapbox © OpenStreetMap	
				100.00

3

Data Disclaimer: We do our best to ensure that the data use release is complete, accurate and useful. However, because we do not create the data, and because the processing required to make the data useful is complex, we are not liable for omissions, inaccuracies or changes in the data.