142

48

52

34

35 44

3

3

63

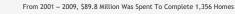
42

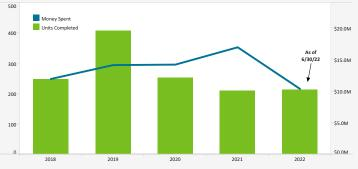
Unsatisfied

# QUIETER HOME PROGRAM



Quieter Home Program As Of: 6/30/2022 Added this month 11 Estimated Homes to Complete in CY 2022 400 33 Homes Completed this month Homes on Wait List 648 Total Homes Completed 4,865 Pro 11.3 In Process 102 11.4 (QNRP) Fall 2022 1 11.5 In Process 34 119 11.6 In Process 11.7 Summer 2022 53 112 11.8 Fall 2022 32 11.9 Fall 2022





Satisfied

QNRP: Quieter Non-Residential Pr..

11.10

11.11

11.12

12.1

12.2

12.3

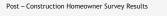
12.6

12.7

12.4 (QNRP)

12.5 (QNRP)

Overall Experience



Winter 2023

Winter 2023

Fall 2022

Spring 2023

Summer 2023

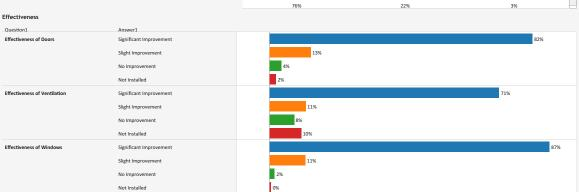
Summer 2023

Winter 2024

Fall 2023

Fall 2023

Spring 2024



Excellent

#### Program Boundary Maps



Data Disclaimer: We do our best to ensure that the data we release is complete, accurate and useful. However, because we do not create the data, and because the processing required to make the data useful is complex, we are not liable for omissions, inaccuracies or changes in the data

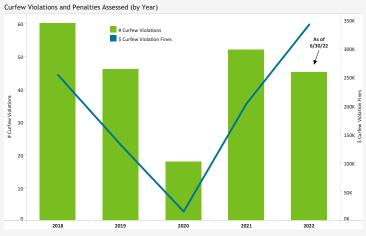
Early Turn Statistics

#### CURFEW VIOLATIONS



Noise Curfew Violations: Any aircraft that departs after 11:30 p.m. and before 6:30 a.m. is subject to a penalty.

Curfew Violations (May	June 2022)			Annual Violations and Penalties As	ssessed (Year-to-Date)
Date, Time	Airline	Aircraft Type	Status	Year Total Vio	lations Fines Asses
5/6/2022, 11:49 PM	Allegiant Air	A320	Pending Review	2018	60 \$254,
5/9/2022, 11:32 PM	Alaska Airlines	B39M	Pending Review	2019	46 \$132,
5/11/2022, 11:37 PM	Alaska Airlines	B39M	Pending Review	2020	18 \$16,
5/12/2022, 05:57 AM	Sedgwick Claims	G280	Pending Review	2021	52 \$204,
5/13/2022, 11:38 PM	Alaska Airlines	B739	Pending Review	2022	45 \$342,
5/14/2022, 02:12 AM	International Jet Management	FA7X	Pending Review		
5/17/2022, 11:29 PM	Alaska Airlines	B39M	Pending Review		
5/23/2022, 12:03 AM	Spirit Airlines	A20N	Pending Review	Airline Category	
6/6/2022, 11:30 PM	FedEx	A306	Pending Review	A - Air G - G/A C - Cargo M - Mil	
6/6/2022, 11:49 PM	Alaska Airlines	B738	Pending Review		-
6/9/2022, 11:30 PM	SkyWest Airlines	E170	Pending Review	Violations by Airline Category (2020 - Present)	Fines Assessed by Airline Category (2020 - Present)
6/17/2022, 12:04 AM	Delta Air Lines	B738	Pending Review		
6/18/2022, 12:18 AM	Delta Air Lines	B739	Pending Review	22 1	36,000 2,000
6/20/2022, 11:30 PM	Southwest Airlines	B737	Pending Review		
6/20/2022, 11:36 PM	Southwest Airlines	B737	Pending Review		
6/22/2022, 11:31 PM	Alaska Airlines	B739	Pending Review	86	
6/24/2022, 11:58 PM	American Airlines	A321	Pending Review	60	524,000
6/27/2022, 11:43 PM	Jet Aviation Business Jets LTD	GLF6	Pending Review		
				Airline Category # Curfe	w Violations \$ Curfew Violation Fi

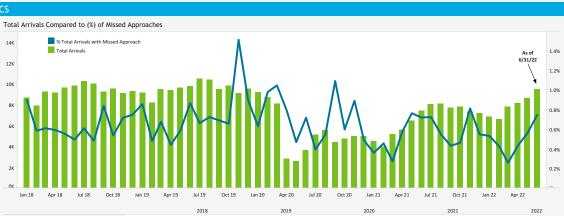


Data Disclaimer: We do our best to ensure that the data we release is complete, accurate and useful. However, because we do not create the data, and because the processing required to make the data useful is complex, we are not liable for omissions, inaccuracies or changes in the data.

## MISSED APPROACH STATISTICS

Missed Approaches: A procedure to maintain safety, initiated by the pilot or Air Traffic Control (ATC) for a pilot to abandon the approach to landing.

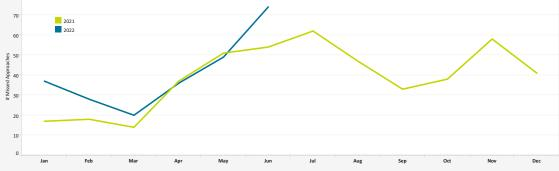




	2018	2019	2020	2021	2022
% Total Arrivals with Missed Approach	0.6%	0.8%	0.7%	0.6%	0.5%
Total Arrivals	111,618	114,193	64,576	79,016	47,381
Total Missed Approaches	721	895	508	470	244

Missed Approach Location Statistics										
	Apr		May		Jun			Apr	Mav	
	Day	Night	Day	Night	Day	Night		Apr	iviay	Jun
Between Noise Dot #1 - Noise Dot #2	0	0	1	0	3	1	Between 265*-295* Heading (Standard)	28	36	38
Between Noise Dot #2 - JETTI	14	1	20	2	23	3	East of Airport	2	2	17
Between JETTI - Noise Dot #3	12	1	12	1	6	2	Left of 265°	5	6	12
Between Noise Dot #3 - Noise Dot #4	4	0	3	0	10	0	Right of 295°	1	5	7
Between Noise Dot #4 - Noise Dot #5	1	0	3	0	2	0				





Data Disclaimer: We do our best to ensure that the data we release is complete, accurate and useful. However, because we do not create the data, and because the processing required to make the data useful is complex, we are not liable for omissions, inaccuracies or changes in the data.

#### EARLY TURN STATISTICS

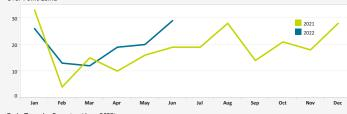




Total Early Turns		395		741	321	329		169	
Departure Statistics				Cause of Early Turns					
	Apr	May	Jun			Apr	May		Jun
Jets Turning Left	3,810	4,072	4,250	Caused by ATC Vectors		2	23		41
Between ZZ000 and Noise Dots	521	454	474	Caused by Pilot Deviation		0	4		1
Compliant with Nighttime departure Heading (290°)	409	401	440	Caused by Weather		0	0		0
Not Nighttime Compliant - Over La Jolla	44	19	20						
Not Nighttime Compliant - Straight Out	10	6	5						
Not Nighttime Compliant - East	0	0	0						











Early	Turns by	y Operator	(June	2022)

Airline	Left Early Turns	Total Operator Departures	% Departures with Left Early Turns
Southwest Airlines	3	6,291	0.0%
SkyWest Airlines	1	1,931	0.1%
United Airlines	5	1,610	0.3%
Alaska Airlines	1	1,482	0.1%
Delta Air Lines	3	1,308	0.2%
American Airlines	5	1,282	0.4%
General Aviation	3	796	0.4%
Frontier Airlines	1	303	0.3%
BOEING COMPANY	1	184	0.5%
Flexjet	1	114	0.9%
BANK OF UTAH TRUSTEE	1	39	2.6%
DELUX PUBLIC CHARTER LLC	1	24	4.2%
SunWest Aviation	1	4	25.0%
JS AIR HOLDINGS LLC	1	2	50.0%
CRAIG AIR LLC	1	2	50.0%

Airline	Right Early Turns	Total Operator Departures	% Departures with Right Early Turns
Southwest Airlines	2	6,291	0.0%
SkyWest Airlines	5	1,931	0.3%
Alaska Airlines	2	1,482	0.1%
NetJets	1	414	0.2%
Frontier Airlines	1	303	0.3%
CONTRAILS 35 LLC	1	8	12.5%
SunWest Aviation	1	4	25.0%
Airmed International	1	2	50.0%

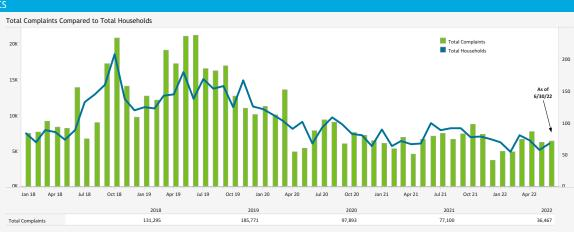
Data Disclaimer: We do our best to ensure that the data we release is complete, accurate and useful. However, because we do not create the data, and because the processing required to make the data useful is complex, we are not liable for omissions, inaccuracies or changes in the data.

## NOISE COMPLAINT STATISTICS



The Authority reports all complaints.

2022





5 6 7 8 0 1 2 3 4 9

Number of Complaints	by Neighborhood	
(June 2022)	, , , , , , , , , , , , , , , , , , , ,	
Neighborhood	Total Complaints Total H	louseholds
Grand Total	6,351	67
Mission Beach	2,776	4
Point Loma Heights	1,330	10
Spring Valley	742	1
Sunset Cliffs	645	4
Bird Rock	219	3
Loma Portal	173	5
La Jolla Heights	96	2
Ocean Beach	87	4
Beach Barber Tract	60	2
Muirlands	46	2
Roseville-Fleet Ridge	40	4
Pacific Beach	30	1
El Cerrito	27	1
Casa De Oro-Mount Helix	14	1
La Mesa	12	2
La Playa	11	1
Bay Terraces	7	1
Wooded Area	7	1
La Jolla Mesa	6	3
Del Mar Heights	5	1
Midway District	5	2
Bankers Hill	2	1
Hillcrest	2	2
Chula Vista	1	1
East Village	1	1
Encanto	1	1
Kensington	1	1
La Jolla Alta	1	1
La Jolla Shores	1	1
La Presa	1	1
South Park	1	1

Data Disclaimer: We do our best to ensure that the data use release is complete, accurate and useful. However, because we do not create the data, and because the processing required to make the data useful is complex, we are not liable for omissions, inaccuracies or changes in the data.