# SAN DIEGO COUNTY REGIONAL AIRPORT AUTHORITY

## SPECIAL BOARD MEETING

and

## **EXECUTIVE/FINANCE COMMITTEE**

#### AGENDA

Monday, February 8, 2016 9:00 A.M.

San Diego International Airport SDCRAA Administration Building – Third Floor Board Room 3225 N. Harbor Drive San Diego, CA 92101

This Agenda contains a brief general description of each item to be considered. The indication of a recommended action does not indicate what action (if any) may be taken. If comments are made to the Committee without prior notice or are not listed on the Agenda, no specific answers or responses should be expected at this meeting pursuant to State law. *Please note that agenda items may be taken out of order.* 

Staff Reports and documentation relating to each item of business on the Agenda are on file in Corporate & Information Governance and are available for public inspection.

**\*NOTE:** This Committee Meeting also is noticed as a Special Meeting of the Board to (1) foster communication among Board members in compliance with the Brown Act; and (2) preserve the advisory function of the Committee.

Board members who are not members of this Committee may attend and participate in Committee discussions. Since sometimes more than a quorum of the Board may be in attendance, to comply with the Brown Act, this Committee meeting also is noticed as a Special Meeting of the Board.

To preserve the proper function of the Committee, only members officially assigned to this Committee are entitled to vote on any item before the Committee. This Committee only has the power to review items and make recommendations to the Board. Accordingly, this Committee cannot, and will not, take any final action that is binding on the Board or the Authority, even if a quorum of the Board is present.

PLEASE COMPLETE A "REQUEST TO SPEAK" FORM PRIOR TO THE COMMENCEMENT OF THE MEETING AND SUBMIT IT TO THE AUTHORITY CLERK. *PLEASE REVIEW THE POLICY FOR PUBLIC PARTICIPATION IN BOARD AND BOARD COMMITTEE MEETINGS (PUBLIC COMMENT) LOCATED AT THE END OF THE AGENDA.* 

**Board Members** 

Robert H. Gleason Board Chair

> David Alvarez C. April Boling Greg Cox Jim Desmond Lloyd B. Hubbs Jim Janney Paul Robinson Mary Sessom

**Ex-Officio Board Members** 

Laurie Berman Eraina Ortega Col. Jason G. Woodworth

> President / CEO Thella F. Bowens

# CALL TO ORDER

# PLEDGE OF ALLEGIANCE

#### ROLL CALL

Board

Board Members:	Alvarez, Berman (Ex-Officio), Boling, Cox, Desmond,
	Gleason (Chair), Hubbs, Janney, Ortega (Ex-Officio),
	Robinson, Sessom, Woodworth (Ex-Officio)

## **Executive Committee**

Committee Members: Gleason (Chair), Hubbs, Robinson

#### Finance Committee

Committee Members: Alvarez, Boling (Chair), Cox, Janney, Sessom

## **NON-AGENDA PUBLIC COMMENT**

Non-Agenda Public Comment is reserved for members of the public wishing to address the Committee on matters for which another opportunity to speak **is not provided on the Agenda**, and which is within the jurisdiction of the Committee. Please submit a completed speaker slip to the Authority Clerk. *Each individual speaker is limited to three (3) minutes. Applicants, groups and jurisdictions referring items to the Board for action are limited to five (5) minutes.* 

**Note:** Persons wishing to speak on specific items should reserve their comments until the specific item is taken up by the Board.

## **BOARD BUSINESS:**

- 1. APPOINTMENT OF EXECUTIVE COMMITTEE MEMBERS AND ELECTION OF THE VICE CHAIR OF THE BOARD:
- 2. APPOINTMENTS TO BOARD COMMITTEES, LIAISON POSITIONS, OTHER REPRESENTATIVE AND ALTERNATE POSITIONS: The Board is requested to make appointments. RECOMMENDATION: Adopt Resolution No. 2016-0005, making appointments to Board committees, liaison positions, the SANDAG Transportation Committee, and the World Trade Center Board.

(Corporate Services: Tony R. Russell, Director/Authority Clerk)

## NEW BUSINESS

3. APPROVAL OF MINUTES: RECOMMENDATION: Approve the minutes of the January 11, 2016 regular meeting.

## FINANCE COMMITTEE NEW BUSINESS

- 4. REVIEW OF THE UNAUDITED FINANCIAL STATEMENTS FOR THE SIX MONTHS ENDED DECEMBER 31, 2015: RECOMMENDATION: Accept the report. Presented by Kathy Kiefer, Senior Director, Finance & Asset Management
- REVIEW OF THE AUTHORITY'S INVESTMENT REPORT AS OF DECEMBER 31, 2015: RECOMMENDATION: Accept the report. Presented by Geoff Bryant, Manager, Airport Finance

# EXECUTIVE COMMITTEE NEW BUSINESS

6. PRE-APPROVAL OF TRAVEL REQUESTS AND APPROVAL OF BUSINESS AND TRAVEL EXPENSE REIMBURSEMENT REQUESTS FOR BOARD MEMBERS, THE PRESIDENT/CEO, THE CHIEF AUDITOR AND GENERAL COUNSEL:

RECOMMENDATION: Pre-approve travel requests and approve business and travel expense reimbursement requests.

Presented by Tony R. Russell, Director, Corporate & Information Governance/Authority Clerk

# <u>REVIEW OF FUTURE AGENDAS</u>

7. REVIEW OF THE DRAFT AGENDA FOR THE FEBRUARY 18, 2016 BOARD MEETING:

Presented by: Thella F. Bowens, President/CEO

8. REVIEW OF THE DRAFT AGENDA FOR THE FEBRUARY 18, 2016 AIRPORT LAND USE COMMISSION MEETING: Presented by: Thella F. Bowens, President/CEO

## CLOSED SESSION

9. PUBLIC EMPLOYEE EMPLOYMENT: Cal. Gov. Code §54957 Title: General Counsel Special Board and Executive/Finance Committee Agenda Monday, February 8, 2016 Page 4 of 4

### **NON-AGENDA PUBLIC COMMENT**

Non-Agenda Public Comment is reserved for members of the public wishing to address the Committee on matters for which another opportunity to speak **is not provided on the Agenda**, and which is within the jurisdiction of the Committee. Please submit a completed speaker slip to the Authority Clerk. *Each individual speaker is limited to three (3) minutes. Applicants, groups and jurisdictions referring items to the Board for action are limited to five (5) minutes.* 

**Note:** Persons wishing to speak on specific items should reserve their comments until the specific item is taken up by the Board.

#### **COMMITTEE MEMBER COMMENTS**

**ADJOURNMENT** 

## Policy for Public Participation in Board, Airport Land Use Commission (ALUC), and Committee Meetings (Public Comment)

- Persons wishing to address the Board, ALUC, and Committees shall complete a "Request to Speak" form prior to the announcement of that portion of the agenda containing the item to be addressed (e.g., Public Comment and General Items). Failure to complete a form shall not preclude testimony, if permission to address the Board is granted by the Chair.
- 2) The Public Comment period at the beginning of the agenda is limited to eighteen (18) minutes and is reserved for persons wishing to address the Board, ALUC, or Committee on any matter for which another opportunity to speak is not provided on the Agenda, and on matters that are within the jurisdiction of the Board. A second Public Comment period is reserved for general public comment later in the meeting for those who were not heard during the first Public Comment period.
- 3) Persons wishing to speak on a specific item listed on the agenda will be afforded an opportunity to speak during the presentation of that individual item. Persons wishing to speak on a specific item should reserve their comments until the item is taken up by the Board, ALUC or Committee. Public comment on a specific item is limited to twenty (20) minutes ten (10) minutes for those in favor and ten (10) minutes for those in opposition of an item. Each individual speaker will be allowed three (3) minutes, and applicants and groups will be allowed five (5) minutes.
- 4) If many persons have indicated a desire to address the Board, ALUC or Committees on the same issue, then the Chair may suggest that these persons consolidate their respective testimonies. Testimony by members of the public on any item shall be limited to three (3) minutes per individual speaker and five (5) minutes for applicants, groups and referring jurisdictions.
- 5) Pursuant to Authority Policy 1.33 (8), recognized groups must register with the Authority Clerk prior to the meeting.
- 6) After a public hearing or the Public Comment portion of the meeting has been closed, no person shall address the Board, ALUC, and Committees without first obtaining permission to do so.

#### **Additional Meeting Information**

**NOTE:** This information is available in alternative formats upon request. To request an Agenda in an alternative format, or to request a sign language or oral interpreter, or an Assistive Listening Device (ALD) for the meeting, please telephone the Authority Clerk's Office at (619) 400-2400 at least three (3) working days prior to the meeting to ensure availability.

For your convenience, the agenda is also available to you on our website at <u>www.san.org</u>.

For those planning to attend the Board meeting, parking is available in the public parking lot located directly in front of the Commuter Terminal. Bring your ticket to the third floor receptionist for validation.

You may also reach the Commuter Terminal by using public transit via the San Diego MTS system, Route 992. For route and fare information, please call the San Diego MTS at (619) 233-3004 or 511.

UPCOMING MEETING SCHEDULE				
Date	Day	Time	Meeting Type	Location
March 7	Monday	9:00 a.m.	Regular	Board Room



# SAN DIEGO COUNTY REGIONAL AIRPORT AUTHORITY **STAFF REPORT**

Item No. **2** 

Meeting Date: FEBRUARY 8, 2016

Subject:

# Appointments to Board Committees, Liaison Positions, Other Representative and Alternate Positions

#### Recommendation:

Adopt Resolution No. 2016-0005, making appointments to Board committees, liaison positions, the SANDAG Transportation Committee, and the World Trade Center Board.

#### Background/Justification:

Authority Policy 1.20 establishes a policy for the formation of committees of and for the Board. Authority Policy 1.50 (5)(c), "Standing Board Committees", establishes four Board standing committees.

Pursuant to California Code Regulation Section 18705.5, *Materiality Standard: Economic Interest in Personal Finances*, the Authority is now required to post on its website, an F.P.P.C. Form 806 (See Exhibit A), listing all paid appointed positions on boards, committees, or commissions of a public agency, prior to the appointments being made.

Pursuant to Authority Policy 1.50(5)(b), the Board must appoint a representative to the San Diego Association of Governments (SANDAG) Transportation Committee. The Board additionally appoints a representative and alternate to the World Trade Center Board.

Most committee terms are due to expire in February 2014. It is recommended that the Board appoint or re-appoint members to the Board's committees, liaisons positions, and representatives and alternates to the SANDAG Transportation Committee, and the World Trade Center Board for one-year terms.

The responsibilities of the SANDAG Transportation Committee and World Trade Center Board are as follows:

<u>SANDAG Transportation Committee</u> - The Transportation Committee advises the SANDAG Board of Directors on major policy-level matters related to transportation. This Committee assists in the preparation of the Regional Transportation Plan (RTP) and other regional transportation planning and programming efforts. It provides oversight for the major highway, transit, regional arterial, and regional bikeway projects funded under the Regional Transportation Improvement Program, including the *TransNet* Program of Projects. Areas of interest include project schedules, costs, and scope. <u>World Trade Center</u> – The San Diego World Trade Center was established in 1994 to serve the growing needs of San Diego businesses, and is an international business organization licensed by the World Trade Center Association in New York, WTCA. Members include businesses or organizations involved in world trade. The World Trade Center San Diego is a private-public partnership, with the City of San Diego, the San Diego Unified Port District and the San Diego County Regional Airport Authority coholding the license to operate.

#### Fiscal Impact:

Legislation limits compensation for Board Members to \$200 per day of service, with a maximum of eight (8) days per month. Adequate funds for Board Member compensation are included in the Authority Board Department adopted FY 2014 and conceptually approved FY 2015 Operating Expense Budgets.

#### Authority Strategies:

This item supports one or more of the Authority Strategies, as follows:

Community	Customer	Employee	Financial	Operations
Strategy	Strategy	Strategy	Strategy	Strategy

#### Environmental Review:

- A. This Board action is not a project that would have a significant effect on the environment as defined by the California Environmental Quality Act (CEQA), as amended. 14 Cal. Code Regs. §15378. This Board action is not a "project" subject to CEQA. Pub. Res. Code §21065.
- B. California Coastal Act Review: This Board action is not a "development" as defined by the California Coastal Act. Pub. Res. Code §30106.

#### Application of Inclusionary Policies:

Not Applicable.

#### Prepared by:

TONY RUSSELL DIRECTOR, CORPORATE SERVICES/AUTHORITY CLERK

# Exhibit A

# Agency Report of: Public Official Appointments

# A Public Document

1. Agency Name						California Form	806
San Diego County Regiona	Airport Authority						
Division, Department, or Reg	ion (If Applicable)	1				For Official	Use Only
Designated Agency Contact	Name, Title)	1					
Tony R. Russell, Dir. Corpo	rate & Information Governance/Authority Clerk						
Area Code/Phone Number	E-mail	-				Date Posted:	
		Page	1	of	2	2/08/	16
(619)400-2550	trussell@san.org					(Month, Da	y, Year)

### 2. Appointments

Agency Boards and Commissions	Name of Appointed Person	Appt Date and Length of Term	Per Meeting/Annual Salary/Stipend
	Name <u>Alvarez, David</u> (Last, First) Alternate, if any <u>See attached</u> (Last, First)	<ul> <li><u>2</u> / <u>8</u> / <u>16</u> Appt Date</li> <li><u>1 Year</u> Length of Term</li> </ul>	▶ Per Meeting: \$       200.00         ▶ Estimated Annual:         □ \$0-\$1,000       \$2,001-\$3,000         □ \$1,001-\$2,000       \$19,200         Other
	Name Boling, April (Last, First) Alternate, if any See attached (Last, First)	▶ <u>2 / 8 / 16</u> <u>Appt Date</u> <u>1 Year</u> <u>Length of Term</u>	▶ Per Meeting: \$       200.00         ▶ Estimated Annual:         □ \$0-\$1,000       \$2,001-\$3,000         □ \$1,001-\$2,000       \$19,200         Other
	Name <u>Cox, Greg</u> (Last, First) Alternate, if any <u>See attached</u> (Last, First)	<ul> <li>2 / 8 / 16 <i>Appt Date</i> </li> <li>1 Year         Length of Term     </li> </ul>	▶ Per Meeting: \$       200.00         ▶ Estimated Annual:         □ \$0-\$1,000       \$2,001-\$3,000         □ \$1,001-\$2,000       \$19,200         Other
	►Name <u>Jim Desmond</u> (Last, First) Alternate, if any <u>See attached</u> (Last, First)	<ul> <li>2 / 8 / 16 Appt Date     </li> <li>1 Year         Length of Term     </li> </ul>	▶ Per Meeting: \$       200.00         ▶ Estimated Annual:         □ \$0-\$1,000       \$2,001-\$3,000         □ \$1,001-\$2,000       \$19,200         Other

# 3. Verification

I have read and understand FPPC Regulation 18705.5. I have verified that the appointment and information identified above is true to the best of my information and belief.

 Tony R. Russell
 Authority Clerk
 2/8/16

 Signature of Agency Head or Designee
 Print Name
 Title
 (Month, Day, Year)

Comment:.

# Agency Report of: Public Official Appointments



This form is used to report additional compensation that officials receive when appointing themselves to positions on committees, boards or commissions of a public agency, special district, and joint powers agency or authority. For example, a city councilmember may be appointed to serve as the city's representative on a joint powers insurance authority or a metropolitan planning organization or mayor. (Regulation 18705.5, amended 03.2012)

Each agency must post on its website a single Form 806 which lists all the paid appointed positions. When there is a change in compensation or a new appointment, the Form 806 is updated to reflect the change. The form must be updated promptly as changes occur.

#### **Initial Agency Posting**

As soon as possible, each agency should prepare a Form 806 identifying all of the current paid appointments to other governmental agencies. Thereafter, the form may be amended to include the future appointments.

#### Instructions

This form must be posted prior to a vote (or consent item) to appoint a governing board member to a paid position on another agency.

#### Part 1. Agency Identification

Identify the agency name and information on who should be contacted for information.

#### Part 2. Appointments

Identify the name of the other agency, board or commission. List the name of the official, and an alternate, if any.

List the appointment date and the length of term the agency official will serve. Disclose the stipend provided per meeting and the estimated annual payment. The annual salary is an estimate as it will likely vary depending on the number of meetings. It is not necessary to revise the estimate at the end of the calendar year.

#### Part 3. Verification

The agency head or his/her designee must sign the verification.

#### Frequently Asked Questions (FAQs)

1. When does an agency need to complete the Form 806?

A Form 806 is required when an agency's board members vote on an appointment for a board member to serve on another governmental agency and pay is provided.

2. The city council votes to serve as the city's housing authority, a separate entity. Will the Form 806 be required?

If the council members receive an additional compensation for serving on the housing authority, the Form 806 is required. If there is no payment, the Form 806 is not required. 3. Are appointments made by a governing board to appoint one of its members to serve as an officer of that board for additional pay (e.g. mayor) required to be disclosed on Form 806?

California

Form

A Public Document

Yes. Regulation 18705.5 permits voting on your own appointment to position of mayor as well as other boards and commissions so long as proper disclosure on the Form 806 is made. This exception and disclosure apply to agencies with governing boards that are elected or appointed.

4. In determining the salary, must the agency include mileage reimbursements, travel payments, health benefits, and other compensation?

No. The FPPC regulation only requires the reporting of the stipend or salary.

5. Which agency must post the Form 806?

The agency that is voting to appoint a public official must post the Form 806 on its website. The agency that the official will serve as a member is not required to post the Form 806. The form is not sent to the FPPC.

6. When must the Form 806 be amended?

The Form 806 should be amended promptly upon any of the following circumstances: (1) the number of scheduled meetings is changed, (2) there is a change in the compensation paid to the members, or (3) there is a change in membership on the board or commission.

7. When a body meets irregularly, how should the annual compensation be estimated?

The agency should estimate compensation using the highest number of meetings.

8. In 2013 our agency will have a new appointment to a new agency. How is the Form 806 updated?

Before the agency votes on the appointment, the agency should update the Form 806 and identify the other governmental entity's name. If known, also include other information such as the number of meetings and stipend. As long as that information is posted prior to a vote of the governing board on an appointment, the agency is in compliance with Regulation 18705.5. Following the vote, the agency must update the form to identify the individual that will serve.

#### **Privacy Information Notice**

Information requested by the FPPC is used to administer and enforce the Political Reform Act. Failure to provide information may be a violation subject to penalties. All reports are public records available for inspection and reproduction. Direct questions to FPPC's General Counsel. Fair Political Practices Commission, 428 J Street, Ste. 620, Sacramento, CA 95814.

# Agency Report of: Public Official Appointments Continuation Sheet

California Form 806 A Public Document

Page 2 of 2

Date Po	. 2/08/16	
San Diego County Regional Airport Authority	(Month, Day, Yea	ır)

#### 2. Appointments

Agency Boards and Commissions	Name of Appointed Person	Appt Date and Length of Term	Per Meeting/Annual Salary/Stipend
	►Name Gleason, Robert H. (Last, First) Alternate, if any Gee attached (Last, First)	<ul> <li>2 / 8 / 16 Appt Date     </li> <li>1 Year         Length of Term     </li> </ul>	▶ Per Meeting: \$       200.00         ▶ Estimated Annual:         □ \$0-\$1,000       \$2,001-\$3,000         □ \$1,001-\$2,000       \$19,200         ○ \$1,001-\$2,000       Other
	►Name Hubbs, Lloyd (Last, First) Alternate, if any See attached (Last, First)	<ul> <li>2 / 8 / 16 Appt Date</li> <li>1 Year Length of Term</li> </ul>	▶ Per Meeting: \$       200.00         ▶ Estimated Annual:         □ \$0-\$1,000       \$2,001-\$3,000         □ \$1,001-\$2,000       \$19,200         Other
	Name Janney, Jim (Last, First) Alternate, if any See attached (Last, First)	<ul> <li>2 / 8 / 16 Appt Date     </li> <li>1 Year         Length of Term     </li> </ul>	▶ Per Meeting: \$       200.00         ▶ Estimated Annual:         □ \$0-\$1,000       \$2,001-\$3,000         □ \$1,001-\$2,000       \$19,200         Other
	Name Robinson, Paul (Last, First) Alternate, if any See attached (Last, First)	<ul> <li>2 / 8 / 16 Appt Date     </li> <li>1 Year         Length of Term     </li> </ul>	▶ Per Meeting: \$200.00         ▶ Estimated Annual:         □ \$0-\$1,000       □ \$2,001-\$3,000         □ \$1,001-\$2,000       ☑ 19,200         Other
	Name <u>Sessom, Mary</u> (Last, First) Alternate, if any <u>See attached</u> (Last, First)	▶ <u>2 / 8 / 16</u> <u>Appt Date</u> ▶ <u>1 Year</u> <u>Length of Term</u>	▶ Per Meeting: \$       200.00         ▶ Estimated Annual:         □ \$0-\$1,000       \$2,001-\$3,000         □ \$1,001-\$2,000       \$19,200         Other
	Name	Appt Date	<ul> <li>▶ Per Meeting: \$</li> <li>▶ Estimated Annual:</li> <li>□ \$0-\$1,000</li> <li>□ \$2,001-\$3,000</li> <li>□ \$1,001-\$2,000</li> <li>□</li> <li>Other</li> </ul>

#### RESOLUTION NO. 2016-0005

A RESOLUTION OF THE BOARD OF THE SAN DIEGO COUNTY REGIONAL AIRPORT AUTHORITY MAKING APPOINTMENTS TO BOARD COMMITTEES, LIAISON POSITIONS, THE SANDAG TRANSPORTATION COMMITTEE, AND THE WORLD TRADE CENTER BOARD

WHEREAS, Authority Policy Section 1.20 establishes a policy for the formation of committees of and for the Board and Authority Policy Section 1.50 (5)(c) establishes certain Board committees; and

WHEREAS, the Board wishes to appoint or re-appoint members to Board committees, liaison positions, and representatives and alternates to the SANDAG Transportation Committee and the San Diego World Trade Center Board; and

WHEREAS, pursuant to California Code Regulation Section 18705.5, *Materiality Standard: Economic Interest in Personal Finances*, the Authority is now required to post on its website F.P.P.C.Form 806, listing all the paid appointed positions on boards, committees, or commissions of a public agency; and

WHEREAS, in accordance with the requirements of the California Code of Regulations §18705.5, F.P.P.C.Form 806 outlining the appointments to boards, commissions, and committees, was posted on the Authority website with the staff report; and

NOW, THEREFORE, BE IT RESOLVED that the Board hereby approves the appointments listed in "Attachment A" to the Board's standing committees, liaison positions, and representatives and alternates to the SANDAG Transportation Committee and the World Trade Center Board.

BE IT FURTHER RESOLVED that the Board finds that this Board action is not a "project" as defined by the California Environmental Quality Act (CEQA), Pub. Res. Code §21065; and is not a "development" as defined by the California Coastal Act, Pub. Res. Code §30106. Resolution No. 2016-0005 Page 2 of 2

PASSED, ADOPTED, AND APPROVED by the Board of the San Diego County Regional Airport Authority at a special meeting this 8<sup>th</sup> day of February, 2016, by the following vote:

- AYES: Board Members:
- NOES: Board Members:
- ABSENT: Board Members:

ATTEST:

TONY R. RUSSELL DIRECTOR, CORPORATE & INFORMATION GOVERNANCE/ AUTHORITY CLERK

APPROVED AS TO FORM:

BRETON K. LOBNER GENERAL COUNSEL

# San Diego County Regional Airport Authority Board Committee, Liaison and Representative Appointments STANDING COMMITTEES

Executive Committee			
	Hold Monthly Meetings		
Name	Appointed	Term Expiration	
Robert H. Gleason (Chair)	February 2012		
Paul Robinson (Vice Chair)	February 2016	February 2017	
Jim Janney	February 2016	February 2017	
	Finance Committee		
April Boling (Chair)	February 2016	February 2017	
Greg Cox (Vice-Chair)	February 2016	February 2017	
David Alvarez	February 2016	February 2017	
Jim Janney	February 2016	February 2017	
Mary Sessom	February 2016	February 2017	
	Audit Committee		
	Hold Quarterly Meetings		
Name	Appointed	Term Expiration	
Paul Robinson (Chair)	February 2016	February 2017	
Lloyd Hubbs (Vice Chair)	February 2016	February 2017	
Robert H. Gleason	February 2016	February 2017	
Mary Sessom	February 2016	February 2017	
Andrew Hollingworth*	July 2013	June 2016	
Jack Van Sambeek*	July 2015	June 2018	
Don Tartre*	July 2014	June 2017	
*Public Members Added Pursuant to SB 10			
Exec	utive Personnel and Compensation Com	mittee	
	Hold Quarterly Meetings		
Name	Appointed	Term Expiration	
Jim Desmond (Chair)	February 2016	February 2017	
Mary Sessom (Vice Chair)	February 2016	February 2017	
April Boling	February 2016	February 2017	
Greg Cox	February 2016	February 2017	
Lloyd Hubbs	February 2016	February 2017	
Capit	tal Improvement Program Oversight Com	mittee	
	Hold Quarterly Meetings		
<u>Name</u>	<u>Appointed</u>	Term Expiration	
Lloyd Hubbs (Chair)	February 2016	February 2017	
David Alvarez (Vice Chair)	February 2016	February 2017	
Robert H. Gleason	February 2016	February 2017	
Jim Janney	February 2016	February 2017	
Paul Robinson	February 2016	February 2017	

# **REPRESENTATIVES (EXTERNAL)**

	SANDAG Transportation Committee			
Name	<u>Appointed</u>	Term Expiration		
Jim Janney (Primary)	February 2016	February 2017		
April Boling (Alternate)	February 2016	February 2017		
World Trade Center				
Name	<u>Appointed</u>	Term Expiration		
Robert H. Gleason	February 2016	February 2017		

# **REPRESENTATIVES (INTERNAL)**

	Authority Advisory Committee	
<u>Name</u>	<u>Appointed</u>	Term Expiration
Paul Robinson (Primary)	February 2016	February 2017
April Boling (Alternate)	February 2016	February 2017

	Art Advisory Committee	
Name	<u>Appointed</u>	Term Expiration
Robert H. Gleason	February 2016	February 2017

# LIAISONS

Military Affairs				
Name	<u>Appointed</u>	Term Expiration		
Col. Woodworth	February 2016	February 2017		
	Port			
Name	<u>Appointed</u>	Term Expiration		
Robert H. Gleason	February 2016	February 2017		
April Boling	February 2016	February 2017		
Greg Cox	February 2016	February 2017		
Paul Robinson	February 2016	February 2017		
	Caltrans			
<u>Name</u>				
Laurie Berman	February 2016	February 2017		
	Inter-Governmental Affairs			
Name	<u>Appointed</u>	Term Expiration		
Greg Cox	February 2016	February 2017		
Airport Land Use Compatibility Plan for San Diego International Airport				
Name	<u>Appointed</u>	Term Expiration		
Jim Janney	February 2016	February 2017		

# **ITEM 3**

#### DRAFT SAN DIEGO COUNTY REGIONAL AIRPORT AUTHORITY EXECUTIVE AND FINANCE COMMITTEE MEETING MINUTES MONDAY, JANUARY 11, 2016 SAN DIEGO INTERNATIONAL AIRPORT BOARD ROOM

#### CALL TO ORDER:

Chair Gleason called the Executive and Finance Committee and Special Board meeting to order at 9:01 a.m., on Monday, January 11, 2016, in the Board Room of the San Diego International Airport, Administration Building, 3225 N. Harbor Drive, San Diego, CA 92101.

**PLEDGE OF ALLEGIANCE:** Board Member Cox led the Pledge of Allegiance.

#### ROLL CALL:

#### **Executive Committee**

Present: Committee Members: Gleason, Hubbs, Robinson

Absent: Committee Members: None

#### Finance Committee

- Present: Committee Members: Alvarez, Boling, Cox, Janney
- Absent: Committee Members: Sessom
- Also Present: Angela Shafer-Payne, Vice President, Operations; Breton K. Lobner, General Counsel; Tony R. Russell, Director, Corporate and Information Governance/Authority Clerk; Linda Gehlken, Assistant Authority Clerk I

#### NON-AGENDA PUBLIC COMMENT: None

#### NEW BUSINESS

1. APPROVAL OF MINUTES: RECOMMENDATION: Approve the minutes of the December 7, 2015, regular meeting.

ACTION: Moved by Board Member Robinson and seconded by Board Member Hubbs to approve staff's recommendation. Motion carried unanimously.

#### FINANCE COMMITTEE NEW BUSINESS

# 2. REVIEW OF THE UNAUDITED FINANCIAL STATEMENTS FOR THE FIVE MONTHS ENDED NOVEMBER 30, 2015:

Scott Brickner, Vice President, Finance & Asset Management/Treasurer, and Kathy Kiefer, Senior Director, Finance & Asset Management, provided a presentation on the Unaudited Financial Statements for the Five Months Ended November 30, 2015, which included Revenue and Expenses (Unaudited) for the Month Ended November 2015; Gross Landing Weight Units; Enplanements; Car Rental License Fees; Total Terminal Concessions (Includes Cost Recovery); Parking Revenue; Operating Revenues for the Month Ended November 30, 2015: Operating Expenses for the Month Ended November 30, 2015; Financial Summary for the Month Ended November 30, 2015; Non-Operating Revenues and Expenses for the Month Ended November 30, 2015; Monthly Operating Revenue (Unaudited); Operating Revenues for the Five Months Ended November 30, 2015 (Unaudited); Monthly Operating Expenses (Unaudited); Monthly Operating Expenses for the Five Months Ended November 30, 2015 (Unaudited); Financial Summary for the Five Months Ended November 30, 2015 (Unaudited); Non-Operating Revenues and Expenses for the Five Months Ended November 30, 2015 (Unaudited); and Statements of Net Position (Unaudited) November 30, 2015.

RECOMMENDATION: Accept the report.

# 3. REVIEW OF THE AUTHORITY'S INVESTMENT REPORT AS OF NOVEMBER 30, 2015:

Geoff Bryant, Manager, Airport Finance, provided a presentation on the Authority's Investment Report as of November 30, 2015, which included Total Portfolio Summary; Portfolio Composition by Security Type; Portfolio Composition by Credit Rating; Portfolio Composition by Maturity; Benchmark Comparison; Detail of Security Holdings As of November 30, 2015; Portfolio Investment Transactions from November 1, 2015 to November 30, 2015; Bond Proceeds Summary; and Bond Proceeds Investment Transactions from November 1, 2015 to November 30, 2015.

RECOMMENDATION: Accept the report.

### EXECUTIVE COMMITTEE NEW BUSINESS

4. PRE-APPROVAL OF TRAVEL REQUESTS AND APPROVAL OF BUSINESS AND TRAVEL EXPENSE REIMBURSEMENT REQUESTS FOR BOARD MEMBERS, THE PRESIDENT/CEO, THE CHIEF AUDITOR AND GENERAL COUNSEL: RECOMMENDATION: Pre-approve travel requests and approve business and travel expense reimbursement requests.

ACTION: Moved by Board Member Robinson and seconded by Board Member Hubbs to approve staff's recommendation. Motion carried unanimously.

#### **REVIEW OF FUTURE AGENDAS**

#### 5. REVIEW OF THE DRAFT AGENDA FOR THE JANUARY 21, 2016, BOARD MEETING:

Angela Shafer-Payne, Vice President, Operations, provided an overview of the draft agenda for the January 21, 2016 Board Meeting.

6. REVIEW OF THE DRAFT AGENDA FOR THE JANUARY 21, 2016, AIRPORT LAND USE COMMISSION MEETING:

Angela Shafer-Payne, Vice President, Operations, provided an overview of the draft agenda for the January 21, 2016 Airport Land Use Commission Meeting.

#### ACTION: Moved by Board Member Robinson and seconded by Board Member Hubbs to approve the Board and ALUC agendas as presented. Motion carried unanimously.

#### **COMMITTEE MEMBER COMMENTS:**

In response to Chair Gleason's request for an overview of the planned activities related to the opening of the Rental Car Center, Diana Lucero, Director, Vision, Voice & Engagement, provided the information.

Chair Gleason announced that Board Officers to the Executive Committee and new Committee assignments will be made in February and encouraged Board Members to let him know if they have any requests.

#### ADJOURNMENT:

The meeting was adjourned at 9:40 a.m. The next meeting of the Executive and Finance Committee will be held on Monday, February 8, 2016, at 9:00 a.m. in the Board Room at the San Diego International Airport, Administration Building, 3225 N. Harbor Drive, San Diego, CA 92101.

APPROVED BY A MOTION OF THE EXECUTIVE COMMITTEE OF THE SAN DIEGO COUNTY REGIONAL AIRPORT AUTHORITY THIS 8<sup>th</sup> DAY OF FEBRUARY, 2016.

> TONY R. RUSSELL DIRECTOR, CORPORATE & INFORMATION GOVERNANCE/ AUTHORITY CLERK

APPROVED AS TO FORM:

BRETON K. LOBNER GENERAL COUNSEL

# **ITEM 4**

#### SAN DIEGO COUNTY REGIONAL AIRPORT AUTHORITY Statements of Net Position as of December 31, 2015 (Unaudited)

#### ASSETS

	Dece	ember
	2015	2014
Current assets:		
Cash and investments <sup>(1)</sup>	\$ 68,594,638	\$ 68,374,617
Tenant lease receivable, net of allowance		
of 2015: (\$182,983) and 2014: (\$53,737)	6,479,963	7,503,167
Grants receivable	7,452,259	2,394,191
Notes receivable-current portion	1,608,986	1,528,512
Prepaid expenses and other current assets Total current assets	7,539,264	10,830,065
Total current assets	91,675,110	90,630,552
Cash designated for capital projects and other $^{(1)}$	35,929,255	19,322,981
Restricted assets:		
Cash and investments:		
Bonds reserve <sup>(1)</sup>	61,166,089	59,037,143
Passenger facility charges and interest unapplied <sup>(1)</sup>	63,317,315	55,859,714
Customer facility charges and interest unapplied <sup>(1)</sup>	42,225,034	
Commercial paper reserve <sup>(1)</sup>	42,220,004	44,451,115
SBD Bond Guarantee <sup>(1)</sup>	-	-
Bond proceeds held by trustee <sup>(1)</sup>	4,000,000	4,000,000
	226,805,583	407,144,101
Commercial paper interest held by trustee <sup>(1)</sup> Passenger facility charges receivable	-	(1)
Customer facility charges receivable	3,536,214 3,135,573	3,506,831
OCIP insurance reserve	4,273,585	3,339,981
Total restricted assets	408,459,393	<u>4,683,296</u> <b>582,022,180</b>
		001,022,100
Noncurrent assets:		
Capital assets:		
Land and land improvements	83,598,180	71,081,846
Runways, roads and parking lots	590,461,113	570,130,501
Buildings and structures	1,117,190,320	1,042,883,495
Machinery and equipment	38,942,291	14,230,170
Vehicles	14,542,052	5,520,387
Office furniture and equipment	32,353,138	32,372,021
Works of art	8,103,463	2,628,973
Construction-in-progress	428,710,868	351,314,323
Loop commulated depresention	2,313,901,425	2,090,161,716
Less accumulated depreciation Total capital assets, net	(772,687,024)	(696,777,487)
Total Capital assets, fiet	1,541,214,401	1,393,384,229
Other assets:		
Notes receivable - long-term portion	35,961,524	37,613,382
Investments-long-term portion <sup>(1)</sup>	95,700,722	83,599,958
Net pension asset	-	6,618,620
Security deposit	349,943	500,367
Total other assets	132,012,189	128,332,327
Deferred outflows of resources:		
Deferred pension contributions	5,852,753	
Total assets and deferred outflows of resources	\$ 2,215,143,101	\$ 2,213,692,269

<sup>(1)</sup> Total cash and investments, \$597,738,637 for 2015 and \$741,789,628 for 2014

#### SAN DIEGO COUNTY REGIONAL AIRPORT AUTHORITY Statements of Net Position as of December 31, 2015 (Unaudited)

#### LIABILITIES AND NET POSITION

Deposits and other current liabilities       5         Total current liabilities       5         Current liabilities - payable from restricted assets:       1         Current portion of long-term debt       1         Accrued interest on bonds       3         and commercial paper       3	15	
Accounts payable and accrued liabilities       \$ 5-         Deposits and other current liabilities       5-         Total current liabilities       5-         Current liabilities - payable from restricted assets:       5-         Current portion of long-term debt       1         Accrued interest on bonds       3-         and commercial paper       3-	10	2014
Deposits and other current liabilities       5         Total current liabilities       5         Current liabilities - payable from restricted assets:       1         Current portion of long-term debt       1         Accrued interest on bonds       3         and commercial paper       3		
Total current liabilities51Current liabilities - payable from restricted assets: Current portion of long-term debt1Accrued interest on bonds and commercial paper33	4,399,683 \$	65,393,304
Current liabilities - payable from restricted assets:         Current portion of long-term debt       1         Accrued interest on bonds       3         and commercial paper       3	4,782,147	4,403,546
Current portion of long-term debt1Accrued interest on bonds33and commercial paper33	9,181,830	69,796,850
Accrued interest on bonds and commercial paper3		
and commercial paper 33	1,090,000	10,695,000
Total liabilities payable from restricted assets 4	2,953,805	33,150,555
	4,043,805	43,845,555
Long-term liabilities:		
Revolving line of credit and commercial paper payable 38	8,705,000	44,884,000
Other long-term liabilities	6,023,560	12,846,009
Long term debt - bonds net of amortized premium 1,29	3,866,628	1,309,242,098
	8,595,188	1,366,972,107
Total liabilities 1,44	1,820,823	1,480,614,512
Deferred inflows of resources:		
	8,167,978	-
Total liabilities and deferred inflows of resources \$ 1,44	9,988,801 \$	1,480,614,512
Net Position:		
Invested in capital assets, net of related debt 41	6,477,795	427,345,719
	1,285,636	174,890,997
Unrestricted:	·	· · ·
Designated 3	5,929,255	25,113,655
Undesignated 13	1,461,613	105,727,389
Total Net Position \$ 76	5,154,299 \$	733,077,760

.

#### SAN DIEGO COUNTY REGIONAL AIRPORT AUTHORITY Statements of Revenues, Expenses, and Changes in Net Position For the Month Ended December 31, 2015 (Unaudited)

			Variance		
	Budget	Actual	Favorable (Unfavorable)	%	Prior
Operating revenues:	Pungot	Actual	(ontavorable)	Change	Year
Aviation revenue:					
Landing fees	\$ 2,077,169	\$ 1,729,157	\$ (348,012)	/17\0/	<b>• • • • • • •</b>
Aircraft parking Fees	239,608	226,046	(13,562)	(17)%	\$ 1,945,647
Building rentals	4,435,359	3,933,814	(501,545)	(6)% (14)%	208,911
Security surcharge	2,307,068	1,512,807	(794,261)	(11)%	4,193,681
CUPPS Support Charges	100,544	100,545	(704,201)	(34)%	2,210,829
Other aviation revenue	130,777	133,224	2,447	0% 2%	93,750
Terminal rent non-airline	119,291	105,568	(13,723)		132,718
Terminal concessions	1,780,366	1,906,591	126,225	(12)%	102,767
Rental car license fees	1,656,274	1,775,449	119,175	7% 7%	1,730,345
License fees other	392,749	335,760	(56,989)		1,536,414
Parking revenue	3,049,173	3,313,695	264,522	(15)%	411,466
Ground transportation permits and citations	356,405	426,682	70,277	9%	3,051,831
Ground rentals	1,000,324	1,014,004	13,680	20%	234,492
Grant reimbursements	24,800	24,730		1%	968,982
Other operating revenue	39,441	60,384	(70) 20,943	(0)%	24,800
Total operating revenues	17,709,348	16,598,456	(1,110,892)	53%	93,803
		10,000,400	(1,110,052)	(6)%	16,940,436
Operating expenses:					
Salaries and benefits	3,547,490	3,309,161	238,329	70/	0.000 7.40
Contractual services	3,023,223	2,771,521	251,702	7%	3,398,749
Safety and security	2,040,512	1,912,343	128,169	8%	2,565,141
Space rental	869,046	868,365	681	6%	1,932,914
Utilities	892,685	607,885	284,800	0%	868,507
Maintenance	1,154,429	1,666,388	(511,959)	32%	675,209
Equipment and systems	47,226	58,990	(11,764)	(44)%	1,279,758
Materials and supplies	34,326	76,297	(41,971)	(25)%	25,115
Insurance	110,207	78,592	31,615	(122)% 29%	34,586
Employee development and support	110,519	70,411	40,108	29% 36%	88,586
Business development	255,822	358,438	(102,616)		51,808
Equipment rentals and repairs	314,244	209,082	105,162	(40)%	340,995
Total operating expenses	12,399,729	11,987,473	412,256	33%	128,189
		(1)001,410	412,200	3%	11,389,557
Depreciation	6,811,176	6,811,176			0.005.005
Operating income (loss)	(1,501,557)	(2,200,193)	(698,636)	14710/	6,685,097
		(1,100,100)	(000,000)	(47)%	(1,134,218)
Nonoperating revenue (expenses):					
Passenger facility charges	2,719,392	2,580,242	(139,150)	(5)9/	0.404.404
Customer facility charges (Rental Car Center)	2,362,711	2,433,862	71,151	(5)%	2,431,424
Quieter Home Program	(276,889)	(355,704)	(78,815)	3%	2,273,792
Interest income	400,117	632,316	232,199	(28)%	(123,360)
BAB interest rebate	385,935	398,843	12,908	58%	533,321
Interest expense	(4,267,291)	(5,106,100)	(838,809)	-	386,351
Bond amortization cost	353,923	353,923	(000,000)	(20)%	(5,077,035)
Other nonoperating income (expenses)	(833)	(4,498)	(3,665)	0%	361,122
Nonoperating revenue, net	1,677,065	932,884	(744,181)	(44)%	440,090
Change in net position before capital grant contribution	175,508	(1,267,309)	(1,442,817)	(822)%	1,225,705
Capital grant contributions	15,000	225,284	210,284	1402%	<b>91,487</b> 155,784
Change in net position	\$ 190,508	\$ (1,042,025)	\$ (1,232,533)	647%	\$ 247,271
				/ / 4	<u><u><u> </u></u></u>

CN/sers/lgoodbod/AppData/Roaming/OpenTexhOTEdi/LEC\_ECMS/c9926727\[income statement Dec 15.stsr]OperationsFinal Mo Only

#### SAN DIEGO COUNTY REGIONAL AIRPORT AUTHORITY Statements of Revenues, Expenses, and Changes in Net Position For the Six Months Ended December 31, 2015 and 2014 (Unaudited)

		Pudaot	A sturl	Variance Favorable	%		Prior
Operating revenues:		Budget	Actual	(Unfavorable)	Change		Year
Avlation revenue:							
Landing fees	\$	12,420,656	\$ 12,446,586	\$ 25,930	0%	\$	11,948,431
Aircraft parking fees	•	1,437,651	1,360,797	(76,854)	(5)%	Ψ	1,370,983
Building rentals		26,610,552	26,399,355	(211,197)	(1)%		25,184,003
Security surcharge		13,842,405	13,043,457	(798,948)	(6)%		13,264,974
CUPPS Support Charges		603,264	603,270	6	0%		564,280
Other aviation revenue		793,207	804,460	11,253	1%		800,088
Terminal rent non-airline		712,950	366,578	(346,372)	(49)%		611,371
Terminal concessions		10,735,741	11,915,194	1,179,453	11%		10,813,794
Rental car license fees		12,597,497	13,017,893	420,396	3%		12,822,181
License fees other		2,348,352	2,210,200	(138,152)	(6)%		2,247,523
Parking revenue		19,928,969	22,024,187	2,095,218	11%		19,689,722
Ground transportation permits and citations		2,247,235	2,745,098	497,863	22%		1,645,838
Ground rentals		6,001,941	6,305,555	303,614	5%		5,544,532
Grant reimbursements		147,200	147,130	(70)	(0)%		147,130
Other operating revenue		236,652	375,824	139,172	59%		367,471
Total operating revenues		110,664,272	113,7.65,584	3,101,312	3%		107,022,321
Operating expenses:							
Salaries and benefits		21,861,784	20,719,592	1,142,192	5%		23,477,960
Contractual services		18,054,358	17,225,782	828,576	5%		14,654,220
Safety and security		12,585,143	11,740,240	844,903	7%		12,122,665
Space rental		5,214,234	5,153,688	60,546	1%		5,219,804
Utilities		6,443,868	6,058,633	385,235	6%		6,060,286
Maintenance		7,514,074	8,050,296	(536,222)	(7)%		6,508,963
Equipment and systems		265,807	270,087	(4,280)	(2)%		40,888
Materials and supplies		209,981	253,039	(43,058)	(21)%		196,739
Insurance		661,239	474,613	186,626	28%		531,518
Employee development and support		654,354	578,097	76,257	12%		398,188
Business development		1,424,842	922,924	50 <b>1</b> ,918	35%		1,291,270
Equipment rentals and repairs		1,889,087	1,328,035	561,052	30%		845,209
Total operating expenses		76,778,771	72,775,026	4,003,745	5%		71,347,710
Total operating revenues		110,664,272	113,765,584	3,101,312	3%		107,022,321
Total operating expenses		76,778,771	72,775,026	4,003,745	5%		71,347,710
Income from operations		33,885,501	40,990,558	7,105,057	21%	<del></del>	35,674,611
Depreciation		40,166,183	40,166,184	(1)	0%		39,942,289
Operating income (loss)		(6,280,682)	824,374	7,105,058	070		(4,267,678)
Nonoperating revenue (expenses): Passenger facility charges		18,679,874	10 000 700	100.040	10/		17
Customer facility charges (Rental Car Center)		16,237,328	18,806,722	126,848	1%		17,894,921
Quieter Home Program		(1,482,950)	16,724,541	487,213	3%		15,766,699
Interest income		2,496,694	(1,400,662) 3,106,591	82,288	6%		(1,209,454)
BAB interest rebate		2,315,610	2,328,099	609,897	24%		2,876,467
Interest expense		(25,543,699)	(29,316,850)	12,489 (3,773,151)	0% (15)%		2,318,107
Bond amortization		2,132,664	2,132,664	(0,770,101)			(31,658,810)
Other nonoperating income (expenses)		(5,000)	(1,573,195)	(1,568,195)	0%		2,175,494
Nonoperating revenue, net		14,830,521	10,807,910	(4,022,611)	(27)%		(210,013) 7,953,411
Change In net position before capital grant contributions	<b>.</b>	8,549,839	11,632,284	3,082,447	36%		3,685,733
Capital grant contributions		11,442,103	10,777,255	(664,848)	(6)%		2,375,598
Change in net position	\$	19,991,942	\$ 22,409,539	\$ 2,417,597	12%	\$	6,061,331

C:\Users\lgoodbad\AppDeta\Roaming\OpenTex\\OFEdi\EC\_ECMS\c9926727\lincome statement Dec 15.xisx.poard vers rev formal NO



,

#### San Diego County Regional Airport Authority Authority Detail Income Statement - Supplemental Schedule

Print Date: 1/13/2016 Print Time: 2:41:47PM Report ID: GL0012

## For the six months ended December 31, 2015

(Unaudited)

			Month to Date Variance Favorable	Variance	Prior Year			Year to Date Variance Favorable	Variance	Prior Year
	Budget	Actual	(Unfavorable)	Percent	Actual	Budget	Actual	(Unfavorable)	Percent	Actual
Landing Fees										
41112 - Landing Fees - Signatory	\$2,088,599	\$1,732,873	\$(355,726)	(17)	\$1,971,070	\$12,589,044	\$12,552,393	\$(36,651)	0	\$12,141,696
41113 - Landing Fee Rebate	(11,430)	(3,716)	7,714	67	(25,423)	(168,388)	(105,807)	62,581	37	(193,265)
Total Landing Fees	2,077,169	1,729,157	(348,012)	(17)	1,945,647	12,420,656	12,446,586	25,930	0	11,948,431
Aircraft Parking Fees										
41150 - Terminal Aircraft Parking	203,441	194,400	(9,042)	(4)	191,503	1,220,647	1,166,397	(54,250)	(4)	1,140,310
41155 - Remote Aircraft Parking	36,167	31,646	(4,521)	(12)	17,409	217,004	194,400	(22,604)	(10)	230,673
Total Aircraft Parking Fees	239,609	226,046	(13,563)	(6)	208,912	1,437,651	1,360,797	(76,854)	(5)	1,370,984
Building and Other Rents										
41210 - Terminal Rent	4,375,148	3,870,468	(504,680)	(12)	4,137,674	26,250,959	26,032,409	(218,550)	(1)	24,841,400
41215 - Federal Inspection Services	60,210	63,346	3,136	5	56,005	359,593	366,946	7,353	2	342,603
Total Building and Other Rents	4,435,359	3,933,814	(501,545)	(11)	4,193,678	26,610,552	26,399,355	(211,196)	(1)	25,184,003
Security Surcharge										
41310 - Airside Security Charges	563,217	378,854	(184,363)	(33)	548,035	3,379,300	3,190,259	(189,041)	(6)	3,288,210
41320 - Terminal Security Charge	1,743,851	1,133,953	(609,898)	(35)	1,662,794	10,463,105	9,853,198	(609,907)	(6)	9,976,764
Total Security Surcharge	2,307,068	1,512,807	(794,261)	(34)	2,210,829	13,842,405	13,043,457	(798,949)	(6)	13,264,974
CUPPS Support Charges										
41400 - CUPPS Support Charges	100,544	100,545	1	0	93,750	603,264	603,270	6	0	564,280
Total CUPPS Support Charges	100,544	100,545	1	0	93,750	603,264	603,270	6	0	564,280
Other Aviation Revenue										
43100 - Fuel Franchise Fees	11,826	14,273	2,447	21	13,767	79,501	90,754	11,252	14	86,382
43105 - New Capital Recovery	118,951	118,951	0	0	118,951	713,706	713,706	0	0	713,706
Total Other Aviation Revenue	130,777	133,224	2,447	2	132,718	793,207	804,460	11,252	1	800,088
Non-Airline Terminal Rents										
45010 - Terminal Rent - Non-Airline	119,291	105,568	(13,723)	(12)	102,767	712,950	366,578	(346,372)	(49)	611,371
Total Non-Airline Terminal Rents	119,291	105,568	(13,723)	(12)	102,767	712,950	366,578	(346,372)	(49)	611,371

## San Diego County Regional Airport Authority Authority Detail Income Statement - Supplemental Schedule

Print Date: 1/13/2016 Print Time: 2:41:47PM Report ID: GL0012

For the six months ended December 31, 2015

(Unaudited)

			Month to Date					Year to Date		
			Variance	Marianaa	<b>D</b> -1			Variance	Marianaa	
	Budget	Actual	Favorable (Unfavorable)	Variance Percent	Prior Year Actual	Budget	Actual	Favorable (Unfavorable)	Variance Percent	Prior Yea Actual
Concession Revenue										
45111 - Term Concessions-Food & Bev	\$717,720	\$808,940	\$91,219	13	\$704,133	\$4,298,327	\$4,967,416	\$669,088	16	\$4,324,717
45112 - Terminal Concessions - Retail	445,517	474,598	29,081	7	437,178	3,003,875	3,216,051	212,177	7	2,946,061
45113 - Term Concessions - Other	281,134	299,894	18,760	7	264,876	1,407,397	1,750,086	342,689	24	1,646,402
45114 - Term Concessions Space Rents	77,721	71,170	(6,551)	(8)	78,509	466,328	427,972	(38,355)	(8)	462,294
45115 - Term Concessions Cost Recovery	92,419	83,537	(8,882)	(10)	85,054	554,512	521,693	(32,819)	(6)	430,533
45116 - Rec Distr Center Cost Recovery	125,102	123,722	(1,380)	(1)	120,346	750,614	745,762	(4,852)	(1)	749,096
45117 - Concessions Marketing Program	40,753	44,730	3,977	10	40,249	254,688	286,214	31,525	12	254,691
45120 - Rental car license fees	1,656,274	1,775,449	119,174	7	1,536,414	12,597,497	13,017,893	420,396	3	12,822,181
45130 - License Fees - Other	392,749	335,760	(56,989)	(15)	411,466	2,348,352	2,210,200	(138,152)	(6)	2,247,523
Total Concession Revenue	3,829,390	4,017,800	188,410	5	3,678,226	25,681,590	27,143,287	1,461,698	6	25,883,498
Parking and Ground Transportat										
45210 - Parking	3,049,173	3,313,695	264,523	9	3,051,831	19,928,969	22,024,187	2,095,218	11	19,689,722
45220 - AVI fees	227,309	295,595	68,286	30	119,246	1,612,126	1,752,375	140,249	9	847,213
45240 - Ground Transportation Pe	110,916	112,907	1,990	2	87,053	592,034	860,050	268,016	45	734,467
45250 - Citations	18,180	18,180	0	0	28,193	43,075	132,673	89,598	208	64,158
Total Parking and Ground Transportat	3,405,578	3,740,377	334,799	10	3,286,323	22,176,203	24,769,284	2,593,081	12	21,335,560
Ground Rentals										
45310 - Ground Rental - Fixed	1,000,324	1,004,517	4,193	0	961,205	6,001,941	6,292,469	290,528	5	5,553,814
45320 - Ground Rental - Percenta	0	9,488	9,488	0	7,777	0	13,086	13,086	0	(9,282)
Total Ground Rentals	1,000,324	1,014,004	13,681	1	968,982	6,001,941	6,305,555	303,614	5	5,544,532
Grant Reimbursements										
45410 - TSA Reimbursements	24,800	24,730	(70)	0	24,800	147,200	147,130	(70)	0	147,130
Total Grant Reimbursements	24,800	24,730	(70)	0	24,800	147,200	147,130	(70)	0	147,130
Other Operating Revenue										
45510 - Finger Printing Fee	7,574	15,019	7,445	98	6,980	45,443	103,561	58,118	128	46,435
45520 - Utilities Reimbursements	18,476	18,416	(61)	0	14,686	110,859	110,495	(364)	0	88,118
15530 - Miscellaneous Other Reve	5,417	6,795	1,379	25	36,527	32,500	25,139	(7,361)	(23)	76,364
45540 - Service Charges	6,250	3,290	(2,960)	(47)	31,102	37,500	43,883	6,383	17	132,903
15570 - FBO Landing Fees	1,725	16,863	15,138	878	2,508	10,350	84,426	74,076	716	11,651
45580 - Equipment Rental	0	٥	0	0	2,000	0	8,320	8,320	0	12,000
Total Other Operating Revenue	39,442	60,384	20,942	53	93,804	236,652	375,825	139,173	59	367,471

π,

1

Data Date: 1/12/2016 4:20:16PM DataSource: ARP

r

•

Page 2 of 10

x

Print Date: 1/13/2016 Print Time: 2:41:47PM Report ID: GL0012

#### (Unaudited)

			Month to Date					Year to Date		
			Variance Favorable	Variance	Prior Year			Variance Favorable	Variance	Prior Yea
	Budget	Actual	(Unfavorable)		Actual	Budget	Actual	(Unfavorable)	Percent	Actual
Total Operating Revenue	17,709,349	16,598,457	(1,110,892)	(6)	16,940,437	110,664,270	113,765,584	3,101,313	3	107,022,321
Personnel Expenses										
Salaries										
51110 - Salaries & Wages	\$2,571,436	\$2,108,873	\$462,563	18	\$1,915,230	\$16,352,082	\$13,415,907	\$2,936,174	18	\$12,588,918
51210 - Paid Time Off	0	195,807	(195,807)	0	186,411	0	1,307,115	(1,307,115)	0	1,281,001
51220 - Holiday Pay	0	112,198	(112,198)	0	166,975	0	387,898	(387,898)	0	387,652
51240 - Other Leave With Pay	0	6,868	(6,868)	0	2,244	0	62,513	(62,513)	0	42,470
51250 - Special Pay	0	89,066	(89,066)	0	76,847	0	435,453	(435,453)	0	463,023
Total Salaries	2,571,436	2,512,812	58,624	2	2,347,706	16,352,082	15,608,886	743,195	5	14,763,064
52110 - Overtime	58,959	44,012	14,947	25	65,137	353,748	357,805	(4,058)	(1)	441,584
Benefits										
54110 - FICA Tax	171,479	156,344	15,135	9	170,449	1,173,070	1,088,539	84,531	7	1,044,354
54120 - Unemployment Insurance-S	0	0	0	0	0	0	29,545	(29,545)	0	4,734
54130 - Workers Compensation Ins	24,883	14,418	10,465	42	17,357	158,010	89,412	68,598	43	115,638
54135 - Workers Comp Incident Expense	0	4,928	(4,928)	0	0	0	17,929	(17,929)	0	22,361
54210 - Medical Insurance	467,845	322,358	145,487	31	258,578	2,210,458	1,932,188	278,270	13	2,007,488
54220 - Dental Insurance	27,044	25,484	1,560	6	12,331	162,262	152,506	9,756	6	146,026
54230 - Vision Insurance	3,386	3,160	226	7	1,508	20,314	18,796	1,518	7	17,820
54240 - Life Insurance	8,455	7,770	686	8	3,894	50,732	46,368	4,364	9	45,807
54250 - Short Term Disability	9,158	9,655	(497)	(5)	4,524	54,947	57,322	(2,375)	(4)	53,980
54310 - Retirement	465,865	430,203	35,662	8	449,666	2,990,542	2,839,025	151,517	5	2,922,218
54312 - GABS 68 -Non-funded Retirement	0	0	0	0	304,761	0	0	0	0	3,471,426
54315 - Retiree	210,957	202,250	8,707	4	205,800	1,265,745	1,251,000	14,745	1	1,422,247
54320 - Amortization of Retireme	45,975	0	45,975	100	50,192	291,942	0	291,942	100	301,155
54410 - Taxable Benefits	0	16,454	(16,454)	0	9,754	0	19,562	(19,562)	0	17,674
54430 - Accrued Vacation	0	23,996	(23,996)	0	(655)	0	(61,473)	61,473	0	(97,217)
Total Benefits	1,435,047	1,217,019	218,028	15	1,488,160	8,378,022	7,480,719	897,303	11	11,495,709
Cap Labor/Burden/OH Recharge										
54510 - Capitalized Labor Recha	(464,631)	(81,608)	(383,022)	(82)	(142,128)	(2,891,510)	(531,710)	(2,359,800)	(82)	(945,064)
54515 - Capitalized Burden Rech	0	(30,927)	30,927	0	(46,116)	0	(201,589)	201,589	0	(371,890)
Total Cap Labor/Burden/OH Recharge	(464,631)	(112,535)	(352,095)	(76)	(188,244)	(2,891,510)	(733,299)	(2,158,212)	(75)	(1,316,954)

Print Date: 1/13/2016 Print Time: 2:41:47PM Report ID: GL0012

#### (Unaudited)

			Month to Date					Year to Date		
			Variance					Variance		
	Decidence	A = 4 · · = 1	Favorable	Variance Percent	Prior Year	Durdanat	A . 4 1	Favorable	Variance Percent	Prior Year Actual
	Budget	Actual	(Unfavorable)	Percent	Actual	Budget	Actual	(Unfavorable)	Percent	Actual
QHP Labor/Burden/OH Recharge										
54520 - QHP Labor Recharge	\$(53,319)	\$(25,362)	\$(27,958)	(52)	\$(24,298)	\$(330,558)	\$(177,617)	\$(152,941)	(46)	\$(184,373)
54525 - QHP Burden Recharge	0	(10,881)	10,881	0	(8,929)	0	(76,913)	76,913	0	(80,810)
54526 - QHP OH Contra Acct	0	(53,274)	53,274	0	(19,382)	0	(149,120)	149,120	0	(128,998)
Total QHP Labor/Burden/OH Recharge	(53,319)	(89,516)	36,197	68	(52,609)	(330,558)	(403,650)	73,092	22	(394,180)
MM&JS Labor/Burden/OH Recharge										
54530 - MM & JS Labor Recharge	0	(81)	81	0	(59)	0	(133)	133	0	207
54531 - Joint Studies - Labor	0	81	(81)	0	59	0	133	(133)	0	73
54535 - MM & JS Burden Recharge	0	(33)	33	0	(17)	0	(50)	50	0	(24)
54536 - Maintenance-Burden	0	33	(33)	0	17	0	50	(50)	0	24
54599 - OH Contra	0	(262,632)	262,632	0	(261,404)	0	(1,590,869)	1,590,869	0	(1,511,544)
Total MM&JS Labor/Burden/OH Recharge	0	(262,632)	262,632	0	(261,404)	0	(1,590,869)	1,590,869	0	(1,511,264)
Total Personnel Expenses	3,547,492	3,309,159	238,333	7	3,398,747	21,861,783	20,719,592	1,142,191	5	23,477,958
Non-Personnel Expenses										
Contract Services										
61100 - Temporary Staffing	10,868	39,805	(28,936)	(266)	25,101	55,229	152,896	(97,667)	(177)	198,542
61110 - Auditing Services	5,000	0	5,000	100	(5,000)	125,000	124,000	1,000	1	125,000
61120 - Legal Services	97,917	(171,398)	269,314	275	22,866	587,500	89,488	498,012	85	126,230
61130 - Services - Professional	994,752	985,023	9,729	1	661,405	5,595,688	5,905,298	(309,610)	(6)	3,783,027
61150 - Outside Svs - Other	321,780	350,557	(28,778)	(9)	274,723	1,854,184	1,725,916	128,268	7	1,258,097
61160 - Services - Custodial	1,691,652	1,702,291	(10,639)	(1)	1,611,647	10,207,704	9,814,574	393,130	4	9,352,215
61190 - Receiving & Dist Cntr Services	131,179	128,890	2,289	2	133,288	787,074	783,840	3,234	0	771,593
61990 - OH Contra	0	(263,646)	263,646	0	(158,888)	0	(1,370,230)	1,370,230	0	(960,484)
61998 - Capital Proj OH Alloc Co	(229,925)	0	(229,925)	(100)	0	(1,158,021)	0	(1,158,021)	(100)	0
Total Contract Services	3,023,223	2,771,522	251,701	8	2,565,141	18,054,358	17,225,781	828,578	5	14,654,219
Safety and Security										
61170 - Services - Fire, Police,	476,135	507,621	(31,486)	(7)	458,467	2,856,808	2,753,988	102,820	4	2,716,702
61180 - Services - SDUPD-Harbor	1,335,211	1,189,061	146,150	11	1,270,858	8,353,339	7,519,579	833,761	10	8,058,655
61185 - Guard Services	229,166	215,660	13,506	6	203,590	1,374,996	1,466,673	(91,677)	(7)	1,347,308
Total Safety and Security	2,040,512	1,912,342	128,170	6	1,932,915	12,585,143	11,740,240	844,903	7	12,122,665

-1

• •

1

Print Date: 1/13/2016 Print Time: 2:41:47PM Report ID: GL0012

۲

#### (Unaudited)

			Month to Date Variance					Year to Date Variance	******	
	Budget	Actual	Favorable (Unfavorable)	Variance Percent	Prior Year Actual	Budget	Actual	Favorable (Unfavorable)	Variance Percent	Prior Yea Actual
Space Rental										
62100 - Rent	\$869,046	\$868,365	\$681	0	\$868,507	\$5,214,234	\$5,153,688	\$60,546	1	\$5,219,804
Total Space Rental	869,046	868,365	681	0	868,507	5,214,234	5,153,688	60,546	1	5,219,804
Utilities										
63100 - Telephone & Other Commun	35,307	44,891	(9,584)	(27)	40,518	213,120	217,980	(4,860)	(2)	196,335
63110 - Utilities - Gas & Electr	798,805	490,673	308,132	39	588,546	5,733,193	5,342,306	390,886	7	5,417,003
63120 - Utilities - Water	58,573	72,322	(13,749)	(23)	46,145	497,555	498,347	(792)	0	446,948
Total Utilities	892,685	607,886	284,799	32	675,210	6,443,868	6,058,633	385,235	6	6,060,286
Maintenance										
64100 - Facilities Supplies	88,108	84,003	4,105	5	100,824	510,899	450,659	60,241	12	414,444
64110 - Maintenance - Annual R	891,321	1,347,048	(455,726)	(51)	716,415	5,838,175	6,081,096	(242,920)	(4)	5,091,457
64122 - Contractor Labor	0	0	0	0	81	0	0	. 0	0	81
64123 - Contractor Burden	0	0	0	0	102	0	0	0	0	102
64124 - Maintenance-Overhead	0	181	(181)	0	67	0	(88)	88	0	362
64125 - Major Maintenance - Mat	140,000	319,826	(179,826)	(128)	419,864	795,000	804,556	(9,556)	(1)	730,413
64127 - Contract Overhead (co	0	0	0	0	91	0	394	(394)	0	91
64140 - Refuse & Hazardous Waste	35,000	(84,669)	119,669	342	42,314	370,000	713,679	(343,679)	(93)	272,013
Total Maintenance	1,154,430	1,666,388	(511,958)	(44)	1,279,759	7,514,075	8,050,295	(536,220)	(7)	6,508,963
Equipment and Systems		•								
65100 - Equipment & Systems	49,309	58,996	(9,687)	(20)	25,115	284,722	270,209	14,513	5	40,888
65101 - OH Contra	(2,083)	(6)	(2,077)	(100)	. 0	(18,915)	(122)	(18,793)	(99)	0
Total Equipment and Systems	47,226	58,990	(11,764)	(25)	25,115	265,807	270,087	(4,280)	(2)	40,888
Materials and Supplies										
65110 - Office & Operating Suppl	30,728	73,790	(43,062)	(140)	36,564	178,102	217,403	(39,301)	(22)	186,944
65120 - Safety Equipment & Suppl	6,597	5,194	1,403	21	1,861	47,329	45,569	1,760	4	21,030
65130 - Tools - Small	1,250	542	708	57	1,407	7,500	7,907	(407)	(5)	6,137
65199 - OH Contra	(4,250)	(3,229)	(1,021)	(24)	(5,245)	(22,950)	(17,840)	(5,110)	(22)	(17,372)
Total Materials and Supplies	34,324	76,296	(41,972)	(122)	34,587	209,981	253,039	(43,058)	(21)	196,738

.

Page 5 of 10

Print Date: 1/13/2016 Print Time: 2:41:47PM Report ID: GL0012

#### (Unaudited)

			Month to Date	************				Year to Date		
	Budget	Actual	Variance Favorable (Unfavorable)	Variance Percent	Prior Year Actual	Budget	Actual	Variance Favorable (Unfavorable)	Variance Percent	Prior Yea Actual
Insurance										
67170 - Insurance - Property	\$67,268	\$37,184	\$30,084	45	\$50,525	\$403,607	\$223,104	\$180,504	45	\$303,148
67171 - Insurance - Liability	17,254	17,254	0	0	17,254	103,522	103,522	0	0	103,522
67172 - Insurance - Public Offic	12,680	11,771	910	7	11,424	76,082	71,574	4,508	6	68,542
67173 - Insurance Miscellaneous	13,005	12,384	620	5	9,384	78,028	76,413	1,615	2	56,306
Total Insurance	110,206	78,593	31,614	29	88,586	661,239	474,613	186,626	28	531,518
Employee Development and Suppo										
66120 - Awards - Service	7,650	4,377	3,273	43	1,014	42,200	16,755	25,445	60	7,981
66130 - Book & Periodicals	6,273	4,213	2,059	33	7,147	37,752	27,013	10,740	28	28,450
66220 - Permits/Certificates/Lic	15,958	7,990	7,968	50	2,093	79,271	91,007	(11,736)	(15)	53,189
66260 - Recruiting	1,083	3,083	(2,000)	(185)	0	9,000	10,061	(1,061)	(12)	3,781
66280 - Seminars & Training	32,473	22,109	10,365	32	25,406	216,151	194,675	21,476	10	140,763
66290 - Transportation	10,149	12,244	(2,095)	(21)	1,702	80,185	72,482	7,702	10	74,549
66299 - OH Contra	(2,231)	(1,884)	(347)	(16)	(2,260)	(21,865)	(14,928)	(6,937)	(32)	(13,987)
66305 - Travel-Employee Developm	22,530	11,182	11,348	50	6,609	130,210	132,711	(2,501)	(2)	57,196
66310 - Tuition	7,500	4,183	3,317	44	7,080	32,500	19,602	12,898	40	16,455
66320 - Uniforms	9,133	2,913	6,221	68	3,017	48,950	28,719	20,231	41	29,811
Total Employee Development and Suppo	110,518	70,409	40,108	36	51,808	654,353	578,096	76,257	12	398,188
Business Development										
66100 - Advertising	71,761	63,967	7,794	11	137,149	448,077	146,561	301,516	67	282,737
66110 - Allowance for Bad Debts	2,100	122,263	(120,163)	(5,722)	30,902	12,400	123,521	(111,121)	(896)	4,838
66200 - Memberships & Dues	35,545	17,894	17,650	50	55,182	214,962	159,706	55,256	26	222,600
66230 - Postage & Shipping	3,232	565	2,667	83	432	22,108	13,012	9,096	41	9,332
66240 - Promotional Activities	78,683	107,388	(28,704)	(36)	67,172	322,604	238,408	84,196	26	330,193
66250 - Promotional Materials	53,084	44,002	9,081	17	44,808	311,008	184,799	126,209	41	346,426
66300 - Travel-Business Developm	11,417	2,358	9,059	79	5,350	93,683	56,917	36,767	39	95,144
Total Business Development	255,822	358,438	(102,616)	(40)	340,994	1,424,842	922,922	501,920	35	1,291,270

•

4

×.

۹.

Print Date: 1/13/2016 Print Time: 2:41:47PM Report ID: GL0012

#### (Unaudited)

	Budget	Actual	Month to Date Variance Favorable (Unfavorable)	Variance Percent	Prior Year Actual	Budget	Actual	Year to Date Variance Favorable (Unfavorable)	Variance Percent	Prior Year Actual
Equipment Rentals and Repairs			· · · ·		<u></u>					·
66140 - Computer Licenses & Agre	\$9,716	\$13,871	\$(4,155)	(43)	\$26,844	\$116,496	\$148,282	\$(31,786)	(27)	\$212,115
66150 - Equipment Rental/Leasing	24,112	19,350	4,762	20	21,271	144,798	133,210	11,588	8	125,652
66160 - Tenant Improvements	87,000	34,966	52,034	60	(140,953)	499,500	270,772	228,728	46	(140,915)
66270 - Repairs - Office Equipme	198,941	149,357	49,585	25	239,161	1,227,955	874,091	353,864	29	802,630
66279 - OH Contra	(5,525)	(8,462)	2,937	53	(18,134)	(99,662)	(98,320)	(1,342)	(1)	(154,273)
Total Equipment Rentals and Repairs	314,244	209,082	105,163	33	128,190	1,889,086	1,328,036	561,051	30	845,208
Total Non-Personnel Expenses	8,852,236	8,678,311	173,925	2	7,990,811	54,916,987	52,055,430	2,861,557	5	47,869,749
Total Departmental Expenses before	12,399,727	11,987,469	412,258	3	11,389,559	76,778,770	72,775,023	4,003,747	5	71,347,707
Depreciation and Amortization										
69110 - Depreciation Expense	6,811,176	6,811,176	0	0	6,685,097	40,166,183	40,166,184	0	0	39,942,289
Total Depreciation and Amortization	6,811,176	6,811,176	0	0	6,685,097	40,166,183	40,166,184	0	0	39,942,289
Ion-Operating Revenue/(Expense)										
Passenger Facility Charges										
71110 - Passenger Facility Charg	2,719,392	2,580,242	(139,149)	(5)	2,431,424	18,679,874	18,806,722	126,848	1	17,894,921
Total Passenger Facility Charges	2,719,392	2,580,242	(139,149)	(5)	2,431,424	18,679,874	18,806,722	126,848	1	17,894,921
Customer Facility Charges										
71120 - Customer facility charges (Con	2,362,711	2,433,862	71,151	3	2,273,792	16,237,328	16,724,541	487,213	3	15,766,699
Total Customer Facility Charges	2,362,711	2,433,862	71,151	3	2,273,792	16,237,328	16,724,541	487,213	3	15,766,699

Print Date: 1/13/2016 Print Time: 2:41:47PM Report ID: GL0012

#### (Unaudited)

			Month to Date					Year to Date		
	Budget	Actual	Variance Favorable (Unfavorable)	Variance Percent	Prior Year Actual	Budget	Actual	Variance Favorable (Unfavorable)	Variance Percent	Prior Yea Actual
Quiter Home Program										
71212 - Quieter Home - Labor	\$0	\$(25,362)	\$(25,362)	0	\$(24,298)	\$0	\$(177,617)	\$(177,617)	0	\$(184,373)
71213 - Quieter Home - Burden	0	(10,881)	(10,881)	0	(8,929)	0	(76,913)	(76,913)	0	(80,810)
71214 - Quieter Home - Overhead	0	(53,274)	(53,274)	0	(19,382)	0	(149,120)	(149,120)	0	(128,998)
71215 - Quieter Home - Material	(1,294,666)	(698,005)	596,661	46	(847,667)	(6,940,306)	(6,172,493)	767,813	11	(5,130,734)
71216 - Quieter Home Program	1,034,447	470,965	(563,482)	(54)	841,099	5,557,336	5,330,655	(226,681)	(4)	4,731,536
71217 - Contract Labor	0	(4,923)	(4,923)	0	(17,083)	0	(34,884)	(34,884)	0	(157,892)
71218 - Contractor Burden	0	(6,266)	(6,266)	0	(38,916)	0	(44,398)	(44,398)	0	(200,953)
71222 - Contractor Labor	0	0	0	0	(54)	0	0	0	0	(331)
71223 - Contractor Burden	0	0	0	0	(68)	0	0	0	0	(422)
71224 - Joint Studies Overhead	0	0	0	0	0	0	(23)	(23)	0	0
71225 - Joint Studies - Material	(16,670)	(27,957)	(11,287)	(68)	(8,002)	(99,980)	(75,869)	24,111	24	(56,102)
71226 - Contractor Overhead	0	0	0	0	(61)	0	0	0	0	(375)
Total Quiter Home Program	(276,889)	(355,701)	(78,813)	(28)	(123,360)	(1,482,950)	(1,400,662)	82,288	6	(1,209,453
Interest Income										
71310 - Interest - Investments	224,005	360,027	136,023	61	226,198	1,442,177	1,472,158	29,980	2	1,032,372
71340 - Interest - Note Receivab	176,112	176,112	0	0	183,418	1,054,517	1,054,517	0	0	1,097,389
71350 - Interest - Other	0	(429)	(429)	0	(316)	0	(858)	(858)	0	(592)
71360 - Interest - Bonds	0	0	0	0	0	0	(2,278)	(2,278)	0	0
71361 - Interest Income - 2010 Bonds	0	27,710	27,710	0	18,022	0	165,705	165,705	0	114,274
71363 - Interest Income - 2013 Bonds	0	29,291	29,291	0	35,443	0	175,746	175,746	0	212,659
71365 - Interest Income - 2014 Bond A	0	39,605	39,605	0	70,556	0	241,601	241,601	0	420,365
Total Interest Income	400,117	632,318	232,201	58	533,321	2,496,694	3,106,589	609,896	24	2,876,467
Interest income BAB's rebate										
71362 - BAB interest rebate	385,935	398,843	12,908	3	386,351	2,315,610	2,328,099	12,490	1	2,318,107
Total Interest income BAB's rebate	385,935	398,843	12,908	3	386,351	2,315,610	2,328,099	12,490	1	2,318,107

.

•

4

.

.

Print Date: 1/13/2016 Print Time: 2:41:47PM Report ID: GL0012

7

-

#### (Unaudited)

			Month to Date			Year to Date					
	Variance					Variance					
	Budget	Actual	Favorable (Unfavorable)	Variance Percent	Prior Year Actual	Budget	Actual	Favorable (Unfavorable)	Variance Percent	Prior Yea Actual	
Interest Expense											
71411 - Interest Expense- 2010 Bonds	\$(2,595,983)	\$(2,595,983)	\$0	0	\$(2,623,700)	\$(15,575,899)	\$(15,575,899)	\$0	0	\$(15,742,200)	
71412 - Interest Expense 2013 Bonds	(1,534,550)	(1,534,550)	0	0	(1,539,625)	(9,207,300)	(9,207,300)	0	0	(9,237,750)	
71413 - Interest Expense 2014 Bond A	(1,361,768)	(1,361,768)	0	0	(1,361,768)	(8,170,605)	(8,170,605)	0	0	(8,170,605)	
71420 - Interest Expense - Comme	(48,296)	(26,768)	21,528	45	(26,468)	(289,778)	(140,408)	149,370	52	(109,598)	
71430 - LOC Fees - C/P	(18,524)	(30,155)	(11,631)	(63)	(26,349)	(111,145)	(165,918)	(54,773)	(49)	(148,022)	
71440 - Dealer Fees - C/P	0	0	0	0	0	0	0	0	Ó	(3,246)	
71450 - Trustee Fee Bonds	(7,360)	0	7,360	100	(1,100)	(7,360)	0	7,360	100	(1,100)	
71451 - Program Fees - Comm. Pap	(5,000)	0	5,000	100	0	(5,000)	(3,300)	1,700	34	(5,950)	
71458 - Capitalized Interest	0	500,702	500,702	0	566,746	0	4,294,797	4,294,797	0	2,928,894	
71460 - Interest Expense - Other	1,361,768	0	(1,361,768)	(100)	(5,839)	8,170,605	(1,000)	(8,171,605)	(100)	(873,511)	
71461 - Interest Expense - Cap Leases	(57,579)	(57,579)	0	0	(58,931)	(347,217)	(347,217)	0	0	(295,722)	
Total Interest Expense	(4,267,292)	(5,106,101)	(838,809)	(20)	(5,077,035)	(25,543,699)	(29,316,850)	(3,773,151)	(15)	(31,658,809)	
Amortization											
69210 - Amortization - Premium	353,923	353,923	0	0	361,122	2,132,664	2,132,664	0	0	2,175,494	
Total Amortization	353,923	353,923	0	0	361,122	2,132,664	2,132,664	0	0	2,175,494	
Other Non-Operating Income (Expense)											
71510 - Legal Settlement Income	0	(29,000)	(29,000)	0	0	0	2,535	2,535	0	1,951	
71520 - Fixed Asset Disposal-Pro	0	1,122,573	1,122,573	0	0	0	1,142,573	1,142,573	0	0	
71530 - Gain/Loss On Investments	0	(1,114,535)	(1,114,535)	0	428,780	0	(2,396,384)	(2,396,384)	0	(261,065)	
71540 - Discounts Earned	0	4,449	4,449	0	1,898	0	11,849	11,849	0	4,650	
71610 - Legal Settlement Expense	(833)	0	833	100	0	(5,000)	(369,632)	(364,632)	(7,293)	0	
71620 - Other non-operating revenue (e	0	12,015	12,015	0	9,412	0	35,864	35,864	0	44,479	
71630 - Other Non-Operating Expe	0	0	0	0	0	0	0	0	0	(28)	
73300 - DMJM and Auth OH Clearin	0	0	0	0	0	0	0	0	0	0	
Total Other Non-Operating Income (Expense	(833)	(4,497)	(3,664)	(440)	440,090	(5,000)	(1,573,194)	(1,568,194)	(31,364)	(210,013)	
otal Non-Operating Revenue/(Expense)	1,677,063	932,888	(744,175)	(44)	(1,225,705)	14,830,520	10,807,909	(4,022,611)	(27)	(7,953,413)	
Capital Grant Contribution											
72100 - AIP Grants	15,000	225,284	210,284	1,402	155,784	11,442,103	10,777,255	(664,848)	(6)	2,375,598	
Total Capital Grant Contribution	15,000	225,284	210,284	1,402	155,784	11,442,103	10,777,255	(664,848)	(6)	2,375,598	
otal Expenses Net of Non-Operating Revenue/ ixpense)	17,518,840	17,640,473	(121,633)	(1)	16,693,167	90,672,330	91,356,042	(683,711)	(1)	100,960,985	
let Income/(Loss)	190,509	(1,042,016)	(1,232,524)	(647)	247,270	19,991,940	22,409,542	2,417,602	12	6,061,336	

Data Date: 1/12/2016 4:20:16PM DataSource: ARP

.

.

Page 9 of 10

Print Date: 1/13/2016 Print Time: 2:41:47PM Report ID: GL0012

(Unaudited)

	Budget		Month to Date Variance Favorable (Unfavorable)	Variance	Prior Year Actual	Budget	Actual	Year to Date Variance Favorable (Unfavorable)	Variance Percent	Prior Year Actual
<b>Equipment Outlay</b> 73200 - Equipment Outlay Expendi	\$(111,083)	\$(542,225)	\$(431,141)	(388)	\$0	\$(506,500)	\$(542,225)	\$(35,725)	(7)	\$240.645
73299 - Capitalized Equipment Co	0	542,225	542,225	0 0	0	0	542,225	542,225	0	(240,645)
Total Equipment Outlay	(111,083)	0	111,083	100	0	(506,500)	0	506,500	100	0

æ.,

Data Date: 1/12/2016 4:20:16PM DataSource: ARP

Page 10 of 10

**ITEM 4** 



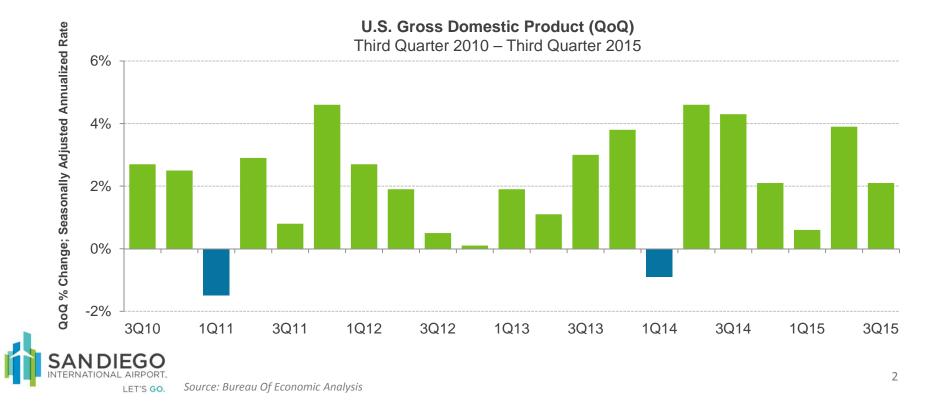
Review of the Unaudited Financial Statements for the Six Months Ended December 31, 2015 and 2014

> Presented by: Scott Brickner, CPA Vice President, Finance and Asset Management/Treasurer Kathy Kiefer Senior Director, Finance and Asset Management

> > February 8, 2016

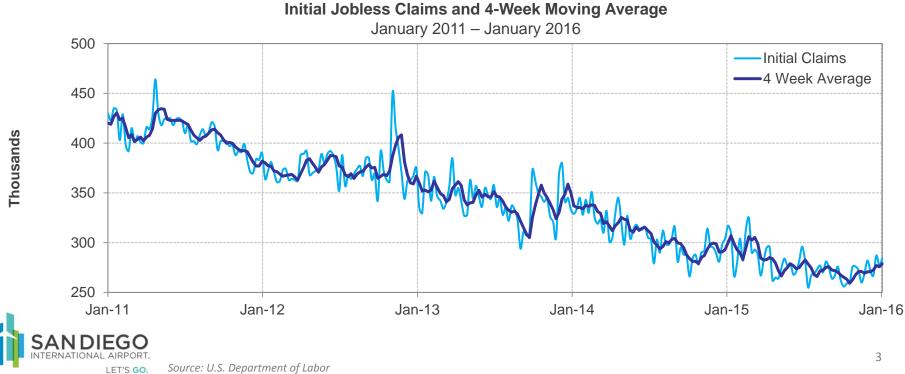
# Third Quarter GDP Revised Upward

Third quarter GDP (second estimate) was revised upward to 2.1% compared to the advanced estimate of 1.5%. The upward revision was largely due to a larger increase in inventories than originally estimated. This was a positive for the third quarter, but could be a drag on fourth quarter GDP.



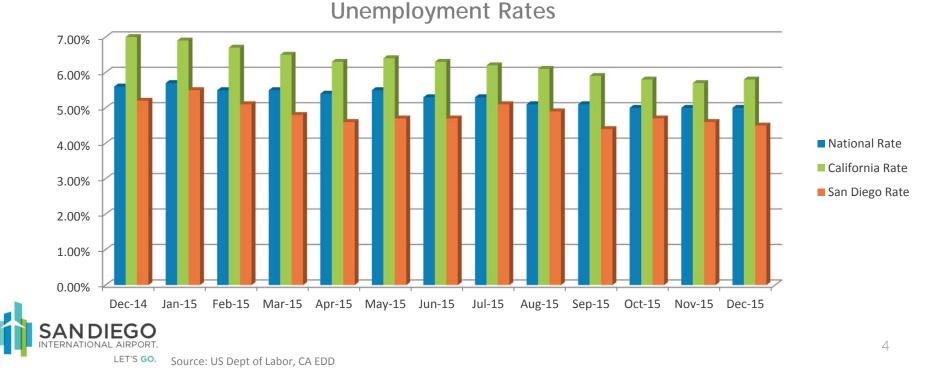
# **Initial Claims For Unemployment**

For the week ending January 9, 2016, initial claims for unemployment (seasonally adjusted) rose by 7,000 to 284,000. The 4-week moving average, which helps smooth out some of the weekly volatility, rose by 3,000 to 278,270. The recent trend suggests that the January employment situation report might be weaker than the very strong December jobs report.



# **December Unemployment Rates Hold Steady**

The National unemployment rate has remained unchanged since October, holding steady at 5.0 percent for December. The National U-6 rate also remained unchanged for December remaining at 9.9 percent, which was the same rate for November. In California the unemployment rate went up 0.1 percentage point from the November rate of 5.7 percent to 5.8 percent for December, and down 1.2 percentage points from one year ago. Locally, San Diego's unemployment rate dropped 0.1 point to 4.5 percent for December from 4.6 percent in November.



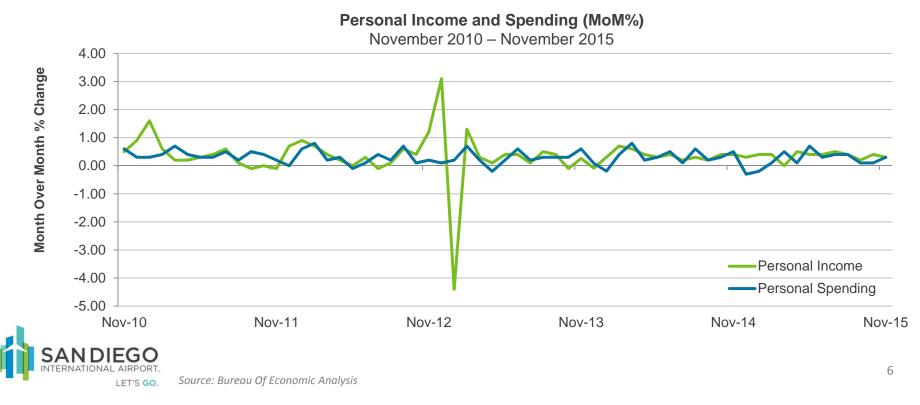
## **Consumer Price Index**

The Consumer Price Index for the twelve months ending November was up 0.50% compared to a 0.20% increase in October. Core CPI, excluding food and energy, was up 2.0% for the twelve months ending November, which was up from the 1.9% increase in October. Inflation has been trending higher recently towards the Federal Reserve's 2% target.



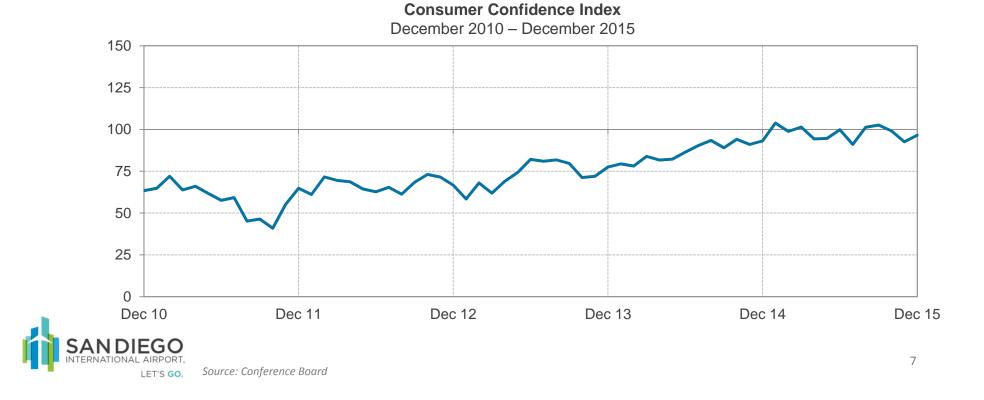
# **Personal Income and Spending**

Personal income rose by 0.30% in November, down from a 0.40% increase in October. Spending rose by 0.30% in November compared to a 0.10% increase in October. Overall, the report suggests that the consumer sector remains solid.



# **Consumer Confidence Index**

The Consumer Confidence Index, which was down in November, rose a modest 3.9 in December to 92.6. The improvement in the Index was driven by consumers improved assessment of the labor market. However, future expectations have declined somewhat.



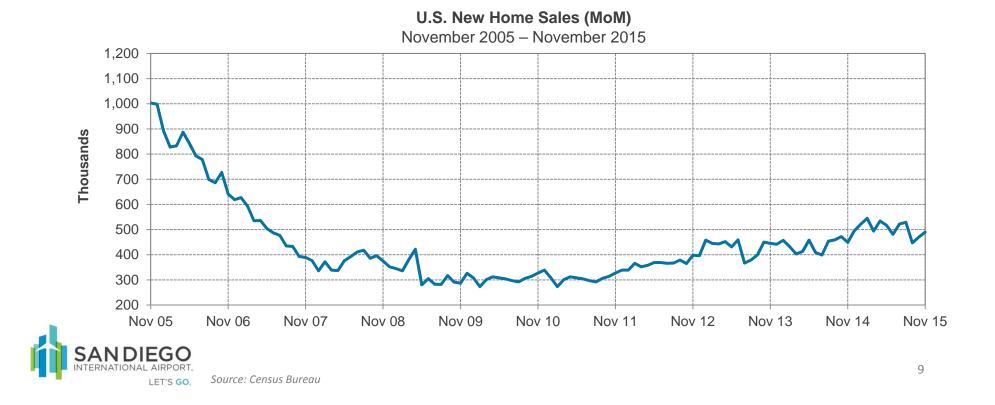
# **Existing Home Sales Fell Sharply**

After a small decline in October, existing home sales fell sharply in November due to a seasonally adjusted annualized rate of 4.76 million units, which was a 10.5% decrease from the prior month and a 3.8% decrease from the prior year. November sales were at their lowest level since April 2014. However, the decline appears to be partly due to a change in closing rules, which may have pushed some sales into December.



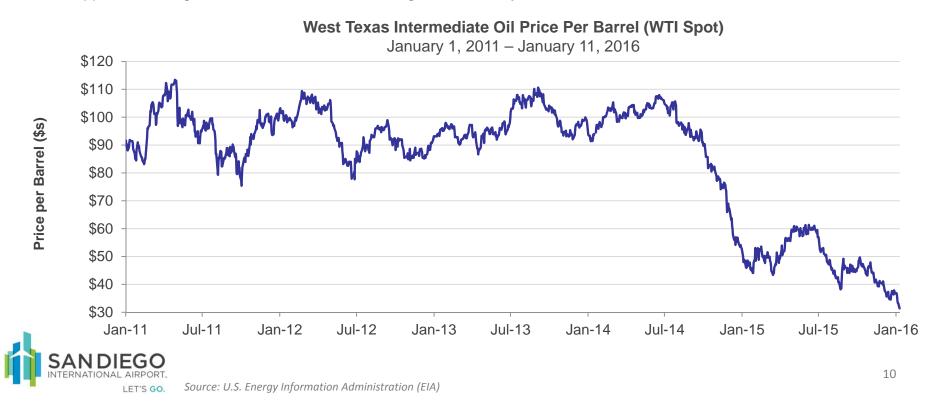
# New Home Sales Up

After falling the prior two months, new homes sales rose by 4.3% in November to a seasonally adjusted annualized rate of 490,000 units. New home sales were up 9.1% compared to November 2014.



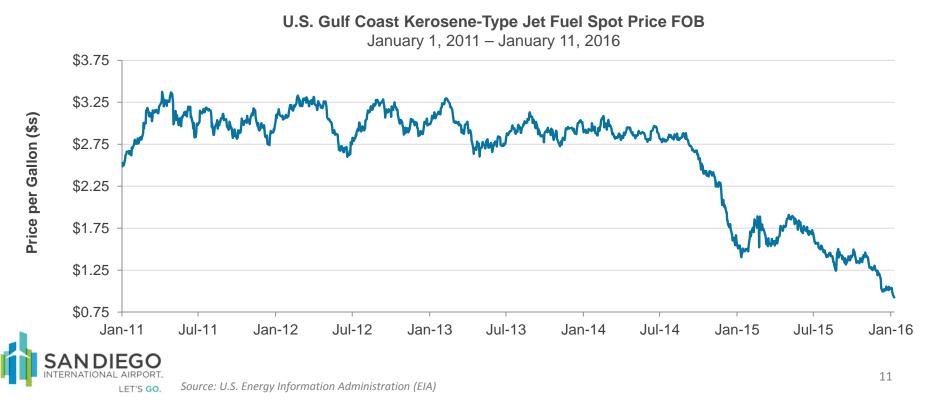
# **Oil Rout Continues**

Oil (WTI spot) closed at \$31.42 on January 11<sup>th</sup>, which is a low for the past twelve months and is down 49% from its high for the past twelve months of \$61.36 reached on June 10, 2015. Oil prices have fallen on continued strong oil supplies, a stronger dollar, and weakness in the global economy.



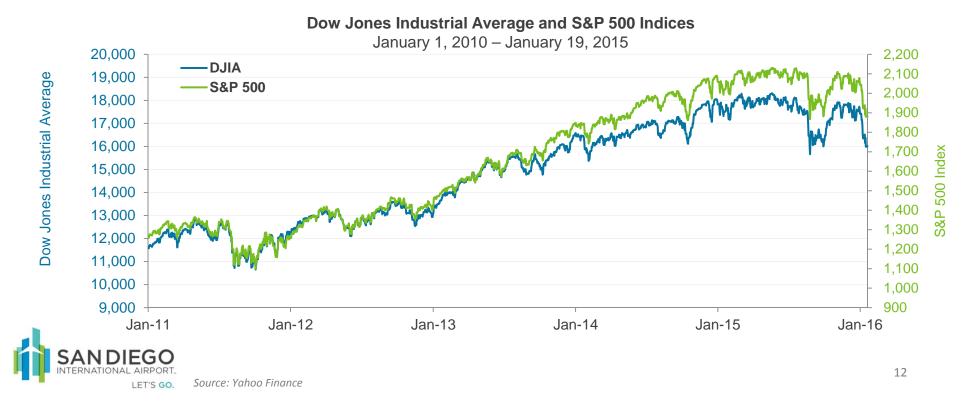
## Jet Fuel Prices Down

Jet fuel (U.S. Gulf Coast Spot) closed at \$0.925 on January 11<sup>th</sup>, which is a low for the past twelve months and down 51% from its high for the past twelve month of \$1.907 reached on May 5, 2015. Falling crude prices have helped drive down jet fuel prices.



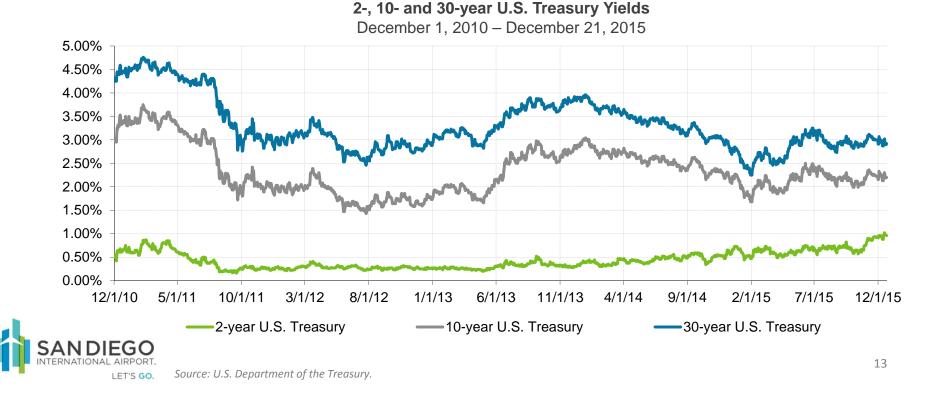
# U.S. Equity Markets Down Sharply to Begin 2016

The equity markets have fallen sharply to begin 2016, driven by the rout in oil prices and the prospects for a slowdown in global growth. The equity markets had their worst first two weeks ever. Year-to-date, the DJIA is down -8.09% and the S&P 500 is down -7.96%.



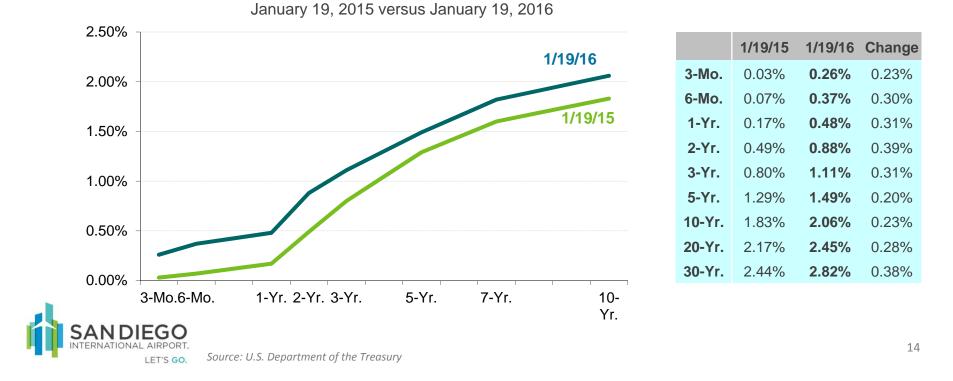
# **Treasury Yields**

After the FOMC raised interest rates at its December meeting, the 2-year U.S. Treasury yield went over 1.0% for the first time since April 2010. Although longer-term Treasury yields had moved higher, they have fallen recently on subdued inflation expectations and weakness in the global economy.




# U.S. Treasury Yield Curve

Although down from their recent highs, Treasury yields remain above their prior year levels. The potential for addition of federal funds target rate could put additional upward pressure on rates. However global economic concerns have been dominating recently putting downward pressure on yields.



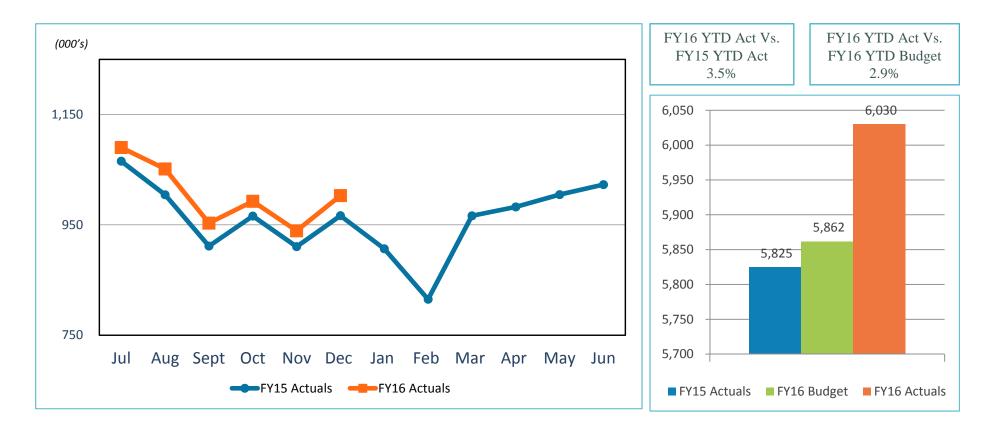
**U.S. Treasury Yield Curve** 



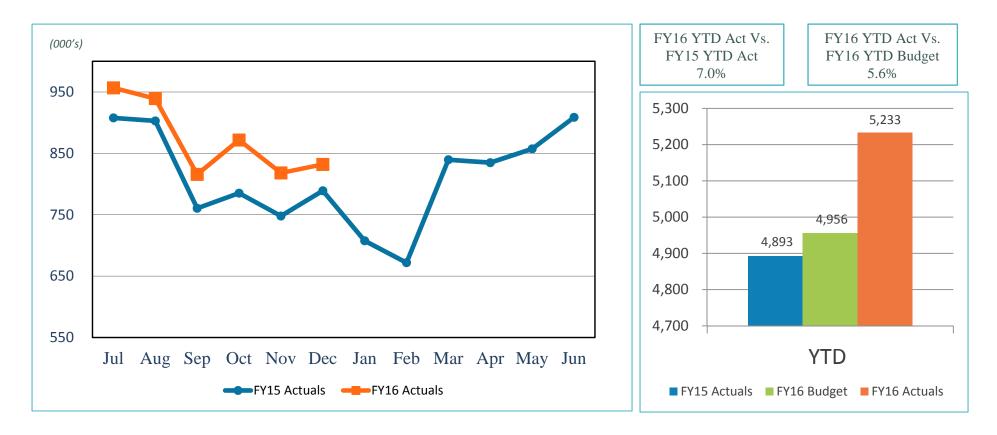
Revenue & Expenses (Unaudited) For the Month Ended December 2015 and 2014



# Gross Landing Weight Units (000 lbs)



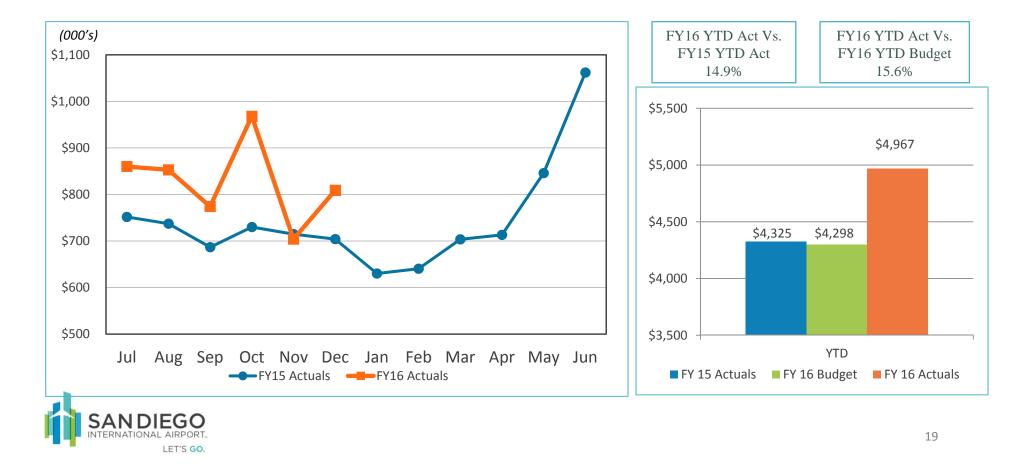
# Enplanements



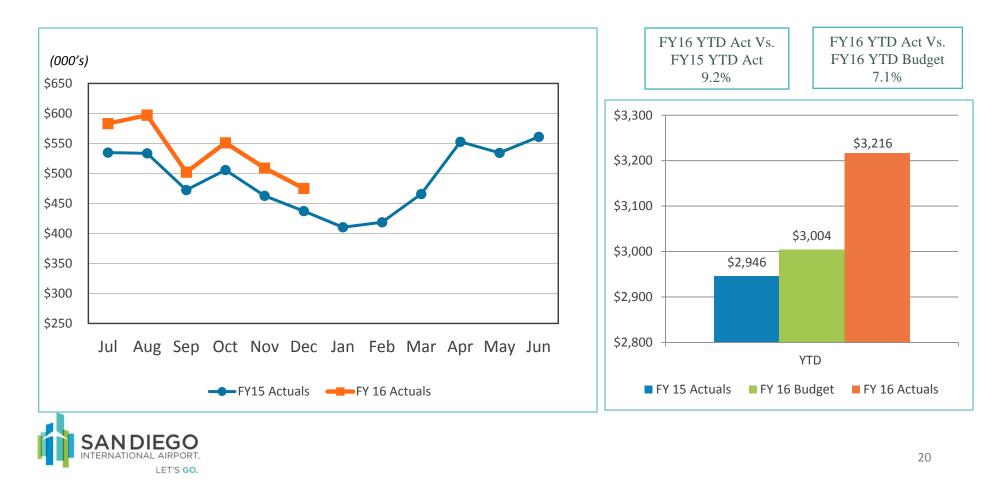
#### **Car Rental License Fees**



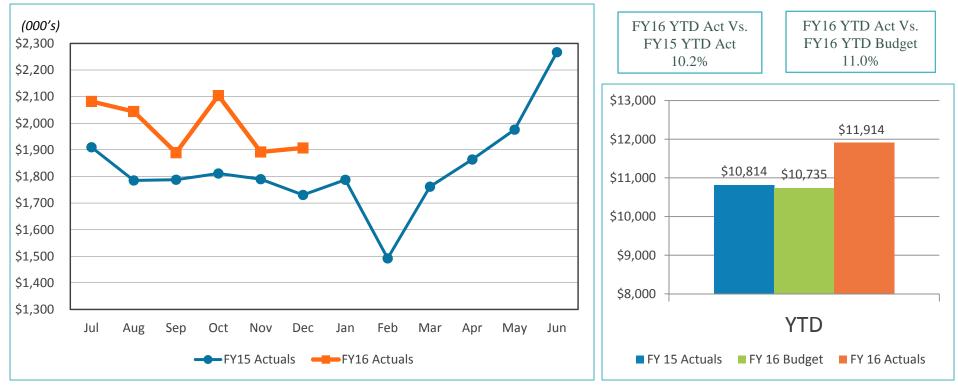
### Food and Beverage Concessions Revenue



#### **Retail Concessions Revenue**



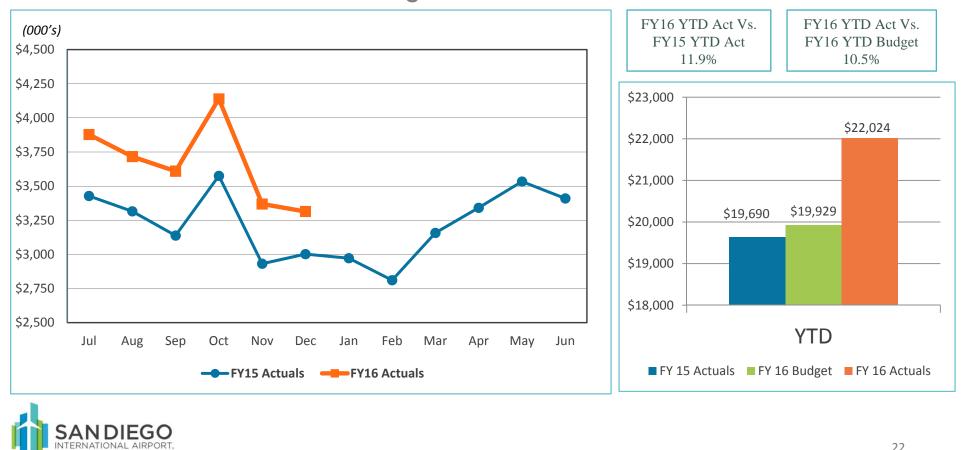
## Total Terminal Concessions (Includes Cost Recovery)





### Parking Revenue

LET'S GO.



## Operating Revenues for the Month Ended December 31, 2015

						ariance vorable	%	Prior
(In thousands)	В	udget	A	ctual	(Unfa	avorable)	Change	Year
Aviation revenue:								
Landing fees	\$	2,077	\$	1,729	\$	(348)	(17)%	\$ 1,946
Aircraft parking fees		240		226		(14)	(6)%	209
Building rentals		4,435		3,934		(501)	(11)%	4,194
Security surcharge		2,307		1,513		(794)	(34)%	2,211
CUPPS Support Charges		101		101		-	-	94
Other aviation revenue		131		133		2	2%	133
Total aviation revenue	\$	9,291	\$	7,636	\$	(1,655)	(18)%	\$ 8,787



# Operating Revenues for the Month Ended December 31, 2015

				Var	iance			
				Favo	orable	%	Р	Prior
Bu	dget	Actual		(Unfavorable)		Change	Y	/ear
\$	119	\$	106	\$	(13)	(11)%	\$	103
	718		809		91	13%		70
	446		475		29	7%		43
	78		71		(7)	(8)%		7
	218		207		(11)	(5)%		20
	322		345		23	7%		30
	1,782	1	,907		125	7%		1,73
	1,656	1	,775		119	7%		1,53
	393		336		(57)	(15)%		41
	2,049	2	,111		62	3%		1,94
\$	3,831	\$4	,018	\$	187	5%	\$	3,67
	\$	718 446 78 218 322 <b>1,782</b> 1,656 393 <b>2,049</b>	\$       119       \$         \$       119       \$         718       446         78       218         322       1         1,656       1         393       2         2,049       2	\$         119         \$         106           \$         119         \$         106           718         809         446         475           78         71         218         207           322         345         345           1,782         1,907         1,656           1,656         1,775         393           336         2,049         2,111	Budget         Actual         Favore (Unfavore)           \$ 119         \$ 106         \$           718         809         \$           446         475         78           718         207         322           322         345	$\begin{array}{c ccccccccccccccccccccccccccccccccccc$	$\begin{array}{c c c c c c c c c c c c c c c c c c c $	$\begin{array}{c c c c c c c c c c c c c c c c c c c $



## Operating Revenues for the Month Ended December 31, 2015

(In thousands)	E	Budget	Act	ual	Fav	riance vorable avorable)	% Change	Prior Year
Parking revenue:								
Short-term parking revenue	\$	1,984	\$2	,043	\$	59	3%	\$ 1,993
Long-term parking revenue		1,065	1	,271		206	19%	1,059
Total parking revenue		3,049	3	,314		265	9%	3,052
Ground transportation permits and citations		356		427		71	20%	234
Ground rentals		1,000	1	,014		14	1%	969
Grant reimbursements		25		25		(0)	-	25
Other operating revenue		39		60		21	53%	94
Subtotal		4,469	4	,840		371	8%	4,374
Total operating revenues	\$	17,710	\$ 16	,600	\$	(1,110)	(6)%	\$ 16,941



### Operating Expenses for the Month Ended December 31, 2015

					riance orable	%	Prior
(In thousands)	E	Budget		(Unfavorable)		Change	Year
Operating expenses:							
Salaries and benefits	\$	3,547	\$ 3,309	\$	238	7%	\$ 3,399
Contractual services		3,023	2,772		251	8%	2,565
Safety and security		2,041	1,912		129	6%	1,933
Space rental		869	868		1	-	869
Utilities		893	608		285	32%	675
Maintenance		1,154	1,666		(512)	(44)%	1,280
Equipment and systems		47	59		(12)	(25)%	25
Materials and supplies		34	76		(42)	(122)%	35
Insurance		110	79		31	29%	89
Employee development and support		111	70		41	37%	52
Business development		256	358		(102)	(40)%	341
Equipment rental and repairs		314	209		105	33%	128
Total operating expenses	\$	12,399	\$ 11,986	\$	413	3%	\$ 11,391



# Financial Summary for the Month Ended December 31, 2015

					ariance vorable	%	Prior
(In thousands)	E	Budget	Actual	(Unf	avorable)	Change	Year
Total operating revenues	\$	17,710	\$ 16,600	\$	(1,110)	(6)%	\$ 16,941
Total operating expenses		12,399	11,986		413	3%	11,391
Income from operations		5,311	4,614		(697)	(13)%	5,550
Depreciation		6,811	6,811		-	-	6,685
Operating income (loss)	\$	(1,500)	\$ (2,197)	\$	(697)	(46)%	\$ (1,135)




27

### Non-operating Revenues & Expenses for the Month Ended December 31, 2015

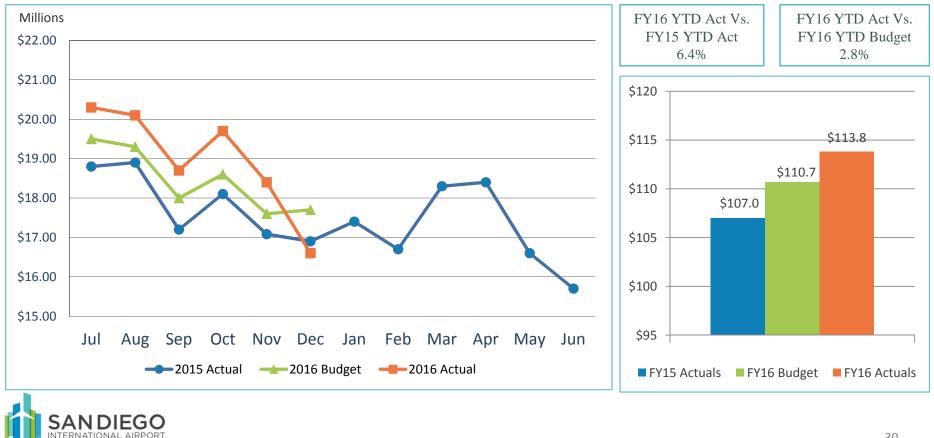
				V			
				Fa	vorable	%	Prior
(In thousands)	В	udget	Actual	(Unf	avorable)	Change	Year
Nonoperating revenues (expenses):							
Passenger facility charges	\$	2,719	\$ 2,580	\$	(139)	(5)%	\$ 2,431
Customer facility charges (Rental Car Center)		2,363	2,434		71	3%	2,274
Quieter Home Program, net		(277)	(356)		(79)	(28)%	(123)
Interest income		400	632		232	58%	533
BAB interest rebate		386	399		13	3%	386
Interest expense & debt issuance costs		(4,267)	(5,106)		(839)	(20)%	(5,077)
Bond amortization		354	354		-	-	361
Other nonoperating revenue (expenses)		(1)	(4)		(3)	-	440
Nonoperating revenue, net		1,677	933		(744)	(44)%	1,225
Change in net position before grant contributions		177	(1,264)		(1,441)		90
Capital grant contributions		15	225		210	1402%	156
Change in net position	\$	192	\$ (1,039)	\$	(1,231)	(642)%	\$ 246
SANDIEGO							28

Variance



Revenue & Expense (Unaudited) For the Six Months Ended December 31, 2015 and 2014

### Monthly Operating Revenue (Unaudited)



LET'S GO.

# Operating Revenues for the Six Months Ended December 31, 2015 (Unaudited)

			Variance Favorable		Prior
(In thousands)	Budget	Actual	(Unfavorab	le) Change	 Year
Aviation revenue:					
Landing fees	\$ 12,421	\$ 12,447	\$	26 -	\$ 11,948
Aircraft parking fees	1,438	1,361	(	77) (5)%	1,371
Building rentals	26,611	26,399	(2	12) (1)%	25,184
Security surcharge	13,842	13,043	(7	99) (6)%	13,265
CUPPS Support Charges	603	603			564
Other aviation revenue	793	804		11 1%	800
Total aviation revenue	\$ 55,708	\$ 54,657	\$ (1,0	51) (2)%	\$ 53,132



#### **Operating Revenues** for the Six Months Ended December 31, 2015 (Unaudited) Variance

		variance									
			F	avorable	%		Prior				
(In thousands)	Budget	Actua	al (Ur	nfavorable)	Change		Year				
Terminal rent non-airline	\$ 713	\$	367 \$	(346)	(49)%	\$	611				
Concession revenue:											
Terminal concession revenue:											
Food and beverage	4,298	4,9	967	669	16%		4,325				
Retail	3,004	3,2	216	212	7%		2,946				
Space storage	466		428	(38)	(8)%		462				
Cost recovery	1,305	1,2	267	(38)	(3)%		1,180				
Other (Primarily advertising)	1,662	2,0	)36	374	23%		1,901				
Total terminal concession revenue	10,735	11,	914	1,179	11%		10,814				
Car rental and license fee revenue:											
Rental car license fees	12,597	13,0	)18	421	3%		12,822				
License fees-other	2,348	2,2	210	(138)	(6)%		2,248				
Total rental car and license fees	14,945	15,2	228	283	2%		15,070				
Total concession revenue	\$ 25,680	\$ 27,	142 \$	1,462	6%	\$	25,884				
SANDIEGO							22				
INTERNATIONAL AIRPORT.							32				

LET'S GO.

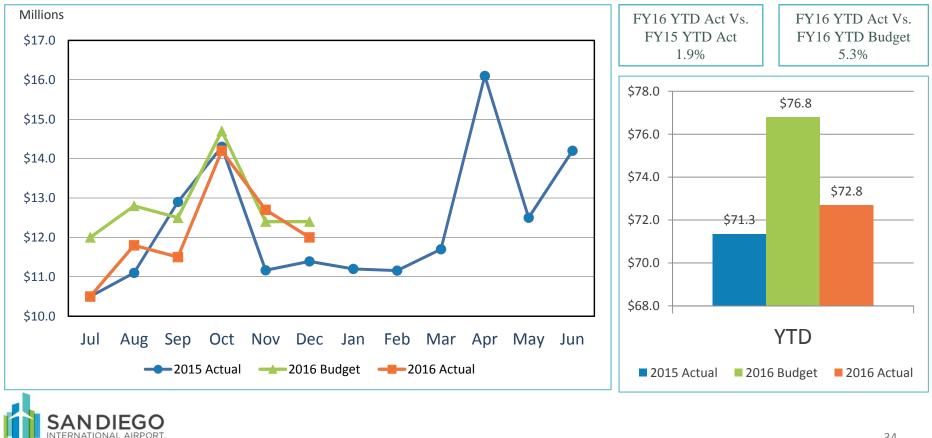
# Operating Revenues for the Six Months Ended December 31, 2015 (Unaudited)

			Variance Favorable	%	Prior
(In thousands)	Budget	Actual	(Unfavorable)	Change	Year
Parking revenue:					
Short-term parking revenue	\$ 12,713	\$ 13,761	\$ 1,048	8%	\$ 12,685
Long-term parking revenue	7,216	8,263	1,047	15%	7,005
Total parking revenue	19,929	22,024	2,095	11%	19,690
Ground transportation permits and citations	2,247	2,745	498	22%	1,646
Ground rentals	6,002	6,306	304	5%	5,545
Grant reimbursements	147	147	-	-	147
Other operating revenue	237	376	139	59%	367
Subtotal	28,562	31,598	3,036	11%	27,395
Total operating revenues	\$ 110,663	\$ 113,764	\$ 3,101	3%	\$ 107,022



33

### Monthly Operating Expenses (Unaudited)



LET'S GO.

# Operating Expenses for the Six Months Ended December 31, 2015 (Unaudited)

			Variance Favorable	%	Prior
(In thousands)	Budget	Actual	(Unfavorable)	Change	Year
Operating expenses:					
Salaries and benefits	\$ 21,862	\$ 20,720	\$ 1,142	5%	\$ 23,478
Contractual services	18,054	17,226	828	5%	14,654
Safety and security	12,585	11,740	845	7%	12,123
Space rental	5,214	5,154	60	1%	5,220
Utilities	6,444	6,059	385	6%	6,060
Maintenance	7,514	8,050	(536)	(7)%	6,509
Equipment and systems	266	270	(4)	(2)%	41
Materials and supplies	210	253	(43)	(21)%	197
Insurance	661	475	186	28%	532
Employee development and support	654	578	76	12%	398
Business development	1,425	923	502	35%	1,291
Equipment rental and repairs	1,889	1,328	561	30%	845
Total operating expenses	\$ 76,778	\$ 72,776	\$ 4,002	5%	\$ 71,348



35

# Financial Summary for the Six Months Ended December 31, 2015 (Unaudited)

			Variance		
			Favorable	%	Prior
(In thousands)	Budget	Actual	(Unfavorable)	Change	Year
Total operating revenues	\$ 110,663	\$ 113,764	\$ 3,101	3%	\$ 107,022
Total operating expenses	76,778	72,776	4,002	5%	71,348
Income from operations	33,885	40,988	7,103	21%	35,674
Depreciation	40,166	40,166	-	-	39,942
Operating income (loss)	\$ (6,281)	\$ 822	\$ 7,103	113%	\$ (4,268)




# Nonoperating Revenues & Expenses for the Six Months Ended December 31, 2015 (Unaudited)

						ariance vorable	%	Prior
(In thousands)	Budget		Actual		(Unfavorable)		Change	Year
Nonoperating revenues (expenses):								
Passenger facility charges	\$	18,680	\$	18,807	\$	127	1%	\$ 17,895
Customer facility charges (Rental Car Center)		16,237		16,725		487	3%	15,767
Quieter Home Program, net		(1,483)		(1,401)		82	6%	(1,209)
Interest income		2,497		3,107		610	24%	2,876
BAB interest rebate		2,316		2,328		12	1%	2,318
Interest expense & debt issuance costs	(	25,544)		(29,317)		(3,773)	(15)%	(31,659)
Bond amortization		2,133		2,133		-	-	2,175
Other nonoperating revenue (expenses)		(5)		(1,573)		(1,568)	-	(210)
Nonoperating revenue, net		14,831		10,809		(4,022)	(27)%	 7,953
Change in Net Position before grant contributions		8,550		11,631		3,081	36%	 3,685
Capital grant contributions		11,442		10,777		(665)	(6)%	2,376
Change in Net Position	\$	19,992	\$	22,408	\$	2,416	12%	\$ 6,061



37



# Statements of Net Position (Unaudited) December 31, 2015 and 2014

# Statements of Net Position (Unaudited) As of December 31, 2015 and 2014 (In Thousands)

	2015	2014
Current assets:		
Cash and investments	\$ 68,595	\$ 68,375
Tenant lease receivable, net of allowance		
of 2015: (\$182,983) and 2014: (\$53,737)	6,480	7,503
Grants receivable	7,452	2,394
Notes receivable-current portion	1,609	1,529
Prepaid expenses and other current assets	7,539	10,830
Total current assets	 91,675	 90,631
Cash designated for capital projects and other	\$ 35,929	\$ 19,323



# Statements of Net Position (Unaudited) As of December 31, 2015 and 2014 (In Thousands)

	2015	2014
Restricted assets:		
Cash and investments:		
Bonds reserve	\$ 61,166	\$ 59,037
Passenger facility charges and interest unapplied	63,317	55,860
Customer facility charges and interest applied	42,225	44,451
Commercial paper reserve	-	-
SBD bond guarantee	4,000	4,000
Bond proceeds held by trustee	226,806	407,144
Commercial paper interest held by trustee	-	-
Passenger facility charges receivable	3,536	3,507
Customer facility charges receivable*	3,136	3,340
Insurance claim reserve	 4,274	4,683
Total restricted assets	\$ 408,460	\$ 582,022



40

	2015	2014
Noncurrent assets:		
Capital assets:		
Land and land improvements	\$ 83,598	\$ 71,082
Runways, roads and parking lots	590,461	570,131
Buildings and structures	1,117,190	1,042,883
Machinery and equipment	38,942	14,230
Vehicles	14,542	5,520
Office furniture and equipment	32,353	32,372
Works of art	8,103	2,629
Construction-in-progress	428,711	351,314
	2,313,900	2,090,162
Less: accumulated depreciation	 (772,687)	(696,777)
Total capital assets, net	\$ 1,541,213	\$ 1,393,384



41

	2015	2014
Other assets:		
Notes receivable - long-term portion	\$ 35,962	\$ 37,613
Investments - long-term portion	95,701	83,600
Net pension asset	-	6,619
Security deposit	350	500
Total other assets	 132,013	 128,332
Deferred outflows of resources		
Deferred pension contributions	 5,853	 -
Total assets and deferred outflows of resources	\$ 2,215,143	\$ 2,213,692



	2015	2014
Current liabilities:		
Accounts payable and accrued liabilities	\$ 54,400	\$ 65,393
Deposits and other current liabilities	4,782	4,403
Total current liabilities	 59,182	69,796
Current liabilities - payable from restricted assets:		
Current portion of long-term debt	11,090	10,695
Accrued interest on bonds		
and commercial paper	32,954	33,151
Total liabilities payable from restricted assets	\$ 44,044	\$ 43,846




	2015	2014
Long-term liabilities - other:		
Revolving line of credit and commercial paper payable	\$ 38,705	\$ 44,884
Other long-term liabilities	6,023	12,846
Long-term debt - bonds net of amortized premium	1,293,867	1,309,242
Total long-term liabilities	1,338,595	 1,366,972
Total liabilities	 1,441,821	 1,480,614
Deferred inflows of resources		
Deferred pension investment gains	8,168	-
Total liabilities and deferred inflows of resources	\$ 1,449,989	\$ 1,480,614



	2015	2014
Net Position:		
Invested in capital assets, net of related debt	\$ 416,478	\$ 427,346
Other restricted	181,286	174,891
Unrestricted:		
Designated	35,929	25,114
Undesignated	 131,461	 105,727
Total net position	\$ 765,154	\$ 733,078





Item 5

San Diego County Regional Airport Authority

Review of the Authority's Investment Report As of December 31, 2015

> Presented by: Geoff Bryant Manager, Airport Finance

> > February 8, 2016



LET'S GO.

This report is prepared for the San Diego County Regional Airport Authority (the "Authority") in accordance with California Government Code Section 53646, which states that "the treasurer or chief fiscal officer may render a quarterly report to the chief executive officer, the internal auditor, and the legislative body of the local agency within 30 days following the end of the quarter covered by the report."

The investment report was compiled in compliance with California Government Code Section 53646 and the Authority's approved Investment Policy. All investment transactions made in the Authority's portfolio during this period were made on behalf of the Authority. Sufficient liquidity and anticipated revenue are available to meet expenditure requirements for the next six months.

Never Par

Scott Brickner, C.P.A. V.P. Finance & Asset Management / Treasurer San Diego County Regional Airport Authority



	Current Period	Prior Period	Change From
	December 31, 2015	September 30, 2015	Prior
Book Value (1)	\$374,488,000	\$360,152,000	\$14,336,000
Market Value (1)	\$373,773,000	\$360,544,000	\$13,229,000
Market Value%	99.81%	100.11%	(0.30%)
Unrealized Gain / (Loss)	(\$715,000)	\$392,000	(\$1,107,000)
Weighted Average Maturity (Days)	354 days	327 days	27
Weighted Average Yield as of Period End	0.77%	0.68%	0.09%
Cash Interest Received- Quarter-to-Date	\$753,000	\$597,000	\$156,000
Cash Interest Received- Year-to-Date	\$1,351,000	\$597,000	\$754,000
Accrued Interest	\$518,000	\$429,000	\$89,000

## Total Portfolio Summary

### Notes:

(1) Increase in portfolio value is primarily due to operating receipts exceeding operating expenditures.



## Portfolio Composition by Security Type

	December 31, 2015 September 30, 2015			CalTrust _	Agency				
	MarketValue	Percent of		Percent of	Permitted by	San Diego	4.0%	Securities	
	Market Value	Portfolio	Market Value	Portfolio	Policy	County Pool		Conateranzeu	
Agency Securities	<b>\$ 27,935,000</b>	7.5%	\$ 43,899,000	12.2%	100%	13.0%		CDs 4.1%	
Collateralized CDs	15,268, <b>000</b>	4.1%	20,297,000	5.6%	30%				
Negotiable CDs	38,486,000	10.3%	34,000,000	9.4%	30%			Negotiable CDs	
Commercial Paper	8,477,000	2.3%	3,989,000	1.1%	25%	LAIF 12.8%		10.3%	
Medium Term Notes	32,433,000	8.7%	27,533, <b>000</b>	7.6%	15%			Commercial	
Bank Demand Deposits	53,11 <b>0,000</b>	14.1%	<b>4</b> 8,169,000	13.4%	1 <b>00%</b>			Paper 2.3%	
Government Securities	86,270,000	23.1%	70,338,000	19.5%	100%	Money_/			
Money Market Funds	311, <b>000</b>	0.1%	688,000	0.2%	20%	Market Funds 0.1%		Medium Term	
LAIF	47,660,000	12.8%	47,682,000	13.2%	\$50 million <sup>(1)</sup>	ULN		Notes 8.7%	
San Diego County Pool	<b>48,725,000</b>	13. <b>0%</b>	<b>48,855,000</b>	13.6%	\$50 million <sup>(2)</sup>	Government			
CalTrust	15,098,000	4.0%	15, <b>094,000</b>	4.2%	\$50 million <sup>(3)</sup>	Securities		Bank Demand	
Total:	\$ 373,773,000	100.0%	\$ 360,544,000	100.0%		23.1%		Deposits 14.1%	

#### Notes:

1.) The \$50 million limit on LAIF is a non-statutory LAIF internal limit. It does not apply to bond proceeds.

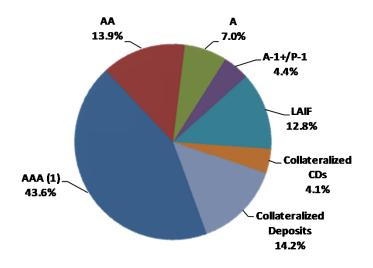
2.) The San Diego County Investment Pool mirrors the LAIF internal limit and does not apply to bond proceeds.

3.) The CalTrust mirrors the LAIF internal limit and does not apply to bond proceeds.



## Portfolio Composition by Credit Rating

	December 3	<b>31, 2015</b>	September	30, 2015
		Percent of		Percent of
	Market Value	Portfolio	Market Value	Portfolio
AAA <sup>(1)</sup>	\$ 163,240,000	43.6%	\$ 163,781,000	45.4%
AA	51,789,000	13.9%	51,847,000	14.4%
Α	26,227,000	7.0%	16,778,000	4.7%
A-1+/P-1	16,477,000	4.4%	11,990,000	3.3%
LAIF	47,660,000	12.8%	47,682,000	13.2%
Collateralized CDs	15,268,000	4.1%	20,297,000	5.6%
Collateralized Deposits	53,112,000	14.2%	48,169,000	13.4%
Total:	\$ 373,773,000	100.0%	\$ 360,544,000	100.0%



#### Notes:

1.) Includes investments that have split ratings between S&P (AA+), Moodys (AAA) and Fitch (AAA)



## Portfolio Composition by Maturity (1)

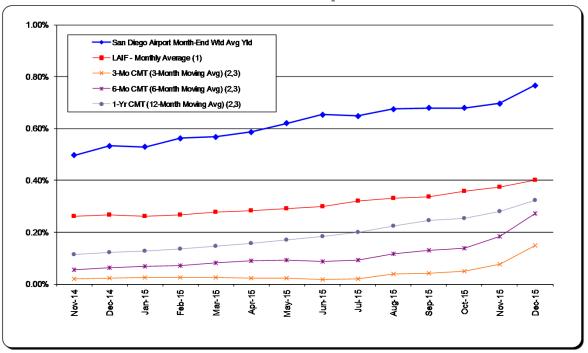
	December 3	1, 2015	September 3	180								
		Percent of		Percent of	160	┝╺┏╸						
	Market Value	Portfolio	Market Value	Portfolio	140							
0-3 Months	\$ 164,905,000	44.1%	\$ 170,536,000	47.3%	140							
3 - 6 Months	22,240,000	6.0%	-	0.0%								
6 - 9 Months	14,264,000	3.8%	17,784,000	4.9%	uns 100 80 الانماني 100 ع							
9 - 12 Months	19,795,000	5.3%	31,477,000	8.7%	≣ ₩ \$ 60							
1 - 2 Years	48,533,000	13.0%	64,487,000	17.9%	40							
2 - 3 Years	88,767,000	23.7%	76,260,000	21.2%	-							
Over 3 Years	15,269,000	4.1%	-	0.0%	20							
Total:	\$ 373,773,000	100.0%	\$ 360,544,000	100.0%		0 - 3 Months	3 - 6 Months	6 - 9 Months	9 - 12 Months	1 - 2 Years	2 - 3 Years	Over 3 Years

### Notes:

1.) The 0-3 Quarter category includes investments held in the LAIF, CalTrust, and the San Diego County Investment Pool.



## Benchmark Comparison



#### Notes:

1.) Benchmark data for LAIF is the average monthly effective yield.

- 2.) CMT stands for Constant Maturity Treasury. This data is published in Federal Reserve Statistical Release H.15 and represents an average of all actively traded Treasury securities having that time remaining until maturity. This is a standard industry benchmark for Treasury securities.
- 3.) The CMT benchmarks are moving averages. The 3-month CMT is the daily average for the previous 3 months, the 6-month CMT is the daily average for the previous 6 months, and the 1-year CMT is the daily average for the previous 12-months.



## Detail of Security Holdings As of December 31, 2015

Settlement	Security		Maturity		Purchase		Market	Market	Days to	Yield to
Date	Description	Coupon	Date	Par Value	Price	Book Value	Price	Value	Maturity	Maturity
10/10/15				=		E 007 E00		4 000 400	4000	
10/16/15	FNMA	1.125	10/19/18	5,000,000	100.550	5,027,500	99.36	4,968,100	1023	0.939
01/30/13	FNMA	1.030	01/30/18	3,500,000	99.990	3,499,650	99.52	3,483,270	761	1.032
	FHLMC	0.875	10/14/16	9,000,000	100.180	9,027,400	100.07	9,006,660	288	0.814
12/10/13	FHLB	0.625	12/28/16	5,000,000	99.816	4,990,800	99.78	4,989,050	363	0.438
09/08/14	FNMA	1.000	09/27/17	5,500,000	99.722	5,484,710	99.78	5,487,625	636	1.093
	Agency Total			28,000,000		28,030,060		27,934,705	560	0.851
07/02/15	East West Bk CD	0.600	07/02/16	10,264,422	100.000	10,264,422	100.00	10,264,422	184	0.600
10/21/15	East West Bk CD	0.400	04/25/16	5,004,001	100.000	5,004,001	100.00	5,004,001	116	0.400
				45 000 400		45 000 400		45 000 400	400	0.504
	Collateralized CDs Total			15,268,423		15,268,423		15,268,423	162	0.534
09/11/14	US Bank CD	1.375	09/11/17	4,000,000	100.000	3,993,560	99.63	3,985,240	620	1.430
11/17/15	SKANDINAV ENSKD CD	1.480	11/16/17	4,500,000	100.000	4,500,000	100.00	4,500,000	686	1.480
11/18/15	HSBC BK C/D	0.954	11/17/17	4,000,000	100.000	4,000,000	100.00	4,000,000	687	0.954
09/29/14	Toronto Dominion CD	0.900	09/29/16	5,000,000	100.000	5,000,000	100.00	5,000,000	273	0.900
04/10/15	CANADIAN IMP CD	1.010	04/06/17	5,000,000	100.000	5,000,000	100.00	5,000,000	462	1.010
04/27/15	RABOBANK CD	1.070	04/21/17	4,000,000	100.000	4,000,000	100.00	4,000,000	477	1.070
05/29/15	NORDEA BK CD	1.150	05/26/17	4,000,000	100.000	4,000,000	100.00	4,000,000	512	1.150
08/11/15	CREDIT SUISSE CD	0.670	05/06/16	4,000,000	100.000	4,000,000	100.01	4,000,280	127	0.670
08/19/14	Goldman Sachs CD	0.900	08/12/16	4,000,000	100.000	4,000,000	100.00	4,000,000	225	0.900
	Negotiable CDs Total			38,500,000		38,493,560		38,485,520	451	1.062



## Detail of Security Holdings As of December 31, 2015

Settlement Date	Security Description	Coupon	Maturity Date	Par Value	Purchase Price	Book Value	Market Price	Market Value	Days to Maturity	Yield to Maturit
07/15/15	BNP PARIBAS FIN DC/P	0.570	04/08/16	4,000,000	99.576	3,983,027	99.83	3,993,240	99	0.572
12/31/15	TOYOTA MTR CRED DC/P	0.800	06/22/16	4,500,000	99.566	4,481,800	99.63	4,483,440	174	0.803
	Commercial Paper Total			8,500,000		8,464,827		8,476,680	139	0.694
05/12/15	APPLE INC NOTES	1.000	05/03/18	4,000,000	99.121	3,964,840	99.19	3,967,520	854	1.302
01/15/15	BERKSHIRE HATHAWAY	0.553	01/12/18	5,000,000	100.000	5,000,000	99.77	4,988,600	743	0.554
07/18/14	WELLS FARGO CO Notes	3.678	06/15/16	4,700,000	105.559	4,961,273	101.25	4,758,750	167	0.73
07/17/15	GECC MTN	1.625	04/02/18	4,950,000	105.364	4,968,018	100.33	4.966.187	823	1.48
12/28/15	JPM CHASE & CO NT	1.800	01/25/18	5,000,000	99.888	4,994,400	99.87	4,993,300	756	1.85
11/19/14	CHEVRON CORP	1.345	11/15/17	5,000,000	100.199	5,009,950	99.69	4,984,250	685	1.34
09/14/15	AMERICAN EXPRESS MTN	1.800	07/31/18	2,980,000	99.759	2,972,818	99.82	2,974,666	943	1.88
11/01/13	COCA COLA CORP NOTE	0.750	11/01/16	800,000	100.080	799,080	99.89	799,128	306	0.78
	Medium Term Notes			32,430,000		32,670,379		32,432,400	682	1.26
02/26/15	U.S. Treasury	0.750	02/28/18	10,145,000	99.203	10,050,669	99.15	10.058,565	790	1.01
	U.S. Treasury	1.500	12/31/18	15,200,000	100.516	15,295,391	100.45	15,268,856	1096	1.32
	U.S. Treasury	1.000	03/31/17	6,000,000	100.175	6,013,594	100.16	6,009,360	456	0.94
	U.S. Treasury	0.750	03/31/18	16,050,000	99.477	15,965,988	99.11	15,906,353	821	0.92
11/13/15	U.S. Treasury	1.250	11/30/18	11,000,000	100.234	11,002,578	99.83	10,981,520	1065	1.24
12/30/14	U.S. Treasury	0.750	12/31/17	6,600,000	98.730	6,528,242	99.32	6,555,384	731	1.18
06/18/14	U.S. Treasury	0.875	01/31/17	3,070,000	100.199	3,076,116	100.01	3,070,246	397	0.79
	U.S. Treasury	1.000	05/31/18	15,000,000	99.762	14,964,258	99.49	14,923,200	882	1.08
06/18/14	U.S. Treasury	0.875	06/15/17	3,500,000	99.967	3,488,516	99.89	3,496,185	532	0.98
	Government Total			86,565,000		86,385,351		86,269,668	849	1.093



## Detail of Security Holdings As of December 31, 2015

Settlement	Security		Maturity		Purchase		Market	Market	Days to	Yield to
Date	Description	Coupon	Date	Par Value	Price	Book Value	Price	Value	Maturity	Maturity
	East West Bank			103,880	100.000	103,880	100.00	103,880	1	0.350
	East West Bank			26,630,588	100.000	26,630,588	100.00	26,630,588	1	0.350
	Wells Fargo Bank			4,056,072	100.000	4,056,072	100.00	4,056,072	1	0.150
	US Bank General Acct			17,264,551	100.000	17,264,551	100.00	17,264,551	1	0.000
	Torrey Pines Bank			5,056,508	100.000	5,056,508	100.00	5,056,508	1	0.400
	Bank Demand Deposits			53,111,600		53,111,600		53,111,600	1	0.226
	DREYFUS GOVT INVEST			311,417	100.000	311,417	100.00	311,417	1	0.000
	Money Market Fund			311,417		311,417		311,417	1	0.000
	Local Agency Invstmnt Fd			47,709,173	100.000	47,709,173	99.90	47,659,623	1	0.400
	San Diego County Inv Pool			48,944,785	100.000	48,944,785	99.55	48,724,602	1	0.670
	CalTrust			15,098,348	100.000	15,098,348	100.00	15,098,348	1	0.560
	Grand Total			\$ 374,438,746	100.09	\$ 374,487,923	99.81	\$ 373,772,986	354	0.766



### *Portfolio Investment Transactions From October 1st, 2015 - December 31st, 2015*

Settle	Security	Security			Mature	Call	Unit		
Date	Description	Туре	CUSIP	Coupon	Date	Date	Price		Amount
PURCHASES	8								
10/16/15	FNMA NTS	AGCY	3135G0E58	1125	10/19/18		100.550	\$	5,034,5
		CD	3 B5G0E58					Þ	
10/27/15	East West Bank CD			0.400	04/25/16		100.000		5,000,
11/13/15	USTREASNTS	USTREASNTS	912828A34	1125	11/30/18		100.023		11,064,9
11/17/15	SKANDINA VISKA CD	CD CD	83050FBG5	1480	11/16/17		100.000		4,500,0
11/18/15	HSBC BANK		40428A R41	0.954	11/17/17		100.000		4,000,0
12/07/15	USTREASNTS	US TREAS NTS	912828A75	1.500	12/31/18		100.688		10,032,
12/23/16	USTREASNTS	US TREAS NTS	912828A75	1.500	12/31/18		100.516		5,365,
12/23/15	TOYOTA MTR CRED DC/P	CP	89233GFN1	0.800	08/22/16		99.596		4,481,
12/28/15	JPM CHASE & CONT	MTN	46625HJG6	1.800	01/25/18		99.888		5,032
								\$	54,512,
CALLS									
10/16/16	FHLMC	AGCY CALL	3134G33M0	1.050	01/16/18	10/16/15	100.040	\$	3,00
								\$	3,001,
MATURITIES									
10/21/14	East West Bank CD	CD		0.500	10/21/15		100.000	\$	10,050
								\$	10,050
WITHDRAW	ALS / SALES / TRANSFERS								
10/16/16	USTREASNTS	US TREAS NTS	912828RF9	1000	08/31/16		100.594	\$	2,014
11/13/15	FHLB	AGCY	3133834R9	0.375	06/24/16		99.926		5,00
11/13/15	FHLB	AGCY	3130A 2T 97	0.500	09/28/16		99.875		3,19
11/13/15	USTREASNTS	USTREASNTS	912828RF9	1.000	08/31/16		100.352		2,90
11/17/15	FNMA NTS	AGCY	3135G0ZL0	1.000	09/27/17		100.213		4,51
11/18/15	HSBC BANK C/D	CD	40428AC54	0.880	08/15/16		100.104		4,01
12/07/15	USTREASNTS	US TREAS NTS	912828A 91	0.750	01/15/17		99.996		3,008
12/07/15	FHLB	AGCY	3130A2T97	0.500	09/28/16		99.823		5,09
12/07/15	USTREASNTS	US TREAS NTS	912828SC5	0.875	01/31/17		100.125		1,938
								\$	31,693,

LET'S GO.

## Bond Proceeds Summary SUMMARY OF 2010, 2013 & 2014 BOND PROCEEDS\*

### As of: December 31, 2015


(in thousands)

	Ser	ies 2010	Se	eries 2013	Sei	ries 2014		Total	Yield	Rating
Project Fund										-
LAIF	\$	-	\$	-	\$	4,236	\$	4,236	0.40%	N/R
SDCIP		-		28,644		43,585		72,229	0.67%	AAAf
	\$	-	\$	28,644	\$	47,821	\$	76,465		
Capitalized Interest										
SDCIP	\$	-		17		133	\$	150	0.67%	AAAf
	\$	-	\$	17	\$	133	\$	150		
Debt Service Reserve & C	\$		\$	17	\$	133	\$	150		
Debt Service Reserve & C SDCIP	\$			17 33,162		133 28,563	\$ \$	150 91,851	0.67%	AAAf
	\$ Coverage Fund	<u>s</u>							0.67% 0.80%	AAAf N/R
SDCIP	\$ Coverage Fund	<u>s</u> 30,126	\$		\$			91,851		



## Bond Proceeds Investment Transactions From October 1<sup>st</sup>, 2015 - December 31<sup>st</sup>, 2015

Settle		Security			Mature	Call	Unit	
Date Desc	ription	Туре	CUSIP	Coupon	Date	Date	Price	Amount
PURCHASES								
UNCHASES								
							Ś	
							Ļ	
ALLS								
							\$	
IATURITIES								
							\$	
EPOSITS								
							\$	
							ڔ	
VITHDRAWALS / SALES								
				0.60				5.040
0/29/2015 SDCIP (2013 Bonds) 1/12/2015 SDCIP (2013 Bonds)		SDCIP SDCIP		0.60 0.62			1.000 \$ 1.000	5,012 5,147
1/23/2015 LAIF (2014 Bonds)		LAIF		0.37			1.000	13,791
2/22/2015 LAIF (2014 Bonds)		LAIF		0.40			1.000	13,228
2/31/2015 Transfer to Debt Service P&I Fund	s (2014 Bonds)	SDCIP		0.67			1.000	8,170
							\$	45,351



# **Questions**?



### SAN DIEGO COUNTY REGIONAL AIRPORT AUTHORITY EXECUTIVE COMMITTEE

Item No. **6** 

Meeting Date: FEBRUARY 8, 2016

Subject:

### Pre-Approval of Travel Requests and Approval of Business and Travel Expense Reimbursement Requests for Board Members, the President/CEO, the Chief Auditor and General Counsel

### Recommendation:

Pre-approve Travel Requests and approve Business and Travel Expense Reimbursement Requests.

### Background/Justification:

Authority Policies 3.30 (2)(b) and (4)(b) require that business expenses reimbursements of Board Members, the President/CEO, the Chief Auditor and the General Counsel be approved by the Executive Committee and presented to the Board for its information at its next regularly scheduled meeting.

Authority Policy 3.40 (2)(b) and (3)(b) require that travel expense reimbursements of Board Members, the President/CEO, the Chief Auditor and the General Counsel be approved by the Executive Committee and presented to the Board for its information at its next regularly scheduled meeting.

The attached reports are being presented to comply with the requirements of Policies 3.30 and 3.40.

### Fiscal Impact:

Funds for Business and Travel expenses are included in the FY 2015-2016 Budget.

### Environmental Review:

- A. This Board action is not a project that would have a significant effect on the environment as defined by the California Environmental Quality Act (CEQA), as amended. 14 Cal. Code Regs. §15378. This Board action is not a "project" subject to CEQA. Cal. Pub. Res. Code §21065.
- B. California Coastal Act Review: This Board action is not a "development" as defined by the California Coastal Act. Cal. Pub. Res. Code §30106.

### Page 2 of 2

### Application of Inclusionary Policies:

Not applicable

### Prepared by:

TONY R. RUSSELL DIRECTOR, CORPORATE & INFORMATION GOVERNANCE/AUTHORITY CLERK

# **TRAVEL REQUEST**

# **THELLA F. BOWENS**

GENERAL INSTRUCTIONS: A. All travel requests must conform to applicable provisions of Policies <u>3.30</u> and B. Personnel traveling at Authority expense shall, consistent with the provisions the most economical means available to affect the travel.	
1. TRAVELER: Travelers Name:	Dept: _6
Position: 门 Board Member 🦙 President/CEO 门 Gen. Counsel	Chief Auditor
C All other Authority employees (does not require executive committee	ee administrator approval)
2. DATE OF REQUEST: 1/28/16 PLANNED DATE OF DEPARTURE/RETURN:	2/24/16 / 2/25/16
3. DESTINATIONS/PURPOSE (Provide detailed explanation as to the purpose of the of paper as necessary); Destination: Washington, DC Purpose: Meeting with Fill Legislative Staff Re; CBP Explanation:	ederal Executive and
4. PROJECTED OUT-OF-TOWN TRAVEL EXPENSES A. TRANSPORTATION COSTS: AIRFARE OTHER TRANSPORTATION (Taxl, Train, Car Rental) B. LODGING C. MEALS D. SEMINAR AND CONFERENCE FEES E. ENTERTAINMENT (If applicable) F. OTHER INCIDENTAL EXPENSES TOTAL PROJECTED TRAVEL EXPENSE S	800.00 100.00 250.00 100.00 50.00 1300.00
CERTIFICATION BY TRAVELER By my signature below, I certify that the ab associated expenses conform to the Authority's Policies 3.30 and 3.40 and are reason Authority's business. Travelers Signature:	
<b>CERTIFICATION BY ADMINISTRATOR</b> (Where Administrator is the Exect Clerk's signature below, I certify the following:         1.       I have conscientiously reviewed the above out-of-town travel request and the 2.         2.       The concerned out-of-town travel and all identified expenses are necessary Authority's business and reasonable in comparison to the anticipated benefit         3.       The concerned out-of-town travel and all identified expenses conform to the Authority's Policies 3.30 and 3.40.         Administrator's Signature:       Administrator's Signature:	e details provided on the reverse. for the advancement of the t to the Authority.
AUTHORITY CLERK CERTIFICATION ON BEHALF OF EXECUTIVE	<u>E COMMITTEE</u>
l,	that this document was approved ling.
NEW Out of	Town Travel Request (eff. 2-9-10)

### **GENERAL INSTRUCTIONS:**

- A. All travel requests must conform to applicable provisions of Policies 3.30 and 3.40.
- B. Personnel traveling at Authority expense shall, consistent with the provisions of Policies <u>3.30</u> and <u>3.40</u>, use the most economical means available to affect the travel.

1,	TRAVELER:	

Travelers Na		s	-		Dept:	6
Position:	Board Member	President/CEO	C G	len. Counsel	- ' '	Chief Auditor
	All other Authority	employees (does not re	quire exe	cutive committe	ee admir	nistrator approval)
2, DATE OF F	REQUEST: 1/12/16	PLANNED DATE OF	DEPARTI	JRE/RETURN:	4/3/16	<i>I</i> 4/6/16
of paper as	TONS/PURPOSE (Provi necessary): n: Orlando, FL	P		Attend ACI-N/	-	
Explanatio	on;					nan manana ang kanana a
	ED OUT-OF-TOWN TRA					
A. 1P •	ANSPORTATION COS	10,		\$	650,00	0
•	OTHER TRANSPORT	ATION (Taxi, Train, Ca	r Rental)	\$ \$ \$ \$ \$ \$ \$	100.00	D
	DGING			\$	700.00	
C. MI				\$	250.00	
	MINAR AND CONFER			\$	820.00	<u> </u>
	ITERTAINMENT (If app			\$	50.00	
F. 01				<u> </u>	50.00	
	TOTAL PROJECTED	IRAVEL EXPENSE		<del></del>	2570.00	J

**<u>CERTIFICATION BY TRAVELER</u>** By my signature below, I certify that the above listed out-of-town travel and associated expenses conform to the Authority's Policies 3.30 and 3.40 and are reasonable and directly related to the

Authority's business.	Att Alla	Amu	intern		
Travelers Signature;	Mella	RIVU	10 M	Date:	1/13/2016
(		U M	•		( ) · · · · · · · · · · · · · · · · · ·

**<u>CERTIFICATION BY ADMINISTRATOR</u>** (Where Administrator is the Executive Committee, the Authority Clerk's signature is required).

Clerk's signature is required).

By my signature below, I certify the following:

- 1. I have conscientiously reviewed the above out-of-town travel request and the details provided on the reverse.
- 2. The concerned out-of-town travel and all identified expenses are necessary for the advancement of the Authority's business and reasonable in comparison to the anticipated benefit to the Authority.
- 3. The concerned out-of-town travel and all identified expenses conform to the requirements and intent of Authority's Policies <u>3.30</u> and <u>3.40</u>.

Administrator's Signature:

Date:

### AUTHORITY CLERK CERTIFICATION ON BEHALF OF EXECUTIVE COMMITTEE

hereby certify that this document was approved (Please leave blank. Whoever clerk's the meeting will insert their name and title.) by the Executive Committee at its meeting.

(Leave blank and we will insert the meeting date.)

### **GENERAL INSTRUCTIONS:**

- A. All travel requests must conform to applicable provisions of Policies 3.30 and 3.40.
- B. Personnel traveling at Authority expense shall, consistent with the provisions of Policies <u>3.30</u> and <u>3.40</u>, use the most economical means available to affect the travel.

1. TRAVELER: Travelers Name:	Thella Bowens				Dept:	6	
T.	Board Member	President/CEO	🗂 Ger	n. Counsel			Chief Auditor
Position:	All other Authority em	nlovees (doos not	raquira avaqu	the commit	ttaa admir	uietrator s	annrovel)
	-						
2. DATE OF REC	UEST: <u>1/25/16</u>	PLANNED DATE C	F DEPARTUR	E/RETURN:	4/13/16	5 /	4/18/16
of paper as ne	NS/PURPOSE (Provide cessary): Gold Coast, Australia	e detailed explanat	ion as to the p Purpose: At Fund Meetin	tend ACI W			
A. TRAN • AI • O B. LODG C. MEAL D. SEMII E. ENTE F. OTHE		3: TON (Taxi, Train, ( ICE FEES able) NSES		\$ \$ \$ \$ \$ \$ \$ \$ \$ \$ \$ \$ \$ \$	10145.0 100.0 900.0 400.0 50.0 11595.0		•
CERTIFICATIO	ON BY TRAVELER	By my signature	below, I certif	y that the a	ibove liste	d out-of-	town travel and
Authority's busine Travelers Signal	ture: Multa	flou	$\mathcal{O}$	[	Date:	1/2	\$/16
Provide State of the second state of the secon	ON-BY ADMINIST	RATOR (Where	Administrato	r is the Exe	ecutive Co	mmittee,	the Authority
<ol> <li>I have co</li> <li>The conc</li> <li>Authority</li> <li>The conc</li> </ol>	is required). below, I certify the folic nscientiously reviewed erned out-of-town trave 's business and reason erned out-of-town trave 's Policies <u>3.30</u> and <u>3.4</u>	the above out-of-t el and all identified able in comparison el and all identified	expenses are n to the antici	e necessar pated bene	y for the a fit to the A	dvancen \uthority.	nent of the
Administrator's	Signature:		·F		Date	);	
AUTHORITY (		ATION ON BEH	IALF OF E	XECUTIN	/E COM	MITTE	
			ŕ	ereby certi	fv that this	s docume	ent was approved
	Whoever clerk's the meetir Committee at its		and title.)	me	eeting.		
by the Excoutive	//	eave blank and we will	insert the meetir	ndete )	an G		

(Leave blank and we will insert the meeting date.)

NEW Out of Town Travel Request (eff. 2-9-10)

# **MARK BURCHYETT**

#### GENERAL INSTRUCTIONS: A. All travel requests must conform to applicable provisions of Policies 3.30 and 3.40. B. Personnel traveling at Authority expense shall, consistent with the provisions of Policies 3.30 and 3.40, use the most economical means available to affect the travel. 1. TRAVELER: Travelers Name: Mark Burchyett Dept: 016 Board Member □ President/CEO Gen. Counsel Chief Auditor Position: All other Authority employees (does not require executive committee administrator approval) PLANNED DATE OF DEPARTURE/RETURN: 5/21/2016 / 5/25/2016 2. DATE OF REQUEST: 2/3/2016 3. DESTINATIONS/PURPOSE (Provide detailed explanation as to the purpose of the trip- continue on extra sheets of paper as necessary): Destination:Austin, Texas Purpose: 2016 Association of Local Govt Conference Explanation: PROJECTED OUT-OF-TOWN TRAVEL EXPENSES A. TRANSPORTATION COSTS: AIRFARE \$ 400 OTHER TRANSPORTATION (Taxi, Train, Car Rental) \$ 280 B. LODGING \$ 540 C. MEALS \$ 200 D. SEMINAR AND CONFERENCE FEES \$ 450 E. ENTERTAINMENT (If applicable) \$ F. OTHER INCIDENTAL EXPENSES \$ 100 TOTAL PROJECTED TRAVEL EXPENSE \$ 1,970 CERTIFICATION BY TRAVELER By my signature below, I certify that the above listed out-of-town travel and associated expenses conform to the Authority's Policies 3.30 and 3.40 and are reasonable and directly related to the Authority's business. Travelers Signature: Date: CERTIFICATION BY ADMINISTRATOR (Where Administrator is the Executive Committee, the Authority Clerk's signature is required). By my signature below, I certify the following: 1. I have conscientiously reviewed the above out-of-town travel request and the details provided on the reverse. The concerned out-of-town travel and all identified expenses are necessary for the advancement of the Authority's business and reasonable in comparison to the anticipated benefit to the Authority. The concerned out-of-town travel and all identified expenses conform to the requirements and intent of Authority's Policies 3.30 and 3.40. Administrator's Signature: Date:

### AUTHORITY CLERK CERTIFICATION ON BEHALF OF EXECUTIVE COMMITTEE

(Please leave blank. Whoever clerk's the meeting will insert their name and title.)

, hereby certify that this document was approved

meeting.

by the Executive Committee at its

(Leave blank and we will insert the meeting date.)

# **TRAVEL EXPENSE**

# **THELLA F. BOWENS**

### SAN DIEGO COUNTY REGIONAL AIRPORT AUTHORITY TRAVEL EXPENSE REPORT

(To be completed within 30 days from travel return date)

TRAVELE	ER:	Thella F. Bowens		. 1	DEPT. NAM	/IE & NO.	·	Exe	cutive Of	fice/BU 6	
DEPARTU	JRE DATE:	1/7/2016	RETUR	N DATE:	····,	1/11/2016	3	REPO	RT DUE:	2	/10/16
DESTINA	TION:	Maui, HI									
and appro	vals. Please at	rity Travel and Lodging Expense Re tach all required supporting docume xplained in the space provided below	ntation. All rec	olicy, Artic eipts must	le 3, Part 3 be detailed	4, Sectio 1, (credit d	n 3.40, ou card receip	tlining app ts do not j	roprlate re provide su	imbursable fficient det	expenses all), Any
			Authority Expenses				Employ	e Expen	805		
			(Prepaid by Authority)	SUNDAY	MONDAY 1/11/16	TUESDAY	WEDNESDAY	THURSDAY	FRIDAY	SATURDAY 1/9/16	TOTALS
Air Fare, F	Railroad, Bus <i>(a</i>	ttach copy of itinerary w/charges)	\$539.00						1010	1/8/10	0.00
· · · · · · · · · · · · · · · · · · ·		copy of flyer/registration expenses)									0.00
Rental Car	r*				167.87	*****	1				167.87
Gas and C	) <b>  *</b>				5.00	·····	1		1		5.00
Garage/Pa	arking*										0.00
Mileage - a	attach mileage f	orm*								1	0.00
Taxi and/o	or Shuttle Fare (	include tips pd.)*									0.00
Hotel*			\$709.98						354.99	354.99	709.98
Telephone	, Internet and F	ax*									0.00
Laundry*											0.00
	arately paid (ma	aids,bellhop,other hotel srvs.)									0.00
Meals	Breakfast*			7.00					37,50	37.50	82.00
(include	Lunch*			21.42	25,88						47.30
tips pd.)	Dinner*	·		63.56	-					20,66	84.22
	Other Meals		A STATE OF A DATA AND A DATA AND A DATA		201202020000000000000000000	10 10					0.00
		ible expense				法特别的	The second	的政治		和自己	深美 於 部 :
Hospitality											0.00
Miscellane	ous:										0,00
											0.00
											0.00
	letailed receipts										0.00
1997 - 1997 -		Total Expenses prepaid by Authority	1,248.98	91,98	198.75	0.00	0.00	0.00	392.49	413.15	1,096.37
Explanatio	n:				Total Expe	enses Pre	paid by Au	thority	······································		1,248.98
					Total Expe (including		urred by Er ances)	nployee			1,096.37
					Grand Tr	ip Total	一個體體				2,345.35
					Less Casl	Advance	∋ (attach copy	of Authority	ck)		
							paid by Au				1,248.98
10in nom	ar and hueinase	affiliations of any persons whose meals w	vara nald hu taava	lor	Due Trav	eler (posi	tive amoun	$(t)^2$			
<sup>2</sup> Prepare	Check Request		vere paid by trave	187.	Due Auth	ority (neg	gative amo	unt) <sup>s</sup>			1,096.37
*Attach pe	ersonal check pay	able to SDCRAA			N	ofe: Send	this report t	o Account	ing even if	the amoun	t is \$0.

I as traveler or administrator acknowledge that I have read, understand and agree to Authority policies 3.40 - Travel and Lodging Expense Reimbursement Policy<sup>4</sup> and 3.30 - Business Expense Reimbursement Policy<sup>5</sup> and that any purchases/claims that are not allowed will be my responsibility. I further certify that this report of travel expenses were incurred in connection with official Authority business and is true and correct. <u>Travel and Lodging Expense Reimbursement Policy 3.40</u> <u>Business Expense Reimbursement Policy 3.30</u>

Prepared By:	h Kim Ayers	Ext.:	2447
Fraveler Signature:	ATALLA A ALANA	Date:	1/28/16
Approved By:	Crique o per	Date:	., .,

(Please leave blank. Whoever clerk's the meeting will insert their name and title.)

(Leave blank and we will insert the meeting date.)

Failure to attach required documentation will result in the delay of processing reimbursement. If you have any questions, please see your department Administrative Assistant or call Accounting at ext. 2806.

C:\Users\kayers\AppData\Roaming\OpenText\OTEdit\EC\_ECMS\c6114578\ExpenseRpt-Maul-TB

### **GENERAL INSTRUCTIONS:**

- A. All travel requests must conform to applicable provisions of Policies 3.30 and 3.40.
- B. Personnel traveling at Authority expense shall, consistent with the provisions of Policies <u>3.30</u> and <u>3.40</u>, use the most economical means available to affect the travel.

1. TRAVELER:			·	
Travelers Nan	ne: <u>Maria Thella F. Bowens</u>		Dept: 6	
Position:	E Board Member President/CEO	Gen. Counsel		Chief Auditor
	🗂 All other Authority employees (does not require	e executive committ	ee administr	ator approval)
2. DATE OF RI	EQUEST: 8/20/15 PLANNED DATE OF DEP	ARTURE/RETURN:	1/8/16	<i>I</i> 1/11/16
3. DESTINATI of paper as Destination	n: Maui, HI Purpo	to the purpose of th ose: Attend AAAE F I Meeting	·	
Explanation	n: NOTE: Per AAAE policy, airfare and hotel exp	penses are reimburs	sable for one	e meeting per vear
A, TRA • B. LOI		\$	600.00 250.00 1500.00	
E. ENT	ALS MINAR AND CONFERENCE FEES FERTAINMENT (If applicable) HER INCIDENTAL EXPENSES TOTAL PROJECTED TRAVEL EXPENSE	\$ \$ \$ \$ \$	400.00 710.00 50.00 3510.00	
CERTIFICAT associated expe Authority's busin Travelers Sign		3.40 and are reaso	ove listed ou onable and c te: 344	ut-of-town travel and lirectly related to the
CERTIFICAT	ION BY ADMINISTRATOR (Where Admin	istrator is the Exect	utive Commi	ittee, the Authority
Clerk's signatur	e is required).			
By my signatur	e below, I certify the following:			
1. I have c	conscientiously reviewed the above out-of-town tra	avel request and the	e details prov	vided on the reverse.
<ol><li>The cor</li></ol>	ncerned out-of-town travel and all identified expen ty's business and reasonable in comparison to the	ses are necessary f	or the adva	ncement of the
	cerned out-of-town travel and all identified owner			

3. The concerned out-of-town travel and all identified expenses conform to the requirements and intent of Authority's Policies <u>3.30</u> and <u>3.40</u>.

Administrator's Signature:

Date;

meeting.

A ....

### AUTHORITY CLERK CERTIFICATION ON BEHALF OF EXECUTIVE COMMITTEE

I Lovraine Bennett, Asst. Authority Gent Thereby certify that this document was approved (Please leave blank. Whoever clerk's the meeting will insert their name and title.)

by the Executive Committee at its (Leave blank and we will insert the meeting date.)

NEW Out of Town Travel Request (eff. 2-9-10)

## **TRAVEL**TRUST

Traveltrust Corporation 374 North Coast Hwy 101, Suite F Encinitas, CA 92024 Phone: (760) 635-1700

ADD TO OUTLOOK

Wednesday, 6JAN 2016 12:23 PM EST

### Passengers: THELLA BOWENS (06)

Agency Reference Number: EIGKGN

Click here to view your current itinerary or ETicket receipt on-line: tripcase.com

United Airlines Confirmation IBHNCB

Al

Alf

CA

Please review your itinerary and report any discrepancies to Traveltrust within 24hrs of receipt Be sure to visit <u>www.traveltrust.com</u> for additional travel information

You are a valued client and we want to do everything possible to make your trip enjoyable and worry free. Because the unexpected can occur, we offer the Travel Insured Plan. It has excellent benefits and combines insurance coverage with Emergency Hotline Services. Please click the following link for a free quote or more information. <u>Click Here</u> (Currently Available For U.S. Departures Only)

FLIGHT CHANGE OUTBOUND)

IR	Thursday, 7JAN-2016		
	United Airlines Operated By: /SKYWEST DBA UNITED EXPRESS	Flight Number: 6321	Class: Z-Business
	From: San Diego CA, USA	Depart: 07:36 AM	
	To: Los Angeles CA, USA	Arrive: 08:40 AM	
	Stops: Nonstop	Duration: 1 hour(s) 4 minute(s)	
	Seats: 04A	Status: CONFIRMED	Miles: 98 / 157 KM
	Equipment: E7W/AIR		
	DEPARTS SAN TERMINAL 2 - ARRIVES LAX TERMIN Frequent Flyer Number:	IAL 8	
	United Airlines Confirmation number is IBHNCB		
IR -	Thursday: 7JAN 2016		
*******	United Airlines	Flight Number: 0417	Class: Z-Business
	From: Los Angeles CA, USA	Depart: 10:05 AM	
	To: Kahului Maui HI, USA	Arrive: 01:55 PM	
	Stops: Nonstop	Duration: 5 hour(s) 50 minute(s)	
	Seats: 06A	Status: CONFIRMED	Miles: 2483 / 3973 KM
	Equipment: Boeing 757 200 Jet	MEAL: LUNCH	
	DEPARTS LAX TERMINAL 7 Frequent Flyer Number:		
	United Airlines Confirmation number is IBHNCB		
AR	Thursday, 7JAN 2016		<b>a</b>
*****	Hertz Rent A Car	Confirmation Number: G76405799	an unanderstanderstanderstanderstanderstanderstanderstanderstanderstanderstanderstanderstanderstanderstandersta 319GOLD-
	Pickup: Kahului Maui HI, USA	Pick up Time: 01:55 PM	
	Location: 850 WEST MOKUEA PLACE KAHULUI, HI, 9	-	
	Drop Off: Kahului Maui HI, USA	<b>Return: M</b> onday, 11JAN 2016 01:40	) PM
	Type: Midsize Car Auto A/C	•••	Ited free mi

### Car membership Nbr: xXXXXX

#### Reserved For: **¤BOWENS THELLA**

Corp Discount ID: 40000 Approximate total: USD168.12

Monday, 11JAN 2016		
		Class: R-Business
From: Kahulul Maui HI, USA	Depart: 02:00 PM	
To: San Francisco CA, USA	Arrive: 09:02 PM	
Stops: Nonstop	Duration: 5 hour(s) 2 minute(s)	
Seats: 05F	Status: CONFIRMED	Miles: 2337 / 3739 KM
Equipment: Boeing 757 300 Jet	MEAL: LUNCH	
ARRIVES SFO TERMINAL 3		

### Monday, 11JAN 2016

Frequent Flyer Number:

#### United Airlines

From: San Francisco CA, USADepiTo: San Diego CA, USAArrivStops: NonstopDuraSeats: 02BStatuEquipment: Boeing 737-900 JetMEADEPARTS SFO TERMINAL 3 - ARRIVES SAN TERMINAL 2Frequent Flyer Number:

United Airlines Confirmation number is IBHNCB

United Airlines Confirmation number is IBHNCB

THIS TICKET IS NON-REFUNDABLE AND MUST BE USED FOR THE FLIGHTS BOOKED. IF THE RESERVATION IS NOT USED OR CANCELLED BEFORE THE DEPARTURE OF YOUR FLIGHTS IT MAY HAVE NO VALUE. CONTACT TRAVELTRUST BEFORE YOUR OUTBOUND FLIGHT IF CHANGE IS NECESSARY, UNITED AIRLINES CONFIRMATION NUMBER - IBHNCB FOR EMERGENCY SERVICE FROM UNITED STATES - 888-221-6043

### Click here 24 hours in advance to obtain boarding passes: UNITED

Click here to review Baggage policies and guidelines: UNITED

Check operating carrier website for any policies that may vary.

TSA Guidance- a government issued photo id is needed for checkin. Please allow minimum 3 hour check-in for International flights and 2 hours for Domestic, For Additional security information visit-www.tsa.gov.

Thank you for choosing Traveltrust!

Our Business Hours are 1am-5:30pm Pacific Monday - Friday.

Saturday from 9am-1pm Pacific.

For EMERGENCY AFTERHOURS assistance in the US, please call 888-221-6043 and use VIP Code SJE72. You can also use the Direct Dial Number 682-233-1914 or the collect number 682-647-0061. Each call is billable at a minimum \$25.00.

Flight Number: 0498 Depart: 10:58 PM Arrive: 12:30 AM 12JAN Duration: 1 hour(s) 32 minute(s) Status: CONFIRMED MEAL: REFRSHMNT/COMP



Class: R-Business

Miles: 436 / 698 KM

## **TRAVEL**TRUST

Traveltrust Corporation 374 North Coast Hwy 101, Suite F Encinitas, CA 92024 Phone: (760) 635-1700

ADDITOOUTLOOK

Tuesday, 24NOV 2015 07:41 PM EST

Passengers: THELLA BOWENS (06)

Agency Reference Number: EIGKGN

Click here to view your current itinerary or ETicket receipt on-line: tripcase.com

United Airlines Confirmation IBHNCB

Please review your itinerary and report any discrepancies to Traveltrust within 24hrs of receipt Be sure to visit <u>www.traveltrust.com</u> for additional travel information

You are a valued client and we want to do everything possible to make your trip enjoyable and worry free. Because the unexpected can occur, we offer the Travel Insured Plan. It has excellent benefits and combines insurance coverage with Emergency Hotline Services. Please click the following link for a free quote or more information. <u>Click Here</u> (Currently Available For U.S. Departures Only)

### AR Wednesday, 6JAN 2016

	Wednesday, 6JAN 2016				
1100000 ···	United Airlines	Flight Number: 1940	Class: R-Business		
	From: San Diego CA, USA	Depart: 01:25 PM			
	To: San Francisco CA, USA	Arrive: 03:05 PM			
	Stops: Nonstop	Duration: 1 hour(s) 40 minute(s)			
	Seats: 02B	Status: CONFIRMED	Miles: 436 / 698 KM		
	Equipment: Boeing 737-900 Jet	MEAL: REFRSHMNT/COMP			
	DEPARTS SAN TERMINAL 2 - ARRIVES SFO TERMINAL 3				
	Frequent Flyer Number:				
GA (24)	United Airlines Confirmation number is IBHNCB				
	Wednesday, 6JAN 2016				
2000	United Airlines	Flight Number: 1749	Class: R-Business		
	From: San Francisco CA, USA	Depart: 05:13 PM			
	To: Kahului Maui HI, USA	Arrive: 08:59 PM			
	Stops: Nonstop	Duration: 5 hour(s) 46 minute(s)			
	Seats: 02B	Status: CONFIRMED	Miles: 2337 / 3739 KM		
	Equipment: Boeing 737-800 Jet	MEAL: DINNER			
	DEPARTS SFO TERMINAL 3				
	Frequent Flyer Number:				
in an internet	United Airlines Confirmation number is IBHNCB				
	Wednesday, 6JAN 2016				
	Hertz Rent A Car	Confirmation Number: G7640579919GOLD-			
	Pickup: Kahului Maui HI, USA	Pick up Time: 08:59 PM			
	Location: 850 WEST MOKUEA PLACE KAHULUI,HI,96732-2307 US Phone 808-877-5167				
	Drop Off: Kahului Maul HI, USA	Return: Monday, 11JAN 2016 01:40 PM			
	Type: Midsize Car Auto A/C	Rate: USD 145.75 Weekly Rate - unlimited free mi			
	Car membership Nbr: ¤XXXXXX	Reserved For: ¤BOWENS THELLA			

Corp Discount ID: 40000 Approximate total: USD210.14

Monday, 11JAN 2016 **United Airlines** Class: L-Coach/Economy Flight Number: 1728 From: Kahulul Maui HI, USA Depart: 02:00 PM To: San Francisco CA, USA Arrive: 09:02 PM Stops: Nonstop Duration: 5 hour(s) 2 minute(s) Seats: 21C Status: CONFIRMED Miles: 2337 / 3739 KM Equipment: Boeing 757 300 Jet MEAL: FOOD FOR PURCHASE **ARRIVES SFO TERMINAL 3** Frequent Flyer Number: ECONOMY PLUS AISLE SEAT CONFIRMED United Airlines Confirmation number is IBHNCB Monday, 11JAN 2016 **United Airlines** Flight Number: 0498 Class: R-Business From: San Francisco CA, USA Depart: 10:58 PM To: San Diego CA, USA Arrive: 12:30 AM 12JAN Stops: Nonstop Duration: 1 hour(s) 32 minute(s)

Status: CONFIRMED

MEAL: REFRSHMNT/COMP

Miles: 436 / 698 KM

DEPARTS SFO TERMINAL 3 - ARRIVES SAN TERMINAL 2 Frequent Flyer Number: **Contraction** United Airlines Confirmation number is IBHNCB

THIS TICKET IS NON-REFUNDABLE AND MUST BE USED FOR THE FLIGHTS BOOKED. IF THE RESERVATION IS NOT USED OR CANCELLED BEFORE THE DEPARTURE OF YOUR FLIGHTS IT MAY HAVE NO VALUE. CONTACT TRAVELTRUST BEFORE YOUR OUTBOUND FLIGHT IF CHANGE IS NECESSARY. UNITED AIRLINES CONFIRMATION NUMBER - IBHNCB FOR EMERGENCY SERVICE FROM UNITED STATES - 888-221-6043

#### Ticket/Invoice Information

Seats: 02B

Equipment: Boeing 737-900 Jet

Ticket for: THELLA BOWENS Date issued: 9/30/2015 Invoice Nbr: 5357556 Ticket Nbr: UA7684784002 Electronic Tkt: Yes Amount: 509.00 Base: 445.86 US Tax: 0.14 USD Tax: 63.14 Charged to: Service fee: THELLA BOWENS Date issued: 9/30/2015 Document Nbr: XD0652754520 Amount: 30.00 Charged to: Total Tickets: 509.00

Total Fees: 30.00 Total Amount: 539.00

Click here 24 hours in advance to obtain boarding passes: UNITED

Click here to review Baggage policies and guidelines:



4100 Wallea Alanui Drive Wallea, HI 96753 T 808 875 4100 F 808 875 1200

Room	*	0317
Folio #	1	453540
Cashler #	P.	13
Page #	:	1 of 1
Group Name		American Association of Airport Executi

American Association of Airport Executiv Ms Thella Bowens 3225 N Harbour Drive

San Diego, CA 92101

Arrival01-07-16Departure01-11-16Fairmont President's Club

Date	Description	Additional Information		Charges	Credits
01-07-16	Deposit Transferred at C/I	2 night deposit TPA Kim Aye	rs recv'd 8/24/15	PREPAID -	709.98
01-07-16	Sulte Charge			313.00 2	
01-07-16	Suite General Excise Tax 4.166			13.04 >	\$354.99
01-07-16	Suite Occupancy Tax 9.25%			28,95	
01-08-16	Kea Lanl Restaurant	CHECK# 4247	\$	37.50 45.50 -	KELEIM ATT.
01-08-16	Suite Charge	ana da ang sa	an a	313.00 2	dia mandrim
01-08-16	Suite General Excise Tax 4.166			13.04 }	\$ 354.99
01-08-16	Suite Occupancy Tax 9.25%			28.95	
01-09-16	Kea Lani Restaurant	CHECK# 4386	\$3	7.50 44.50 -	RECEIPT AM
01-09-16	Suite Charge	n han han han han han han han han han ha	i ante e construir a substante a	313.00 7	
01-09-16	Suite General Excise Tax 4.166			13.04 }-	\$354.99
01-09-16	Suite Occupancy Tax 9.25%			( 28.95	
01-10-16	Suite Charge	ann an denne - telle some Pip (e.g. annet begre - teraparent ter (f) - age etne it tegel som terme (be	and and applied to a second	313.00 7	1
01-10-16	Suite General Excise Tax 4,166			13.04 {	\$ 354 99
01-10-16	Suite Occupancy Tax 9.25%			28.95	
01-11-16		****	XX/XX	a mate en ser a persona de la companya de la compan Persona de la companya	799.98 \$ 784.98
		Total		1,509.96	1,509.96
		Balance Due		0.00	

Thank you for choosing Fairmont Hotels & Resorts,

To provide feedback about your stay please contact Charles Head, General Manager, at Charles.Head@Fairmont.com. We also invite you to share memories of your experience on our community forum - visit www.everyonesanoriginal.com.

١

For information or reservations, visit us at www.fairmont.com or call Fairmont Hotels & Resorts from: United States or Canada 1 800-441-1414 I agree thet my liability for this bill is not waived and I agroe to be hald personally liable in the event that the indicated person, company, invol agont or association fails to pay for the full annount of the charges. Overvice balance subject to a surcharge at it herate of 1,5% or monity, (15.8% per annum). All accounts deemad delinquent may be subject to lage (see and sil other costs associated with the bill. Account is payable on presentation or departure.

Thank you for choosing to stay with Fairmont Hotels & Resorts



Ms Thella Bowens 3225 N Harbour Drive San Diego, CA 92101

Date	08-24-15
Time	12:55 PM
Room	
Conf. No.	22498321
Recpt. No.	139311

	ADVANCE DEPOSIT			
Date	Description		Exp Date	Amount
08-24-15	Visa XXXXXX	XXXXXX	XX/XX	709.98USD
	Arrival	Departure		
	01-07-16	01-11-16		

**Guest Signature** 

Cashier No. 602

#### Ayers Kim

From: Sent: To: Subject: Fairmont Hotels & Resorts <KEA@hotelstay.fairmont.com> Thursday, October 01, 2015 1:27 PM Ayers Kim Confirmation for Ms Thella Bowens

Follow Up Flag: Flag Status: Flag for follow up Flagged

×

Dear Ms Thella Bowens,

Mahalo for choosing Fairmont Kea Lani.

During your stay, we invite you to take advantage of our many resort amenities. Get immersed in the ways of the Island's early seafarers through our complimentary Hawaiian Outrigger Canoe Experience. On this hour-long adventure, you will learn the basics of paddling, the history of the canoe and its importance to Hawaiian heritage. You may also choose to rent one of our exclusive poolside cabanas. With private service, chilled water and juice and a tropical fruit platter, it may be the perfect way to spend a day in paradise. These popular amenities fill up quickly, so we encourage you to make your reservations prior to arrival by calling 1(800) 659-4100 or emailing info@kealani.com.

Below please find your reservation confirmation number and additional details.

As a valuable Fairmont President's Club member, we are pleased to provide you a suite of benefits to enhance your travel experience; including access to Great Rates Great Dates and Fairmont Moments as well as complimentary internet access and daily newspaper during your stays. We have further enhanced our ability to tailor your travel experience to what is important to you. <u>Log on</u> to select what you are most passionate about and explore all <u>benefits of your membership</u> including those that await with Premier membership.

Me ke aloha pumehana (with warmest aloha), Fairmont Kea Lani

Confirmation #	103967436
Block Name	27th Annual - Aviation Issue Conference
First Name	Thella
Last Name	Bowens
Arrival Date	Wednesday, 06 Jan, 2016
Departure Date	Monday, 11 Jan, 2016

Number Of Nights 5 Number Of Adults 1 Room Type to Charge Partial Ocean View King NS Suite Deposit Policy 2 nts rm and tax reqd at booking Deposit Due Date <u>Thursday, 01 Oct, 2015</u> USD 709.98 - PRE-PAID 8/25/15 Deposit Amount Local Currency The amount may be subject to taxes, gretuities, resort levy or other fees Rate Per Room Per Night USD 313,00 Cancellation Policy 60 Days prior to arrival Cancellation Date to Avoid Saturday, 07 Nov, 2015 Penalty **Cancellation Amount** USD 354,99 Local Currency The amount may be subject to taxes, gratuities, resort levy or other fees Fairmont Kea Lani, Maui 4100 Wailea Alanui Wailea, Maui, HI 96753 USA Toll Free 1 866 540 4456 Tel +1 808 875 4100 Fax +1 808 875 1200 E-mail info@kealani.com If you want to unsubscribe from marketing mails, then please click here, www.fairmont.com | Privacy Policy

#### RECEIPTS FROM TRAVEL TO MAUI, HI JANUARY 7-11, 2016 - THELLA F. BOWENS

1.16Kea Land Restaurant The Fairmont Kea Lani, Maui Mahalo- Thank You 461 AIMEE GO/1 CHK 4247 GST 1 BOWENS with the state time law again sport and JAN08-16 10:09AM માન કરીને લાગ દેશક તેમાં, દામાં માને મુખ્ય મુખ્ય માને મુખ્ય મેનું કે પૈક્ષે પ્રેમના માને માને માને માને માને મા I ADULT BUFFET 35.00 ... FOOD 36.00 1.50 TAX (4,166%)..., 1.50 TOTAL DUE... \$37.50 Gratuity Mot Included Except ... with Prepaid Breakfast GRATUIT SUITE #: PRINT NAME

SIGNATURE

∙a ¢

JAPIO9'16 10:22AM JAPIO9'16 10:22AM 1 ADULT BUFFET J6.00 FOOD J6.00 TAX (4.166%).... 1.50 TOTAL DUE... \$37,50 Gratuity Not Included Except with Prepaid Breakfast GRATUITY ToTAL H4.50 SUITE \$13/1 TOTAL H4.50 PRINT NAME: THE/IA BOUEAS SIGNATURE! DUE BUEAS

Kea Lani Restaurant

The Fairmont Kea Lani, Maui Mahalo- Thank You

CHK 4386 GST 1

504 PORSCHE

4.12

1/8 21/9/16

### RECEIPTS FROM TRAVEL TO MAUI, HI JANUARY 7-11, 2016 – THELLA F. BOWENS

Monkeypod Kitchen by Merriman 808.891.2322 10 Wailea Gateway Place Unit B-201

Server: Jed Table 42/2 Guests: O Area: Main	01/09/2016 3:54 PM 30032
HH Hand Cut Fries Beet Salad	4.00 12,95
Complete Subtotal	16,95
Subtotal Tax	16.95 0.71
Total	17.66

## Balance Due 17.66

Vote Monkeypod Kitchen Restaurant of the Year in Maui No Ka Oi's 'Aipono Awards 2016!

#### Monkeypud Kilchen by Merriman 808.891.2322 10 Wailea Gateway Place Unit B-201

Server; Jed	DOB:	01/09/2016
03:59 PM		01/09/2016
Table 42/2		3/30032

SALE

3145745

1/9/16

Card #XXXXXXXXXX Magnetic card present: BOWENS THELLA F Card Entry Method: S

Approval: 592256

Χ...

Amount:	\$ 17.66
+ l'ip:	3.00
= Tota):	20,66

I agree to pay the above total amount according to the card issuer agreement.

**Suest Copy** 

**RECEIPTS FROM TRAVEL TO MAUI, HI** JANUARY 7-11, 2016 - THELLA F. BOWENS

LUNCH - 1/10/16

#### HANA PRANCH provisions · · WANG provisions 71 Baldwin Ave. Pa'la, Hawa1'1 96779 71 Baldwin Ave. Pa'ia, Hawai'i 96779 Order# 13003 Server: Nicole Joy S Order# 13003 - 2 Table: 24 Table: 24 Date: 1/10/16, 1:48 PM Server: Nicole Joy the set of Date: 1/10/16, 1:48 PM iced Tea \$2.25 / alan ann ann ann ann ann ann ann ann an fal dae nan Ber ann all ann an gael ann fan an gae Loed Tea \$2.25 iransaction: Vegetable Chips-PI0023750579 \$4.00 Pork Shoulder Sandwich \$15.00 / Paid With Pork Shoulder Sandwich \$15.00 B111: THELLAF BOWENS Total: \$17.97 17.25 Subtotal: \$38.50 : Tip: Total Tax: ~72 \$1:61 ...... 17.97 Total: Total: \$40.11 Suggested Tips APPROVED % Tip Total 18.00% of sale: \$6.93 = \$47.04 I agree to pay the above total amount 20.00% of sale; \$7.70 = \$47.81 according to card issuer agreement 22.00% of sale: \$8.47 = \$48.58 Thank You info@HanaRanchProvisions.com www.HanaRanchProvisiong.com 808,868,3688 S AND QS COFFEE AND SHAVE ICF SHACK

\$7,00 \$7,00 \$7,00 \$7,00 1 LG SMOOTHIE TL CASH CG

REG 01-10-2016 09:12

0001:6 CT 1

\$0,00

BREAKFAST 1/10/16

## RECEIPTS FROM TRAVEL TO MAUI, HI JANUARY 7-11, 2016 – THELLA F. BOWENS

DINNER 1/ 10/16

i

**************************************	ATE 1/10/16 IME 9:15PM		
DINING ROOM : SMEGHA			
SEAT# ITEMS ORDERED	AMOUNT		
6 CONES TOMATO SALAD SIDE BRUSSELS	27.00 23.00 11.00		
\$61.00 SUBTOTAL <u>2.56</u> (4) (3.56)	<del>77,0</del> 0		
\$ 63.56	80.20		
\$ 63.56 TOTAL	80.20		
******	*****		
SUBTOTAL TAX	<del>77.00</del> 3.20		
TOTAL DUE	80.20		
Thank you for dining at Spago Maui! (We open nightly from 530pm - 930pm!) Gratuity			
Tota Four Seasons Room#	1]		
Print Name	newsymmetry appropriate taken the anticipation and a survey		
Signature	لله عليه معالم عن العربي ال العربي العربي		

> Spago - Maui 3900 WAILEA ALANUI WAILEA, MAUI, HI 96753 808 879-2999

AUTH 540862 PRE-AUTH	TBL DINI	XXXXXXX CHECK ROOM	XXXX 7654 SMEGHAN
AMOUNT TAX		 61.0	6 <del>77.00</del> 56 <del>3.2</del> 0
SUBTOT	AL_	\$ 63	30-20
"T	IP	\$ 	
тот	AL	\$ 	

## RECEIPTS FROM TRAVEL TO MAUI, HI JANUARY 7-11, 2016 - THELLA F. BOWENS

/11/16 LUNCH

MARCO'S GRILL & DELI 444 Hana Highway Kahului, Hawaii 877-4446

Server: Rhonda Table 1/2 Guests: 3	01/11/2016 12:56 PM
	#40023
ICE TEA STUFFED TOMATO FRENCH FRIES	3.00 12.00 6.00
3 Items	
Subtotal Tax	21.00 0.88
Total	21, 88

# Balance Due 21.88

All of our menu items are available for carry-out.

MARCO'S GRILL & DELI 444 Hana Highway Kahului, Hawaii 877-4446

Server: Rhonda 12:58 PM Table 1/2

DOB: 01/11/2016 01/11/2016 4/40023

4194327

Amount:	\$ 21.88
+ Tip:	400
= Total:	25.88

Thanks! Come again,

X. .....

Aloha Island Mart Kahului 50 Pakaula Street Kahului HI 96732

\*\*\*\*\*\*

\*Host Data\* Merch: JZ15913901001 Seq Num: 226080

Jan 11 11:54:52 2016 Pump 02 UNLEAL 1 Gallons ....63 Price/g \$ 3.199 Total \$ 5.00 APPROVAL: 511349

MPPRUVHL: 511349

REF: 511349 ALOHA IS WHERE YOU LIVE, WORK, AND PLAY Mahalo For Your Busings Come Back scont GAS

Phone: Web:	CORPORATION 800-654-4173 www.hertz.com				Date:		01/12/2016
THE HER PO BOX	l Inquiries To: RTZ CORPORATION 26120 MA CITY, OK 73126-0	120	CHARGE DET	AIL R AL A C	Document enter: .ccount No.: DP No.: DP Name:	THELLA ***** 40000	93600058941 BOWENS *****
MS	THELLA FAYE BOY	vens					
	REFERENCE			RENTAL			
Rental Agr Reservatio Frequent T				Rate Plan Rented On Returned	: 01/07/ KAHULU On: 01/11/	L OUT; C 2016 15:03 L I MAUI, HI 2016 12:06 L I MAUI, HI	DC# 261210
				Car Descr Veh, No.; CAR CLASS	iption; Charged; C	MAUI, HI MAXIMA SUN 1 3025442 MILEAG	In: 29,197
	NEOUS INFORMATI			RENTAL	Reserved: C		Out: 29,158 Driven: 39
CC AUTH:	187948 DATE 2016	/01/07 AMT: 368	.00	DAYS SUBTOTAL	: 2011년 1월 18일 - 18일 - 19일 - 19일 - 19일 - 19g - 19g - 19g - 19g - 19	4 @ 29,15.	116.60
				LICENSE & CUSTOMER MOTOR VEH	N FEE RECOVER TAX REIMBURS FACILITY CHAR LCLE LEASE TA	ement Ge	12,95 2.80 18.00 12.00 \$.52
Gold Plu Barned thi	s Rewards Point s rental: 117	38		TOTAL CHA	RGES		167,87 USD
E-RETURN	RECEIPT				THANK YO	U FOR RENTING	FROM HERTZ
	izchof en ander nach an	en ander en sen sen son ander en sen sen sen sen sen sen sen sen sen	Hugandy kulonnontaat	ennan han berefert	121223111262616186256	UHEREXISENEKENEREN	Hanaissonna an
	ERGENERSERENTER S HAVE BEEN BILLED		ndana kaubucktu	konutintinteeteet		reement No: 16 01	
ALL CHARGE; Direct All THE HERTZ O PO BOX 261	S HAVE BEEN BILLED Inquiries To: CORPORATION 20 ITY, OK 73126-0120		nu pånde Kränpenen sys	En outbolk de le	Rental Ag Date:	reement No: 16 01 93 THELI	58736934 /12/2016
ALL CHARGE; Direct All THE HERTZ O PO BOX 261: OKLAHOMA C	S HAVE BEEN BILLED Inquiries To: CORPORATION 20 ITY, OK 73126-0120		nntynge feg teknet af		Rental Ag Date: Document: Renter:	reement No: 16 01 93 THELI	18736934 /12/2016 16000058941 LA BOWENS

## AMERICAN ASSOCIATION



#### OF AIRPORT EXECUTIVES

#### AAAE DELIVERS SERVICE. INNOVATION. RESULTS.

CHAIR Jeffrey A. Mulder, A.A.E.

FIRST VICE CHAIR CARL D. NEWMAN, A.A.E.

SECOND VICE CHAIR SCOTT A. BROCKMAN, A.A.E.

SECRETARY/TREASURER JEANNE M. OLIVIER, A.A.E., ACE

FURST PAST CHAIR RANDALL D. BERG, A.A.E.

SECOND PAST CHAIR MARK P. BREWER, A.A.E.

BOARD OF DIRECTORS DANETTE M. BEWLEY, A.A.E. CHRISTOPHER U. BROWNE, C.M. KELLY L. CAMPBELL, A.A.E. JOHN K. DUVAL, A.A.E., ACE TIMOTHY J. EDWARDS, A.A.E. LUIS E. ELGUEZABAL, A.A.E. SARA A. FREESE, A.A.E. MARK E. GALE, A.A.E. CHARLES J. GOODWIN, A.A.E. JEFFREY C. GRAY, A.A.E. LAWRENCE J. KRAUTER, A.A.E., AICP MICHAEL J. LANDGUTH, A.A.E. SCOTT C. MALTA, A.A.E. MICHAEL J. OLSON, A.A.E. IOHN F. PARROTT, A.A.E. ALFRED POLLARD, A.A.E. MARK SAPP MARSHALL B. STEVENS, A.A.E. ALVIN L. STUART, A.A.E. EDELANA C. VAN MARTER, A.A.E.

CHAPTER PRESIDENTS ANN B. CROOK, A.A.E. MICHAEL A. DAIGLE, Å.A.E. DON V. GREEN, JR., A.A.E. CRIS A. JENSEN, A.A.E. JUDTHI W. OLAISTEAD, A.A.E. RUGHARD L. SMITH, C.M.

POLICY REVIEW COMMUTTEE IFTIKHAR AHMAD, P.E. BONNIE A. ALLIN, A.A.E. WILLIAM G. BARKHAUER, A.A.E. THOMAS L. BOSCO THELLA F. BOWENS PHILLIP N. BROWN, A.A.E. BRUCE E. CARTER, A.A.E. ALFONSO DENSON, A.A.E. MARIO C. DIAZ KEVIN A. DILLON, A.A.E. TIMOTHY M. DOLL, A.A.E. JAMES P. ELWOOD, A.A.E. KENT G. GEORGE, A.A.E. GARY L. JOHNSON, C.M. KELLY L. JOHNSON, A.A.E. PHILLIP E. JOHNSON, A.A.E. CHAD R. MAKOVSKY, C.M., ACE RONALD F. MATHIEU, C.M. ERIN M. O'DONNELL ROBERT P. OLISLAGERS, A.A.E. ELAINE ROBERTS, A.A.E. RICKY D. SMITH WALTER B. STRONG JR., A.A.E. MARS D. VANLOH A.A.E. ROBERT'R. WIGINGTON

PRESIDENT & CEO TODO J. HAUPTLI DATE: Wednesday, September 30, 2015

Board of Directors, Policy Review Committee, Chapter Officers, Committee Chairs and Past Chairs

#### FROM:

TO:

: Jacky Sher Raker, Executive Vice President, Meetings, Membership, Marketing & "Administration

The 30<sup>th</sup> Annual Avlation Issues Conference will take place January 10-14, 2016 in Maul, Hawaii at The Fairmont Kea Lani, Maul. To assist you with planning your travel, the schedule of events is listed below.

#### Saturday, January 9

	6:30 - 8 p.m.	AAAE VIP Reception with Key Sponsors & Government Officials
	<u>Sunday, January 10</u> 8 a.m. – 12 p.m.	AAAE Board of Directors/Policy Review Committee Meeting (Breakfast and Lunch will be served.)
P	12 – 1:30 p. <b>m.</b> 🖓 🛶	AAAE Chapter Officers Luncheon
	5:30 – 7 p.m.	Conference Opening Reception
	<u>Tuesday, January 12</u> 12 p.m.	Golf Tournament
	Wednesday, January 13	

5 – 6:30 p.m. Conference Reception

#### Sunday, January 10 - Thursday, January 14

The 30th Annual Aviation Issues Conference will officially start on Sunday, January 10 at 5:30 p.m. and conclude on Thursday, January 14 at 12 p.m.

We will make hotel reservations for you with The Fairmont Kea Lani, Maui, 4100 Wallea Alanui, Wallea, Hawaii 96753, phone: (808) 875-4100. AAAE has various group rate offerings including, Fairmont: \$269, Fairmont Garden View: \$292, Partial Ocean View: \$313 and Ocean View: \$344. All reservations are subject to the applicable Hawaii State and hotel accommodations tax that is currently 13,5% and a Hawaii State Transient Accommodation daily tax of \$10 per room night occupied. For anyone wanting to extend their stay, the group rates will be in effect from January 7 to January 17, provided the hotel has availability.

You will be responsible for your own charges. The hotel requires payment for two nights' room and tax upon confirmation of all reservations. Any cancellation from booking date to sixty (60) days from arrival date will be subject to a cancellation fee of one (1) night's room and tax charge. Any cancellation within sixty (60) days of arrival will be subject to a cancellation of two (2) night's room and tax charge,

THE BARCLAY BUILDING | GOIMADISON STREET | ALEXANDRIA, VA 12314 PHONE: 703.824.0504 | PAX: 703.820.1395 | WWW.AAAE.ORG

HI, THELLA ABOUT AAAE PROFESSIONAL DEVELOPMENT PRODUCTS ADVOCACY **MEMBER RESOURCES** Home » Professional Development » Meetings ONFERENCE ť., **General Information** Registration Agenda Hotel Transportation Sponsors Exhibits Contacts AGENDA SUBJECT TO CHANGE Sunday, January 10 8 a.m.--12 p.m. AAAE Board/Policy Review Committee Meeting 3-7 p.m. **Conference Registration** 5:30--7 p.m. **Opening Reception** Monday, January 11 7 a.m.-12:15 p.m. **Conference Registration** Breakfast 7--8:15 a.m. 7–8:30 a.m. **AAAE Committee Meetings** 8:30-9:15 a.m. Welcome Remarks 9:15-10:30 a.m. Session 1 - 2016 State of the Industry: A **Discussion with Aviation Leaders** 

10:30–11 a.m. Refreshment Break with Exhibitors

11 a.m.–12 p.m.	Session 2 – Washington Update: Elections 2016 and Their Impact on the Aviation Agenda
12 - <b>1:</b> 30 p.m.	UAS Focus-Industry Recommendations
12–4 p.m.	Issue Briefings
1:30–3 p.m.	FAA Leadership Focus–An Informal Discussion with FAA Leaders
Tuesday, January 12	
7:30 a.m12 p.m.	Conference Registration
7:30–8:30 a.m.	Breakfast
7:308:30 a.m.	AAAE Committee Meetings
8:30–10 a.m.	Session 3 – The Future of the Nation's Air Traffic Control System; Where Are We Going and How Do We Get There?
1.0–10:30 ä.m.	Refreshment Break with Exhibitors
10:30 a.m.–12 p.m.	Session 4 – Beyond ATC; the Future of the FAA and Safety, Certification and Airport Development
12–4 p.m.	Issue Briefings
12:30–6 p.m.	Golf Tournament
Wednesday, January 13	
7:30 a.m.–12 p.m.	Conference Registration
7:308:30 <b>a.</b> m.	Breakfast
7:30-8:30 a.m.	Airport Board Member & Commissioner Roundtable
8;30~10 a.m.	Session 5 – The Pilot Shortage and Other Air Service Challenges
10–10:30 a.m.	Break with Exhibitors
10:30 a.m12 p.m.	

http://www.aaae.org/AAAE/AAAEMemberResponsive/Events/2016/01/160101/CCO\_Ma... 10/5/2015

# Item 7

# SAN DIEGO COUNTY REGIONAL AIRPORT AUTHORITY



Thursday, February 18, 2016 9:00 A.M.

San Diego International Airport SDCRAA Administration Building – Third Floor Board Room 3225 N. Harbor Drive San Diego, California 92101

**Ex-Officio Board Members** 

Laurie Berman Eraina Ortega Col. Jason G. Woodworth

**President / CEO** 

#### Thella F. Bowens

#### *Live webcasts of Authority Board meetings can be accessed at* <u>http://www.san.org/Airport-Authority/Meetings-Agendas/Authority-Board</u>

This Agenda contains a brief general description of each item to be considered. The indication of a recommended action does not indicate what action (if any) may be taken. *Please note that agenda items may be taken out of order.* If comments are made to the Board without prior notice or are not listed on the Agenda, no specific answers or responses should be expected at this meeting pursuant to State law.

Staff Reports and documentation relating to each item of business on the Agenda are on file in Corporate & Information Governance and are available for public inspection.

**NOTE:** Pursuant to Authority Code Section 2.15, all Lobbyists shall register as an Authority Lobbyist with the Authority Clerk within ten (10) days of qualifying as a lobbyist. A qualifying lobbyist is any individual who receives \$100 or more in any calendar month to lobby any Board Member or employee of the Authority for the purpose of influencing any action of the Authority. To obtain Lobbyist Registration Statement Forms, contact the Corporate & Information Governance/Authority Clerk Department.

PLEASE COMPLETE A "REQUEST TO SPEAK" FORM PRIOR TO THE COMMENCEMENT OF THE MEETING AND SUBMIT IT TO THE AUTHORITY CLERK. *PLEASE REVIEW THE POLICY FOR PUBLIC PARTICIPATION IN BOARD AND BOARD COMMITTEE MEETINGS (PUBLIC COMMENT) LOCATED AT THE END OF THE AGENDA.* 

The Authority has identified a local company to provide oral interpreter and translation services for public meetings. If you require oral interpreter or translation services, please telephone the Corporate & Information Governance /Authority Clerk Department with your request at (619) 400-2400 at least three (3) working days prior to the meeting.

# Robert H. Gleason Board Chair

**Board Members** 

David Alvarez C. April Boling Greg Cox Jim Desmond Lloyd B. Hubbs Jim Janney Paul Robinson Mary Sessom

#### EX-Officio Board Wemp

ason G. Woodworth

DRAFT - Board Agenda Thursday, February 18, 2016 Page 2 of 9

#### CALL TO ORDER:

#### PLEDGE OF ALLEGIANCE:

#### ROLL CALL:

#### PRESENTATION:

A. QUARTERLY FINANCIAL UPDATE/BUDGET CALENDAR: Presented by Scott Brickner, Vice President/Treasurer, Finance & Asset Management

#### REPORTS FROM BOARD COMMITTEES, AD HOC COMMITTEES, AND CITIZEN COMMITTEES AND LIAISONS:

#### STANDING BOARD COMMITTEES

- AUDIT COMMITTEE: Committee Members: Gleason, Hollingworth, Hubbs, Robinson (Chair), Sessom, Tartre, Van Sambeek
- CAPITAL IMPROVEMENT PROGRAM OVERSIGHT COMMITTEE: Committee Members: Alvarez, Boling, Gleason, Hubbs (Chair), Robinson
- **EXECUTIVE PERSONNEL AND COMPENSATION COMMITTEE:** Committee Members: Cox, Desmond (Chair), Hubbs, Janney, Sessom
- **FINANCE COMMITTEE:** Committee Members: Alvarez, Boling (Chair), Cox, Janney, Sessom

#### ADVISORY COMMITTEES

- AUTHORITY ADVISORY COMMITTEE: Liaison: Robinson (Primary), Boling
- ART ADVISORY COMMITTEE: Committee Member: Gleason

#### LIAISONS

• AIRPORT LAND USE COMPATIBILITY PLAN: Liaison: Janney DRAFT - Board Agenda Thursday, February 18, 2016 Page 3 of 9

- CALTRANS: Liaison: Berman
- INTER-GOVERNMENTAL AFFAIRS: Liaison: Cox
- MILITARY AFFAIRS: Liaison: Woodworth
- **PORT:** Liaisons: Cox, Gleason (Primary), Robinson
- WORLD TRADE CENTER: Representatives: Alvarez, Gleason (Primary)

### BOARD REPRESENTATIVES (EXTERNAL)

• **SANDAG TRANSPORTATION COMMITTEE:** Representatives: Alvarez (Primary), Hubbs

#### CHAIR'S REPORT:

#### PRESIDENT/CEO'S REPORT:

#### NON-AGENDA PUBLIC COMMENT:

Non-Agenda Public Comment is reserved for members of the public wishing to address the Board on matters for which another opportunity to speak **is not provided on the Agenda**, and which is within the jurisdiction of the Board. Please submit a completed speaker slip to the Authority Clerk. *Each individual speaker is limited to three (3) minutes. Applicants, groups and jurisdictions referring items to the Board for action are limited to five (5) minutes.* 

**Note:** Persons wishing to speak on specific items should reserve their comments until the specific item is taken up by the Board.

DRAFT - Board Agenda Thursday, February 18, 2016 Page 4 of 9

#### CONSENT AGENDA (Items 1-15):

The consent agenda contains items that are routine in nature and non-controversial. Some items may be referred by a standing Board Committee or approved as part of the budget process. The matters listed under 'Consent Agenda' may be approved by one motion. Any Board Member may remove an item for separate consideration. Items so removed will be heard before the scheduled New Business Items, unless otherwise directed by the Chair.

#### 1. APPROVAL OF MINUTES:

The Board is requested to approve minutes of prior Board meetings. RECOMMENDATION: Approve the minutes of the January 21, 2016, regular meeting.

2. ACCEPTANCE OF BOARD AND COMMITTEE MEMBERS WRITTEN REPORTS ON THEIR ATTENDANCE AT APPROVED MEETINGS AND PRE-APPROVAL OF ATTENDANCE AT OTHER MEETINGS NOT COVERED BY THE CURRENT RESOLUTION:

The Board is requested to accept the reports.

RECOMMENDATION: Accept the reports and pre-approve Board member attendance at other meetings, trainings and events not covered by the current resolution.

(Corporate & Information Governance: Tony Russell, Director/Authority Clerk)

 AWARDED CONTRACTS, APPROVED CHANGE ORDERS FROM DECEMBER 28, 2016 THROUGH JANUARY 24, 2016 AND REAL PROPERTY AGREEMENTS GRANTED AND ACCEPTED FROM DECEMBER 28, 2016 THROUGH JANUARY 24, 2016: The Board is requested to receive the report. RECOMMENDATION: Receive the report. (Procurement: Jana Vargas, Director)

#### FEBRUARY 2016 LEGISLATIVE REPORT: The Board is requested to approve the report. RECOMMENDATION: Adopt Resolution No. 2016-\_\_\_\_, approving the February 2016 Legislative Report. (Inter-Governmental Relations: Michael Kulis, Director)

DRAFT - Board Agenda Thursday, February 18, 2016 Page 5 of 9

#### 5. ANNUAL REVIEW AND NOTIFICATION OF BOARD MEMBER WEIGHTED VOTE POINT ALLOCATION AS REQUIRED BY SECTION 170014 OF THE CALIFORNIA PUBLIC UTILITIES CODE:

The Board is requested to accept the report.

RECOMMENDATION: Adopt Resolution No. 2016-\_\_\_\_, accepting the Board Member Weighted Vote Point Allocation as required by Section 170014 of the California Public Utilities Code.

(Corporate & Information Governance: Tony Russell, Director/Authority Clerk)

#### 6. APPROVE AN APPOINTMENT TO THE ART ADVISORY COMMITTEE:

The Board is requested to approve an appointment. RECOMMENDATION: Adopt Resolution No. 2016-\_\_\_\_, approving the appointment of Sheryl L. White to the Art Advisory Committee. (Vision, Voice & Engagement: Diana Lucero, Director)

#### **CLAIMS**

#### **7.** REJECT THE CLAIM OF WANDA HERNANDEZ: The Board is requested to reject a claim. RECOMMENDATION: Adopt Resolution No. 2016-\_\_\_\_, rejecting the claim of Wanda Hernandez. (Legal: Breton Lobner, General Counsel)

#### COMMITTEE RECOMMENDATIONS

 8. FISCAL YEAR 2016 SECOND QUARTER ACTIVITIES REPORT AND AUDIT RECOMMENDATIONS ISSUED BY THE OFFICE OF THE CHIEF AUDITOR: The Board is requested to receive the report. RECOMMENDATION: The Audit Committee recommends that the Board receive the report. (Audit: Mark A. Burchyett, Chief Auditor)

#### CONTRACTS AND AGREEMENTS

9. AWARD A CONTRACT TO ATLAS DEVELOPMENT CORPORATION, FOR NOISE MONITORING STATIONS, PROJECT NO. 104164 (REMOVAL AND REPLACEMENT OF 12 EXISTING REMOTE NOISE MONITORING POLES AROUND SAN DIEGO INTERNATIONAL AIRPORT.):

The Board is requested to award a contract.

RECOMMENDATION: Adopt Resolution No. 2016-\_\_\_\_, awarding a contract to Atlas Development Corporation, in the amount of \$398,840, for noise monitoring stations, Project No. 104164 (removal and replacement of 12 existing remote noise monitoring poles around San Diego International Airport.)

(Airport Planning & Noise Mitigation: Keith Wilschetz, Director)

#### 10. AWARD A CONTRACT TO HARRY H. JOH CONSTRUCTION, INC., FOR QUIETER HOME PROGRAM PHASE 8, GROUP 12, PROJECT NO. 380812 (31 NON-HISTORIC MULTI-FAMILY UNITS ON ONE RESIDENTIAL PROPERTY LOCATED WEST OF THE AIRPORT):

The Board is requested to award a contract.

RECOMMENDATION: Adopt Resolution No. 2016-\_\_\_\_, awarding a contract to Harry H. Joh Construction, Inc., in the amount of \$702,406, for Phase 8, Group 12, Project No. 380812, of the San Diego County Regional Airport Authority's ("Authority's") Quieter Home Program.

(Airport Planning & Noise Mitigation: Keith Wilschetz, Director)

## 11. APPROVE AND AUTHORIZE THE PRESIDENT/CEO TO EXECUTE AN AGREEMENT WITH \_\_\_\_\_\_ TO PROVIDE CONSULTING SERVICES FOR BOND AND CONTRACT FINANCING SERVICES PROGRAM:

The Board is requested to approve an agreement.

RECOMMENDATION: Adopt Resolution No. 2016-\_\_\_\_, approving and authorizing the President/CEO to execute an agreement with \_\_\_\_\_\_ to provide bond and contract finance consulting services for a three (3) year term with two (2), one-year extension options for a maximum amount payable of \$\_\_\_\_\_. (Procurement: Jana Vargas, Director)

12. APPROVE AND AUTHORIZE THE PRESIDENT/CEO TO EXECUTE A FIFTH AMENDMENT TO INCREASE THE DURATION OF THE AUSTIN-SUNDT JOINT VENTURE AGREEMENT, FOR RENTAL CAR CENTER PROJECT:

The Board is requested to approve the amendment. RECOMMENDATION: Adopt Resolution No. 2016-\_\_\_\_, approving and authorizing the President/CEO to execute a Fifth Amendment to the Austin-Sundt Joint Venture Construction Manager-at-Risk Agreement, increasing the agreement duration from 1451 days to 1545 days. (Airport Design and Construction: Bob Bolton, Director)

13. GRANT AN ELECTRICAL EASEMENT TO THE CITY OF SAN DIEGO:

The Board is requested to grant an easement. RECOMMENDATION: Adopt Resolution No. 2016-\_\_\_\_, authorizing the President/CEO to negotiate and execute an electrical easement with the City of San Diego in support of Admiral Boland Way. (Finance & Asset Management: Kathy Kiefer, Senior Director)

# 14. APPROVE AND AUTHORIZE CONSENT TO A HANGAR SUBLEASE AGREEMENT:

The Board is requested to approve an agreement. RECOMMENDATION: Adopt Resolution No. 2016-\_\_\_\_, authorizing the President/CEO to negotiate and consent to a Hangar Sublease Agreement between Landmark Aviation GSO-SAN, LLC and MedImpact Aviation Hangar, LLC. (Finance & Asset Management: Kathy Kiefer, Senior Director) DRAFT - Board Agenda Thursday, February 18, 2016 Page 7 of 9

#### 15. APPROVE AND AUTHORIZE CONSENT TO ASSIGNMENT:

The Board is requested to approve an assignment. RECOMMENDATION: Adopt Resolution No. 2016-\_\_\_\_, authorizing the President/CEO to negotiate and consent to an assignment with BBA Aviation, PLC for Landmark Aviation.

(Finance & Asset Management: Kathy Kiefer, Senior Director)

#### CONTRACTS AND AGREEMENTS AND/OR AMENDMENTS TO CONTRACTS AND AGREEMENTS EXCEEDING \$1 MILLION

#### PUBLIC HEARINGS:

#### OLD BUSINESS:

#### NEW BUSINESS:

#### **CLOSED SESSION:**

16. CONFERENCE WITH LEGAL COUNSEL-EXISTING LITIGATION: (Cal. Gov. Code § 54956.9(a) and (d)(1).) <u>Diego Concession Group, Inc. v. San Diego County Regional Airport Authority</u>, San Diego Superior Court Case No. 37-2012-00088083-CU-BT-CTL

#### 17. CONFERENCE WITH LEGAL COUNSEL-EXISTING LITIGATION: (Cal. Gov. Code § 54956.9(a) and (d)(1).) Dryden Oaks, LLC v. San Diego County Regional Airport Authority, et al., San Diego Superior Court, North County, Case No. 37-2014-00004077-CU-EI-NC

### **18.** CONFERENCE WITH LEGAL COUNSEL – EXISTING LITIGATION:

(Cal. Gov. Code § 54956.9(a) and (d)(1).)
 <u>Donna Wilson; John Wilson v. San Diego Port Authority; San Diego International</u>
 <u>Airport; San Diego County Regional Airport Authority</u>
 San Diego Superior Court Case No. 37-2014-00015326-CU-PO-CTL (Meyer)

# 19. CONFERENCE WITH LEGAL COUNSEL – EXISTING LITIGATION: (Cal. Gov. Code § 54956.9(a)): <u>Maria Paula Bermudez v. San Diego County Regional Airport Authority, American Airlines, Inc., et al.</u> San Diego Superior Court Case No. 37-2015-00022911-CU-PO-CTL.

20. CONFERENCE WITH LEGAL COUNSEL – EXISTING LITIGATION: (Cal. Gov. Code §54956.9(a) and (d)(1)) Stanley Moore v. San Diego County Regional Airport Authority, et al San Diego Superior Court Case No. 37-2015-00030676-CU-OE-CTL

#### 21. CONFERENCE WITH LEGAL COUNSEL – EXISTING LITIGATION: Cal. Gov. Code § 54956.9(a) and (d). In the matter of the Petition of San Diego County Regional Airport Authority for Review of Action by the California Regional Water Quality Control Board in Issuing Order No. R9-2013-0001, as amended by Orders Nos. R9-2015-0001 and R9-2015-0100 (NPDES NO. CAS0109266) [Water Code §§ 13320(a) and 13321(a)]

# 22. CONFERENCE WITH LEGAL COUNSEL – ANTICIPATED LITIGATION AND EXISTING LITIGATION:

(Significant exposure to litigation pursuant to Cal. Gov. Code §§ 54956.9(a) and 54956.9(b).)

Jay A. Bass, *et al* v. San Diego City Employees' Retirement System, *et al*., San Diego Superior Court Case No. 37-2013-00077566-CU-OE-CTL

#### 23. CONFERENCE WITH LEGAL COUNSEL – ANTICIPATED LITIGATION:

(Significant exposure to litigation pursuant to Cal. Gov. Code §§ 54956.9 (b) and 54954.5.)

Re: Investigative Order No. R9-2012-0009 by the California Regional Water Quality Control Board regarding submission of technical reports pertaining to an investigation of bay sediments at the Downtown Anchorage Area in San Diego. Number of potential cases: 1

24. CONFERENCE WITH LEGAL COUNSEL – ANTICIPATED LITIGATION: (Initiation of litigation pursuant to Cal. Government Code § 54956.9(d).) Number of cases: 2

#### **REPORT ON CLOSED SESSION:**

#### NON-AGENDA PUBLIC COMMENT:

Non-Agenda Public Comment is reserved for members of the public wishing to address the Board on matters for which another opportunity to speak **is not provided on the Agenda**, and which is within the jurisdiction of the Board. Please submit a completed speaker slip to the Authority Clerk. *Each individual speaker is limited to three (3) minutes. Applicants, groups and jurisdictions referring items to the Board for action are limited to five (5) minutes.* 

**Note:** Persons wishing to speak on specific items should reserve their comments until the specific item is taken up by the Board.

#### **GENERAL COUNSEL REPORT:**

#### BUSINESS AND TRAVEL EXPENSE REIMBURSEMENT REPORTS FOR BOARD MEMBERS, PRESIDENT/CEO, CHIEF AUDITOR AND GENERAL COUNSEL WHEN ATTENDING CONFERENCES, MEETINGS, AND TRAINING AT THE EXPENSE OF THE AUTHORITY:

#### **BOARD COMMENT:**

ADJOURNMENT:

#### Policy for Public Participation in Board, Airport Land Use Commission (ALUC), and Committee Meetings (Public Comment)

- 1) Persons wishing to address the Board, ALUC, and Committees shall complete a "Request to Speak" form prior to the initiation of the portion of the agenda containing the item to be addressed (e.g., Public Comment and General Items). Failure to complete a form shall not preclude testimony, if permission to address the Board is granted by the Chair.
- 2) The Public Comment Section at the beginning of the agenda is limited to eighteen (18) minutes and is reserved for persons wishing to address the Board, ALUC, and Committees on any matter for which another opportunity to speak is not provided on the Agenda, and on matters that are within the jurisdiction of the Board. A second Public Comment period is reserved for general public comment later in the meeting for those who could not be heard during the first Public Comment period.
- 3) Persons wishing to speak on specific items listed on the agenda will be afforded an opportunity to speak during the presentation of individual items. Persons wishing to speak on specific items should reserve their comments until the specific item is taken up by the Board, ALUC and Committees. Public comment on specific items is limited to twenty (20) minutes ten (10) minutes for those in favor and ten (10) minutes for those in opposition of an item. Each individual speaker will be allowed three (3) minutes, and applicants and groups will be allowed five (5) minutes.
- 4) If many persons have indicated a desire to address the Board, ALUC and Committees on the same issue, then the Chair may suggest that these persons consolidate their respective testimonies. Testimony by members of the public on any item shall be limited to three (3) minutes per individual speaker and five (5) minutes for applicants, groups and referring jurisdictions.
- 5) Pursuant to Authority Policy 1.33 (8), recognized groups must register with the Authority Clerk prior to the meeting.
- 6) After a public hearing or the public comment portion of the meeting has been closed, no person shall address the Board, ALUC, and Committees without first obtaining permission to do so.

#### Additional Meeting Information

**NOTE:** This information is available in alternative formats upon request. To request an Agenda in an alternative format, or to request a sign language or oral interpreter, or an Assistive Listening Device (ALD) for the meeting, please telephone the Authority Clerk's Office at (619) 400-2400 at least three (3) working days prior to the meeting to ensure availability.

For your convenience, the agenda is also available to you on our website at <u>www.san.org</u>.

For those planning to attend the Board meeting, parking is available in the public parking lot located directly in front of the Administration Building (formerly the Commuter Terminal). Bring your ticket to the third floor receptionist for validation.

You may also reach the Administration Building by using public transit via the San Diego Metropolitan Transit System, Route 992. The MTS bus stop at Terminal 1 is a very short walking distance from the Administration Building. ADA paratransit operations will continue to serve the Administration Building as required by Federal regulation. For MTS route, fare and paratransit information, please call the San Diego MTS at (619) 233-3004 or 511. For other Airport related ground transportation questions, please call (619) 400- 2685.

UPCOMING MEETING SCHEDULE					
Date	Day	Time	Meeting Type	Location	
March 17	Thursday	9:00 a.m.	Regular	Board Room	
April 21	Thursday	9:00 a.m.	Regular	Board Room	

Item 8

Board Members Robert H. Gleason

**Board Chair** 

# SAN DIEGO COUNTY REGIONAL AIRPORT AUTHORITY

# DRAFT AIRPORT LAND USE COMMISSION AGENDA

Thursday, February 18, 2016 9:00 A.M. or immediately following the Board Meeting

San Diego International Airport SDCRAA Administration Building – Third Floor (*Formerly Commuter Terminal*) Board Room 3225 N. Harbor Drive San Diego, California 92101

#### David Alvarez C. April Boling

C. April Boling Greg Cox Jim Desmond Lloyd B. Hubbs Jim Janney Paul Robinson Mary Sessom

#### **Ex-Officio Board Members**

Laurie Berman Eraina Ortega Col. Jason G. Woodworth

> President / CEO Thella F. Bowens

Live webcasts of Authority Board meetings can be accessed at <u>http://www.san.org/Airport-Authority/Meetings-Agendas/ALUC</u>

Pursuant to California Public Utilities Code §§ 21670-21679.5, the Airport Land Use Commission ("Commission") is responsible for coordinating the airport planning of public agencies within San Diego County. The Commission has the legal responsibility to formulate airport land use compatibility plans ("ALUCPs") that will (a) provide for the orderly growth of each public airport and the areas surrounding the airport within the County and (b) safeguard the general welfare of the inhabitants within the vicinity of each airport and the public in general. Pursuant to §21670.3, the San Diego County Regional Airport Authority serves as the Commission.

This Agenda contains a brief general description of each item to be considered. The indication of a recommended action does not indicate what action (if any) may be taken. *Please note that agenda items may be taken out of order.* If comments are made to the Commission without prior notice or are not listed on the Agenda, no specific answers or responses should be expected at this meeting pursuant to State law.

Staff Reports and documentation relating to each item of business on the Agenda are on file in Corporate & Information Governance and are available for public inspection.

**NOTE:** Pursuant to Authority Code Section 2.15, all Lobbyists shall register as an Authority Lobbyist with the Authority Clerk within ten (10) days of qualifying as a lobbyist. A qualifying lobbyist is any individual who receives \$100 or more in any calendar month to lobby any Commission Member or employee of the Authority for the purpose of influencing any action of the Authority. To obtain Lobbyist Registration Statement Forms, contact the Corporate & Information Governance/Authority Clerk Department.

PLEASE COMPLETE A "REQUEST TO SPEAK" FORM PRIOR TO THE COMMENCEMENT OF THE MEETING AND SUBMIT IT TO THE AUTHORITY CLERK. *PLEASE REVIEW THE POLICY FOR PUBLIC PARTICIPATION IN BOARD AND BOARD COMMISSION MEETINGS (PUBLIC COMMENT) LOCATED AT THE END OF THE AGENDA.*  DRAFT - Airport Land Use Commission Agenda Thursday, February 18, 2016 Page 2 of 5

#### CALL TO ORDER:

#### PLEDGE OF ALLEGIANCE:

#### ROLL CALL:

#### NON-AGENDA PUBLIC COMMENT:

Non-Agenda Public Comment is reserved for members of the public wishing to address the Commission on matters for which another opportunity to speak **is not provided on the Agenda**, and which is within the jurisdiction of the Commission. Please submit a completed speaker slip to the Authority Clerk. *Each individual speaker is limited to three (3) minutes. Applicants, groups and jurisdictions referring items to the Board for action are limited to five (5) minutes.* 

**Note:** Persons wishing to speak on specific items should reserve their comments until the specific item is taken up by the Commission.

#### CONSENT AGENDA (Items 1-5):

The Consent Agenda contains items that are routine in nature and non-controversial. It also contains consistency determinations that have been deemed consistent or conditionally consistent. The matters listed under 'Consent Agenda' may be approved by one motion. Any Commission Member may remove an item for separate consideration. Items so removed will be heard before the scheduled New Business items, unless otherwise directed by the Chair.

#### 1. APPROVAL OF MINUTES:

The Airport Land Use Commission is requested to approve minutes of prior Commission meetings.

RECOMMENDATION: Approve the minutes of the January 21, 2016 regular meeting.

#### CONSISTENCY DETERMINATIONS

2. REPORT OF LAND USE ACTIONS DETERMINED TO BE CONSISTENT WITH AIRPORT LAND USE COMPATIBILITY PLANS:

The Commission is requested to receive a report of land use actions determined by staff to be consistent with Airport Land Use Compatibility Plans. RECOMMENDATION: Receive the report.

(Airport Planning: Angela Jamison, Manager)

DRAFT - Airport Land Use Commission Agenda Thursday, February 18, 2016 Page 3 of 5

#### 3. CONSISTENCY DETERMINATION – SAN DIEGO INTERNATIONAL AIRPORT - AIRPORT LAND USE COMPATIBILITY PLAN – CONSTRUCTION OF 20 DETACHED RESIDENTIAL UNITS AT WOODMAN COURT, CITY OF SAN DIEGO:

The Commission is requested to make a consistency determination on a proposed project in the City of San Diego.

RECOMMENDATION: Adopt Resolution No. 2016-\_\_\_\_ ALUC, making the determination that the project is conditionally consistent with the San Diego International Airport - Airport Land Use Compatibility Plan. (Airport Planning: Angela Jamison, Manager)

4. CONSISTENCY DETERMINATION – SAN DIEGO INTERNATIONAL AIRPORT - AIRPORT LAND USE COMPATIBILITY PLAN – CONSTRUCTION OF 21 ATTACHED RESIDENTIAL UNITS AT 525 HAWTHORN STREET, CITY OF SAN DIEGO:

The Commission is requested to make a consistency determination on a proposed project in the City of San Diego.

RECOMMENDATION: Adopt Resolution No. 2016-\_\_\_\_ ALUC, making the determination that the project is conditionally consistent with the San Diego International Airport - Airport Land Use Compatibility Plan. (Airport Planning: Angela Jamison, Manager)

5. CONSISTENCY DETERMINATION – SAN DIEGO INTERNATIONAL AIRPORT - AIRPORT LAND USE COMPATIBILITY PLAN – CONSTRUCTION OF 12 ATTACHED RESIDENTIAL UNITS AT VOLTAIRE STREET AT CAPISTRANO STREET, CITY OF SAN DIEGO: The Commission is requested to make a consistency determination on a

proposed project in the City of San Diego.

RECOMMENDATION: Adopt Resolution No. 2016-\_\_\_\_ ALUC, making the determination that the project is conditionally consistent with the San Diego International Airport - Airport Land Use Compatibility Plan.

(Airport Planning: Angela Jamison, Manager)

#### PUBLIC HEARINGS: None

#### OLD BUSINESS:

#### NEW BUSINESS:

# 6. REPORT OF STATUS UPDATE AND POSSIBLE POLICY DIRECTION ON AIRPORT LAND USE COMPATIBILITY PLANS:

The Commission is requested to receive a status update on Airport Land Use Compatibility Plans.

RECOMMENDATION: Receive the report and possibly provide policy direction to staff.

(Airport Planning: Angela Jamison, Manager)

#### **COMMISSION COMMENT:**

**ADJOURNMENT:** 

#### Policy for Public Participation in Board, Airport Land Use Commission (ALUC), and Committee Meetings (Public Comment)

- 1) Persons wishing to address the Board, ALUC, and Committees shall complete a "Request to Speak" form prior to the initiation of the portion of the agenda containing the item to be addressed (e.g., Public Comment and General Items). Failure to complete a form shall not preclude testimony, if permission to address the Board is granted by the Chair.
- 2) The Public Comment Section at the beginning of the agenda is limited to eighteen (18) minutes and is reserved for persons wishing to address the Board, ALUC, and Committees on any matter for which another opportunity to speak is not provided on the Agenda, and on matters that are within the jurisdiction of the Board. A second Public Comment period is reserved for general public comment later in the meeting for those who could not be heard during the first Public Comment period.
- 3) Persons wishing to speak on specific items listed on the agenda will be afforded an opportunity to speak during the presentation of individual items. Persons wishing to speak on specific items should reserve their comments until the specific item is taken up by the Board, ALUC and Committees. Public comment on specific items is limited to twenty (20) minutes ten (10) minutes for those in favor and ten (10) minutes for those in opposition of an item. Each individual speaker will be allowed three (3) minutes, and applicants and groups will be allowed five (5) minutes.
- 4) If many persons have indicated a desire to address the Board, ALUC and Committees on the same issue, then the Chair may suggest that these persons consolidate their respective testimonies. Testimony by members of the public on any item shall be limited to three (3) minutes per individual speaker and five (5) minutes for applicants, groups and referring jurisdictions.
- 5) Pursuant to Authority Policy 1.33 (8), recognized groups must register with the Authority Clerk prior to the meeting.
- 6) After a public hearing or the public comment portion of the meeting has been closed, no person shall address the Board, ALUC, and Committees without first obtaining permission to do so.

#### Additional Meeting Information

**NOTE:** This information is available in alternative formats upon request. To request an Agenda in an alternative format, or to request a sign language or oral interpreter, or an Assistive Listening Device (ALD) for the meeting, please telephone the Authority Clerk's Office at (619) 400-2400 at least three (3) working days prior to the meeting to ensure availability.

For your convenience, the agenda is also available to you on our website at <u>www.san.org</u>.

For those planning to attend the Board meeting, parking is available in the public parking lot located directly in front of the Commuter Terminal. Bring your ticket to the third floor receptionist for validation.

You may also reach the Commuter Terminal by using public transit via the San Diego Metropolitan Transit System, Route 992. The bus stops at Terminal 1, which is a short walking distance from the Commuter Terminal. ADA paratransit operations will continue to serve the Commuter Terminal as required by Federal regulation. For MTS route, fare and paratransit information, please call the San Diego MTS at (619) 233-3004 or 511.

UPCOMING MEETING SCHEDULE					
Date	Day	Time	Meeting Type	Location	
March 17	Thursday	9:00 a.m.	Regular	Board Room	
April 21	Thursday	9:00 a.m.	Special	Board Room	