SAN DIEGO COUNTY REGIONAL AIRPORT AUTHORITY

Board Members

Robert H. Gleason Board Chair

C. April Boling Greg Cox Jim Desmond Lloyd B. Hubbs Jim Janney Mark Kersey Paul Robinson Mary Sessom

SPECIAL BOARD and EXECUTIVE/FINANCE COMMITTEE MEETING

AGENDA

Monday June 13, 2016 9:00 A.M.

San Diego International Airport
SDCRAA Administration Building -- Third Floor
Board Room
3225 N. Harbor Drive
San Diego, CA 92101

Ex-Officio Board Members

Laurie Berman Eraina Ortega Col. Jason Woodworth

President / CEO
Thella F. Bowens

This Agenda contains a brief general description of each item to be considered. The indication of a recommended action does not indicate what action (if any) may be taken. If comments are made to the Committee without prior notice or are not listed on the Agenda, no specific answers or responses should be expected at this meeting pursuant to State law. *Please note that agenda items may be taken out of order.*

Staff Reports and documentation relating to each item of business on the Agenda are on file in Corporate & Information Governance and are available for public inspection.

*NOTE: This Committee Meeting also is noticed as a Special Meeting of the Board to (1) foster communication among Board members in compliance with the Brown Act; and (2) preserve the advisory function of the Committee.

Board members who are not members of this Committee may attend and participate in Committee discussions. Since sometimes more than a quorum of the Board may be in attendance, to comply with the Brown Act, this Committee meeting also is noticed as a Special Meeting of the Board.

To preserve the proper function of the Committee, only members officially assigned to this Committee are entitled to vote on any item before the Committee. This Committee only has the power to review items and make recommendations to the Board. Accordingly, this Committee cannot, and will not, take any final action that is binding on the Board or the Authority, even if a quorum of the Board is present.

PLEASE COMPLETE A "REQUEST TO SPEAK" FORM PRIOR TO THE COMMENCEMENT OF THE MEETING AND SUBMIT IT TO THE AUTHORITY CLERK. PLEASE REVIEW THE POLICY FOR PUBLIC PARTICIPATION IN BOARD AND BOARD COMMITTEE MEETINGS (PUBLIC COMMENT) LOCATED AT THE END OF THE AGENDA.



Special Board and Executive/Finance Committee Meeting Agenda Monday, June 13, 2016
Page 2 of 5

CALL TO ORDER:

PLEDGE OF ALLEGIANCE:

ROLL CALL:

Board

Board Members: Berman (Ex-Officio), Boling, Cox, Desmond, Gleason (Chair),

Hubbs, Janney, Kersey, Ortega (Ex-Officio), Robinson, Sessom,

Woodworth (Ex-Officio)

Executive Committee

Committee Members: Gleason (Chair), Janney, Robinson

Finance Committee

Committee Members: Boling (Chair), Cox, Janney, Sessom

NON-AGENDA PUBLIC COMMENT

Non-Agenda Public Comment is reserved for members of the public wishing to address the Committee on matters for which another opportunity to speak **is not provided on the Agenda**, and which is within the jurisdiction of the Committee. Please submit a completed speaker slip to the Authority Clerk. **Each individual speaker is limited to three (3) minutes. Applicants, groups and jurisdictions referring items to the Board for action are limited to five (5) minutes.**

Note: Persons wishing to speak on specific items should reserve their comments until the specific item is taken up by the Board.

NEW BUSINESS:

1. APPROVAL OF MINUTES:

RECOMMENDATION: Approve the minutes of the May 9, 2016 regular meeting.

FINANCE COMMITTEE NEW BUSINESS:

2. REVIEW OF THE UNAUDITED FINANCIAL STATEMENTS FOR THE TEN MONTHS ENDED APRIL 30, 2016:

RECOMMENDATION: Accept the report.

Presented by: Kathy Kiefer, Senior Director, Finance and Asset Management

3. REVIEW OF THE AUTHORITY'S INVESTMENT REPORT AS OF APRIL 30, 2016:

RECOMMENDATION: Accept the report.

Presented by: Geoff Bryant, Manager, Airport Finance

EXECUTIVE COMMITTEE NEW BUSINESS

4. PRE-APPROVAL OF TRAVEL REQUESTS AND APPROVAL OF BUSINESS AND TRAVEL EXPENSE REIMBURSEMENT REQUESTS FOR BOARD MEMBERS, THE PRESIDENT/CEO, THE CHIEF AUDITOR AND GENERAL COUNSEL:

RECOMMENDATION: Pre-approve travel requests and approve business and travel expense reimbursement requests.

Presented by: Tony R. Russell, Director, Corporate & Information Governance/Authority Clerk

REVIEW OF FUTURE AGENDAS:

5. REVIEW OF THE DRAFT AGENDA FOR THE JUNE 23, 2016 BOARD MEETING:

Presented by: Thella F. Bowens, President/CEO

6. REVIEW OF THE DRAFT AGENDA FOR THE JUNE 23, 2016 AIRPORT LAND USE COMMISSION MEETING:

Presented by: Thella F. Bowens, President/CEO

BOARD BUSINESS:

7. APPROVE AND ADOPT A MID-YEAR ADJUSTMENT OF THE CAPITAL PROGRAM BUDGET FOR FISCAL YEARS 2016-2020 TO FUND AN INCREASE IN THE TERMINAL 2 PARKING PLAZA PROGRAM BUDGET; AND APPROVE AND AUTHORIZE THE PRESIDENT/CEO TO NEGOTIATE AND EXECUTE A FIRST AMENDMENT TO THE SWINERTON BUILDERS, INC., AGREEMENT TO ESTABLISH A MAXIMUM CONTRACT VALUE AND TO NEGOTIATE AND EXECUTE FUTURE WORK AUTHORIZATIONS AND A FUTURE GUARANTEED MAXIMUM PRICE AMENDMENT:

RECOMMENDATION: Adopt Resolution No. 2016-0046, approving and adopting a mid-year adjustment to the Fiscal Year 2016-2020 Capital Program Budget to fund an increase in the Terminal 2 Parking Plaza budget of \$45,720,000 for a Validated Program budget of \$127,800,000.

Adopt Resolution No. 2016-0047, approving and authorizing the President/CEO to negotiate and execute: 1) a First Amendment (the "Validation Amendment") to the Agreement with Swinerton Builders, Inc., establishing a Maximum Project Budget of \$99,800,000 and a Master Project Schedule for the design and construction of the Terminal 2 Parking Plaza; 2) Work Authorizations and a

Special Board and Executive/Finance Committee Meeting Agenda Monday, June 13, 2016 Page 4 of 5

Second Amendment ("Guaranteed Maximum Price Amendment") within the Maximum Project Budget after the issuance of the Validation Amendment in order to allow completion of 100% design and construction; and 3) future change orders using uncommitted funds within the Validated Program Budget of \$127,800,000.

Presented by: Bob Bolton, Director, Airport Design and Construction

BUDGET WORKSHOP:

8. DISCUSSION REGARDING THE SAN DIEGO COUNTY REGIONAL AIRPORT AUTHORITY FISCAL YEAR 2017 PROPOSED BUDGET AND FISCAL YEAR 2018 PROPOSED CONCEPTUAL BUDGET:

RECOMMENDATION: Discuss the Fiscal Year 2017 Proposed Budget and Fiscal Year 2018 Proposed Conceptual Budget.

Presented by: Scott Brickner, Vice President, Finance & Asset Management/Treasurer

CLOSED SESSION:

REPORT ON CLOSED SESSION:

NON-AGENDA PUBLIC COMMENT:

COMMITTEE MEMBER COMMENTS:

ADJOURNMENT:

Policy for Public Participation in Board, Airport Land Use Commission (ALUC), and Committee Meetings (Public Comment)

- 1) Persons wishing to address the Board, ALUC, and Committees shall complete a "Request to Speak" form prior to the announcement of that portion of the agenda containing the item to be addressed (e.g., Public Comment and General Items). Failure to complete a form shall not preclude testimony, if permission to address the Board is granted by the Chair.
- 2) The Public Comment period at the beginning of the agenda is limited to eighteen (18) minutes and is reserved for persons wishing to address the Board, ALUC, or Committee on any matter for which another opportunity to speak is not provided on the Agenda, and on matters that are within the jurisdiction of the Board. A second Public Comment period is reserved for general public comment later in the meeting for those who were not heard during the first Public Comment period.
- 3) Persons wishing to speak on a specific item listed on the agenda will be afforded an opportunity to speak during the presentation of that individual item. Persons wishing to speak on a specific item should reserve their comments until the item is taken up by the Board, ALUC or Committee. Public comment on a specific item is limited to twenty (20) minutes ten (10) minutes for those in favor and ten (10) minutes for those in opposition of an item. Each individual speaker will be allowed three (3) minutes, and applicants and groups will be allowed five (5) minutes.
- 4) If many persons have indicated a desire to address the Board, ALUC or Committees on the same issue, then the Chair may suggest that these persons consolidate their respective testimonies. Testimony by members of the public on any item shall be limited to three (3) minutes per individual speaker and five (5) minutes for applicants, groups and referring jurisdictions.
- 5) Pursuant to Authority Policy 1.33 (8), recognized groups must register with the Authority Clerk prior to the meeting.
- 6) After a public hearing or the Public Comment portion of the meeting has been closed, no person shall address the Board, ALUC, and Committees without first obtaining permission to do so.

Additional Meeting Information

NOTE: This information is available in alternative formats upon request. To request an Agenda in an alternative format, or to request a sign language or oral interpreter, or an Assistive Listening Device (ALD) for the meeting, please telephone the Authority Clerk's Office at (619) 400-2400 at least three (3) working days prior to the meeting to ensure availability.

For your convenience, the agenda is also available to you on our website at www.san.org.

For those planning to attend the Board meeting, parking is available in the public parking lot located directly in front of the SDCRAA Administration Building. Bring your ticket to the third floor receptionist for validation.

You may also reach the SDCRAA Administration Building by using public transit via the San Diego MTS system, Route 992. For route and fare information, please call the San Diego MTS at (619) 233-3004 or 511.

	UPCOMI	ING MEETING S	SCHEDULE	
Date	Day	Time	Meeting Type	Location
July 11	Monday	9:00 A.M.	Regular	Board Room

DRAFT SAN DIEGO COUNTY REGIONAL AIRPORT AUTHORITY EXECUTIVE AND FINANCE COMMITTEE MINUTES

MONDAY, MAY 9, 2016 BOARD ROOM

<u>CALL TO ORDER:</u> Chair Gleason called the Executive Committee to order at 9:04 a.m., on Monday, May 9, 2016, in the Board Room of the San Diego International Airport, Administration Building, 3225 N. Harbor Drive, San Diego, CA 92101.

PLEDGE OF ALLEGIANCE: Board Member Hubbs led the Pledge of Allegiance.

ROLL CALL:

Executive Committee

PRESENT: Committee Members: Gleason, Robinson

Board Members: Desmond, Hubbs

ABSENT: Committee Members: Janney

Finance Committee

Present: Committee Members: Cox

Board Members: Desmond, Hubbs

ABSENT: Committee Members: Alvarez, Boling, Janney, Sessom

ALSO PRESENT: Thella F. Bowens, President/CEO; Breton Lobner, General Counsel;

Tony Russell, Director, Corporate and Information Governance/ Authority Clerk; Dawn D'Acquisto, Assistant Authority Clerk I

There was no quorum of the Finance Committee present.

NON-AGENDA PUBLIC COMMENT: None

NEW BUSINESS:

1. APPROVAL OF MINUTES:

RECOMMENDATION: Approve the minutes of the April 4, 2016 regular meeting.

ACTION: Moved by Board Member Robinson and seconded by Chair Gleason to approve staff's recommendation. Motion carried unanimously, noting Board Member Janney as ABSENT.

FINANCE COMMITTEE NEW BUSINESS

2. REVIEW OF THE UNAUDITED FINANCIAL STATEMENTS FOR THE NINE MONTHS ENDED MARCH 31, 2016:

Scott Brickner, Vice President, Finance and Asses Management/Treasurer, and Kathy Kiefer, Senior Director, Finance and Asset Management, provided a presentation on the Unaudited Financial Statements for the Nine Months Ended March 31, 2016, which included an Economic Update, Revenue and Expenses, Operating Revenues, Financial Summary, Non-Operating Revenues and Expenses, Monthly Operating Expenses, and Statements of New Positions.

RECOMMENDATION: Accept the report.

3. REVIEW OF THE AUTHORITY'S INVESTMENT REPORT AS OF MARCH 31, 2016:

Geoff Bryant, Manager, Airport Finance, provided a presentation on the Authority's Investment Report as of March 31, 2016, which included the Total Portfolio Summary, Portfolio Composition by Security Type, Portfolio Composition by Credit Rating, Portfolio Composition by Maturity, Benchmark Comparison, Detail of Security Holdings, Portfolio Investment Transactions, Bond Proceeds Summary, and Bond Proceeds Investment Transactions.

RECOMMENDATION: Accept the report.

4. ANNUAL REVIEW OF AUTHORITY POLICY 4.40 – DEBT ISSUANCE AND MANAGEMENT:

RECOMMENDATION: Forward to the Board for approval.

5. ANNUAL REVIEW AND APPROVAL OF AMENDMENTS TO AUTHORITY POLICY 4.20 - GUIDELINES FOR PRUDENT INVESTMENTS, AND DELEGATION OF AUTHORITY TO INVEST AND MANAGE AUTHORITY FUNDS TO THE VICE PRESIDENT, FINANCE AND ASSET MANAGEMENT/TREASURER:

Geoff Bryant, Manager, Airport Finance, provided a presentation on the Annual Review and Approval of Amendments to Authority Policy 4.20 and 4.40, which included the Debt Policy Overview, Debt Policy Objectives, Investment Policy Overview, Investment Policy Amendments, Local Agency Investment Fund Limit, and Action Requested.

RECOMMENDATION: Forward to the Board for approval.

ACTION: Items 2-5 were forwarded to the Board.

EXECUTIVE COMMITTEE NEW BUSINESS

6. PRE-APPROVAL OF TRAVEL REQUESTS AND APPROVAL OF BUSINESS AND TRAVEL EXPENSE REIMBURSEMENT REQUESTS FOR BOARD MEMBERS, THE PRESIDENT/CEO, THE CHIEF AUDITOR AND GENERAL COUNSEL:

RECOMMENDATION: Pre-approve travel requests and approve business and travel expense reimbursement requests.

ACTION: Moved by Board Member Robinson and seconded by Chair Gleason to approve staff's recommendation. Motion carried unanimously, noting Board Member Janney as ABSENT.

REVIEW OF FUTURE AGENDAS

7. REVIEW OF THE DRAFT AGENDA FOR THE MAY 19, 2016 BOARD MEETING:

Thella F. Bowens, President/CEO, provided an overview of the draft agenda for the May 19, 2016 Board Meeting.

8. REVIEW OF THE DRAFT AGENDA FOR THE MAY 19, 2016 AIRPORT LAND USE COMMISSION MEETING:

Thella F. Bowens, President/CEO, provided an overview of the draft agenda for the May 19, 2016 Airport Land Use Commission Meeting.

ACTION: Moved by Board Member Robinson and seconded by Chair Gleason to approve Items 7 and 8. Motion carried unanimously, noting Board Member Janney as ABSENT.

NON-AGENDA PUBLIC COMMENT: None.

COMMITTEE MEMBER COMMENTS: None.

ADJOURNMENT:

The meeting was adjourned at 9:55 a.m. The next meeting of the Executive and Finance Committee will be help on Monday, June 13, 2016 at 9:00 a.m. in the Board Room at the San Diego International Airport, Administration Building, 3225 N. Harbor Drive, San Diego, CA 92101.

Draft - Executive/Finance Committee Minutes Monday, May 9, 2016 Page 4 of 4

APPROVED BY A MOTION OF THE SAN DIEGO COUNTY REGIONAL AIRPORT AUTHORITY EXECUTIVE COMMITTEE THIS 13th DAY OF JUNE, 2016.

TONY R. RUSSELL
DIRECTOR OF CORPORATE & INFORMATION
GOVERNANCE/AUTHORITY CLERK

APPROVED AS TO FORM:

BRETON K. LOBNER

GENERAL COUNSEL

SAN DIEGO COUNTY REGIONAL AIRPORT AUTHORITY Statements of Revenues, Expenses, and Changes in Net Position For the Month Ended April 30, 2016 (Unaudited) Revised

	Budget	Actual	Variance Favorable (Unfavorable)	%	Prior
Operating revenues:	Duaget	Actual	(Omavorable)	Change	Year
Aviation revenue:					
Landing fees	\$ 2,065,712	\$ 2,175,066	\$ 109,354	5%	\$ 2,041,518
Aircraft parking Fees	239,608	221,526	(18,082)	(8)%	226,320
Building rentals	4,435,642	4,480,612	44,970	1%	
Security surcharge	2,307,068	2,304,985	(2,083)	(0)%	4,249,781
CUPPS Support Charges	100,544	100,545	(2,000)	0%	2,210,825
Other aviation revenue	130,403	129,254	(1,149)	(1)%	93,750
Terminal rent non-airline	119,291	110,440	(8,851)	(7)%	132,974
Terminal concessions	1,830,254	2,160,105	329,851	18%	102,767
Rental car license fees	2,221,557	2,380,399	158,842	7%	1,863,833
Rental car center cost recovery	173,056	147,654	(25,402)	170	2,325,396
License fees other	351,779	372,457	20,678	- 6%	050.004
Parking revenue	3,045,016	3,675,739	630,723	21%	358,361
Ground transportation permits and citations	340,386	408,528			3,390,976
Ground rentals	1,471,852	1,551,159	68,142	20%	286,683
Grant reinbursements			79,307	5%	1,019,860
Other operating revenue	24,000 39,441	24,000	E0 020	0%	24,000
Total operating revenues	18,895,609	89,473	50,032	127%	97,950
Total operating revenues	10,030,003	20,331,942	1,436,333	8%	18,424,994
Operating expenses:					
Salaries and benefits	3,523,043	3,145,755	377,288	11%	E 450 070
Contractual services	3,302,831	3,437,477	(134,646)		5,156,070
Safety and security	1,998,762	2,344,989	(346,227)	(4)% (47)9/	3,887,339
Space rental	869,049	2,344,369 870,450	(346,227)	(17)%	2,687,942
Utilities	978,358	805,589	172,769	(0)% 18%	869,289
Maintenance	1,190,708	1,674,038	(483,330)		775,311
Equipment and systems	81,311	43,960	37,351	(41)% 46%	1,713,304
Materials and supplies	36,080	40,850			37,636
Insurance	110,207	81,915	(4,770)	(13)%	48,035
Employee development and support	107,091	88,179	28,292	26%	88,586
Business development	257,733	170,456	18,912	18%	111,287
Equipment rentals and repairs	321,043		87,277	34%	361,501
Total operating expenses	12,776,216	132,419 12,836,077	188,624	59%	365,856
Total operating expenses	12,770,210	12,030,077	(59,861)	(0)%	16,102,156
Depreciation	9,276,219	9,276,219			7.055.044
Operating income (loss)	(3,156,826)	(1,780,354)	1,376,472	4.40/	7,355,841
operating moonic (1999)	(0,100,020)	(1,700,334)	1,370,472	44%	(5,033,003)
Nonoperating revenue (expenses):					
Passenger facility charges	3,222,314	2,926,399	(295,915)	(9)%	2 640 520
Customer facility charges (Rental Car Center)	2,997,634	2,799,312	(198,322)	(3) %	2,640,538
Quieter Home Program	(272,344)	(757,797)	(485,453)	(178)%	2,852,784
Interest income	365,828	430,034	64,206	18%	(269,044)
BAB interest rebate	385,935	385,851	(84)	1070	472,018
Interest expense	(5,616,220)	(4,224,232)		250/	385,851
Bond amortization cost	351,457	(4,224,232) 351,457	1,391,988	25%	(4,903,442)
Other nonoperating income (expenses)	(833)	3,659,126	3,659,959	0%	358,755
Nonoperating revenue, net	1,433,771	5,570,150	4,136,379	- 288%	2,262,961
Change in net position before capital grant contribution	(1,723,055)	3,789,796	5,512,851	(320)%	3,800,421
Capital grant contributions	22,500	137,443	114,943	511%	(1,232,582) 841,406
Change in net position	\$ (1,700,555)	\$ 3,927,239	\$ 5,627,794	331%	\$ (391,176)
₩ I "	1.7. 2212231	7 -, -, -, -, -, -, -, -, -, -, -, -, -,	7 0,021,107	00170	Ψ (331,170)

SAN DIEGO COUNTY REGIONAL AIRPORT AUTHORITY

Statements of Revenues, Expenses, and Changes in Net Position For the Ten Months Ended April 30, 2016 and 2015 (Unaudited)

Revised

			•	Variance Favorable	%		Prior
		Budget	Actual	(Unfavorable)	Change		Year
Operating revenues:		200301	710000	(0.11.11.11.11.11)			
Aviation revenue:							
Landing fees	\$	20,272,978	\$ 20,797,879	\$ 524,901	3%	\$	19,625,326
Aircraft parking fees	•	2,396,085	2,249,127	(146,958)	(6)%		2,271,916
Building rentals		44,344,212	44,297,315	(46,897)	(0)%		42,397,849
Security surcharge		23,070,675	22,263,961	(806,714)	(3)%		22,108,274
CUPPS Support Charges		1,005,439	1,005,450	` 11	0%		939,280
Other aviation revenue		1,320,170	1,333,176	13,006	1%		1,321,344
Terminal rent non-airline		1,190,113	811,010	(379,103)	(32)%		1,026,073
Terminal concessions		17,550,598	19,640,008	2,089,410	12%		17,718,276
Rental car license fees		21,144,941	22,040,141	895,200	4%		21,571,962
Rental car center cost recovery		173,056	495,341	322,285	-		
License fees other		3,778,593	3,645,260	(133,333)	(4)%		3,643,065
Parking revenue		31,798,448	35,413,084	3,614,636	11%		32,170,950
Ground transportation permits and citations		3,528,446	4,346,215	817,769	23%		2,638,218
Ground rentals		10,841,158	12,122,877	1,281,719	12%		9,566,797
Grant reimbursements		243,200	243,930	730	0%		243,130
Other operating revenue		394,421	705,604	311,183	79%		603,029
Total operating revenues		183,052,533	191,410,378	8,357,845	5%	_	177,845,489
rotal operating foreliads	•	,					111,010,100
Operating expenses:							
Salaries and benefits		37,411,728	35,244,032	2,167,696	6%		38,919,094
Contractual services		31,453,063	30,609,024	844,039	3%		26,172,278
Safety and security		21,373,046	21,215,181	157,865	1%		20,421,285
Space rental		8,690,424	8,630,868	59,556	1%		8,694,663
Utilities		10,400,756	9,446,523	954,233	9%		8,644,957
Maintenance		12,108,112	11,930,485	177,627	1%		11,734,889
Equipment and systems		463,892	418,692	45,200	10%		182,745
Materials and supplies		348,484	401,153	(52,669)	(15)%		352,074
Insurance		1,102,065	792,306	309,759	28%		882,906
Employee development and support		1,131,331	971,112	160,219	14%		807,773
Business development		2,359,589	1,866,920	492,669	21%		2,104,811
Equipment rentals and repairs		3,205,071	2,597,926	607,145	19%		2,636,435
Total operating expenses		130,047,561	124,124,222	5,923,339	5%		121,553,910
Depreciation		70,822,446	70,822,446		0%		67,568,493
Operating income (loss)	,	(17,817,474)	(3,536,290)	14,281,184	070		(11,276,914)
Operating income (1033)		(11,011,414)	(0,000,200)	14,201,104			(11,210,014)
Nonoperating revenue (expenses):							
Passenger facility charges		31,905,828	32,844,576	938,748	3%		30,967,475
Customer facility charges (Rental Car Center)		27,556,451	27,671,770	115,319	0%		26,474,796
Quieter Home Program		(2,740,269)	(3,557,316)	(817,047)	(30)%		(2,395,654)
Interest income		4,008,595	4,888,271	879,676	22%		4,852,673
BAB interest rebate		3,859,349	3,871,504	12,155	0%		3,859,014
Interest expense		(48,024,027)	(48,368,288)	(344,261)	(1)%		(51,530,926)
Bond amortization		3,542,202	3,542,202	-	0%		3,614,073
Other nonoperating income (expenses)		(8,333)	5,004,708	5,013,041	-		1,194,439
Nonoperating revenue, net		20,099,796	25,897,427	5,797,631	29%		17,035,890
Change in net position before capital grant contributions		2,282,322	22,361,137	20,078,815	880%		5,758,976
Capital grant contributions		11,520,853	10,435,315	(1,085,538)	(9)%		3,894,424
Change in net position	\$	13,803,175	\$ 32,796,452	\$ 18,993,277	138%	\$	9,653,400

C.\Users\tgoodbod\AppData\Roaming\OpenText\OTEdi\text\=C_ECM\S\c10725346\fincome\ Statement\ Apr\ 16.xisx\text\Operations\Final\-Accts\ YTD



San Diego County Regional Airport Authority Authority Detail Income Statement - Supplemental Schedule

Print Date: 5/24/2016 Print Time: 1:46:05PM

Report ID: GL0012

For the ten months ended April 30, 2016

(Unaudited)

Prior Year 939,280 (263,855)19,625,326 2,271,916 592,242 42,397,849 22,108,274 1,026,073 5,480,334 1,189,510 1,321,344 \$19,889,181 1,915,025 41,805,607 16,627,940 939,280 131,834 1,026,073 356,891 Actual Percent Variance (4) (16) ® 4 | € (32) 2 9 (32)35 က 0 0 0 0 5 0 (Unfavorable) (379,103) (90,416)(56,542)(146,958)(379, 103)(54,738)(46,897)(195,022)(806,714) 63,525 7,841 (611,692) 13,006 13,006 Year to Date Favorable \$461,376 524,901 9 9 (116,643)43,688,415 5,437,145 16,826,816 \$20,914,522 1,943,996 608,900 143,666 1,189,510 811,010 811,010 20,797,879 305,131 44,297,315 1,005,450 1,005,450 1,333,176 2,249,127 22,263,961 Actual 20,272,978 \$20,453,146 (180,168) 2,034,412 43,743,153 17,438,508 130,660 361,673 2,396,085 601,059 44,344,212 23,070,675 1,005,439 1,005,439 1,190,113 1,190,113 Budget 5,632,167 1,189,510 1,320,170 Prior Year 195,855 1,662,794 \$2,055,685 (14,167)2,041,518 30,466 93,750 14,023 226,321 4,189,275 60,504 548,031 132,974 102,767 4,249,779 2,210,825 102,767 Actual 93,750 118,951 Variance Percent (4) (10) 9 8 Ξ 5 ro 9 0 0 0 0 0 0 (Unfavorable) (8,851) Month to Date (9,042)(1,574)(1,148)(8,851)(9,042)(18,083)(509)(2,083)(1,148)1,480 Favorable \$109,355 109,355 43,491 44,971 Variance 194,400 27,126 64,073 10,303 4,416,539 100,545 129,254 110,440 \$2,175,066 2,175,066 221,525 561,643 ,743,342 100,545 110,440 4,480,612 2,304,985 118,951 Actual 62,593 \$2,065,712 11,452 2,065,712 36,167 4,373,048 100,544 203,441 239,609 563,217 4,435,641 1,743,851 2,307,068 100,544 130,403 119,291 119,291 118,951 Budget **Total Non-Airline Terminal Rents** 41215 - Federal Inspection Services **Total Building and Other Rents** 45010 - Terminal Rent - Non-Airline Total CUPPS Support Charges 41320 - Terminal Security Charge 41400 - CUPPS Support Charges 41112 - Landing Fees - Signatory **Total Other Aviation Revenue** 41150 - Terminal Aircraft Parking 41310 - Airside Security Charges 41155 - Remote Aircraft Parking Total Aircraft Parking Fees 43105 - New Capital Recovery Non-Airline Terminal Rents **Total Security Surcharge** 41113 - Landing Fee Rebate 43100 - Fuel Franchise Fees **Building and Other Rents** CUPPS Support Charges Other Aviation Revenue Aircraft Parking Fees **Total Landing Fees** 41210 - Terminal Rent Security Surcharge Landing Fees

Page 2 of 10

Authority Detail Income Statement - Supplemental Schedule For the ten months ended April 30, 2016 San Diego County Regional Airport Authority

Print Date: 5/24/2016
Print Time: 1:46:05PM
Report ID: GL0012

(Unaudited)

			- Month to Date					Year to Date		111111111111111111111111111111111111111
	Budget	Actual	Variance Favorable	Variance	Prior Year Actual	Budget	Actual	Variance Favorable	Variance Percent	Prior Year Actual
Concession Revenue										
45111 - Term Concessions-Food & Bev	\$729,443	\$1,047,132	\$317,689	4	\$713,279	\$7,049,060	\$8,448,753	\$1,399,692	20	\$7,012,335
45112 - Terminal Concessions - Retail	538,774	522,668	(16,106)	(3)	552,737	4,859,232	5,184,556	325,323	7	4,793,321
45113 - Term Concessions - Other	223,853	263,908	40,055	. &	267,952	2,273,972	2,734,004	460,032	20	2,671,445
45114 - Term Concessions Space Rents	77,721	71,170	(6,551)	(8)	70,973	777,213	712,654	(64,559)	(8)	774,349
45115 - Term Concessions Cost Recovery	92,419	85,157	(7,262)	(8)	86,452	924,187	859,111	(65,076)	<u>(</u>)	804,179
45116 - Rec Distr Center Cost Recovery	125,102	123,459	(1,644)	(1)	123,121	1,251,023	1,238,332	(12,691)	(1)	1,245,202
45117 - Concessions Marketing Program	42,942	46,611	3,669	6	49,319	415,911	462,598	46,687	7	417,445
45120 - Rental car license fees	2,221,557	2,380,399	158,842	7	2,325,396	21,144,941	22,040,141	895,200	4	21,571,962
45121 - Rental Car Center Cost Recover	173,056	147,654	(25,402)	(15)	0	173,056	495,341	322,285	186	0
45130 - License Fees - Other	351,779	372,457	20,678	9	358,361	3,778,593	3,645,260	(133,332)	(4)	3,643,065
Total Concession Revenue	4,576,647	5,060,615	483,968	1	4,547,589	42,647,188	45,820,748	3,173,560		42,933,303
Parking and Ground Transportat										
45210 - Parking	3,045,016	3,675,739	630,723	21	3,390,976	31,798,448	35,413,084	3,614,636	7	32,170,950
45220 - AVI fees	312,674	387,623	74,949	24	165,981	2,812,578	3,194,744	382,166	14	1,476,724
45240 - Ground Transportation Pe	18,959	12,152	(6,808)	(36)	115,978	646,776	959,740	312,965	48	1,053,365
45250 - Citations	8,753	8,753	0	0	4,724	69,092	191,731	122,639	178	108,129
Total Parking and Ground Transportat	3,385,402	4,084,266	698,865	21	3,677,659	35,326,893	39,759,300	4,432,406	13	34,809,168
Ground Rentals										
45310 - Ground Rental - Fixed	1,471,852	1,551,160	79,308	2	1,009,566	10,841,158	12,100,303	1,259,145	12	9,537,903
45320 - Ground Rental - Percenta	0	0	0	0	10,294	0	22,574	22,574	0	28,894
Total Ground Rentals	1,471,852	1,551,160	79,308	ا چ	1,019,860	10,841,158	12,122,877	1,281,719	12	9,566,797
Grant Reimbursements										
45410 - TSA Reimbursements	24,000	24,000	0	0	24,000	243,200	243,930	730	0	243,130
Total Grant Reimbursements	24,000	24,000	0	 °	24,000	243,200	243,930	730	 0	243,130

Data Date: 5/24/2016 1:31:50PM DataSource: ARP

Page 3 of 10

Authority Detail Income Statement - Supplemental Schedule For the ten months ended April 30, 2016 San Diego County Regional Airport Authority

Print Date: 5/24/2016 Print Time: 1:46:05PM Report ID: GL0012

			Month to Date					Vest to Date		
			Variance					real to Date Variance		
	Budget	Actual	Favorable (Unfavorable)	Variance Percent	Prior Year Actual	Budget	Actual	Favorable (Unfavorable)	Variance Percent	Prior Year Actual
Other Operating Revenue					-				٠	
45510 - Finger Printing Fee	\$7,574	\$17,969	\$10,395	137	\$10,014	\$75,739	\$169,384	\$93,645	124	\$76,491
45520 - Utilities Reimbursements	18,476	37,461	18,985	103	14,686	184,765	203,204	18,439	10	146,864
45530 - Miscellaneous Other Reve	5,417	15,047	9,631	178	53,981	54,167	109,551	55,384	102	140,334
45540 - Service Charges	6,250	6,646	396	9	14,002	62,500	82,259	19,759	32	197,888
45570 - FBO Landing Fees	1,725	11,189	9,464	549	3,267	17,250	131,726	114,476	664	21,452
45580 - Equipment Rental	0	1,160	1,160	0	2,000	0	9,480	9,480	0	20,000
Total Other Operating Revenue	39,442	89,472	50,030	127	97,951	394,420	705,603	311,183	62	603,029
Total Operating Revenue	18,895,609	20,331,942	1,436,333	 & 	18,424,993	183,052,532	191,410,375	8,357,843	5	177,845,489
Personnel Expenses										
Salaries						-				
51110 - Salaries & Wages	2,587,581	2,192,422	395,159	15	3,035,297	27,988,783	23,086,162	4,902,620	18	21,587,690
51210 - Paid Time Off	0	203,073	(203,073)	0	267,331	0	2,214,827	(2,214,827)	0	2,100,340
51220 - Holiday Pay	0	215	(215)	0	54,769	0	723,628	(723,628)	0	090'659
51240 - Other Leave With Pay	0	9,535	(9,535)	0	10,087	0	97,121	(97,121)	0	84,998
51250 - Special Pay	0	57,933	(57,933)	0	76,628	0	658,611	(658,611)	0	679,052
Total Salaries	2,587,581	2,463,178	124,403	5	3,444,112	27,988,783	26,780,349	1,208,434	4	25,111,140
52110 - Overtime	56,959	49,912	7,046	12	94,638	585,583	576,450	9,133	2	733,744

San Diego County Regional Airport Authority Authority Detail Income Statement - Supplemental Schedule

Print Date: 5/24/2016
Print Time: 1:46:05PM
Report ID: GL0012

For the ten months ended April 30, 2016

(Unaudited)

20, 50,

			Month to Date					- Year to Date		-
			Variance					Variance		
			Favorable	_	Prior Year			Favorable	Variance	Prior Year
	Budget	Actual	(Unfavorable)	Percent	Actual	Budget	Actual	(Unfavorable)	Percent	Actual
Benefits										
54110 - FICA Tax	\$200,315	\$186,825	\$13,490	7	\$265,095	\$2,073,886	\$1,933,187	\$140,699	7	\$1,842,083
54120 - Unemployment Insurance-S	0	20,672	(20,672)	0	14,395	0	55,070	(55,070)	0	29,822
54130 - Workers Compensation Ins	24,883	14,256	10,627	43	25,313	269,985	103,201	166,785	62	184,029
54135 - Workers Comp Incident Expense	0	3,968	(3,968)	0	0	0	33,868	(33,868)	0	27,906
54210 - Medical Insurance	383,268	331,309	51,959	4	315,036	3,743,528	3,326,064	417,464	1	3,258,204
54220 - Dental Insurance	28,877	26,109	2,767	10	24,766	277,768	257,115	20,653	7	245,091
54230 - Vision Insurance	3,386	3,192	194	9	3,008	33,856	31,608	2,248	7	29,856
54240 - Life Insurance	8,455	7,807	649	œ	11,450	84,553	77,685	6,868	80	79,870
54250 - Short Term Disability	9,158	9,753	(595)	(9)	900'6	91,579	96,380	(4,801)	(2)	90,048
54310 - Retirement	477,969	501,729	(23,761)	(2)	981,002	5,136,536	4,756,357	380,180	7	5,327,181
54312 - GABS 68 -Non-funded Retirement	0	0	0	0	305,154	0	0	0	0	4,690,869
54315 - Retiree	210,957	100,200	110,757	53	209,300	2,109,574	1,866,950	242,624	12	2,085,550
54320 - Amortization of Retireme	45,975	0	45,975	100	50,192	498,831	0	498,831	100	501,925
54410 - Taxable Benefits	0	0	0	0	0	0	19,562	(19,562)	0	17,674
54430 - Accrued Vacation	0	14,119	(14,119)	0	26,571	0	123,472	(123,472)	0	19,183
Total Benefits	1,393,243	1,219,938	173,305	12	2,240,288	14,320,098	12,680,519	1,639,579	17	18,429,291
Cap Labor/Burden/OH Recharge	(400, 100)	(10.404)	(1000)	. (. (007	(1,70,000,1)	710	(177	ć	200
54510 - Capitalized Labor Recha	(402,726)	(73,191)	(389,537)	(40) (40)	(184,426)	(4,922,017)	(845,172)	(4,077,445)	(83) (83)	(1,538,683)
54515 - Capitalized Burden Rech		(29,058)	29,058	 - 	(67,117)) O	(322,753)	322,753) 	(606,918)
Total Cap Labor/Burden/OH Recharge	(462,728)	(102,249)	(360,479)	(78)	(251,544)	(4,922,617)	(1,167,925)	(3,754,692)	(92)	(2,145,602)
QHP Labor/Burden/OH Recharge	(52.010)	(23,485)	(28.525)	(55)	(43.056)	(560.117)	(296.033)	(264,084)	(47)	(316.605)
54525 - OHP Burden Recharde	0	(10,241)	10,241	0	(17,000)	0	(126,139)	126.139	0	(139,703)
54526 - QHP OH Contra Acct	0	(25,418)	25,418	0	(30,647)	0	(190,940)	190,940	0	(209,863)
Total QHP Labor/Burden/OH Recharge	(52,010)	(59,144)	7,134	14	(90,703)	(560,117)	(613,113)	52,996	6	(666,171)
MM&JS Labor/Burden/OH Recharge										
54530 - MM & JS Labor Recharge	0	0	0	0	(117)	0	(1,488)	1,488	0	120
54531 - Joint Studies - Labor	0	0	0	0	ო	0	2,092	(2,092)	0	70
54535 - MM & JS Burden Recharge	0	0	0	0	(13)	0	(200)	200	0	(44)
54536 - Maintenance-Burden	0	0	0	0	(45)	0	200	(200)	0	(23)
54599 - OH Contra	0	(425,882)	425,882	0	(280,553)	0	(3,012,853)	3,012,853	0	(2,543,432)
Total MM&JS Labor/Burden/OH Recharge	0	(425,882)	425,882	0	(280,724)	0	(3,012,248)	3,012,248	0	(2,543,309)

Data Date: 5/24/2016 1:31:50PM DataSource: ARP

Page 4 of 10

Page 5 of 10

Authority Detail Income Statement - Supplemental Schedule San Diego County Regional Airport Authority

Print Date: 5/24/2016 Print Time: 1:46:05PM Report ID: GL0012

For the ten months ended April 30, 2016

(Unaudited)

			- Month to Date					Year to Date		
			Variance					Variance		
	Budget	Actual	Favorable (Unfavorable)	Variance Percent	Prior Year Actual	Budget	Actual	Favorable (Unfavorable)	Variance Percent	Prior Year Actual
Total Personnel Expenses	3,523,044	3,145,753	377,291	11	5,156,067	37,411,729	35,244,032	2,167,697	9	38,919,093
Non-Personnel Expenses										•
Contract Services										
61100 - Temporary Staffing	\$11,403	\$36,338	\$(24,934)	(219)	\$53,315	\$97,876	\$313,288	\$(215,412)	(220)	\$420,249
61110 - Auditing Services	0	2,551	(2,551)	0	0	125,000	177,500	(52,500)	(42)	125,000
61120 - Legal Services	97,917	25,280	72,637	74	40,730	979,167	103,851	875,315	89	242,926
61130 - Services - Professional	759,031	1,093,990	(334,959)	(44)	1,811,808	8,986,075	9,932,097	(946,021)	(11)	7,495,981
61150 - Outside Svs - Other	326,230	187,128	139,103	43	292,856	3,081,006	2,713,207	367,799	12	2,294,003
61160 - Services - Custodial	2,062,284	2,051,348	10,936	-	1,554,989	18,583,691	17,953,496	630,195	ო	15,578,914
61190 - Receiving & Dist Cntr Services	131,179	130,510	699	-	129,980	1,311,790	1,303,955	7,835	_	1,290,902
61990 - OH Contra	0	(89,667)	89,667	0	3,662	0	(1,888,370)	1,888,370	0	(1,275,697)
61998 - Capital Proj OH Alloc Co	(85,213)	0	(85,213)	(100)	0	(1,711,542)	0	(1,711,542)	(100)	0
Total Contract Services	3,302,831	3,437,477	(134,646)	4	3,887,340	31,453,063	30,609,024	844,039	ا ا	26,172,278
Safety and Security										
61170 - Services - Fire, Police,	476,135	468,025	8,110	7	416,179	4,761,347	4,973,453	(212,106)	(4)	4,482,592
61180 - Services - SDUPD-Harbor	1,293,461	1,604,789	(311,328)	(24)	2,053,877	14,320,039	13,754,344	565,695	4	13,700,730
61185 - Guard Services	229,166	272,174	(43,008)	(19)	217,887	2,291,660	2,487,384	(195,724)	6)	2,237,963
Total Safety and Security	1,998,762	2,344,988	(346,226)	(17)	2,687,943	21,373,045	21,215,181	157,864	-	20,421,285
Space Rental										
62100 - Rent	869,049	870,450	(1,401)	0	869,289	8,690,424	8,630,868	59,556	_	8,694,663
Total Space Rental	869,049	870,450	(1,401)	0	869,289	8,690,424	8,630,868	59,556	_	8,694,663
Utilities										
63100 - Telephone & Other Commun	35,531	27,489	8,042	23	40,787	354,749	320,361	34,388	10	328,468
63110 - Utilities - Gas & Electr	852,373	673,838	178,534	21	649,132	9,262,467	8,293,603	968,864	10	7,606,442
63120 - Utilities - Water	90,454	107,975	(17,521)	(19)	85,392	783,540	836,271	(52,731)	<u>(</u>	710,047
63190 - OH Contra	0	(3,712)	3,712	0	0	0	(3,712)	3,712	0	0
Total Utilities	978,358	805,590	172,768	8 8	775,311	10,400,756	9,446,523	954,233	 6 	8,644,957

Data Date: 5/24/2016 1:31:50PM DataSource: ARP

Page 6 of 10

Authority Detail Income Statement - Supplemental Schedule For the ten months ended April 30, 2016 San Diego County Regional Airport Authority

Print Date: 5/24/2016 Print Time: 1:46:05PM Report ID: GL0012

(Unaudited)

			Month to Date					Vest to Date		
			Variance Favorable	Variance	Prior Year			Variance Favorable	Variance	Prior Year
	Budget	Actual	(Unfavorable)	- 1	Actual	Budget	Actual	(Unfavorable)	Percent	Actual
Maintenance										
64100 - Facilities Supplies	\$83,109	\$120,487	\$(37,378)	(42)	\$66,929	\$845,359	\$776,571	\$68,788	œ	\$641,559
64110 - Maintenance - Annual R	927,599	1,321,543	(393,945)	(42)	1,359,136	9,421,753	9,175,006	246,747	က	9,076,009
64122 - Contractor Labor	0	0	0	0	0	0	0	0	0	81
64123 - Contractor Burden	0	0	0	0	0	0	0	0	0	102
64124 - Maintenance-Overhead	0	39	(68)	0	212	0	73	(73)	0	779
64125 - Maior Maintenance - Mat	140,000	178,772	(38,772)	(28)	255,371	1,339,000	1,257,662	81,338	9	1,669,545
64127 - Contract Overhead (co	0	0	0	0	0	0	394	(394)	0	91
64140 - Refuse & Hazardous Waste	40,000	53,198	(13,198)	(33)	31,656	502,000	720,779	(218,779)	(44)	346,723
Total Maintenance	1,190,708	1,674,038	(483,331)	(41)	1,713,304	12,108,112	11,930,485	177,627	 - 	11,734,889
Equipment and Systems										
65100 - Equipment & Systems	83,819	44,125	39,694	47	38,187	493,689	420,346	73,343	15	184,020
65101 - OH Contra	(2,508)	(165)	(2,343)	(63)	(551)	(29,797)	(1,654)	(28,143)	(94)	(1,275)
Total Equipment and Systems	81,311	43,960	37,351	46	37,636	463,892	418,692	45,200	10	182,745
Materials and Supplies										
65110 - Office & Operating Suppl	28,682	35,393	(6,711)	(23)	61,045	294,619	320,450	(25,831)	6)	354,847
65120 - Safety Equipment & Suppl	8,122	7,526	595	7	5,869	76,065	91,203	(15,138)	(20)	40,335
65130 - Tools - Small	2,250	1,405	845	38	3,298	13,500	10,970	2,530	19	10,905
65199 - OH Contra	(2,975)	(3,474)	499	17	(22,176)	(35,700)	(21,470)	(14,230)	(40)	(54,013)
Total Materials and Supplies	36,078	40,851	(4,772)	(13)	48,035	348,484	401,153	(52,668)	(15)	352,075
Insurance										
67170 - Insurance - Property	67,268	37,184	30,084	45	50,525	672,678	371,839	300,839	45	505,246
67171 - Insurance - Liability	17,254	17,254	0	0	17,254	172,537	172,537	0	0	169,579
67172 - Insurance - Public Offic	12,680	11,771	910	7	11,424	126,803	118,657	8,146	9	114,237
67173 - Insurance Miscellaneous	13,005	15,707	(2,702)	(21)	9,384	130,047	129,273	773	_	93,844
Total Insurance	110,206	81,915	28,291	26	88,586	1,102,064	792,306	309,758	28	882,906

Data Date: 5/24/2016 1:31:50PM DataSource: ARP

Page 7 of 10

Authority Detail Income Statement - Supplemental Schedule For the ten months ended April 30, 2016 San Diego County Regional Airport Authority

Print Date: 5/24/2016 Print Time: 1:46:05PM Report ID: GL0012

			Month to Date					Year to Date		
			Variance Favorable	_	Prior Year			Variance Favorable	Variance	Prior Year
	Budget	Actual	(Unfavorable)	Percent	Actual	Budget	Actual	(Unfavorable)	Percent	Actual
Employee Development and Suppo										
66120 - Awards - Service	\$6,600	\$2,811	\$3,789	22	\$5,297	\$69,150	\$23,091	\$46,059	29	\$7,843
66130 - Book & Periodicals	6,221	5,242	978	16	4,882	65,306	45,435	19,870	30	46,732
66220 - Permits/Certificates/Lic	2,138	844	1,294	61	2,906	141,882	117,898	23,984	17	153,593
66260 - Recruiting	1,833	4,424	(2,591)	(141)	2,521	16,583	18,338	(1,755)	(11)	7,728
66280 - Seminars & Training	40,850	31,672	9,178	22	28,642	382,861	348,781	34,080	တ	259,047
66290 - Transportation	12,572	11,187	1,385	1	12,837	135,199	118,434	16,765	12	128,991
66299 - OH Contra	(4,207)	(5,699)	1,492	35	(1,769)	(34,869)	(32,543)	(2,326)	()	(21,029)
66305 - Travel-Employee Developm	27,150	32,564	(5,413)	(20)	41,911	219,286	236,245	(16,959)	(8)	147,972
66310 - Tuition	5,000	1,951	3,049	61	4,340	55,000	37,381	17,619	32	34,753
66320 - Uniforms	8,933	3,182	5,752	64	4,720	80,933	58,052	22,881	28	42,143
Total Employee Development and Suppo	107,090	88,177	18,913	18	111,286	1,131,331	971,113	160,217	14	807,773
Business Development										
66100 - Advertising	71,061	36,360	34,701	49	31,706	738,022	259,902	478,120	65	468,052
66110 - Allowance for Bad Debts	2,100	0	2,100	100	0	20,800	164,942	(144,142)	(693)	11,486
66200 - Memberships & Dues	69,504	35,230	34,274	49	67,383	379,187	293,733	85,453	23	353,052
66230 - Postage & Shipping	3,661	374	3,287	06	342	36,560	16,091	20,469	26	17,180
66240 - Promotional Activities	46,831	58,276	(11,445)	(24)	141,206	513,764	517,859	(4,096)	Ξ	639,706
66250 - Promotional Materials	52,159	36,783	15,376	59	115,117	520,423	455,721	64,702	12	495,543
66300 - Travel-Business Developm	12,417	3,432	8,984	72	5,747	150,833	158,672	(7,839)	(2)	119,792
Total Business Development	257,732	170,455	87,277	34	361,500	2,359,588	1,866,921	492,667	5	2,104,810
Equipment Rentals and Repairs							•			
66140 - Computer Licenses & Agre	19,716	(36,145)	55,861	283	76,133	255,860	183,631	72,229	28	411,977
66150 - Equipment Rental/Leasing	24,212	22,877	1,335	9	63,177	241,348	230,725	10,623	4	311,150
66160 - Tenant Improvements	91,000	27,163	63,837	20	126,254	863,000	578,690	284,310	33	764,258
66270 - Repairs - Office Equipme	200,140	126,848	73,292	37	131,415	2,028,462	1,727,500	300,962	15	1,389,296
66279 - OH Contra	(14,025)	(8,324)	(5,701)	(41)	(31,123)	(183,599)	(122,620)	(086'09)	(33)	(240,246)
Total Equipment Rentals and Repairs	321,043	132,419	188,624	59	365,856	3,205,070	2,597,927	607,143	19	2,636,435
Total Non-Personnel Expenses	9,253,168	9,690,320	(437,152)	(5)	10,946,086	92,635,830	88,880,192	3,755,638	4	82,634,815
Total Departmental Expenses before	12,776,212	12,836,073	(59,861)	 •	16,102,153	130,047,559	124,124,224	5,923,335	2	121,553,908

Page 8 of 10

Authority Detail Income Statement - Supplemental Schedule For the ten months ended April 30, 2016 San Diego County Regional Airport Authority

Print Date: 5/24/2016
Print Time: 1:46:05PM
Report ID: GL0012

			Manufic to Date					V		
			- Monin to Date . Variance	; ; ; ; ; ; ; ;				rear to Date Variance		
			Favorable	Variance	Prior Year			variance Favorable	Variance	Prior Year
	Budget	Actual	(Unfavorable)	Percent	Actual	Budget	Actual	(Unfavorable)	Percent	Actual
Depreciation and Amortization 69110 - Depreciation Expense	\$9,276,219	\$9,276,219	\$	0	\$7,355,841	\$70,822,446	\$70,822,446	0\$	0	\$67,568,493
Total Depreciation and Amortization	9,276,219	9,276,219	0	0	7,355,841	70,822,446	70,822,446	0	0	67,568,493
Non-Operating Revenue/(Expense)										
Passenger Facility Charges										
71110 - Passenger Facility Charg	3,222,314	2,926,399	(295,915)	(6)	2,640,538	31,905,828	32,844,576	938,748	က	30,967,475
Total Passenger Facility Charges	3,222,314	2,926,399	(295,915)	(6)	2,640,538	31,905,828	32,844,576	938,748	3	30,967,475
Customer Facility Charges										
71120 - Customer facility charges (Con	2,997,634	2,799,312	(198,322)	()	2,852,784	27,556,451	27,671,770	115,319	0	26,474,796
Total Customer Facility Charges	2,997,634	2,799,312	(198,322)	(2)	2,852,784	27,556,451	27,671,770	115,319	0	26,474,796
Quiter Home Program										
71212 - Quieter Home - Labor	0	(23,485)	(23,485)	0	(43,056)	0	(296,033)	(296,033)	0	(316,605)
71213 - Quieter Home - Burden	0	(10,241)	(10,241)	0	(17,000)	0	(126,139)	(126,139)	0	(139,703)
71214 - Quieter Home - Overhead	0	(25,418)	(25,418)	0	(30,647)	0	(190,940)	(190,940)	0	(209,863)
71215 - Quieter Home - Material	(1,273,575)	(405,916)	867,659	89	(1,418,638)	(12,814,032)	(9,490,278)	3,323,754	26	(10,448,119)
71216 - Quieter Home Program	1,017,901	(297,194)	(1,315,095)	(129)	1,259,547	10,240,423	6,735,313	(3,505,110)	(34)	9,363,814
71217 - Contract Labor	0	(19)	(19)	0	(6,997)	0	(38,667)	(38,667)	0	(240,770)
71218 - Contractor Burden	0	(24)	(24)	0	(13,971)	0	(49,213)	(49,213)	0	(306,434)
71222 - Contractor Labor	0	167	167	0	0	0	(37,201)	(37,201)	0	(358)
71223 - Contractor Burden	0	0	0	0	0	0	0	0	0	(456)
71224 - Joint Studies Overhead	0	0	0	0	4,717	0	(2,962)	(2,962)	0	4,717
71225 - Joint Studies - Material	(16,670)	4,334	21,004	126	0	(166,660)	(61,196)	105,464	63	(101,474)
71226 - Contractor Overhead	0	0	0	0	0	0	0	0	0	(403)
Total Quiter Home Program	(272,344)	(757,797)	(485,453)	(178)	(269,044)	(2,740,269)	(3,557,317)	(817,048)	(30)	(2,395,654)

Page 9 of 10

Authority Detail Income Statement - Supplemental Schedule For the ten months ended April 30, 2016 San Diego County Regional Airport Authority

Print Date: 5/24/2016
Print Time: 1:46:05PM
Report ID: GL0012

			Month to Date					V. 24		
			Variance					- rear to Date Variance		; ;
	Budget	Actual	Favorable (Unfavorable)	Variance Percent	Prior Year Actual	Budget	Actual	Favorable (Unfavorable)	Variance Percent	Prior Year Actual
Interest Income										
71310 - Interest - Investments	\$197,832	\$280,860	\$83,029	42	\$191,376	\$2,272,763	\$2,105,638	\$(167,125)	(-)	\$1,795,598
71330 - Interest - Commercial Pa	0	0	0	0	0	0	0	0	0	_
71340 - Interest - Note Receivab	167,996	167,996	0	0	175,170	1,735,832	1,735,832	0	0	1,801,618
71350 - Interest - Other	0	0	0	0	0	0	(1,337)	(1,337)	0	(926)
71360 - Interest - Bonds	0	0	0	0	0	0	(2,278)	(2,278)	0	0
71361 - Interest Income - 2010 Bonds	0	9,286	9,286	0	35,081	0	325,508	325,508	0	234,163
71363 - Interest Income - 2013 Bonds	0	(6,708)	(6,708)	0	34,611	0	308,923	308,923	0	359,268
71365 - Interest Income - 2014 Bond A	0	(21,400)	(21,400)	0	35,780	0	415,985	415,985	0	662,981
Total Interest Income	365,827	430,033	64,206	18	472,019	4,008,595	4,888,272	879,677	22	4,852,673
Interest income BAB's rebate										
71362 - BAB interest rebate	385,935	385,851	(84)	0	385,851	3,859,349	3,871,504	12,155	0	3,859,014
Total Interest income BAB's rebate	385,935	385,851	(84)	0	385,851	3,859,349	3,871,504	12,155	0	3,859,014
Interest Expense										
71411 - Interest Expense- 2010 Bonds	(2,595,983)	(2,595,983)	0	0	(2,623,700)	(25,959,832)	(25,959,832)	0	0	(26,236,999)
71412 - Interest Expense 2013 Bonds	(1,534,550)	(1,534,550)	0	0	(1,528,653)	(15,345,500)	(15,345,500)	0	0	(15,385,278)
71413 - Interest Expense 2014 Bond A	(1,361,768)	(1,361,768)	0	0	(1,361,768)	(13,617,675)	(13,617,675)	0	0	(13,617,675)
71420 - Interest Expense-Variable Debt	(48,296)	(30,013)	18,283	38	(25,600)	(482,963)	(255,889)	227,074	47	(210,320)
71430 - LOC Fees - C/P	(18,524)	(27,495)	(8,970)	(48)	(24,702)	(185,242)	(271,461)	(86,220)	(47)	(246,008)
71440 - Dealer Fees - C/P	0	0	0	0	0	0	0	0	0	(3,246)
71450 - Trustee Fee Bonds	0	(1,675)	(1,675)	0	(1,568)	(22,080)	(11,995)	10,085	46	(10,338)
71451 - Program Fees - Variable Debt	0	0	0	0	0	(2,000)	(3,300)	1,700	34	(5,950)
71458 - Capitalized Interest	0	1,394,071	1,394,071	0	721,044	0	7,699,424	7,699,424	0	5,662,687
71460 - Interest Expense - Other	0	(9,720)	(9,720)	0	0	8,170,605	(25,720)	(8,196,325)	(100)	(947,441)
71461 - Interest Expense - Cap Leases	(57,100)	(57,100)	0	0	(58,494)	(576,340)	(576,340)	0	0	(530,358)
Total Interest Expense	(5,616,221)	(4,224,232)	1,391,989	25	(4,903,442)	(48,024,026)	(48,368,287)	(344,262)	(E)	(51,530,926)
Amortization 69210 - Amortization - Premium	351,457	351,457	0	0	358,755	3,542,202	3,542,202	0	0	3,614,073
Total Amortization	351,457	351,457	0	0	358,755	3,542,202	3,542,202	0	 0 	3,614,073

Page 10 of 10

San Diego County Regional Airport Authority Authority Detail Income Statement - Supplemental Schedule

Print Date: 5/24/2016
Print Time: 1:46:05PM
Report ID: GL0012

For the ten months ended April 30, 2016

(Unaudited)

		11	- Month to Date					Year to Date		1
			Variance	Variance	Prior Year			Variance	Variance	Prior Year
	Budget	Actual	(Unfavorable)	Percent	Actual	Budget	Actual	(Unfavorable)	Percent	Actual
Other Non-Operating Income (Expense)										
71510 - Legal Settlement Income	\$0	\$0	\$0	0	\$290	\$0	\$2,535	\$2,535	0	\$2,241
71520 - Fixed Asset Disposal-Pro	0	0	0	0	0	0	1,144,086	1,144,086	0	0
71521 - Fixed Asset Disposal - L	0	0	0	0	0	0	(78,560)	(78,560)	0	0
71530 - Gain/Loss On Investments	0	3,657,738	3,657,738	0	2,225,639	0	4,225,167	4,225,167	0	1,208,678
71540 - Discounts Earned	0	0	0	0	0	0	15,720	15,720	0	8,228
71610 - Legal Settlement Expense	(833)	0	833	100	0	(8,333)	(374,632)	(366,299)	(4,396)	(800)
71620 - Other non-operating revenue (e	0	1,388	1,388	0	1,729	0	70,392	70,392	0	61,549
71630 - Other Non-Operating Expe	0	0	0	0	35,303	0	0	0	0	(85,457)
73300 - DMJM and Auth OH Clearin	0	0	0	0	0	0	0	0	0	0
Total Other Non-Operating Income (Expense	(833)	3,659,126	3,659,959	439,197	2,262,960	(8,333)	5,004,708	5,013,041	60,157	1,194,438
Total Non-Operating Revenue/(Expense)	1,433,769	5,570,150	4,136,381	288	(3,800,421)	20,099,797	25,897,428	5,797,631	29	(17,035,890)
Capital Grant Contribution 72100 - AIP Grants	22,500	137,443	114,943	511	841,406	11,520,853	10,435,315	(1,085,538)	(6)	3,894,424
Total Capital Grant Contribution	22,500	137,443	114,943	511	841,406	11,520,853	10,435,315	(1,085,538)	(6)	3,894,424
Total Expenses Net of Non-Operating Revenue/	20,596,161	16,404,699	4,191,463	20	18,816,167	169,249,355	158,613,927	10,635,428	9	168,192,088
(LXDefise) Net Income/(Loss)	(1,700,552)	3,927,244	5,627,796	331	(391,174)	13,803,177	32,796,448	18,993,272	138	9,653,401
Equipment Outlay										İ
73200 - Equipment Outlay Expendi	(151,333)	(90'06)	60,667	. 40	(112,898)	(803,583)	(931,463)	(127,880)	(16)	(263,031)
73299 - Capitalized Equipment Co	0	90,666	999'06	0	112,898	0	931,463	931,463	0	263,031
Total Equipment Outlay	(151,333)	0	151,333	100	0	(803,583)	0	803,583	100	0

Data Date: 5/24/2016 1:31:50PM **DataSource:** ARP



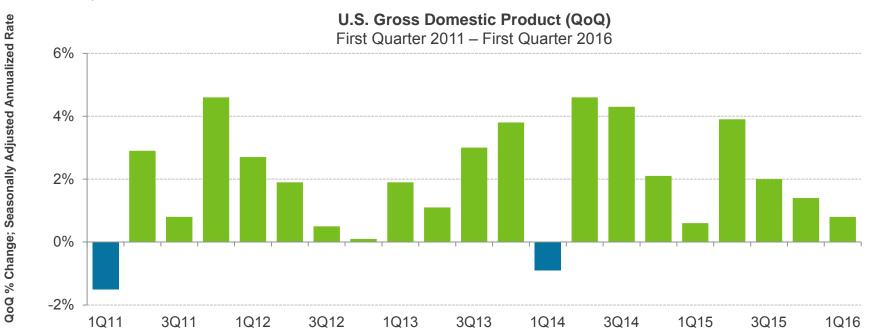
Review of the Unaudited Financial Statements for the Ten Months Ended April 30, 2016 and 2015

Presented by:
Scott Brickner, CPA
Vice President, Finance and Asset Management/Treasurer
Kathy Kiefer
Senior Director, Finance & Asset Management

June 13, 2016

First Quarter GDP

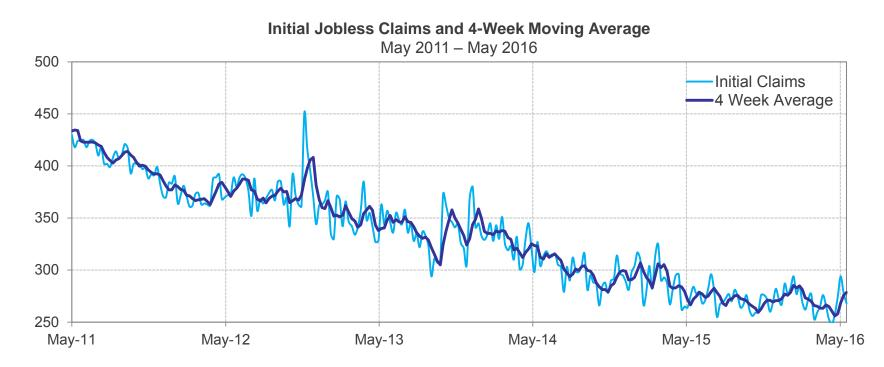
U.S. GDP grew at 0.8% in the first quarter (second estimate) compared to the 0.5% increase for the advance estimate. The primary drivers of the increase in the GDP estimate was improvements in residential investment and exports compared to the advance estimate. While growth was down in the first quarter, growth is expected to rebound in the second quarter.



Thousands

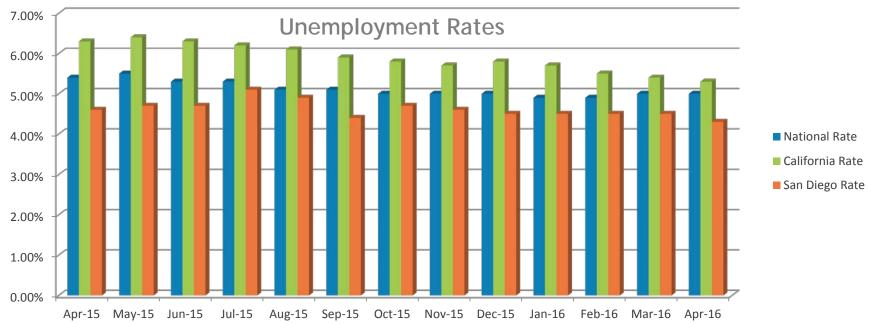
Initial Claims For Unemployment

For the week ending May 21, initial claims for unemployment (seasonally adjusted) fell by 10,000 to 268,000. The 4-week moving average, which helps smooth out some of the weekly volatility, rose by 2,750 to 278,500. Although the recent trend is upward, the overall level of claims remains low suggesting continued strength in the labor markets.



April Unemployment Rates

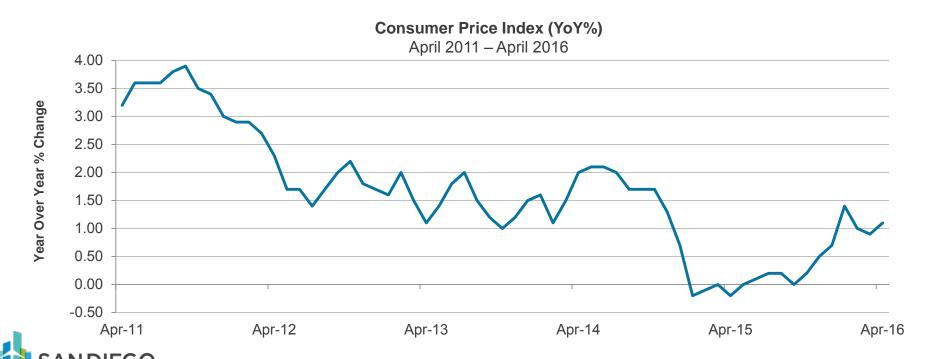
The National unemployment rate remained steady at 5.0 percent for the month of April. The National U-6 rate dropped 0.1 percentage points to 9.7 percent. In California the unemployment rate dropped 0.1 percentage points from the March rate of 5.4 percent to 5.3 percent for April and is down 1.2 percentage points from one year ago. Locally, San Diego's unemployment rate dropped slightly to 4.3 percent.





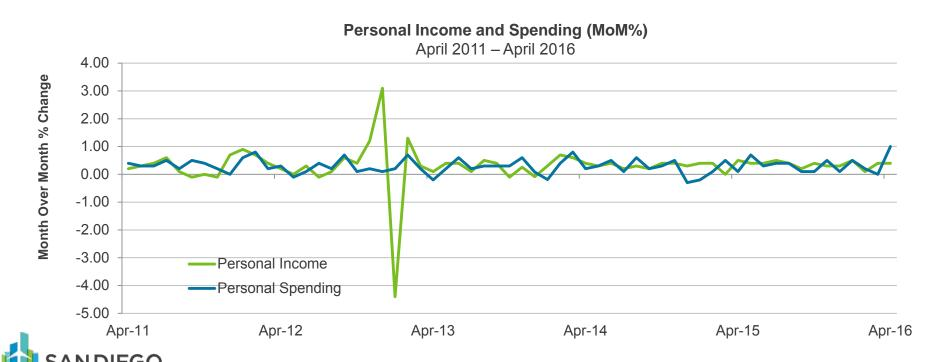
Consumer Price Index

The Consumer Price Index (CPI) for the twelve months ending April was up 1.10%, a 0.90% increase from March. Core CPI, excluding food and energy, was up 2.10% for the twelve months ending April, which was down from the 2.20% increase in March. Even discounting the impact of low energy prices, overall inflation remains low.



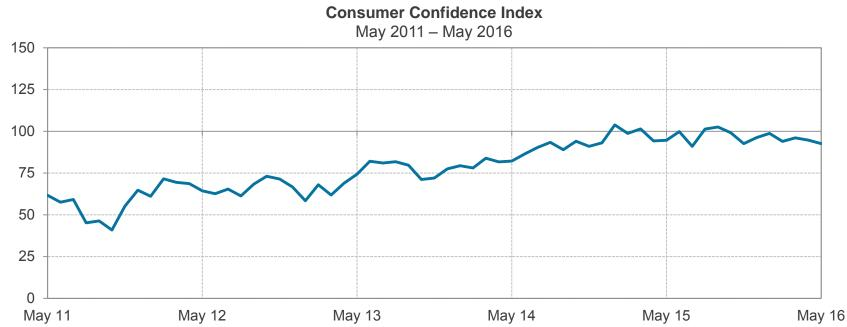
Personal Income and Spending

Personal income remained strong in April increasing by 0.40% matching its March increase. Spending was up even stronger increasing by 1.0% in April (its strongest increase since August 2009) compared to no change in March.



Consumer Confidence Index

The Consumer Confidence Index fell for the second straight month. The Index fell to 92.6 in May, which is down 2.1 points from April's reading of 94.7. Weakness in consumers assessment of the employment market contributed to declines in both current and future expectations.





Existing Home Sales Increase

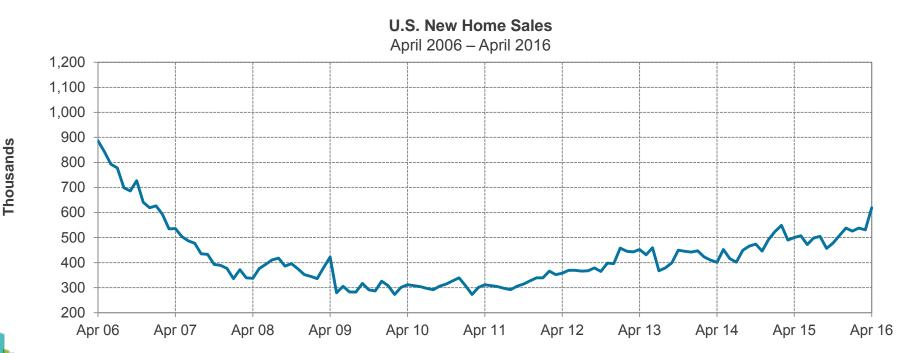
Existing home sales increased for the second straight month in April to a seasonally adjusted annualized rate of 5.45 million units, which was a 1.7% increase from the prior month and a 6.0% increase from the prior year. Prices and inventory levels were also up in April, which should help support sales in coming months. While recent sales increases are favorable, the rate of sales remains below its most recent high of 5.48 million units reached in July 2015.





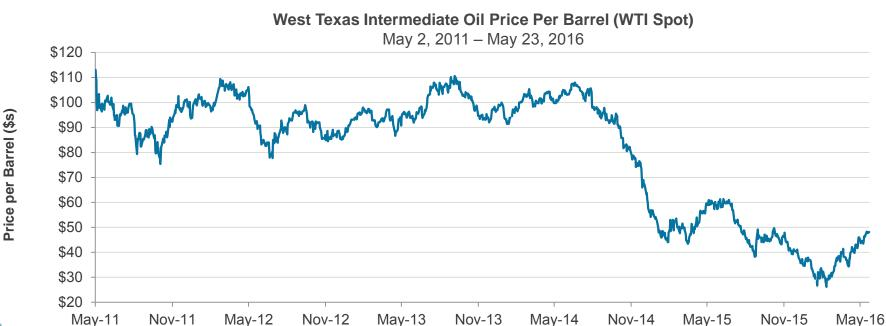
New Home Sales Up Sharply

New homes sales rose by 16.6% in April to a seasonally adjusted annualized rate of 619,000 units, which is well above expectations and was the largest monthly increase since January 1992. New home sales are up 23.8% year-over-year and are at the highest monthly rate since January 2008.



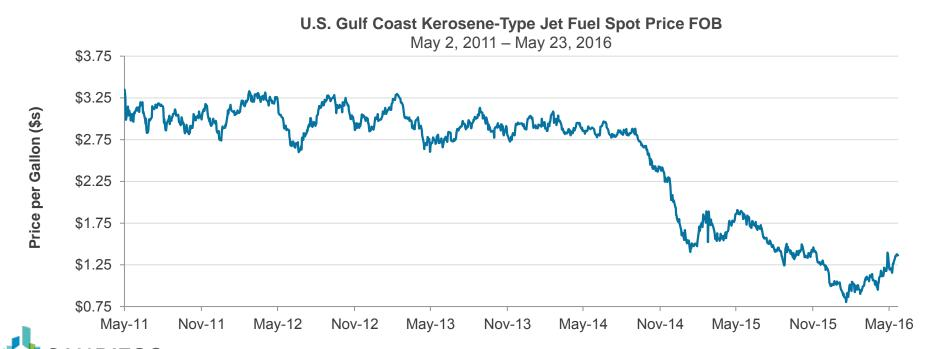
Oil Prices Trending Higher

Oil (WTI spot) closed at \$48.12 on May 23, which is just below its high for the year of \$48.29. Oil is up 29.6% year-to-date on increased global demand and supply disruptions in Canada and Nigeria. Despite the recent price increases, crude oil is still down 21.6% from its 12 month high. The current trend is for higher prices, but potential additional supply from Libya and Iran could help limit future increases.



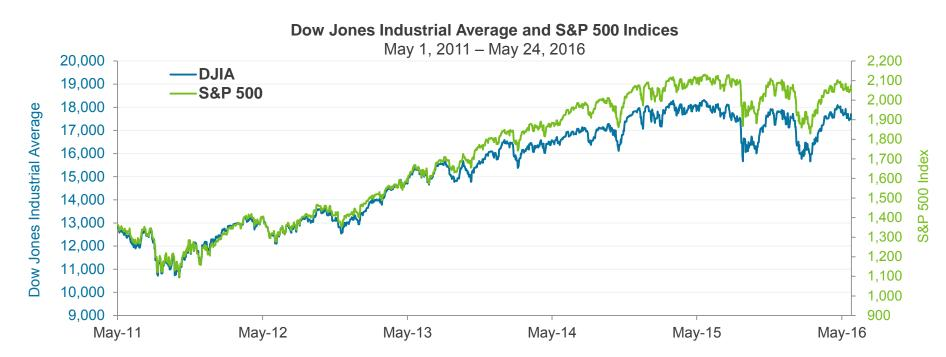
Jet Fuel Trending Higher

The price of jet fuel has been trending higher recently on higher crude prices. Jet fuel (U.S. Gulf Coast Spot) closed at \$1.363 on May 23, which is down slightly from its high for the year of \$1.397, but it is still up 29.5% year-to-date. Despite recent increases, jet fuel is down 26.0% from its 12-month high.



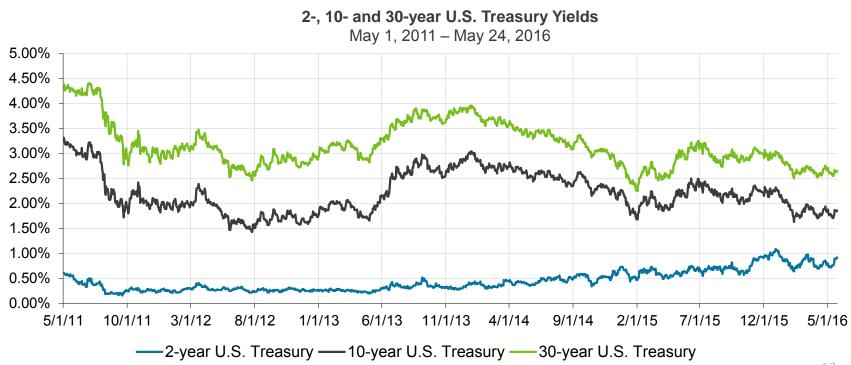
U.S. Equity Markets

After falling sharply at the beginning of the year on global economic uncertainty and a general de-risking, the markets rebounded as global economic concerns subsided. Although down from their highs for the year, the equity markets are still up for the year. Year-to-date, the DJIA is up 1.61% and the S&P 500 is up 1.57%.



Treasury Yields

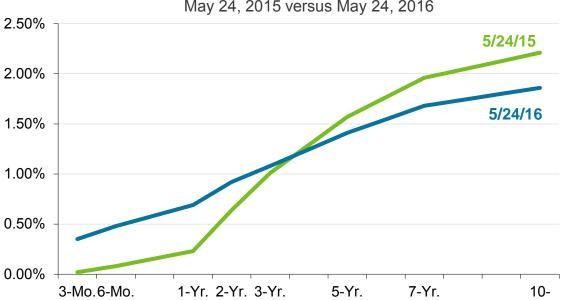
Over the past five years, longer-term Treasury yields have fallen on global economic weakness and lower inflation expectations while shorter-term rates are up modestly on a higher federal funds rate hike.



U.S. Treasury Yield Curve Flattens

While shorter-term Treasury yields are up on the hike in the federal funds target rate, longer-term yields have fallen from prior year levels driven by global economic concerns, lowered inflation expectations, and a flight to quality.





	5/24/15	5/24/16	Change
3-Mo.	0.02%	0.35%	0.33%
6-Mo.	0.08%	0.48%	0.40%
1-Yr.	0.23%	0.69%	0.46%
2-Yr.	0.64%	0.92%	0.28%
3-Yr.	1.01%	1.08%	0.07%
5-Yr.	1.57%	1.41%	(0.16%)
10-Yr.	2.21%	1.86%	(0.35%)
20-Yr.	2.73%	2.25%	(0.48%)
30-Yr.	2.99%	2.65%	(0.34%)



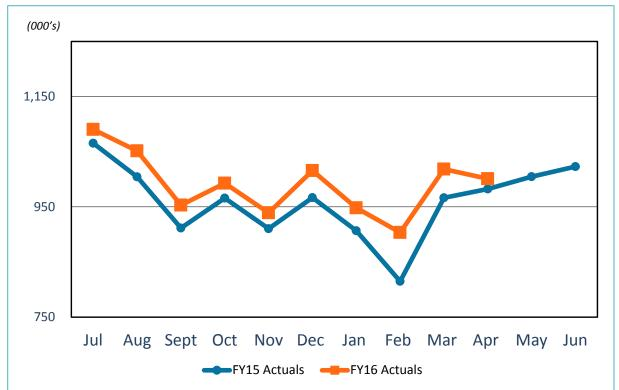
Source: U.S. Department of the



Revenue & Expenses (Unaudited)
For the Month Ended
April 2016 and 2015

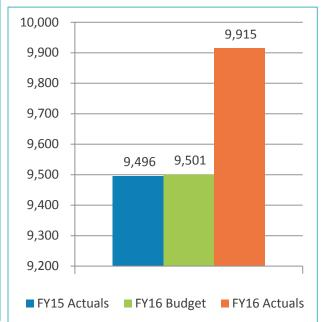


Gross Landing Weight Units (000 lbs)



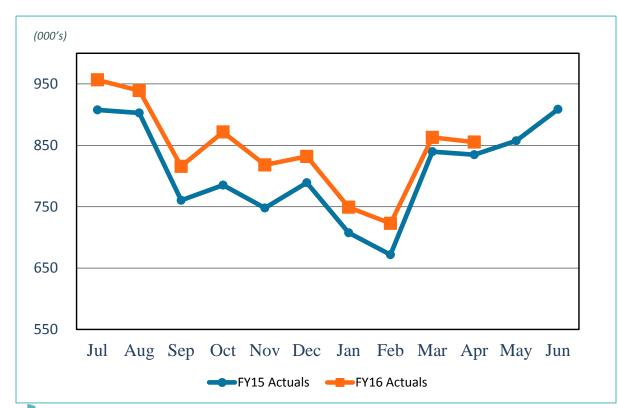


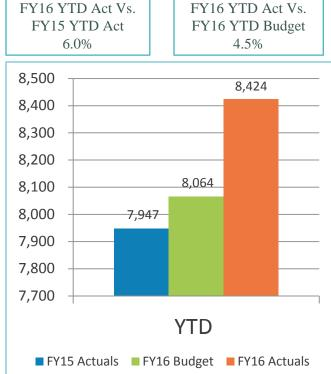
FY16 YTD Act Vs. FY16 YTD Budget 4.4%





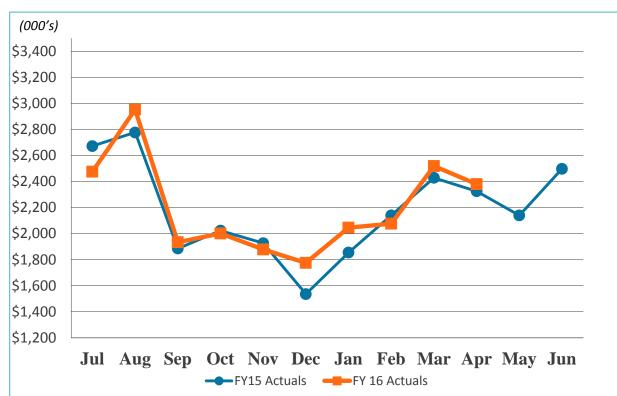
Enplanements

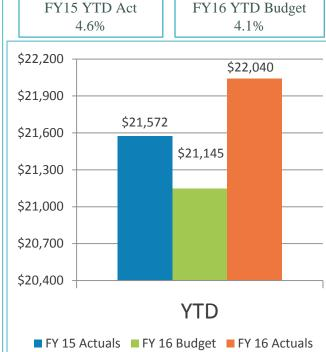






Car Rental License Fees



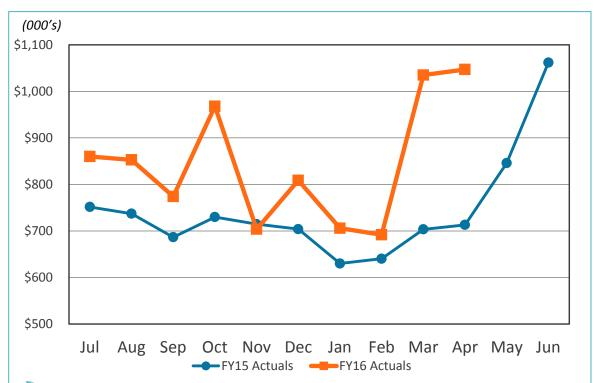


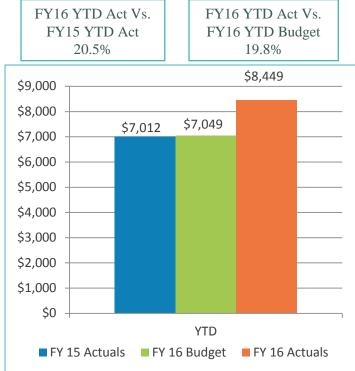
FY16 YTD Act Vs.



FY16 YTD Act Vs.

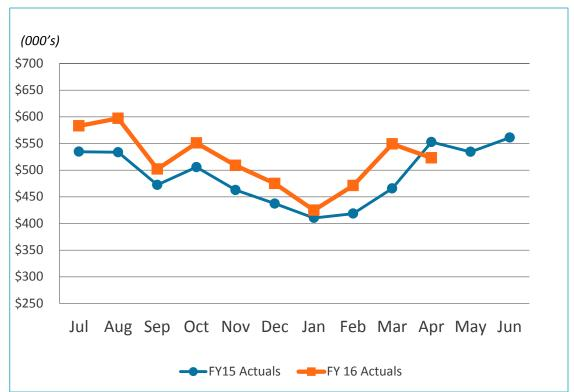
Food and Beverage Concessions Revenue





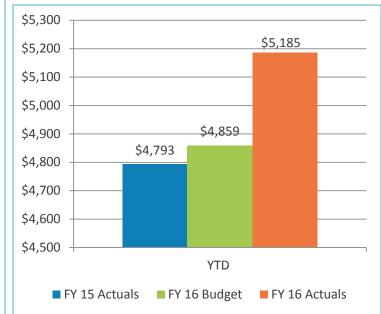


Retail Concessions Revenue



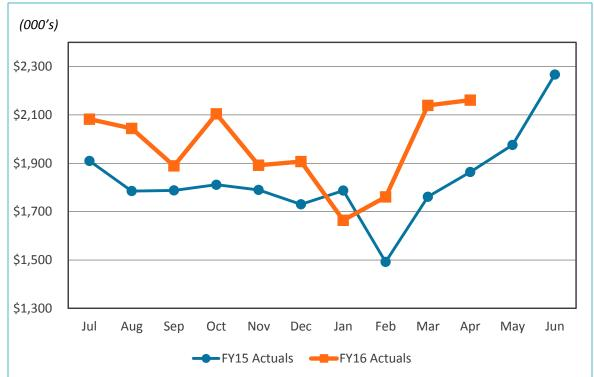
FY16 YTD Act Vs. FY15 YTD Act 8.2%

FY16 YTD Act Vs. FY16 YTD Budget 6.7%



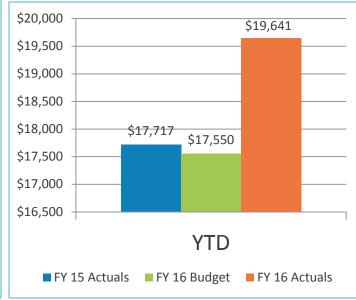


Total Terminal Concessions (Includes Cost Recovery)



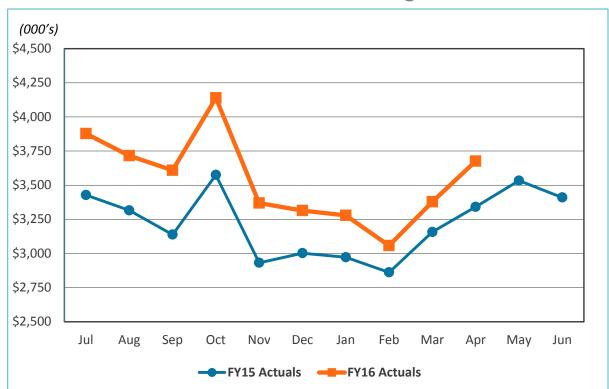


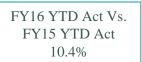
FY16 YTD Act Vs. FY16 YTD Budget 11.9%



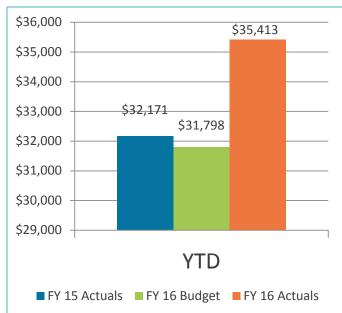


Parking Revenue





FY16 YTD Act Vs. FY16 YTD Budget 11.4%





Operating Revenues for the Month Ended April 30, 2016

	_				Fav	riance orable	%	Prior
(In thousands)	B	udget	A	ctual	(Unfa	vorable)	Change	 Year
Aviation revenue:								
Landing fees	\$	2,066	\$	2,175	\$	109	5%	\$ 2,042
Aircraft parking fees		240		222		(18)	(8)%	226
Building rentals		4,436		4,481		45	1%	4,250
Security surcharge		2,307		2,305		(2)	-	2,211
CUPPS Support Charges		101		101		-	-	94
Other aviation revenue		130		129		(1)	(1)%	 133
Total aviation revenue	\$	9,280	\$	9,413	\$	133	1%	\$ 8,956



Оре	erati	ng	Rev	enues
	the		nth	Ended

April 30, 2016 **Budget**

(In thousands) Terminal rent non-airline Actual 110

Favorable (Unfavorable) (9)

Variance

Change (8)%

%

Year 103

713

24

Prior

Concession revenue:

Terminal concession revenue:

Food and beverage

Retail

Space storage

Cost recovery Other (Primarily advertising)

Total terminal concession revenue

Car rental and license fee revenue:

Rental car and license fees

Rental car center cost recovery

License fees-other

Total rental car and license fees Total concession revenue

\$

119

729

539

78

218

267

1,831

2,222

173

352

2,747

4,578

1,047

523

71

209

311

2,161

2,380

148

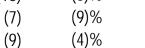
372

2,900

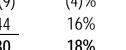
5,061

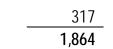
318 44% (16)

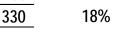
(3)%553 (9)% 71

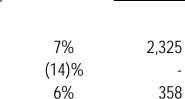


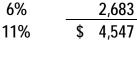












158

(25)

20

153

483

Operating Revenues for the Month Ended April 30, 2016

					va	riance		
					Fav	vorable	%	Prior
(In thousands)	Е	Budget	Α	ctual	(Unfa	avorable)	Change	Year
Parking revenue:								
Short-term parking revenue	\$	1,731	\$	2,132	\$	401	23%	\$ 2,127
Long-term parking revenue		1,314		1,544		230	18%	 1,264
Total parking revenue		3,045		3,676		631	21%	3,391
Ground transportation permits and citations		340		409		69	20%	287
Ground rentals		1,472		1,551		79	5%	1,020
Grant reimbursements		24		24		-	-	24
Other operating revenue		39		89		50	128%	98
Subtotal		4,920		5,749		829	17%	4,820
Total operating revenues	\$	18,897	\$	20,333	\$	1,436	8%	\$ 18,426

Variance



Operating Expenses for the Month Ended April 30, 2016

					Fav	orable	%	F	Prior
(In thousands)	E	Budget		Actual		vorable)	Change	\	Year
Operating expenses:						_			
Salaries and benefits	\$	3,523	\$ 3	3,146	\$	377	11%	\$	5,156
Contractual services		3,303	,	3,437		(134)	(4)%		3,887
Safety and security		1,999		2,345		(346)	(17)%		2,688
Space rental		869		870		(1)	-		869
Utilities		978		806		172	18%		775
Maintenance		1,191	•	1,674		(483)	(41)%		1,713
Equipment and systems		81		44		37	46%		38
Materials and supplies		36		41		(5)	(14)%		48
Insurance		110		82		28	25%		89
Employee development and support		107		88		19	18%		111
Business development		258		170		88	34%		362
Equipment rental and repairs		321		132		189	59%		366
Total operating expenses	\$	12,776	\$ 12	2,835	\$	(59)	-	\$	16,102

Variance

Financial Summary for the Month Ended April 30, 2016

					riance	%	Prior
(In thousands)	В	udget	Actual	_	vorable avorable)	Change	Year
Total operating revenues	\$	18,897	\$ 20,333	\$	1,436	8%	\$ 18,426
Total operating expenses		12,776	12,835	\$	(59)	-	16,102
Income from operations		6,121	7,498		1,377	22%	2,324
Depreciation		9,276	9,276		-	-	7,356
Operating income (loss)	\$	(3,155)	\$ (1,778)	\$	1,377	44%	\$ (5,032)



Non-operating Revenues & Expenses for the Month Ended April 30, 2016

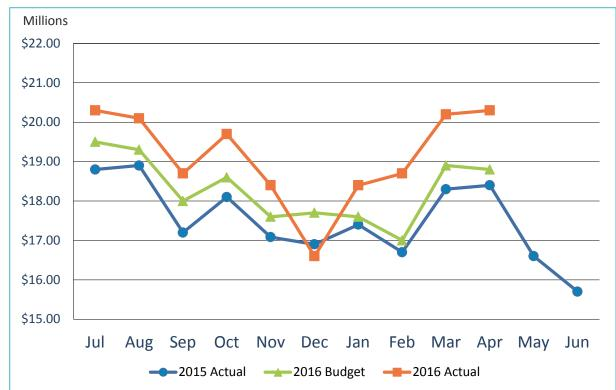
				Fa	vorable	%	Prior
(In thousands)	В	udget	Actual	(Unfa	avorable)	Change	Year
Nonoperating revenues (expenses):					_		
Passenger facility charges	\$	3,222	\$ 2,926	\$	(296)	(9)%	\$ 2,641
Customer facility charges (Rental Car Center)		2,998	2,799		(199)	(7)%	2,853
Quieter Home Program, net		(272)	(758)		(486)	(179)%	(269)
Interest income		366	430		64	17%	472
BAB interest rebate		386	386		-	-	386
Interest expense & debt issuance costs		(5,616)	(4,224)		1,392	25%	(4,903)
Bond amortization		351	351		-	-	359
Other nonoperating revenue (expenses)		(1)	3,659		3,660	-	2,263
Nonoperating revenue, net		1,434	5,569		4,135	288%	3,802
Change in net position before grant contributions		(1,721)	3,791		5,512		(1,230)
Capital grant contributions		23	137		114	-	841
Change in net position	\$	(1,698)	\$ 3,928	\$	5,626	331%	\$ (389)

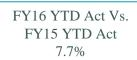
Variance



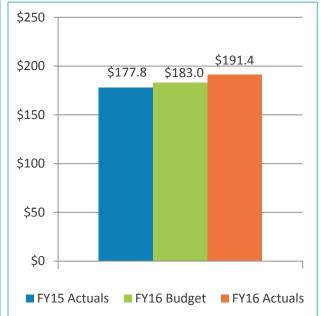
Revenue & Expense (Unaudited) For the Ten Months Ended April 30, 2016 and 2015

Monthly Operating Revenue (Unaudited)





FY16 YTD Act Vs. FY16 YTD Budget 4.6%





Operating Revenues for the Ten Months Ended April 30, 2016 (Unaudited)

					riance		
				Fav	orable	%	Prior
(In thousands)	B	udget	 Actual	_(Unfa	vorable)	Change	 Year
Aviation revenue:							
Landing fees	\$	20,273	\$ 20,798	\$	525	3%	\$ 19,625
Aircraft parking fees		2,396	2,249		(147)	(6)%	2,272
Building rentals		44,344	44,297		(47)	-	42,398
Security surcharge		23,071	22,264		(807)	(3)%	22,108
CUPPS Support Charges		1,005	1,005		-	-	939
Other aviation revenue		1,320	1,333		13	1%	 1,321
Total aviation revenue	\$	92,409	\$ 91,946	\$	(463)	(1)%	\$ 88,663



Operating Revenues for the Ten Months Ended April 30, 2016 (Unaudited)

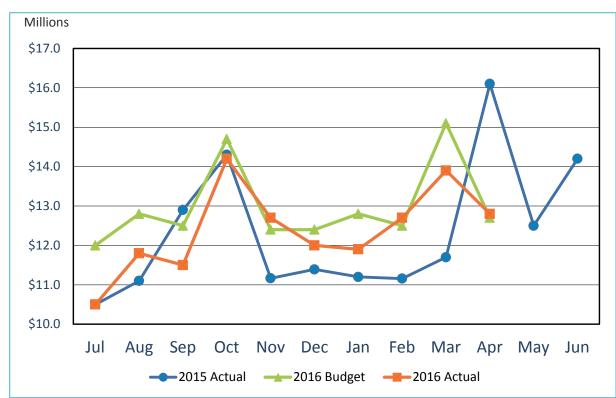
				V	ariance			
				Fa	vorable	%		Prior
Budget		Actual		(Unfavorable)		Change		Year
\$	1,190	\$	811	\$	(379)	(32)%	\$	1,026
	7,049		8,449		1,400	20%		7,012
	4,859		5,185		326	7%		4,793
	777		713		(64)	(8)%		774
	2,175		2,097		(78)	(4)%		2,049
	2,690		3,197		507_	19%		3,089
	17,550		19,641		2,091	12%		17,717
	21,145		22,040		895	4%		21,572
	173		495		322	186%		-
	3,779		3,645		(134)	(4)%		3,643
	25,097		26,180		1,083	4%		25,215
\$	42,647	\$	45,821	\$	3,174	7%	\$	42,932
	\$	\$ 1,190 7,049 4,859 777 2,175 2,690 17,550 21,145 173 3,779 25,097	\$ 1,190 \$ 7,049 4,859 777 2,175 2,690 17,550 21,145 173 3,779 25,097	\$ 1,190 \$ 811 7,049 8,449 4,859 5,185 777 713 2,175 2,097 2,690 3,197 17,550 19,641 21,145 22,040 173 495 3,779 3,645 25,097 26,180	Budget Actual Factual \$ 1,190 \$ 811 \$ 7,049 8,449 4,859 5,185 777 713 2,097 2,097 2,690 3,197 17,550 19,641 21,145 22,040 495 3,779 3,645 25,097 26,180	\$ 1,190 \$ 811 \$ (379) 7,049 8,449 1,400 4,859 5,185 326 777 713 (64) 2,175 2,097 (78) 2,690 3,197 507 17,550 19,641 2,091 21,145 22,040 895 173 495 322 3,779 3,645 (134) 25,097 26,180 1,083	Budget Actual Favorable (Unfavorable) % \$ 1,190 \$ 811 \$ (379) (32)% 7,049 8,449 1,400 20% 4,859 5,185 326 7% 777 713 (64) (8)% 2,175 2,097 (78) (4)% 2,690 3,197 507 19% 17,550 19,641 2,091 12% 21,145 22,040 895 4% 173 495 322 186% 3,779 3,645 (134) (4)% 25,097 26,180 1,083 4%	Budget Actual (Unfavorable) % \$ 1,190 \$ 811 \$ (379) (32)% \$ 7,049 8,449 1,400 20% 4,859 5,185 326 7% 7% 713 (64) (8)% 2,175 2,097 (78) (4)% 2,690 3,197 507 19% 17,550 19,641 2,091 12% 21,145 22,040 895 4%

Operating Revenues for the Ten Months Ended April 30, 2016 (Unaudited)

			Variance Favorable	%	Prior
(In thousands)	Budget	Actual	(Unfavorable)	Change	Year
Parking revenue:					_
Short-term parking revenue	\$ 19,892	\$ 21,939	\$ 2,047	10%	\$ 20,456
Long-term parking revenue	11,906	13,474	1,568	13%	11,715
Total parking revenue	31,798	35,413	3,615	11%	32,171
Ground transportation permits and citations	3,528	4,346	818	23%	2,638
Ground rentals	10,841	12,123	1,282	12%	9,567
Grant reimbursements	243	244	1	-	243
Other operating revenue	394	706	312	79%	603
Subtotal	46,804	52,832	6,028	13%	45,222
Total operating revenues	\$ 183,050	\$ 191,410	\$ 8,360	5%	\$ 177,843

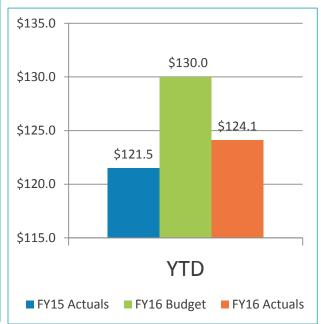


Monthly Operating Expenses (Unaudited)





FY16 YTD Act Vs. FY16 YTD Budget 4.5%





Operating Expenses for the Ten Months Ended April 30, 2016 (Unaudited)

			Variance		
			Favorable	%	Prior
(In thousands)	Budget	Actual	(Unfavorable)	Change	Year
Operating expenses:					
Salaries and benefits	\$ 37,412	\$ 35,244	\$ 2,168	6%	\$ 38,919
Contractual services	31,453	30,609	844	3%	26,172
Safety and security	21,373	21,215	158	1%	20,421
Space rental	8,690	8,631	59	1%	8,695
Utilities	10,401	9,447	954	9%	8,645
Maintenance	12,108	11,930	178	1%	11,735
Equipment and systems	464	419	45	10%	183
Materials and supplies	348	401	(53)	(15)%	352
Insurance	1,102	792	310	28%	883
Employee development and support	1,131	971	160	14%	808
Business development	2,360	1,867	493	21%	2,105
Equipment rental and repairs	3,205	2,598	607	19%	2,636
Total operating expenses	\$ 130,047	\$ 124,124	\$ 5,923	5%	\$ 121,554


Financial Summary for the Ten Months Ended April 30, 2016 (Unaudited)

			Variance		
			Favorable	%	Prior
(In thousands)	Budget	Actual	(Unfavorable)	Change	Year
Total operating revenues	\$ 183,050	\$ 191,410	\$ 8,360	5%	\$ 177,843
Total operating expenses	130,047	124,124	5,923	5%	121,554
Income from operations	53,003	67,286	14,283	27%	56,289
Depreciation	70,822	70,822		-	67,568
Operating income (loss)	\$ (17,819)	\$ (3,536)	\$ 14,283	80%	\$ (11,279)



Nonoperating Revenues & Expenses for the Ten Months Ended April 30, 2016 (Unaudited)

		Variance										
			Favorable	%	Prior							
(In thousands)	Budget	Actual	(Unfavorable)	Change	Year							
Nonoperating revenues (expenses):												
Passenger facility charges	\$ 31,906	\$ 32,845	\$ 939	3%	\$ 30,967							
Customer facility charges (Rental Car Center)	27,556	27,672	116	-	26,475							
Quieter Home Program, net	(2,740)	(3,557)	(817)	(30)%	(2,396)							
Interest income	4,009	4,888	879	22%	4,853							
BAB interest rebate	3,859	3,872	13	-	3,859							
Interest expense & debt issuance costs	(48,024)	(48,368)	(344)	(1)%	(51,531)							
Bond amortization	3,542	3,542	-	-	3,614							
Other nonoperating revenue (expenses)	(8)	5,005	5,013	-	1,194							
Nonoperating revenue, net	20,100	25,899	5,799	29%	17,035							
Change in Net Position before grant contributions	2,281	22,363	20,082	881%	5,756							
Capital grant contributions	11,521	10,435	(1,086)	(9)%	3,894							
Change in Net Position	\$ 13,802	\$ 32,798	\$ 18,996	138%	\$ 9,650							



Statements of Net Position (Unaudited) April 30, 2016 and 2015

	2016	2015
Current assets:	 	
Cash and investments	\$ 74,079	\$ 65,660
Tenant lease receivable, net of allowance		
of 2016: (\$224,404) and 2015: (\$60,384)	5,538	8,991
Grants receivable	6,276	4,295
Notes receivable-current portion	1,609	1,528
Prepaid expenses and other current assets	7,359	6,228
Total current assets	 94,861	86,702
Cash designated for capital projects and other	\$ 36,924	\$ 22,095



	 2016	2015
Restricted assets:		
Cash and investments:		
Bonds reserve	\$ 56,868	\$ 54,943
Passenger facility charges and interest unapplied	67,702	63,138
Customer facility charges and interest applied	36,557	41,791
SBD bond guarantee	4,000	4,000
Bond proceeds held by trustee	183,201	330,897
Passenger facility charges receivable	4,185	3,504
Customer facility charges receivable	5,632	3,215
OCIP insurance reserve	 3,610	 5,433
Total restricted assets	\$ 361,754	\$ 506,921



Noncurrent assets:	·	
Capital assets:		
Land and land improvements	\$ 109,265	\$ 72,217
Runways, roads and parking lots	589,529	587,071
Buildings and structures	1,397,878	1,099,114
Machinery and equipment	45,367	14,593
Vehicles	14,588	5,521
Office furniture and equipment	32,395	32,546
Works of art	9,535	3,424
Construction-in-progress	147,580	363,579
	2,346,137	2,178,065
Less: accumulated depreciation	(802,402)	(724,403)
Total capital assets, net	\$ 1,543,735	\$ 1,453,662

2015

2016

Statements of Net Position (Unaudited)

As of April 30, 2016 and 2015
(In Thousands)
Other assets:

Total assets and deferred outflows of resources

Notes receivable - long-term portion

Investments - long-term portion

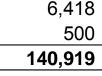
Total other assets

Deferred outflows of resources:

Deferred pension contributions:

Net pension asset

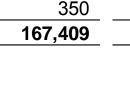
Security deposit



2015

37,089

96,912



5,959

\$ 2,210,642

2016

35,415

131,644



\$ 2,210,299

	2016	2015
Current liabilities:	 	
Accounts payable and accrued liabilities	\$ 48,935	\$ 69,466
Deposits and other current liabilities	8,226	4,669
Total current liabilities	 57,161	74,135
Current liabilities payable from restricted assets:	 	
Current portion of long-term debt	11,090	10,695
Accrued interest on bonds and variable debt	21,969	22,090
Total liabilities payable from restricted assets	\$ 33,059	\$ 32,785



		2016		2015
Long-term liabilities:				
Variable debt	\$	38,705	\$	44,884
Other long-term liabilities		5,550		14,021
Long-term debt - bonds net of amortized premium	1	,292,457	1	1,307,804
Total long-term liabilities	1	,336,712	1	1,366,709
Total liabilities		,426,932	1	1,473,629
Deferred inflows of resources				
Deferred pension investment gains		8,168		-
Total liabilities and deferred inflows of resources	\$ 1	,435,100	\$ 1	1,473,629



	2016	2015
Net Position:		
Invested in capital assets, net of related debt	\$ 376,867	\$ 420,242
Other restricted	178,008	175,074
Unrestricted:		
Designated	36,925	27,685
Undesignated	 183,742	113,669
Total net position	\$ 775,542	\$ 736,670





Questions?

中 中 中 中 生 中 生 中 生



San Diego County Regional Airport Authority

Review of the Authority's Investment Report As of April 30, 2016

Presented by: Geoff Bryant Manager, Airport Finance

June 13, 2016

This report is prepared for the San Diego County Regional Airport Authority (the "Authority") in accordance with California Government Code Section 53646, which states that "the treasurer or chief fiscal officer may render a quarterly report to the chief executive officer, the internal auditor, and the legislative body of the local agency within 30 days following the end of the quarter covered by the report."

The investment report was compiled in compliance with California Government Code Section 53646 and the Authority's approved Investment Policy. All investment transactions made in the Authority's portfolio during this period were made on behalf of the Authority. Sufficient liquidity and anticipated revenue are available to meet expenditure requirements for the next six months.

fort the

Scott Brickner, C.P.A.

V.P. Finance & Asset Management / Treasurer San Diego County Regional Airport Authority

Total Portfolio Summary

	Current Period	Prior Period	Change From
	April 30, 2016	March 31, 2016	Prior
Book Value (1)	\$407,754,000	\$399,146,000	\$8,608,000
Market Value (1)	\$408,419,000	\$400,851,000	\$7,568,000
Market Value%	100.16%	100.43%	(0.27%)
Unrealized Gain / (Loss)	\$665,000	\$1,705,000	(\$1,040,000)
Weighted Average Maturity (Days)	381 days	370 days	11
Weighted Average Yield as of Period End	0.86%	0.84%	0.02%
Cash Interest Received- Current Month	\$303,000	\$263,000	\$40,000
Cash Interest Received- Year-to-Date	\$2,111,000	\$1,808,000	\$303,000
Accrued Interest	\$557,000	\$579,000	(\$22,000)

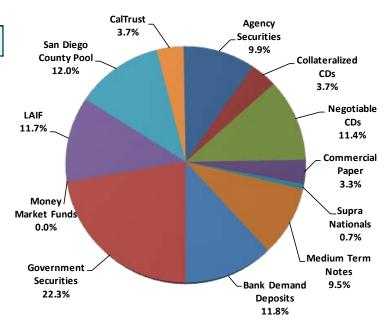
Notes:

(1) Increase in portfolio value is primarily due to operating receipts exceeding operating expenditures.



Portfolio Composition by Security Type

	April 30,	2016	March 31, 2016		
	Market Value	Percent of Portfolio	Market Value	Percent of Portfolio	Permitted by Policy
Agency Securities	\$ 40,631,000	9.9%	\$ 33,664,000	8.4%	100%
Collateralized CDs	15,295,000	3.7%	15,289,000	3.8%	30%
Negotiable CDs	46,511,000	11.4%	46,508,000	11.6%	30%
Commercial Paper	13,454,000	3.3%	13,473,000	3.4%	25%
Supra Nationals	2,989,000	0.7%	-	0.0%	30%
Medium Term Notes	38,663,000	9.5%	38,674,000	9.6%	15%
Bank Demand Deposits	47,434,000	11.8%	53,902,000	13.5%	100%
Government Securities	91,239,000	22.3%	86,383,000	21.5%	100%
Money Market Funds	179,000	0.0%	140,000	0.0%	20%
LAIF	47,819,000	11.7%	47,767,000	11.9%	\$65 million (1)
San Diego County Pool	49,061,000	12.0%	49,916,000	12.5%	\$65 million (2)
CalTrust	15,144,000	3.7%	15,135,000	3.8%	\$65 million (3)
Total:	\$ 408,419,000	100.0%	\$ 400,851,000	100.0%	



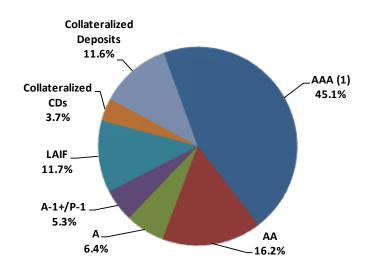
Notes:

- 1.) The \$65 million limit on LAIF is a non-statutory LAIF internal limit. It does not apply to bond proceeds.
- 2.) The San Diego County Investment Pool mirrors the LAIF internal limit and does not apply to bond proceeds.
- 3.) The CalTrust mirrors the LAIF internal limit and does not apply to bond proceeds.



Portfolio Composition by Credit Rating

	April 30,	2016	March 31,	2016
	Market Value	Percent of Portfolio	Market Value	Percent of Portfolio
	Market value	Portiono	Warket value	Portiono
AAA ⁽¹⁾	\$ 184,098,000	45.1%	\$ 170,102,000	42.5%
AA	66,069,000	16.2%	62,071,000	15.5%
A	26,249,000	6.4%	30,246,000	7.5%
A-1+/P-1	21,455,000	5.3%	21,474,000	5.4%
LAIF	47,819,000	11.7%	47,767,000	11.9%
Collateralized CDs	15,295,000	3.7%	15,289,000	3.8%
Collateralized Deposits	47,434,000	11.6%	53,902,000	13.4%
Total:	\$ 408,419,000	100.0%	\$ 400,851,000	100.0%

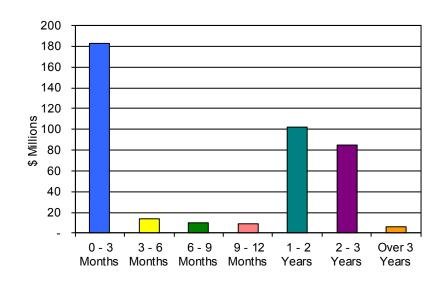


Notes:

1.) Includes investments that have split ratings between S&P (AA+), Moodys (AAA) and Fitch (AAA)

Portfolio Composition by Maturity (1)

	April 30,	2016	March 31, 2016			
	Market Value	Percent of Portfolio	Market Value	Percent of Portfolio		
0 - 3 Months	\$ 183,135,000	44.9%	\$ 189,095,000	47.2%		
3 - 6 Months	13,995,000	3.4%	19,259,000	4.8%		
6 - 9 Months	9,777,000	2.4%	798,000	0.2%		
9 - 12 Months	9,000,000	2.2%	5,004,000	1.2%		
1 - 2 Years	101,831,000	24.9%	85,785,000	21.4%		
2 - 3 Years	84,654,000	20.7%	86,876,000	21.7%		
Over 3 Years	6,027,000	1.5%	14,034,000	3.5%		
Total:	\$ 408,419,000	100.0%	\$ 400,851,000	100.0%		

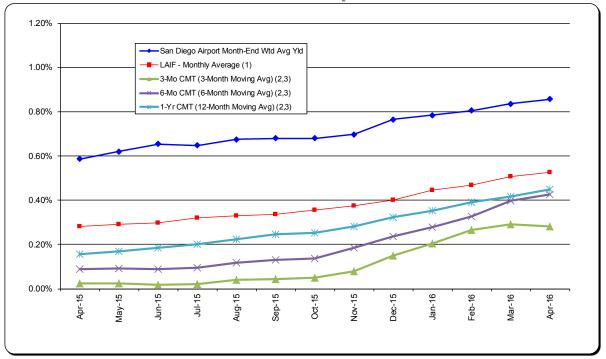


Notes:

1.) The 0-3 Quarter category includes investments held in the LAIF, CalTrust, and the San Diego County Investment Pool.



Benchmark Comparison



Notes:

- 1.) Benchmark data for LAIF is the average monthly effective yield.
- 2.) CMT stands for Constant Maturity Treasury. This data is published in Federal Reserve Statistical Release H.15 and represents an average of all actively traded Treasury securities having that time remaining until maturity. This is a standard industry benchmark for Treasury securities.
- 3.) The CMT benchmarks are moving averages. The 3-month CMT is the daily average for the previous 3 months, the 6-month CMT is the daily average for the previous 6 months, and the 1-year CMT is the daily average for the previous 12-months.



Detail of Security Holdings As of April 30, 2016

					<i></i>						
Settlement	•		Maturity	Next Call		Purchase		Market	Market	Days to	Yield to
Date	Description	Coupon	Date	Date	Par Value	Price	Book Value	Price	Value	Maturity	Maturity
10/16/15	ENIMA	1.125	10/19/18	10/19/18	5,000,000	100.550	5,027,500	100.55	5,027,650	902	0.939
					, ,		, ,		, ,		
04/20/16		0.625	10/26/17	10/26/17	4,000,000	99.795	3,991,800	99.82	3,992,680	544	0.761
01/30/13		1.030	01/30/18	04/30/16	3,500,000	99.990	3,499,650	99.82	3,493,595	640	1.032
12/10/13		0.625	12/28/16	12/28/16	5,000,000	99.816	4,990,800	100.06	5,003,150	242	0.438
02/03/16		1.375	01/28/19	01/28/19	6,000,000	100.842	6,050,520	101.09	6,065,580	1003	1.088
03/30/16	FHLB	1.125	04/15/19	04/15/19	5,000,000	100.217	5,010,850	100.25	5,012,591	1080	1.052
04/20/16	FHLB	1.125	04/15/19	04/15/19	3,000,000	100.319	3,009,570	100.41	3,012,289	1080	1.016
02/25/16	FHLB	0.875	03/19/18	03/19/18	3,500,000	100.021	3,500,735	100.12	3,504,060	688	0.865
09/08/14	FNMA	1.000	09/27/17	09/27/17	5,500,000	99.722	5,484,710	100.36	5,519,800	515	1.093
	Agency Total				40,500,000		40,566,135		40,631,395	742	0.924
	<i>y</i>				.,,		-,,		-,,		
07/02/15	East West Bk CD	0.600	07/02/16		10,285,022	100.000	10,285,022	100.00	10,285,022	63	0.600
04/25/16	East West Bk CD	0.500	10/24/16		5,010,398	100.000	5,010,398	100.00	5,010,398	177	0.500
					.,,		-,,		-,,		
	Collateralized CDs Total				15,295,420		15,295,420		15,295,420	100	0.567
09/11/14	US Bank CD	1.375	09/11/17		4,000,000	100.000	3,993,560	100.27	4,010,600	499	1.430
03/09/16	US Bank CD	1.060	03/09/18		4,000,000	100.000	4,000,000	100.00	4,000,000	678	1.060
11/17/15	SKANDINAV ENSKD CD	1.480	11/16/17		4,500,000	100.000	4,500,000	100.00	4,500,000	565	1.480
11/18/15	HSBC BK C/D	0.954	11/17/17		4,000,000	100.000	4,000,000	100.00	4,000,000	566	0.954
04/10/15	CANADIAN IMP CD	1.010	04/06/17		5,000,000	100.000	5,000,000	100.00	5,000,000	341	1.010
03/16/16	Toronto Dominion CD	1.720	03/14/18		5,000,000	100.000	5,000,000	100.00	5,000,000	683	1.720
04/27/15	RABOBANK CD	1.070	04/21/17		4,000,000	100.000	4,000,000	100.00	4,000,000	356	1.070
05/29/15	NORDEA BK CD	1.150	05/26/17		4,000,000	100.000	4,000,000	100.00	4,000,000	391	1.150
03/15/16		1.700	03/09/18		4,000,000	100.000	4,000,000	100.00	4,000,000	678	1.700
08/11/15		0.670	05/06/16		4,000,000	100.000	4,000,000	100.01	4,000,280	6	0.670
08/19/14		0.900	08/12/16		4,000,000	100.000	4,000,000	100.00	4,000,000	104	0.900
	Negotiable CDs Total				46,500,000		46,493,560		46,510,880	447	1.205



Detail of Security Holdings As of April 30, 2016

Settlement		_	Maturity	Next Call		Purchase		Market	Market	Days to	Yield to
Date	Description	Coupon	Date	Date	Par Value	Price	Book Value	Price	Value	Maturity	Maturity
04/08/16	BNP PARIBAS FIN DC/P	1.030	01/03/17		4,000,000	99.228	3,969,100	99.32	3,972,960	248	1.038
03/24/16	BANK OF TOKYO MITS DC/P	0.880	09/23/16		5,000,000	99.553	4,977,633	99.70	4,984,800	146	0.884
12/31/15		0.800	06/22/16		4,500,000	99.566	4,481,800	99.92	4,496,490	53	0.803
12/31/13		0.000	00/22/10			99.500		99.92			
	Commercial Paper Total				13,500,000		13,428,533		13,454,250	145	0.902
04/21/16	INTER-AMER DEV BANK	1.000	05/13/19		3,000,000	99.714	2,991,420	99.64	2,989,230	1108	1.095
04/21/10		1.000	03/13/19			33.7 14		33.04			
	Commercial Paper Total				3,000,000		2,991,420		2,989,230	1108	1.095
05/12/15	APPLE INC NOTES	1.000	05/03/18		4,000,000	99.121	3,964,840	100.04	4,001,680	733	1.302
01/15/15	BERKSHIRE HATHAWAY	0.553	01/12/18		5,000,000	100.000	5,000,000	99.97	4,998,350	622	0.554
07/18/14	WELLS FARGO CO Notes	3.678	06/15/16		4,700,000	105.559	4,961,273	100.35	4,716,497	46	0.737
07/17/15	GECC MTN	1.625	04/02/18		4,950,000	105.364	4,968,018	101.17	5,008,064	702	1.487
12/28/15	JPM CHASE & CO NT	1.800	01/25/18		5,000,000	99.888	4,994,400	100.63	5,031,500	635	1.855
11/19/14	CHEVRON CORP	1.345	11/15/17		5,000,000	100.199	5,009,950	100.57	5,028,650	564	1.345
02/29/16	CISCO SYSTEMS	1.600	02/28/19		3,000,000	100.330	3,009,900	101.29	3,038,730	1034	1.487
02/24/16	IBM CORP NOTES	1.800	05/17/19		3,000,000	100.119	3,003,570	101.27	3,038,010	1112	1.761
09/14/15	AMERICAN EXPRESS MTN	1.800	07/31/18		2,980,000	99.759	2,972,818	100.70	3,000,800	822	1.886
11/01/13	COCA COLA CORP NOTE	0.750	11/01/16		800,000	100.080	799,080	100.06	800,456	185	0.789
	Medium Term Notes				38,430,000		38,683,849		38,662,737	640	1.318
	U.S. Treasury	0.750	02/28/18		6,115,000	99.203	6,063,960	99.99	6,114,266	669	1.015
	U.S. Treasury	1.500	12/31/18		15,200,000	100.516	15,295,391	101.65	15,451,104	975	1.325
	U.S. Treasury	0.750	03/31/18		16,050,000	99.477	15,965,988	99.98	16,046,951	700	0.927
	U.S. Treasury	1.250	11/30/18		11,000,000	100.234	11,002,578	100.98	11,107,470	944	1.242
	U.S. Treasury	1.375	02/28/19		2,950,000	100.988	2,979,154	101.32	2,988,940	1034	1.047
	U.S. Treasury	0.750	10/31/17		3,470,000	100.020	3,470,678	100.06	3,472,186	549	0.738
	U.S. Treasury	0.750	12/31/17		6,600,000	98.730	6,528,242	100.01	6,600,792	610	1.182
	U.S. Treasury	1.000	05/31/18		15,000,000	99.762	14,964,258	100.40	15,060,300	761	1.082
	U.S. Treasury	1.000	09/15/18		4,900,000	100.367	4,917,992	100.37	4,918,179	868	0.845
	U.S. Treasury	1.625	03/31/19		5,850,000	101.793	5,954,889	102.03	5,968,814	1065	1.031
06/18/14	U.S. Treasury	0.875	06/15/17		3,500,000	99.967	3,488,516	100.26	3,509,030	411	0.987
	Government Total				90,635,000		90,631,646		91,238,031	805	1.084



Detail of Security Holdings As of April 30, 2016

Settlement	Security		Maturity	Next Call		Purchase		Market	Market	Days to	Yield to
Date	Description	Coupon	Date	Date	Par Value	Price	Book Value	Price	Value	Maturity	Maturity
	East West Bank				104,001	100.000	104,001	100.00	104,001	1	0.350
	East West Bank				21,248,681	100.000	21,248,681	100.00	21,248,681	1	0.350
	US Bank General Acct				21,018,604	100.000	21,018,604	100.00	21,018,604	1	0.000
	Torrey Pines Bank				5,063,163	100.000	5,063,163	100.00	5,063,163	1	0.400
	Bank Demand Deposits				47,434,448		47,434,448		47,434,448	1	0.200
	DREYFUS GOVT INVEST				178,552	100.000	178,552	100.00	178,552	1	0.000
	Money Market Fund				178,552		178,552		178,552	1	0.000
	Local Agency Invstmnt Fd				47,808,452	100.000	47,808,452	100.02	47,819,009	1	0.525
	San Diego County Inv Pool				49,097,367	100.000	49,097,367	99.93	49,060,592	1	0.760
	CalTrust				15,144,234	100.000	15,144,234	100.00	15,144,234	1	0.710
	Grand Total				\$ 407,523,473	100.13	\$ 407,753,616	100.16	\$ 408,418,778	381	0.857

Portfolio Investment Transactions

From April 1st, 2016 - April 30th, 2016

Settle	Security	Security			Mature	Call	Unit		
Date	Description	Type	CUSIP	Coupon	Date	Date	Price		Amount
PURCHASE	S								
04/08/16	BNP PARIBAS FIN DC/P	СР	09659BN30	1.030	01/03/17		1.038	\$	3,969,100
04/20/16	FHLB	AGCY	3130A6LZ8	0.625	10/26/17		99.795		4,003,883
04/20/16	FHLMC MTN	AGCY	3137EADZ9	1.125	04/15/19		100.319		3,012,289
04/20/16	US TREAS NTS	US TREAS NTS	912828L40	1.000	09/15/18		100.367		4,922,786
04/21/16	INTER AMER DEV BK	SUPRANAT	458182DX7	1.000	05/13/19		99.714		2,992,170
								\$	18,900,228
								Ψ	10,000,220
CALLS									
								\$	-
MATURITIES	.								
IVV (TOTATILE)									
07/15/15	BNP PARIBAS FIN DC/P	СР	09659BD80	0.880	04/08/16		99.590	\$	3,983,027
								\$	3,983,027
	ALS / SALES / TRANSFERS								
VVIIIIDIONAVV	ALO / OALLO / IIVANOFERO								



Bond Proceeds Summary

SUMMARY OF 2010, 2013 & 2014 BOND PROCEEDS*

As of: April 30, 2016

(in thousands)

	Ser	ies 2010	Se	ries 2013	Se	ries 2014	Total	Yield	Rating
Project Fund									
SDCIP	\$	-	\$	13,008	\$	22,987	\$ 35,995	0.76% 1)	AAAf
	\$	-	\$	13,008	\$	22,987	\$ 35,995		
Debt Service Reserve & C	Coverage Fund	<u>s</u>							
SDCIP	\$	30,334	\$	33,391	\$	28,760	\$ 92,485	0.76% 1)	AAAf
East West Bank CD		20,894		-		-	20,894	0.80%	N/R
	\$	51,228	\$	33,391	\$	28,760	\$ 113,379		
	\$	51,228	\$	46,399	\$	51,747	\$ 149,374	0.77%	
	-			·		_			

^{*}Bond proceeds are not included in deposit limits as applied to operating funds

1) SDCIP Yield as of 3/31/2016



Bond Proceeds Investment Transactions From April1st, 2016 - April 30th, 2016

Settle		Security			Mature	Call	Unit	
Date	Description	Туре	CUSIP	Coupon	Date	Date	Price	Amount
PURCHASES								
							\$	-
CALLS								
							\$	-
MATURITIES								
							\$	-
DEPOSITS								
							\$	
							Ą	
WITHDRAWALS / SALES								
4/18/2016 SDCIP (2013 Bonds)		SDCIP		0.76			1.000 \$	7,463,069
· · · ·								
							\$	7,463,069





Questions?

Revised 6/10/16

SAN DIEGO COUNTY REGIONAL AIRPORT AUTHORITY

Item No.

Meeting Date: **JUNE 13, 2016**

STAFF REPORT

Subject:

Pre-Approval of Travel Requests and Approval of Business and Travel Expense Reimbursement Requests for Board Members, the President/CEO, the Chief Auditor and General Counsel

Recommendation:

Pre-approve Travel Requests and approve Business and Travel Expense Reimbursement Requests.

Background/Justification:

Authority Policies 3.30 (2)(b) and (4)(b) require that business expenses reimbursements of Board Members, the President/CEO, the Chief Auditor and the General Counsel be approved by the Executive Committee and presented to the Board for its information at its next regularly scheduled meeting.

Authority Policy 3.40 (2)(b) and (3)(b) require that travel expense reimbursements of Board Members, the President/CEO, the Chief Auditor and the General Counsel be approved by the Executive Committee and presented to the Board for its information at its next regularly scheduled meeting.

The attached reports are being presented to comply with the requirements of Policies 3.30 and 3.40.

Fiscal Impact:

Funds for Business and Travel expenses are included in the FY 2015-2016 Budget.

Environmental Review:

- A. This Board action is not a project that would have a significant effect on the environment as defined by the California Environmental Quality Act (CEQA), as amended. 14 Cal. Code Regs. §15378. This Board action is not a "project" subject to CEQA. Cal. Pub. Res. Code §21065.
- B. California Coastal Act Review: This Board action is not a "development" as defined by the California Coastal Act. Cal. Pub. Res. Code §30106.

Page 2 of 2

Application of Inclusionary Policies:

Not applicable

Prepared by:

TONY R. RUSSELL DIRECTOR, CORPORATE & INFORMATION GOVERNANCE/AUTHORITY CLERK

TRAVEL REQUEST

THELLA F. BOWENS

SAN DIEGO COUNTY REGIONAL AIRPORT AUTHORITY <u>OUT-OF-TOWN TRAVEL REQUEST</u>

GENER	۸I	INICTO	HC*	LIUNIS
1 1/1 - 1/2	Δ I	111125115	111.	כיטונ זו ו

Α	All fravel	requests must	conform to	applicable	provisions of	Policies	3.30	and 3.40.
---	------------	---------------	------------	------------	---------------	----------	------	-----------

B. Personnel traveling at Authority expense shall, consistent with the provisions of Policies <u>3.30</u> and <u>3.40</u>, use the most economical means available to affect the travel.

1. TRAVELER: Travelers Name: THELLA F. BOW	ENS Dept: 6
Position: Board Member President/CEO	Gen. Counsel Chief Auditor
	require executive committee administrator approval)
2. DATE OF REQUEST: 5/17/16 PLANNED DATE OF	OF DEPARTURE/RETURN: 7/7/16 / 7/8/16
DESTINATIONS/PURPOSE (Provide detailed explanat of paper as necessary): Destination: Glendale, CA Explanation:	ion as to the purpose of the trip– continue on extra sheets Purpose: Attend California Airports Council Board Meeting
4. PROJECTED OUT-OF-TOWN TRAVEL EXPENSES A. TRANSPORTATION COSTS: • AIRFARE • OTHER TRANSPORTATION (Taxi, Train, B. LODGING C. MEALS D. SEMINAR AND CONFERENCE FEES E. ENTERTAINMENT (If applicable) F. OTHER INCIDENTAL EXPENSES TOTAL PROJECTED TRAVEL EXPENS	\$ 225,00 \$ 100.00 \$ \$ \$ 50.00 \$ 516.00
	below, I certify that the above listed out-of-town travel and .30 and 3.40 and are reasonable and directly related to the
 The concerned out-of-town travel and all identified Authority's business and reasonable in compariso 	town travel request and the details provided on the reverse. I expenses are necessary for the advancement of the
Administrator's Signature:	Date:
AUTHORITY CLERK CERTIFICATION ON BEI	HALF OF EXECUTIVE COMMITTEE
 (Please leave blank Whoever clerk's the meeting will insert their nam	, hereby certify that this document was approved
by the Executive Committee at its (Leave blank and we will	meeting. ### Insert the meeting date.

SAN DIEGO COUNTY REGIONAL AIRPORT AUTHORITY <u>OUT-OF-TOWN TRAVEL REQUEST</u>

GENERAL INSTRUCTIONS:

Α.	All travel requests n	nust conform to	applicable	provisions	of Policies	3.30 and 3.40.

₿.	Personnel traveling at Authority expense shall, consistent with the provisions of Policies 3.30 and 3.40, use
	the most economical means available to affect the travel.

 TRAVELE Travelers N 		wens		Dept: 6	
Position:	Board Member		Gen. Counsel		Chief Auditor
	All other Authority	employees (does not r	equire executive commit	tee administr	ator approval)
2. DATE OF	REQUEST: 6/9/16	PLANNED DATE OF	DEPARTURE/RETURN:	6/29/16	<i>I</i> 6/30/16
of paper a	ATIONS/PURPOSE (Provas necessary): ion: Washington, DC	·	on as to the purpose of t Purpose: Attend Depar	·	
Explana	tion:		& Tourism Advisory Boa		
A. T • B. L C. M D. S E. E	ODGING MEALS SEMINAR AND CONFER ENTERTAINMENT (If ap) OTHER INCIDENTAL EX	STS: FATION (Taxi, Train, C RENCE FEES plicable)	\$ \$ \$ \$	900.00 100.00 260.00 150.00 50.00	
	/ II/\\////		30 and <u>3.40</u> and are read ₩		
Clerk's signa By my signa 1. I hav 2. The Auth 3. The	ATION BY ADMINIStructure is required). Ature below, I certify the five conscientiously review concerned out-of-town to concerned out-of-town to concerned out-of-town to concerned out-of-town to cority's Policies 3.30 and	following: wed the above out-of-to ravel and all identified of sonable in comparison ravel and all identified of	own travel request and t expenses are necessary to the anticipated bene	he details pro y for the adva fit to the Autr	ovided on the reverse ancement of the nority.
Administra	ator's Signature:			Date: _	
	TY CLERK CERTIF				TTEE
I, (Please leave	blank. Whoever clerk's the me	eeting will insert their name	, hereby certi	fy that this do	ocument was approv
hy the Ever	cutive Committee at its		me	etina	

(Leave blank and we will insert the meeting date.)

TRAVEL EXPENSE

THELLA F. BOWENS

SAN DIEGO COUNTY REGIONAL AIRPORT AUTHORITY TRAVEL EXPENSE REPORT

(To be completed within 30 days from travel return date)

TRAVELER	: Thella F. Bo	wens		[DEPT. NAM	1E & NO.	122	Exec	cutive Off	ce/BU 6	
DEPARTUR	RE DATE: 4/29/2016	3	RETUR	N DATE:		4/30/2016		REPOR	T DUE:	5/	30/16
DESTINATI								·			
Please refe	to the Authority Travel and Lodging	Expense Reli	nbursement Pe	ollay, Artia	le 3, Part 3	.4, Sectio	n 3.40, out	lining appr	opriate reli	nbursable	expenses
	als. Please attach all required suppo s should be explained in the space p			alpts must	be detailed	d, (credit c	ard recelp	ts do not p	rovide sut	ricient deta	III). Any
special item	s snould be explained in the space p	TOVIDED DEIOW	Authority		.	i					
			Expenses				Employe	e Expens	es	The Assessment	
			(Rrepaid by	SUNDAY	MONDAY	TUESDAY	WEDNEBDAY	THURBDAY	FRIDAY 4/29/16	8ATURDAY 4/30/16	TOTALS
Ala Cara Da	Urand Pur (attach convertiting on the	Shoross/	Authority)				 		4/20/10	4/30/10	0,00
	illroad, Bus (attach copy of Itinerary w/ Fees (provide copy of flyer/registration										0,00
Rental Car*	Tees (provide copy of hyenregistration	(expenses)									0,00
Gas and Oi	*				<u> </u>						0,00
Garage/Par		-/									0.00
	tach mileage form*										0.00
	Shuttle Fare (Include tips pd.)*]			~			0.00
Hotel*							ļ				0,00
Telephone,	Internet and Fax*						ļ		14.10		14.10
Laundry*					<u> </u>						0.00
	rately pald (maids,bellhop,other hote	l srvs.)	(1)	<u> </u>	ļ		<u> </u>			,,,	0.00 0.00
Meals (include	Breakfast*				 				10.07		18.87
tips pd.)	Lunch*				ļ		*		18.87		0.00
1,70 ,70.7	Dinner*	, w, ,	en en fan en				 		<u> </u>		0.00
1 1 1 1 1 1 1 1 1 1 1 1 1 1 1 1 1 1 1	Other Meals* non-reimbursable expense			44((al.)#8(b)		\$155 SE	2002 8 263	17 0000	72754		124 700 194 2 5 4
Hospitality				313131313144444	A PAGENTAL RESPONSACIONE	360000001	3) (Spread 27 4,470 2	Metanies Cade	THE CONTRACTOR OF THE CONTRACTOR	Selfs of States Supplementary	0.00
Miscellaneo	V TO THE TOTAL OF				-		1		·		0.00
IVIISCHIIANEC	ous.		The Minister of the Control of the C								0.00
		. ,									0.00
*Provide de	talled receipts	,, , , , , , , , , , , , , , , , , , ,					<u> </u>				0.00
		d by Authority		0.0	0.00	0.00	0.00	0.00	32.97	0.00	32,97
		······································			Total Eve	ances Pr	epaid by A	ithority			0,00
Explanation	:				A.Madalamara is 1 abs.		curred by E				
			-			cash ad		,,,,,,,,,,			32.97
					Grand T	rip Total		変し シー			32.97
					Less Cas	sh Advanc	e (attach cor	y of Authorit	y ck)		
							epaid by A				0.00
16ive name	es and business affiliations of any person	s whose meals	were naid by tray	eler.			sitive amou				
² Prepare C	Check Request	* ***********			Due Authority (negative amount) ³ Note: Send this report to Accounting even if the amount					32.97	
*Attach per	sonal check payable to SDCRAA]	vote: Send	this report	to Accoun	ting even ii	the amour	11 13 401
I as travele	er or administrator acknowledge t	that I have re	ad, understar	nd and ag	ree to Au	thority po	ilcles 3.4	0 - Trave	l and Lod	ging Expe	ense
	ement Policy ⁴ and 3,30 - Busines										
responsibi	lifty. I further certify that this repo	rt of travel ex	penses were	incurred	in connect	tion with	official Au	hority but	siness an	d is true a	and correct.
	Travel and Lodging Expense Rein	nbursement P	olicy 3.40		" <u>Business</u>	Expense	Reimburs	ement Pol	icy 3,30		
Prepared B	y:	- 6	Kim Ayers				_	Ext.:		244	7
Traveler Si	-11/1/1//	M	Wint/Type Manix	1/1				Date:		5/31/	16
	(Auto-	7 /-	un ne iz j		***		_	Date:	*********	1	**************************************
Approved E											OLI-64 (III.)
AUTHOR!	TY CLERK CERTIFICATION ON B	EHALF OF EX	KECUTIVE CO								
1,		.,,,,,,,,,,,,,,,,,,,,,,,,,,,,,,,,,,,,,,		_hereby c	ertify that t	his docum	ient was ap	proved by	the Execu	utive Comr	nittee at its
(Please leav	e blank. Whoever clerk's the meeting v	wii insert their r	name and title.)		•						
(Leave blan	meeting. k and we will insert the meeting date.)										
,	ttach required documentation will re	sult in the dela	ay of processin	g relmbur	sement. If	you have	any quest	ions, plea:	se see		
your depar	tment Administrative Assistant or ca	Il Accounting	et ext. 2806.				• •				

 $C: \label{locality} C: \label{locality} C: \label{locality} \label{locality} C: \label{locality} \label{locality} C: \label{locality} \label{locality} \label{locality} C: \label{locality} C: \label{locality} \labell} \label{locality} \label{locality} \label{locality} \label{l$





GUEST FOLIO

810 BOWENS/THELLA **ROOM** NAME

.00 04/30/16 12:00 DEPART RATE

TIME

ACCT#

DXK TYPE 50 TUSKEGEE AIRMEN

04/29/16 16:47 ARRIVE TIME

ROOM CLERK

PAYMENT ADDRESS

RWD#:

BALANCE DUE

REFERENCE DATE 04/29 TELECOMM 04/29 ST TAX 04/30 AX CARD

CHARGES BASEHSIA 12.95 1.15 BASEHSIA

\$14.10

CREDITS

TO BE SETTLED TO:

AMERICAN EXPRESS CURRENT BALANCE .00

THANK YOU FOR CHOOSING MARRIOTT! TO EXPEDITE YOUR CHECK-OUT, PLEASE DIAL "O" AND AN AT YOUR SERVICE AGENT WILL BE DELIGHTED TO ASSIST YOU. THANK YOU

WANT YOUR FINAL HOTEL BILL BY EMAIL? JUST ASK THE FRONT DESK! SEE "INTERNET PRIVACY STATEMENT" ON MARRIOTT.COM



OVERLAND PARK MARRIOTT 10800 METCALF AVENUE OVERLAND PARK, KS 66210

This statement is your only receipt. You have agreed to pay in cash or by approved personal check or to authorize us to charge your credit card for all amounts charged to you. The amount shown in the credits column opposite any credit card entry in the reference column above will be charged to the credit card number set forth above. (The credit card company will bill in the usual manner,) if for any reason the credit card company does not make payment on this account, you will owe us such amount. If you are direct billed, in the event payment is not made within 25 days after check-out, you will owe us interest from the check-out date on any unpaid amount at the rate of 1.5% per month (ANNUAL RATE 18%), or the maximum allowed by law, plus the reasonable cost of collection, including attorney fees.

Signature	X	

RECEIPTS FOR TUSKEGEE AIRMEN CHARTER LUNCH **OVERLAND PARK, KS** APRIL 29-30, 2016 - THELLA F. BOWENS

SALT LICK BBQ DNC Travel Hospitality Services DFW Terminal A

SALT LICK BBQ DNC Travel Hospitality Services DFW Terminal A

Sale

Terminal:1

Th 1 +0

***** **** ****

Auth:551700

7b1:0

Date: 4/29/2016 Invoice: 1010599 Ref: 140038 Time: 11:44 am Name:Mena

Approved - Thank You

Amount: \$18.87

MID: 372048307881

Cardholder agrees to pay issuer such total in accordance with issuer's agreement with cardholder.

Signature THELLA F BOWENS

CUSTOMER COPY

ט, ועו	Ret:140038 Clak:140038
Mena	4/29/2016 11:43 am
Brisket Platter Bottled Water	15.35 2.25
SubTot. State Ta	al 17.60 ax 1.27
Tota	18.87

*** Quality IS what we are all about ***

Amount Paid

18.87

18.87

SAN DIEGO COUNTY REGIONAL AIRPORT AUTHORITY OUT-OF-TOWN TRAVEL REQUEST

	4.1	BIATEL	LOTIO	MO.
GENER.	A1.	INSTRU	RETIL	NO:

B. Personnel (raveling at Authority conomical means av	expense shall, cor	islatent with the provisio travel.	ns of Policies	3.30 and 3.40, use
1. TRAVELER: Travelers Name;	Thella F. Bowe	ns		Dept: <u>_6</u>	
Position:	Board Member	President/CEO	[Gen. Counsel		Chief Auditor
	All other Authority er	nployees (does not	require executive comm	ittee administi	rator approval)
2. DATE OF REQU	EST: 2/16/16	PLANNED DATE O	F DEPARTURE/RETURN	4/29/16	/ 4/30/16
of paper as nece	· ·	e detailed explanat	ion as to the purpose of Purpose: Keynote Spe Annual Charter Lunch		
A. TRANS A. AIR OTH B. LODGII C. MEALS D. SEMIN E. ENTER F. OTHER		S: TION (Taxi, Train, NCE FEES cable) ENSES	\$ \$ \$ \$	500.00 100.00 COMP 50.00 650.00	
	es conform to the Au		below, I certify that the <u>30</u> and <u>3.40</u> and are res		
Clerk's signature is By my signature be 1. I have conse 2. The conce Authority's 3. The conce	required). elow, I certify the foll scientiously reviewer red out-of-town trav business and reaso	owing: d the above out-of- vel and all identified nable in comparisc vel and all identified	Administrator is the Extown travel request and expenses are necessant to the anticipated ben expenses conform to the	the details pr ry for the adve efit to the Auti	ovided on the reverse. ancement of the hority.
Administrator's S	ilgnature:	and the second s		Date:	
2			ALF OF EXECUTI		
by the Executive	Committee at its	Leave blank and we will	hereby cer e and title.) m Insert the meeting date.)	eeting.	

SAN DIEGO COUNTY REGIONAL AIRPORT AUTHORITY TRAVEL EXPENSE REPORT

(To be completed within 30 days from travel return date)

		{To be con	npleted within	30 days f	rom trave	i return c	late)				
TRAVELE	R:	Thella F. Bowens		, D	EPT. NAN	NE & NO.		Exe	cutive Off	ice/BU 6	
DEPARTU	RE DATE:	5/14/2016	RETURI	N DATE:		5/16/2016	}	REPOR	RT DUE:	6/	15/16
DESTINAT	TION:	Houston, TX			un: ver 1						
and approv	rals. Please a	ority Travel and Lodging Expense Rei attach all required supporting docume explained in the space provided below	ntation. All rec								
			Authority Expenses				Employe	e Expens	98	, <u>, , , , , , , , , , , , , , , , , , ,</u>	
			(Prepald by	SUNDAY	MONDAY	TUESDAY	WEDNESDAY	THURSDAY	FRIDAY	SATURDAY	
Air Fare P	allroad Rue /	attach copy of itinerary w/charges)	Authority)	5/15/16	5/16/16					5/14/18	TOTALS 0.00
	· · · · · · · · · · · · · · · · · · ·	le copy of flyer/registration expenses)	\$573.80		,,,,,,,,,,,,,,,,,,,,,,,,,,,,,,,,,,,,,,	<u></u>					0.00
Rental Car		o dopy of myamogradual and approved						**************************************			0.00
Gas and O	11*						,				0.00
Garage/Pa	rking*							······································			0,00
Mileage - a	ttach mileage	form*									0.00
	r Shuttle Fare	(include tips pd.)*			33.00					33.00	66.00
Hotel*				251.55						251.55	503,10
	, Internet and	Fax*									0,00
Laundry*				<u> </u>			ļ				0.00
Meals	Breakfast*	naids,bellhop,other hotel srvs.)	<u> </u>		0.00	ļ,	 				0.00 2.33
(inalude	Lunch*	TO THE STATE OF TH			2.33 18.81		 -				2,33 18,81
tips pd.)	Dinner*			49.30	10.01		 				49.30
i	Other Mea	als*		40,00	2.22		1				2.22
Alcohol is a		sable expense		7.7		40.00		Maria Maria	15/20 F16V	700000	
Hospitality		7,7,00	22.57.219.35.35.37.37.77.77.		Description of the Control	Secretaria Laborita	2 800 7005 70 75 25 46			7,2,2,2,2,2,2,2,2,2,2,2,2,2,2,2,2,2,2,2	0.00
Miscellane	ous:										0.00
							1,				0,00
											0.00
	etailed receip	The state of the s					ļ <u></u>			50455	0.00
		Total Expenses prepaid by Authority	573.80	300,85	56.36	0.00	0.00	0.00	0.00	284.55	641.76
Explanation	n:						epaid by Au				573.80
							urred by E	mployee			644.76
1					Grand T	cash adv	/ances)				641.76 1,215,56
							e (attach cop	v of Authority	, ok)		.,_,,,,,,,
							paid by Au		ORY		573.80
1040	on and business	s affiliations of any persons whose meals y					itive amour				
² Prepare (Check Request	••	vere paid by travi	e/er.	Due Authority (negative amount) ³						641.76
*Attach pe	rsonal check pa	ayable to SDCRAA			1	lote: Send	this report	to Account	ing even if	the amoun	t is \$0.
						ä					
		strator acknowledge that I have re									
Reimburs	ement Policy	y ⁴ and 3.30 - Business Expense R	eimbursemen	nt Policy ⁶ a	and that a	ny purch	ases/clain	ns that ar	e not allo	wed will b	e my
responsib	illity. I further Travel and	r certify that this report of travel ex d Lodging Expense Relmbursement P	penses were	incurred i	n connect	ion with d	official Aut Reimburs	hority bus	iness and	d is true a	nd correct.
Prepared E			Kim Ayers			di 2 110 A		Ext.:	~, ~	2447	,
Traveler Si	ignature:	100 Va SINO1	Tiviti ype Name	7			-	Date:	In	10 BOA	,
Approved I	Ву:	- WALLER TO THE TOTAL TO THE TOTAL T					-	Date:	AJVIII.	c - c c ijele	
AUTHORI	TY CLERK C	ERTIFICATION ON BEHALF OF EX	ECUTIVE CO	MMITTEE	(To be c	ertifled if	 used by Pr		O, Gen. C	ounsel, or	Chief Auditor)
l,					-		ent was ap				
(Please leav	ve blank. Who	pever clerk's the meeting will insert their n	ame and title.)		y		ыр	, vy			
(Leave blan	k and we will in	meeting, nsert the meeting date.)									

Failure to attach required documentation will result in the delay of processing reimbursement. If you have any questions, please see your department Administrative Assistant or call Accounting at ext. 2806.

SAN DIEGO COUNTY REGIONAL AIRPORT AUTHORITY <u>OUT-OF-TOWN TRAVEL REQUEST</u>

CE	NED	AΙ	INS	rbu	CTI	ONG
CT.	W - 14	4	כיעוו	IKU		יכטונו

A All f	ravel requests	must conform	to applicable	provisions of	of Policies	3.30	and 3.40	
---------	----------------	--------------	---------------	---------------	-------------	------	----------	--

B. Personnel traveling at Authority expense shall, consistent with the provisions of Policies <u>3.30</u> and <u>3.40</u>, use the most economical means available to affect the travel.

1. TRAVELER:		Do	ot: 6	
Travelers Name: Thella F. Bowens Board Member	CEO Gen. Co		Jt. <u> </u>	Chief Auditor
Position:		ourisei		Li Offici Additor
All other Authority employees (does	not require executive	committee ad	lministr	rator approval)
2. DATE OF REQUEST: 3/14/16 PLANNED DA	TE OF DEPARTURE/R	ETURN: <u>5/9</u>	/16	<i>I</i> 5/18/16
DESTINATIONS/PURPOSE (Provide detailed explored of paper as necessary):				
Destination: Houston, TX	Review/Board M		al Conf	erence, and Policy
Explanation:				
4. PROJECTED OUT-OF-TOWN TRAVEL EXPENSI	:e			
A. TRANSPORTATION COSTS:	.0			
 AIRFARE 	\$		00.00	
OTHER TRANSPORTATION (Taxi, Transportation)	ain, Car Rental) \$ \$ \$ \$ \$ \$ \$ \$ \$ \$	10	00.00	
B. LODGING	\$	1,00	00.00	
C. MEALS D. SEMINAR AND CONFERENCE FEES	<u>\$</u>	3L 70	00.00	
E, ENTERTAINMENT (If applicable)	<u>Ψ</u>		70.00	
F. OTHER INCIDENTAL EXPENSES	<u>Ψ</u>		50.00	
TOTAL PROJECTED TRAVEL EXP		284	5.00	
CERTIFICATION BY TRAVELER By my signs	ture below I certify th	at the above	lieted o	ut-of-town travel and
associated expenses conform to the Authority's Polici				
Authority's business. Travelers Signature:	(10) (10) (10) (10) (10) (10) (10) (10)	Date:	14	Marchidol
CERTIFICATION BY ADMINISTRATOR (M	here Administrator is	the Executive	Comn	aittee the Authority
Clerk's signature is required).	TIQ! O T COMMINGUACION TO	THO EXCOGUTO	, 0011111	man and a man and
By my signature below, I certify the following:				
1. I have conscientiously reviewed the above output	t of tour trougl rooms	at and the de	taile pr	wided on the reverse
•				
2. The concerned out-of-town travel and all iden				
Authority's business and reasonable in comp				
3. The concerned out-of-town travel and all iden	titied expenses conto	rm to the requ	uremer	ns and intent of
Authority's Policies <u>3.30</u> and <u>3.40</u> .				
Administrator's Signature:			Date: _	
AUTHORITY CLERK CERTIFICATION ON	BEHALF OF EXE	CUTIVE C	<u>IMMC</u>	TTEE
Flease leave blank. Whoever clerk's the meeting will insert the	name and title.)	by certify tha	t this do	ocument was approved
	1			
(Leave blank and	IC o will insert the meeting do	ate.)		

TRAVELTRUST

Traveltrust Corporation 374 North Coast Hwy 101, Suite F Encinitas, CA 92024 Phone: (760) 635-1700



Monday, 11APR 2016 02:51 PM EDT Passengers: THELLA BOWENS (06) Agency Reference Number: CIAROT

Click here to view your current itinerary or ETicket receipt on-line; tripcase.com

American Airlines Confirmation CIAROT

Please review your itinerary and report any discrepancies to Traveltrust within 24hrs of receipt Be sure to visit www.traveltrust.com for additional travel information

You are a valued client and we want to do everything possible to make your trip enjoyable and worry free. Because the unexpected can occur, we offer the Travel Insured Plan. It has excellent benefits and combines insurance coverage with Emergency Hotline Services. Please click the following link for a free quote or more information. Click Here (Currently Available For U.S. Departures Only)

IR Monday, 9MAY, 2016

American Airlines

From: San Diego CA, USA To: Dallas/Ft Worth TX, USA

Stops: Nonstop Seats: 05D

Equipment: Airbus A321 Jet

DEPARTS SAN TERMINAL 2

Frequent Flyer Number: THELLA BOWENS

EXTRA LEG ROOM AISLE SEAT CONFIRMED

American Airlines Confirmation number is CIAROT

Saturday 14MAY 2016

American Airlines

Operated By; ENVOY AIR AS AMERICAN EAGLE

From: Dallas/Ft Worth TX, USA To: Houston Hobby TX, USA

Stops: Nonstop

Seats: 09D

Equipment: EMBRAER EMB 175

DEPARTS DFW TERMINAL B

Frequent Flyer Number: THELLA BOWENS

EXTRA LEG ROOM AISLE SEAT CONFIRMED

American Airlines Confirmation number is CIAROT

AIR Monday 16MAY 2016

American Airlines
Operated By: EXPRESSJET AS AMERICAN EAGLE

From: Houston Hobby TX, USA
To: Dallas/Ft Worth TX, USA



Duration: 1 hour(s) 12 minute(s)

Flight Number: 2788

Depart: 02:31 PM Arrive: 03:43 PM



Class: G-Coach/Economy

Miles: 1175 / 1880 KM

Duration: 2 hour(s) 54 minute(s)

Status: CONFIRMED

Flight Number: 3382

Status: CONFIRMED

Depart: 08:44 AM

Arrive: 09:56 AM

Flight Number: 0606

Depart: 12:50 PM

Arrive: 05:44 PM

MEAL: FOOD FOR PURCHASE



Class: N-Coach/Economy

Miles: 233 / 373 KM



Class: V-Coach/Economy

Stops: Nonstop

Duration: 1 hour(s) 12 minute(s)

Seats: 12A

Status: CONFIRMED

Equipment: ERJ-145 Jet

Frequent Flyer Number:

THELLA BOWENS

EXTRA LEG ROOM AISLE SEAT CONFIRMED American Airlines Confirmation number is CIAROT

Monday, 16MAY, 2016

Flight Number: 1214

Class: V-Coach/Economy

Miles: 233 / 373 KM

American Airlines

From: Dallas/Ft Worth TX, USA To: San Diego CA, USA

Stops: Nonstop

Seats: 13C

Equipment: 32B/AIR

Depart: 04:50 PM

Arrive: 06:01 PM

Duration: 3 hour(s) 11 minute(s)

Status: CONFIRMED

Miles: 1175 / 1880 KM

MEAL: FOOD FOR PURCHASE

ARRIVES SAN TERMINAL 2

Frequent Flyer Number: THELLA BOWENS

EXTRA LEG ROOM AISLE SEAT CONFIRMED American Airlines Confirmation number is CIAROT

THIS TICKET IS NON-REFUNDABLE AND MUST BE USED FOR THE FLIGHTS BOOKED. IF THE RESERVATION IS NOT USED OR CANCELLED BEFORE THE DEPARTURE OF YOUR FLIGHTS IT MAY HAVE NO VALUE. CONTACT TRAVELTRUST BEFORE YOUR OUTBOUND FLIGHT IF CHANGE IS NECESSARY. AMERICAN AIRLINES CONFIRMATION NUMBER - CIAROT FOR EMERGENCY SERVICE FROM UNITED STATES - 888-221-6043

Ticket/Invoice Information

Ticket for:

THELLA BOWENS

Date issued: 4/11/2016

Invoice Nbr: 5378364

Ticket Nbr: AA7767912203 Electronic Tkt: Yes Amount: 143.10

Base: 120,00 US Tax: 9,00 USD XT Tax: 14,10 USD

Ticket for:

THELLA BOWENS

Date issued: 4/11/2016

Invoice Nbr: 5378364

Ticket Nbr: AA7767912204 Electronic Tkt: Yes Amount: 138.10

Base: 115.35 US Tax: 8.65 USD XT Tax: 14.10 USD

Charged to: AX**********

Ticket for:

THELLA BOWENS

Date issued: 4/11/2016

invoice Nbr. 5378364

Ticket Nbr: AA7767912205 Electronic Tkt: Yes Amount: 262,60

Base: 223.26 US Tax: 16.74 USD XT Tax: 22,60 USD

Charged to: AX**********

Service fee:

THELLA BOWENS

Date issued:

4/11/2016

Document Nbr: XD0674721390

Amount: 30.00

Charged to:

AX********

Total Tickets: 543,80 Total Fees:

30.00

Total Amount: 573.80

Click here 24 hours in advance to obtain boarding passes:

American



HILTON AMERICAS-HOUSTON

1600 Lamar | Houston, Texas | 77010

T: 713 739 8000 | F: 713 739 8007

W: hilton.com

NAME AND ADDRESS:

BOWENS, THELLA

Х

HOUSTON TX 77010 UNITED STATES OF AMERICA

Room: Arrival Date: Departure Date: 8005/K1

5/14/2016 10:30:00 AM

5/16/2016

Adult/Child: Room Rate:

Rate Plan: HH# AL: Car:

Confirmation Number: 3229307706

5/16/2016

	BALANCE	CREDITS	CHARGES	REF. NO	(D)	DESCRIPTION	DATE
HIC HHO!			\$215.00 ¬	12069456	JRAIN	GUEST ROOM	5/14/2016
		\$251.55	\$12.90	12069456	JRAIN	STATE TAX 6,0%	5/14/2016
		HOLD DO	\$4.30	12069456	JRAIN	SPORTS AUTHORITY	5/14/2016
18)			TAX 2.0%	
y Jew Mia			\$19,35	12069456	JRAIN	CITY TAX 9.0%	5/14/2016
AEN THE		Subardian Sent Historic Emission Pillings St	\$215.00 🔨	12072536	JRAIN	GUEST ROOM	5/15/2016
		deact co	\$12.90 /	12072536	JRAIN	STATE TAX 6.0%	5/15/2016
		\$251.55	\$4,30 >	12072536	JRAIN	SPORTS AUTHORITY	5/15/2016
CON						TAX 2.0%	
			\$19.35	12072536	JRAIN	CITY TAX 9.0%	5/15/2016
		(\$503.10)	Start 1 h. sharked history because congruence among the	VN 12073244	JAVABROV		5/16/2016
(4	\$0.00					**BALANCE**	
14i							

Hilton

You have earned approximately 4300 Hilton HHonors points and approximately 430 Miles with American Airlines for this stay. Hilton HHonors(R) stays are posted within 72 hours of checkout. To check your

Thank you for choosing Hilton. You'll get more when you book directly with us - more destinations, more points, and more value. Book your next stay at hilton.com.









CARD MEMBER NAME

CARD MEMBER'S SIGNATURE

BOWENS, THELLA

ESTABLISHMENT NO. & LOCATION

ESTABLISHMENT AGREES TO TRANSMIT TO CARD HOLDER FOR PAYMENT

DATE OF CHARGE FOLIO NO./CHECK NO. 5/16/2016 1991556 A

AUTHORIZATION INITIAL 524841

PURCHASES & SERVICES

TAXES

TIPS & MISC.

TOTAL AMOUNT

-503.10

PAYMENT DUE UPON RECEIPT









MERCHANDISE AND/OR SERVICES PURCHASED ON THIS CARD SHALL NOT BE RESOLD OR RETURNED FOR A CASH REFUND.

RECEIPTS FOR AAAE ANNUAL CONFERENCE & POLICY REVIEW/ BOARD MEETINGS HOUSTON, TX

MAY 14-16, 2016 - THELLA F. BOWENS

5/15/16

Hearsay on the Green 1515 Dallas St. 832-377-3362

Server: Claire	05/15/2016
Table 202/10	8:29 PM
Guests: 1	60058
Short Ribs Caprese Salad	30.00
Subtotal	40.00
Tax	3.3 0
Total	43.30

Balance Due 43.30

Suggested Tip Amounts 20%= 8.00 18%= 7.20 15%= 6.00

www.hearsayhouston.com
Thank you!-- Like us on Facebook!

Hearsay on the Green 1515 Dallas St. 832-377-3362

Server: Claire DOB: 05/15/2016 08:35 PM 05/15/2016 Table 202/10 6/60058

SALE

Magnetic card present: BOWENS

THELLA F

Card Entry Method: S

Approval: 558550

Amount:

ያ ፈን ንስ

6291496

+ Tip; ____

100

= Total: _ \$\square\$

\$ 49.30

I agree to pay the above total amount according to the card issuer agreement.

,

AMOUNT

\$18.81



Category: Restaurant - Bar & Café

DATE DESCRIPTION

MAY16 2016 PAPPAS BBQ #019 0016 - HOUSTON, TX

Doing business as:
PAPPAS BBQ
7800 AIRPORT BLVD
C14
HOUSTON
TX
770814145

C14
HOUSTON
TX
770814145
UNITED STATES OF AMERICA (THE)
Additional information: 713-869-0151
Reference: 320161380604467694

Transaction Details
Description

FOOD/BEVERAGE

BBQ PLATE - NO ALCOHOL PURCHASED

SAN DIEGO COUNTY REGIONAL AIRPORT AUTHORITY

MISSING RECEIPT FORM

Employee/Department Head must complete form below.

Date of Purchase/Event:	5/16/2016	
Description of Item/Event:	Taxi - Hotel to Houston Hobby A	Airport
Vendor/Event Name:	Yellow Cab	
Dollar Amount:	\$33.00	
Reason for Missing Receipt:	Missing Receipt	

I hereby certify that the original	al receipt in question was lost or I	none was issued to me.
Thella A	Boulen	Dene 2016
Employee Signature		Date/
OXIVIA -		
Department Head Signature		Date

RECEIPTS FOR AAAE ANNUAL CONFERENCE & POLICY REVIEW/ **BOARD MEETINGS HOUSTON, TX MAY 14-16, 2016 - THELLA F. BOWENS**

ARAMARK @ GEORGE R BROWN CC STARBUCKS 864800015 STARBUCKS

3537

16MAY'16 7:42AM

RETAIL F BLUND BREWED T 2.15 SUBTOTAL 2.15 XAT PAYMENT CASH 5.00 CHANGE DUE 2.67 -864800015 Closed MAY16 07:42AM-

THANK YOU!

Peet's Coffee & Tea - Central Houston Hobby Airport 7800 Airport Blvd Houston, TX 77061 713-847-7338

250

Host: Fernando 250	ernando	
Barea: Counter 2		20351
Coffe of the Day Small	us.	2.05
Subtotal Tax		2.05 0.17
Dine In Total		2.22
Cash		2.22

Yelle	wo	Cab
Fare	Re	ceipt

Date 5-14-16
Received of
The Sum of \$33
Pick up location / h b b. N
Destination location Down from
Yellow Cab # 1462 Driver

For Guest Comments Please Email Peetshobby@latrelles.com Thank You!

--- Check Closed ---

AMERICAN ASSOCIATION



AIRPORT EXECUTIVES

AAAE DELIVERS SERVICE. INNOVATION. RESULTS.

CHAIR

JEFFREY A. MULDER, A.A.E.

DATE:

May 6, 2016

FIRST VICE CHAIR

CARL D. NEWMAN, A.A.E.

TO:

Thella Bowens

SECOND VICE CHAIR SCOTT A, BROCKMAN, A.A.E.

FROM:

Jacky Sher Raker, Executive Vice President, Meetings, Membership, Marketing and

Administration

SECRETARY /TREASURER JEANNE M. OLIVIER, A.A.B., ACE

RE:

88th Annual AAAE Conference & Exposition

RANDALL D. BERG, A.A.E.

PIRST PAST CHAIR

SECOND PAST CHAIR MARK P. BREWER, A.A.E.

BOARD OF DIRECTORS DANETTS M. BEWLEY, A.A.E. CHRISTOPHER U. BROWNE, A.A.E. KELLY L. CAMPBELL, A.A.E. JOHN K. DUVAL, A.A.E., ACE TIMOTHY J. EDWARDS, A.A.E. LUIS E. ELGUEZABAL, A.A.E. SARA A. FREESE, A.A.B. MARK E. GALE, A.A.B. Charles J. Goodwin, A.A.E. IBPPREY C. GRAY, A.A.E. MICHAEL J. LANDGUTH, A.A.E. SCOTT C. MALTA, A.A.E. MICHAEL J. OLSON, A.A.E.

ALFRED POLLARD, A.A.E. MARK SAPP ALVIN L. STUART, A.A.E. EDELANA C, VAN MARTER, A.A.E.

CHAPTER PHESIDENTS RICHARD CRIDER, A.A.E. LAWRENCE J. KRAUTER, A.A.B., AICP DAVIDS, LANTER, A.A.E. JUDITH W. OLMSTEAD, A.A.E. ANTONINO SAPONE, A.A.E. RICHARD L. SMITTL C.M.

POLICY REVIEW COMMITTEE IFTIKHAR AHMAD, P.E. BONNIE A. ALLIN, A.A.E. WILLIAM G. BARKHAUER, A.A.E. IAMES E. BENNETT, A.A.E. THOMAS L. BOSCO THELLA P. BOWENS PHILLIP N. BROWN, A.A.R. ROCHELLE L. CAMERON BRUCK E. CARTER, A.A.E. ALFONSO DENSON, A.A.E. MARIO C. DIAZ KEVIN A. DILLON, A.A.E. TIMOTHY M. DOLL, A.A.B. SEAN DONOHUE JAMES P. ELWOOD, A.A.E. DEBORAH FLINT KENT G. GEORGE, A.A.E. Gary L. Johnson, C.M. KEILY L. JOHNSON, A.A.B. PHILLIP E, JOHNSON, A.A.E. CHAD R. MAKOVSKY, C.M., ACB RONALD F, MATHIEU, C.M. ERIN M. O'DONNELL ROBERT P. OLISLAGERS, A.A.E. ELAINE ROBERTS, A.A.E. RICKY D. SMITH WALTER B. STRONG JR., A.A.E. MARK D. VANLOH, A.A.E. ROSEMARY A. VASSILIADIS ROBERT H. WIGINGTON

LAWRENCE J. KRAUTER, A.A.E., AICP JOHN E, PARROTT, A.A.E. MARSHALL B. STEVENS, A.A.E.

We are looking forward to seeing you in Houstoni Following is your hotel confirmation number and the updated schedule for your reference. Please read all information carefully to verify the details for the week.

Our records show you will be arriving on 5/14/2016 at 9:56 AM on AA3382, into HOU. You will be met at the gate by a Houston Airport System representative and taken to baggage claim. We have you returning on 5/16/2016 at 2:31 PM on AA2788.

William P. Hobby Airport is located approximately ten miles from the Hilton Americas Houston Hotel. A taxicab ride between William P. Hobby Airport and the Hilton Americas Houston Hotel costs approximately \$27 one way and the ride is approximately twenty minutes. Ensure to mention you want the Flat Rate when getting into the cab.

AAAE Board of Directors and PRC Luncheon

AAAE Board of Directors and PRC Meeting

Your confirmation number at the Hilton Americas Houston Hotel is 3229307706. Hilton Americas Houston Hotel is located at 1600 Lamar Street, Houston, TX, phone (713) 739-8000.

Saturday, May 14

12 - 12:45 p.m.

Room 340 - Level 3 George R. Brown

Convention Center

12:45 - 4:45 p.m.

Room 342 - Level 3 George R. Brown

Convention Center

6:15 - 9:15 p.m.

88th Annual AAAE Leadership Dinner Space Center Houston Hosted by Houston Airport System

*Buses will load from the lobby of the Hilton

Americas Houston at 5:30 p.m.

Sunday, May 15

12 - 12:45 p.m.

Room 340 - Level 3

George R. Brown

Convention Center

12:45 - 4:30 p.m.

Room 342 - Level 3

George R. Brown

Convention Center

Top 100 Airport CEO Leadership Focus Lunch

Top 100 Airport CEO Leadership Focus Meeting

Agenda is attached

PRESIDENT & CRO TODD J. HAUPTLI

THE BARCLAY BUILDING | 601 MADISON STREET | ALEXANDRIA, VA 22314 PHONE: 703.824.0504 | FAX: 703.820.1395 | WWW.AAAE,ORG

5 - 6:30 p.m.

Exhibit Hall E – Level 1 George R. Brown

Convention Center

Exhibit Hall Grand Opening and Corporate Appreciation

Reception

Monday, May 16

7:30 - 9:30 a.m. Room 342 - Level 3 George R. Brown

Convention Center

9:45 - 10:05 a.m.

Room 350A – Level 3 George R. Brown

Convention Center

Tuesday, May 17

7:30 - 9 a.m. Room 340B

Hilton

Informal Meet and Greet with AAAE Leaders -

Top 100 Airport CEO Leadership Focus

(Breakfast will be served at 7:30 a.m.)

David McCullough

Breakfast for AAAE Leaders

Hosted by Airport Consultants Council (ACC)

9:45 - 10:15 a.m.

Room 350A - Level 3

George R. Brown Convention Center

Informal Meet and Greet with AAAE Leaders -

Peter Neffenger

Wednesday, May 18

2:45 – 3:15 p.m. Room 320B – Level 3

George R. Brown Convention Center AAAE Board of Directors and PRC Meeting


Sunday, May 15 - Wednesday, May 18

88th Annual AAAE Conference and Exposition

All conference events taking place Sunday, May 15 through Wednesday, May 18 including general sessions, concurrent sessions, breakfasts, lunches, the exposition, the airport tours departure, the final banquet and dessert reception, will take place at the George R. Brown Convention Center.

Houston temperatures are in the upper-80s during the day and low 70's in the evenings. Dress is business casual for all meetings, Dress for Wednesday night's banquet is business attire.

If you are aware of changes to your travel schedule, call Erin O'Connor at (703) 797-2543 or email erin.oconnor@aaae.org or call me at (703) 801-5180 or email jacky.sherraker@aaae.org. In addition, if there is anything that we can do to make your stay more pleasant, please let us know. See you in Houston!





Top 100 Airport CEO Leadership Focus Agenda

SUNDAY, MAY 15

12:00 - 12:45 p.m.

Luncheon

12:45 - 1:00 p.m.

Welcome and Introductions

Todd Hauptli, President & CEO, AAAE

1:00 - 2:30 p.m.

Leadership Lecture: "Lessons Learned" with Mark Reis and Kent George, A.A.E.



Former Managing Director, Aviation Division of the Seattle-Tacoma International Airport (Sea-Tac) Mark Reis and former Director of Aviation of the Fort Lauderdale-Hollywood International Airport Kent George, A.A.E., will discuss the challenges they have faced in their careers, the leadership lessons they have learned along the way, and the advice they have for you and other CEOs. We intend

to have a facilitated discussion to make the conversation entertaining, informative, and thought-provoking.

2:30 - 3:00 p.m.

Networking Break

3:00 - 4:30 p.m.

Industry Metrics and Big Policy Issues Confronting Airport CEOs with Dr. Stephen Van Beek, Vice President, ICF International



5:00 - 6:30 p.m.

Exhibit Hall Grand Opening and Corporate Appreciation Reception

MONDAY, MAY 16 7:30 – 8:00 a.m.

Continental Breakfast

8:00 - 8:45 a.m.

Presentation & Discussion with Vicki Bryan, Senior High Yield Analyst, Gimme Credit
Vicki will give a presentation and lead a discussion on the current



Vicki will give a presentation and lead a discussion on the current financial condition of several of the individual airlines and the industry at large. Given the current shareholder unrest with United Airlines and the management changes at Delta taking place in May, this will be a very informative and provocative session.

8:45 - 9:15 a.m.

Presentation & Discussion with Daniel Domeracki, Senior Vice President for Government and Industry Relations, Schlumberger



Houston is the home of many of the largest energy companies in the world. Daniel will lead a discussion on the outlook for energy prices and how this may impact the travel industry.

9:15 - 9:30 a.m.

Airport CEO Leadership Focus Wrap-Up

9:45 - 10:05 a.m.

Meet and Greet with David McCullough, New York Times Bestselling Author of The Wright Brothers



10:15 - 11:00 a.m.

88th Annual AAAE Conference & Exposition Official Conference Opening Ceremonies

11:00 a.m. - 12:00 p.m.

General Session I:

David McCullough, New York Times Bestselling Author of The Wright Brothers

SAN DIEGO COUNTY REGIONAL AIRPORT AUTHORITY TRAVEL EXPENSE REPORT

		(To be con	npleted within	1 30 days 1	from trave	i return d	ate)				
TRAVELE	:R:	Thella F. Bowens	DEPT, NAME & NO Executive Office/I				ice/BU 6	.,,,,,,,,,,,,,,,,,,,,,,,,,,,,,,,,,,,,,,			
DEPARTU	JRE DATE:	5/23/2016	RETUR	N DATE:		5/25/2016		REPOR	RT DUE:	6/	/24/16
DESTINAT	TION:	Washington, DC	•				1140				
and appro	vals, Please	hority Travel and Lodging Expense Reil e attach all required supporting docume e explained in the space provided below	ntation. All rec	olicy, Artic eipts must	le 3, Part 3 be detailed	.4, Section d, (credit d	n 3.40, out ard receip	tlining appr ts do not p	opriate rel Provide sut	mbursable ficient deta	expenses ail). Any
			Authority Expenses		Employee Expenses						
			(Prepaid by	SUNDAY	MONDAY	TUESDAY	WEDNESDAY	THURSDAY	FRIDAY	BATURDAY	
Ala Fana F			Authority)		5/23/16	5/24/16	5/25/16				TOTALS
		(attach copy of itinerary w/charges) ride copy of flyer/registration expenses)	\$680.20								0.00
Rental Car		ине сору от пуетледізітаціоп өхрепзез)	 		ļ	· · · · · · · · · · · · · · · · · · ·			-		0.00
Gas and C							· · · · · · · · · · · · · · · · · · ·		·		0.00
Garage/Pa					*****			ļ			0.00
	ttach mileag	e form*									0.00
		re (include tips pd.)*		<u> </u>	<u> </u>	8.93	20,95				29.88
Hotel*					443.69	443,69					887.38
Telephone	, Internet and	d Fax*	***************************************								0.00
Laundry*											0.00
		(maids,bellhop,other hotel srvs.)									0.00
Meals (Include	Breakfas	st*			ļ	20.00					46.00
tips pd.)	Lunch*	10.77.1.17.11.17.11.17.11.17.11.17.11.17.11.17.11.17.17				43.85					43.85
,,,,,,	Dinner*				26.17	80.10				<u> </u>	106.27
Alaakalis	Other Me	eais" ursable expense		Ballonson.		News and All	145-5-324-595	and the second	ne de la lacella de la	38 V 7 (5 8)	0.00
Hospitality		ursabie expense		3340	5V(0)3544	21962 S.S.A.	16/23/24/17/	M. Seller	#100 Tips (2)	140 - 2048 N.	0.00
Miscellane						<u> </u>	ļ	 	····		0.00
MISSORATIO	ous.			<u> </u>			 			-	0.00
		VV-10-A 1-20 A 1		1	1		 			 	0.00
*Provide a	ietalled recei	lpts								-	0.00
		Total Expenses prepaid by Authority	680.20	0.00	469.86	596.57	46.95	0,00	0,00	0.00	1,113.38
Explanatio	n:				Total Exp	enses Pre	paid by A	uthority			680,20
							urred by E				
		•			(including cash advances)						1,113.38
					Grand T	•					1,793.58
								y of Authority	rck)		
					<u></u>	·····	pald by Au	****			680.20
1Give nam	es and busine Check Reques	ess affiliations of any persons whose meals t	were paid by trav	eler,	1		itive amoui gative amo	,			1,113,38
		payable to SDCRAA							ina even if	the amoun	
					1 ,					······································	
1											
ras trave	Her or admir	nistrator acknowledge that I have re	ao, understar	nd and ag	ree to Aut	nority po	licies 3.4	0 - Travel	and Lod	ging Expe	;nse
regnoneib	sement Poli	icy ⁴ and 3.30 - Business Expense R er certify that this report of travel ex	eimbursemer	nt Policy":	and that a	ny purch:	ases/clair	ns that ar	e not allo	wed will b	e my
responsit	Travel a	nd Lodging Expense Reimbursement P	penses were olicy 3.40	incurred i	n connect ' Business	ion with c Expense	πιсιαι Aut Reimburs	mority bus ement Poli	ov 3.30	a is true a	ing correct.
Prepared 6		1 1 66	Kim Ayers		<u> </u>	- Literatura	1 (011)	Ext.:	<u> </u>	2447	7
1 1 1 1 1 1 1 1 1 1 1 1 1 1 1 1 1 1 1							Q,				
Traveler Signature: Date: J. M. W. Date: J. M. W. Date: J. M. W. M. Date: J. M. W. W. M. Date: J. M. W. W. M. W. W. M. W. W. M. W. W. M. W. M. W. M. W. W. M. W.						<u></u>					
Approved	Ву:						-	Date:	<u>/</u>	·····	
AUTHORI	ITY CLERK	CERTIFICATION ON BEHALF OF EX	ECUTIVE CO	MMITTEE	(To be c	ertified if	and by Pr	esident/CF	O Gen C	ounsel. or	Chief Auditor)
1		The state of the s									
(Please lea	ive blank. Wr	ncever clerk's the meeting will insert their n	ame and ((tle.)	_nercoy ce	əriny matti	no quouill	oritwas ap	proved by	HIG EXECU	1110 CO(()()	nittee at its
71 onus blee	ak and wa will	meeting.									
/reave big)	ıv ¤ıın M⊕ M∭	Insert the meeting date.)									

Failure to attach required documentation will result in the delay of processing reimbursement. If you have any questions, please see your department Administrative Assistant or call Accounting at ext. 2806.

SAN DIEGO COUNTY REGIONAL AIRPORT AUTHORITY OUT-OF-TOWN TRAVEL REQUEST

GENERAL INSTRUCTIONS:

A. All travel requests must conform to applicable provisions of Policies 3.30 and 3.40.

B. Personnel traveling at Authority expense shall, consistent with the provisions of Policies 3.30 and 3.40, use the most economical means available to affect the travel.

1. TRAVELER					Dept: 6	
	Board Member	President/CEO	[Ge	n. Counsel		Chief Auditor
Position:	All other Authority	omployage (dage not	roduíro evec	utive commit	tee administr	ator approval)
0 DATE OF I	-	PLANNED DATE C				/ 5/25/16
	REQUEST: <u>5/6/16</u>					
	ΓΙΟΝS/PURPOSE (Provi s necessary):	de detailed explanat				
Destination	on: Washington, DC		Purpose: M Branch Office		CBP and oth	er Executive
Explanati	on:	and the second s				
	'ED OUT-OF-TOWN TR RANSPORTATION COS					
•	AIRFARE			\$	700.00	
•	OTHER TRANSPORT	ATION (Taxi, Train,	Car Rental)	\$ \$ \$	100.00 850.00	
	ODGING IEALS			\$	200.00	
	EMINAR AND CONFER	ENCE FEES		\$		
	NTERTAINMENT (If app					
F. O	THER INCIDENTAL EXI		r	<u>\$</u> \$	50.00 1900.00	
	TOTAL PROJECTE	J IRAVEL EXPENS	E.	P	1800.00	
CERTIFICA	ATION BY TRAVEL	ER By my signature	below, I cert	ify that the a	bove listed o	ut-of-town travel and
associated ex	kpenses conform/to the	Authority's, Policies 3	<u>30</u> and <u>3,40</u>	and are reas	sonable and	directly related to the
Authority's bu Travelers Si	usiness.	Mowe!			oate: 616	up 2016
CERTIFICA	ATION BY ADMINIS	TRATOR (Where	Administrat	or is the Exe	cutive Comn	nittee, the Authority
	ture is required).					
By my signat	ture below, I certify the fo	ollowing:				
1. I hav	e conscientiously review	ed the above out-of-	town travel n	equest and t	he details pro	ovided on the reverse.
2. The	concerned out-of-town tr	avel and all identified	l expenses a	re necessar	y for the adv	ancement of the
Auth	ority's business and reas	sonable in compariso	n to the antic	cipated bene	fit to the Auti	nority.
	concerned out-of-town tr ority's Policies <u>3,30</u> and		a expenses d	omorm to tri	e requiremer	its and intention
Administra	tor's Signature:	•			Date:	
<u>AUTHORI</u>	TY CLERK CERTIFI					TTEE
1 JON	A. Russell A	wthority C	hers.	hereby certi	fy that this d	ocument was approved
by the Exec	utive Committee at its	(Leave blank and we wi	l insert the mee	me ting date.)	eeting.	

33 TRAVELTRUST

Traveltrust Corporation 374 North Coast Hwy 101, Sulte F Encinitas, CA 92024 Phone: (760) 635-1700



Friday, 6MAY 2016 06:18 PM EDT

Passengers: THELLA BOWENS (06)

Agency Reference Number: RTKPGU

Click here to view your current itinerary or ETIcket receipt on-line: tripcase.com

American Airlines Confirmation RTKPGU

Please review your Itinerary and report any discrepancies to Traveltrust within 24hrs of receipt Be sure to visit www.traveltrust.com for additional travel information

You are a valued client and we want to do everything possible to make your trip enjoyable and worry free. Because the unexpected can occur, we offer the Travel Insured Plan. It has excellent benefits and combines insurance coverage with Emergency Hotline Services. Please click the following link for a free quote or more information. <u>Click Here</u> (Currently Available For U.S. Departures Only)

Monday 23MAY 2016

American Airlines

From: San Diego CA, USA
To: Dallas/Ft Worth TX, USA

Stops: Nonstop Seats: 05D

Equipment: Airbus A321 Jet DEPARTS SAN TERMINAL 2

Frequent Flyer Number:

EXTRA LEG ROOM AISLE SEAT CONFIRMED

American Airlines Confirmation number is RTKPGU

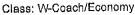
Depart: 12:50 PM Arrive: 05:44 PM

Flight Number: 0606

Duration: 2 hour(s) 54 minute(s)

Status: CONFIRMED

MEAL: FOOD FOR PURCHASE



Miles: 1175 / 1880 KM

AIR

Monday 23MAY 2016

American Airlines

From: Dallas/Ft Worth TX, USA
To: Washington Reagan Natl DC, USA

Stops: Nonstop Seats: 08D

Equipment: Boeing 737-800 Jet ARRIVES DCA TERMINAL C Frequent Flyer Number:

EXTRA LEG ROOM AISLE SEAT CONFIRMED

American Airlines Confirmation number is RTKPGU



Flight Number: 2293 Depart: 08;10 PM

Arrive: 11:59 PM

Duration: 2 hour(s) 49 minute(s) Status: CONFIRMED

MEAL: FOOD FOR PURCHASE



Miles: 1177 / 1883 KM



Wednesday, 25MAY-2016

American Airlines
From: Washington Reagan Natl DC, USA

To: Dallas/Ft Worth TX, USA

Stops: Nonstop Seats: 09D



Flight Number: 1033

Depart: 11:49 AM Arrive: 02:20 PM

Duration; 3 hour(s) 31 minute(s)

Status: CONFIRMED



Class: Q-Coach/Economy

Miles: 1177 / 1883 KM

Equipment: 32B/AIR

MEAL: FOOD FOR PURCHASE

DEPARTS DCA TERMINAL C

Frequent Flyer Number:

EXTRA LEG ROOM AISLE SEAT CONFIRMED

American Airlines Confirmation number is RTKPGU

Wednesday 25MAY 2016

American Airlines

To: San Diego CA, USA

From: Dallas/Ft Worth TX, USA

Stops: Nonstop

Seats: 14C

Equipment: 32B/AIR

ARRIVES SAN TERMINAL 2 Frequent Flyer Number: ¶

AISLE SEAT CONFIRMED

American Airlines Confirmation number is RTKPGU

Flight Number: 1194

Depart: 03:15 PM Arrive: 04:23 PM

Duration: 3 hour(s) 8 minute(s)

Status: CONFIRMED

MEAL: FOOD FOR PURCHASE

Class: W-Coach/Economy

Miles: 1175 / 1880 KM

THIS TICKET IS NON-REFUNDABLE AND MUST BE USED FOR THE FLIGHTS BOOKED, IF THE RESERVATION IS NOT USED OR CANCELLED BEFORE THE DEPARTURE OF YOUR FLIGHTS IT MAY HAVE NO VALUE, CONTACT TRAVELTRUST BEFORE YOUR OUTBOUND FLIGHT IF CHANGE IS NECESSARY. AMERICAN AIRLINES CONFIRMATION NUMBER - RTKPGU FOR EMERGENCY SERVICE FROM UNITED STATES - 888-221-6043

Ticket/Invoice Information

Ticket for: THELLA BOWENS

Invoice Nbr: 5381698 Date issued: 5/6/2016

Ticket Nbr: AA7775515625 Electronic Tkt: Yes Amount: 650.20

Base: 562.78 US Tax: 42.22 USD XT Tax: 45.20 USD

Charged to: AX***********

Service fee: THELLA BOWENS

Date issued: 5/6/2016

Document Nbr: XD0675855155 30.00 'Amount:

AX******** Charged to:

> Total Tickets: 650.20 Total Fees: 30.00

> Total Amount: 680.20

Click here 24 hours in advance to obtain boarding passes:

American

Click here to review Baggage policies and guidelines:

American

TSA Guldance- a government issued photo ld is needed for checkin.

Please allow minimum 3 hour check-in for International flights and 2 hours for Domestic.

For Additional security information visit www.tsa.gov.

Thank you for choosing Traveltrusti

Our Business Hours are 1am-5:30pm Pacific Monday - Friday.

Saturday from 9am-1pm Pacific.

For EMERGENCY AFTERHOURS assistance in the US, please call 888-221-6043 and use VIP Code SJE72,

You can also use the Direct Dial Number 682-233-1914 or the collect number 682-647-0061.

Each call is billable at a minimum \$25.00.



MS. Thella Bowens PO Box 82776 San Diego, CA 92138 CA

INFORMATION INVOICE

Room No.: 0614 Arrival: 05-23-16 Departure: 05-25-16 Page: 1 of 1

Folio No: Cashier:

Date	Description	Charges Credits
05-23-16	Room Charge	370.00)
05-23-16	Room Tax Sales	53.65 (4443 (9
05-23-16	Hotel Fee 2	17.50
05-23-16	Hotel Fee Tax Sales	0.54
05-24-16	Zentan Breakfast	20.00 - Receipt attented
05-24-16	Room Charge	370.00 7
05-24-16	Room Tax Sales	53.65 L 1643-69
05-24-16	Hotel Fee 2	17.50 (
05-24-16	Hotel Fee Tax Sales	2.54
05-25-16	Zentan Breakfast	26.00 - Revert allach
05=25-16	Honor Bar Food	A TO DO
05-25-16	Honor Bar State Tax	0.40
05-25-16	American Express	937,78
	XXXX 01/21	
		Balance 0.00

5/23/16

APPADEAU SEAFOOD KITCHEN

Pappadeaux Seaford Kidden (607) 2610 International Pkwy (DFW) Dallas, Tx 75261 (972) 615-3508

117b-2 Table 91 #Party 1 TZA L SVrCk: 0 18:51 05/23/16 NE IN

. 1ed Calamari Appetizer 14,99 1 Baked Potato 5.49

> Sub Total: 20,48 Tax: 1.69

Sub Total: 22.17

05/23 19:19 TOTAL: 22.17

******************* * Suggested gratuity for parties of 8 or more is not mandatory. You are free to increase, reduce, or eliminate gratuity.

0417-2 Server: MARITZA L Rec:364 05/23/16 19:21, Swiped T: 91 Term: 4

Pappadeaux #35 . 4 10 International Pkwy 72)615-3508 :1::RCHANT #: 67071730196

RD TYPE ACCOUNT NUMBER ERICAN EXPRES XXXXXXXXXXXX me: THELLA F BOWENS : TRANSACTION APPROVED THORIZATION #: 546416 ference: 0523010200417 TRANS TYPE: Credit Card SALE

CHECK: 22.17

TIP:

4.00 26 .17 TOTAL:

5/24/16

THE WILLARD INTERCONTINENTAL CAFE DU PARC WASHINGTON, DC USA		THE WILLA	RD INTERCONTINENTAL AFE DU PARC
2015 Duc 1	;	WASHI	NGTON, DC USA
1 1 1 /4 565 1 MAY24'16 12:27PM		CHECK: TABLE: SERVER:	cafeduparc.com 5651 111/4 2015 Duc
1 Crab Cake Apt 20.00 1 Iced Tea 3.50 1 Pot de Creme 10.00 Subtotal 33.50 Food Tax 3.35 Payment Due, \$36.85		DATE: CARD TYPE: ACCT #: EXP DATE; AUTH CODE:	MAY24'16 1:31PM American Express XXXXXXXXXXXXXXXXXXXXXXXXXXXXXXXXXXX
Gratuity:		SUBTOTAL:	36.85
Total:		Gratuity:	7,00
Guest Name:			_
Room Number:		Total:	43.85
Signature:	•	Cus	tomer Signature
CAFE DU PARC RESERVATION FOR PRIVATE EVENTS OR LARGE PARTY PLEASE CALL AT 202-942-7000	į	I agree to p	pay the total amount ding to card issuer

5/24/16

Zentan Restaurant 1155 14th Street, NW Washington, DC 20005

149 Tyler H	
Tb1 14/2 Chk 3 May24'16	
Dining Ir 1 Side Sm Salmon 1 Fruit Salad	9.00 6.00
Food Tax 10:43AM Total	15,00 1,50 16,5 Q
T1p:	351
Total:	\$ 20.00
Room #:	den very filmfurmendam) Ammyon formad for held 1 . A. 160°C 150°C 150°C 1666°C 40
Print Name:	-autor dualitate/autorope alogo. (Il impresse pressess)
Signature: Thank you for joi	ning us

ALLIED CAB WASHINGTON, DC (202) 269-1100 PLATE# H77476 PVIN B968

TRX: 3133215

AMEX

APRV: 546257

START TIME

05/24/16 18:26

END TIME

5/24/16 18:31

DIST: 0.8 MI

FARE: \$5.68

EXTRAS: \$1,25

TIP: \$2.00

TOTAL: \$8,93

VEHICLE: 0075

DRIVER: 296

COMPLAINTS CALL (202) 645 6018

5/24/16



Tosca 1112 F STREET, N.W. Washington, DC 20004 Tel. 202,367,1990 Server 13 TEAM#3 Order 8900 05/24/16 7:39 PM TABLE 43:1 Cust. 1 *************************************

*** TABLE SERVICE ***

The state of the s	
1 GR. DOVER SOLE	48.00
1 MIXED GELATO	10,00
0.33 SIDE SPINACH PINE NUTS	3.00

Taxable: 95.00-61.00

Sub-total: 95.00 61.00 Sales Tax: 8,50 6.10

Total Due: 104.5067.10 13.00

-- Private dining space available

-- Please inquire at (202) 367-1990

-- Visit www.toscadc.com

Thank You !!!!

************* Customer Copy ***************

> Tosca 1112 F STREET, N.W. Washington,, DC 20004 202,367,1990

Date:

05/24/16

Time: Server:

7:41 PM 13. TEAM#3

Order: Description:

438900 Table 43:1

Card Type:

AMEX

Card No: Expires: XXXXXXXXXXX

Appr Code:

XX/XX 513627

Purchases: \$ 104.50 67.10

Tip:

13.00

Total:

I agree to pay the above total amount according to the card issuer agreement.

5/25/16

DIAL CAB (202) 832-4444

DRIVER COPY CARD RECEIPT MLD: 4080368830 TID: P285635695 DR. ID: 00078209 CAB#: F968 DATE: 05/25/2016 ST. TIME: 10:16 END TIME: 10:30 PASS#1 :#9157 9011201 DIST.: 5.70 MI RATE 1 FARE: \$ 16,21 EXTRA: \$ 1.00 SURCH.: \$ 0.25 TIP: \$ 3.49 TOTAL: \$ 20,95 CARD#: **** AUTH#: 803152 ENTRY METHOD: CONTACT CHIP AID:A00000002501 APPL, NAME: AMERICAN EXPRESS ATC: AC: 032416FF2F0075CE

Zentan Restaurant 1155 14th Street, NW Washington, DC 20005

149 Tyler H	
Tbl 15/1 Chk 3690 May25'16 09:38AM	Сэt
Dining In 1 Coffee 1 Farm Fresh Eggs Scrambled BACON CHEESE EGG	5.00 9.00
Special Prep 1 Fruit Salad	6.00
Food Tax 09:54AM Total 2	20.00 2,00 2.00
lip:	4.00
Total:	4.00
Room #;	
Print Name:	office de consession of paper to the balance
Signature: Thank you for joining us	ran d Palest St. Abbrevia i Annaya Sanjasay

MARK BURCHYETT

SAN DIEGO COUNTY REGIONAL AIRPORT AUTHORITY TRAVEL EXPENSE REPORT

(To be completed within 30 days from travel return date)

man pro. g v rum		·	npleted within	•			•				
TRAVELE	***************************************	Mark Burchyett				1E & NO.		Ch	ief Audito	r - 016	
DEPART	URE DATE:	5/21/2016	5/21/2016 RETURN DATE :			5/25/2016 REPORT DUE : 6/24/			24/16		
DESTINA		Austin, Texas - Association of Local									
and appro	ovals. Please	ority Travel and Lodging Expense Rel attach all required supporting docume explained in the space provided below	ntation. All rece	olicy, Article elpts must i	e 3, Part 3 be detailed	.4, Section d, (credit c	n 3.40, out ard recelpi	lining appr ts do not p	opriate reli Provide suf	mbursable ficient deta	expenses iil). Any
			Authority Expenses		Employee Expenses						
		(Prepaid by Authority)	SUNDAY 5/22/16	MONDAY 5/23/16	TUESDAY 5/24/16	WEDNESDAY 5/25/16	THURSDAY	FRIDAY	SATURDAY 5/21/16	TOTALS	
		(attach copy of itinerary w/charges)	322,96		·						00,0
F	~~~~~~~~~~~~~~~~~~~~~~~~~~~~~~~~~~~~~	de copy of flyer/registration expenses)	450.00			·					0.00
Rental Ca				52.40	52.40	52.40	52.37			52.40	261.97
Gas and (9.40				9.40
Garage/Pa	^~~~~~~~~~~~~~~~~~~~~~~~~~~~~~~~~~~~~	c 4		22.00	22.00	22,00				22.00	88.00
	attach mileage	e (include tips pd.)*						***************************************			0.00
Hotel*	JI SHUWA FAIR	: (Iriciade tips pa.)		157.07	157.07	157.07				157.07	0.00 628.28
	e, Internet and	Fav*		107.07	137.07	107,07				137.07	0.00
Laundry*	a, mariot and	T CA			·····					1	0.00
	parately paid (r	maids,bellhop,other hotel srvs.)					4,00			4.00	8.00
Meals	Breakfast			1.89		***************************************	22.42				24.31
(include	Lunch*		***************************************								0.00
tips pd.)	Dinner*			31.84	25.86	20.08				17.53	95.31
	Other Me	als*		***************************************	***************************************	7.80	***************************************	***************************************			7.80
Alcohol is	a non-reimbu	rsable expense				100					
Hospitality	y ¹ *		1 1 1								0.00
Miscellan	eous: Baggag	je Fees									0.00
											0.00
							<u> </u>				0.00
*Provide	detailed receip										0.00
	·	Total Expenses prepaid by Authority	772.96	265.20	257.33	259,35	88.19	0.00	0.00	253.00	1,123.07
Explanation	on:				Total Exp	enses Pre	paid by Au	uthority			772.96
					Total Expenses Incurred by Employee						
						g cash adv	ances)				1,123.07
					Grand T			·		*****************	1,896.03
							e (attach cop		y ck)		
							paid by Au				772.96
¹Give nar	mes and busines	ss affiliations of any persons whose meals	were paid by trav	eler.	Due Traveler (positive amount) ²					4 400 07	
riepare	citeck Kednest	: payable to SDCRAA			Due Authority (negative amount) ³ 1,123. Note: Send this report to Accounting even if the amount is \$0.					1,123.07	
L					1 ,	.ole. Sella	una report	io Accoun	any even n	are amou	**************************************
		istrator acknowledge that I have re									
Reimbur	sement Polic	cy ⁴ and 3.30 - Business Expense R	teimbursemer	nt Policy ⁵ a	and that a	iny purch	ases/clair	ns that ar	e not allo	wed will b	e my
responsibility. I further certify that this report of travel expenses were incurred in connection with official Authority business and is true and correct. Travel and Lodging Expense Reimbursement Policy 3.40 Business Expense Reimbursement Policy 3.30											
Prepared By: //s v/K // BUVC // PT Ext.: 2435					35						
Traveler Signature: Date: 6/2/16					······································						
Approved By: Date:											
AUTHOR	RITY CLERK (CERTIFICATION ON BEHALF OF EX	ECUTIVE CO	MMITTEE	(To be a	ertified if	used by Pr	esident/CI	EO, Gen. C	ounsel, or	Chief Auditor)
١,		oever clerk's the meeting will insert their r			~						nittee at its
(Leave bla	ank and we will	meeting. Insert the meeting date.)									
		ed documentation will result in the dela	y of processing	g reimburse	ement. If v	you have a	any auest	ions, pleas	se see		

your department Administrative Assistant or call Accounting at ext. 2806.

\\airport.lan\DATADFS\\secureglobal\\intranet\Forms\Accounting\Travel-Out of Town\Travel Expense Report (eff 2-9-10)

Traveltrust

Phone: 1-760-635-1700

Electronic Invoice

Prepared For:

BURCHYETT/MARK A

Ref:

DEPT 16

SALES PERSON

INVOICE NUMBER

INVOICE ISSUE DATE

RECORD LOCATOR

CUSTOMER NUMBER

GM

5372915

23 Feb 2016

IGJASO

0000SDCRAA

Client Address

SAN DIEGO COUNTY REG AIRPORT AUTHORITY

PO BOX 82776

SAN DIEGO CA 92138-2776

Notes

YOUR CONFIRMATION IS ** R S 6 C U 7 **

DATE: Sat, May 21

Flight: SOUTHWEST AIRLINES 2935

From

SAN DIEGO, CA AUSTIN, TX

Departs Arrives

10:35am 3:20pm

Type

Stop(s)

Departure Terminal

Duration

2hr(s) 45min(s) **BOEING 737-700**

JET

Non Stop

Class Meal

Economy

DATE: Wed, May 25

Hight: SOUTHWEST AIRLINES 3079

From To

AUSTIN, TX

Departs

12:50pm

ST LOUIS INTL, MO

Arrives Arrival Terminal 2:45pm

1hr(s) 55min(s)

Class

Economy

2

Duration Type

BOEING 737-700

JET

Meal

Stop(s)

Non Stop

DATE: Mon, Nov 21

Others

AUSTIN

THANK YOU FOR YOUR BUSINESS

Ticket Information

Ticket Number

WN 2185862627

Passenger

BURCHYETT M

AX XXXXXXXXXX

Billed to:

USD

* 292.96

Service Fee

XD 0672731965

Billed to: Passenger

BURCHYETT MARK A AX XXXXXXXXXXXXXX

USD

* 30.00

SubTotal

USD 322.96

Net Credit Card Billing

* USD 322.96

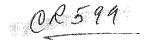
Total Amount Due

USD 0.00

ITINERARY NOTES:
THIS TICKET IS NON-REFUNDABLE.
SOUTHWEST AIRLINES CONFIRMATION NUMBER - RS6CU7
FOR EMERGENCY SERVICE FROM UNITED STATES - 888-221-6043

The carriage of certain hazardous materials, like aerosofs, fireworks, and flammable liquids, aboard the aircraft is forbidden. If you do not understand these restrictions, further information may be obtained from your airline.

Your travel arranger provides the information contained in this document. If you have any questions about the content, please contact your travel arranger. For Credit Card Service fees, please see eTicket receipt for total charges.





INVOICE

Thursday, February 11, 2016 Invoice No: 904

Bill To:

San Diego County Regional Airport Authority Attn: Mark Burchyett Office of the Chief Auditor P.O. Box 82776 San Diego, CA 92138-2776

Member Number: 1624

Remit Payment To: ALGA 449 Lewis Hargett Circle, Suite 290 Lexington, KY 40503

Federal Tax ID Number: 23-2539807

DESCRIPTION	UNIT PRICE	QTY	AMOUNT
Event Registration Primary: Mark Burchyett - All Days	\$500.00	1	\$500.00
Event Registration Tracks/Sessions: Day 1 Concurrent Sessions: 9:50 - 10:40 for day: 1 - \$0.00	\$0.00	1	\$0.00
Event Registration Tracks/Sessions: Day 1 Concurrent Sessions: 10:50 - 11:40 for day: 5 - \$0.00	\$0.00	1	\$0.00
Event Registration Tracks/Sessions: Day 1 Concurrent Sessions: 12:30 - 1:20 for day: 9 - \$0.00	\$0.00	1	\$0.00
Event Registration Tracks/Sessions: Day 1 Concurrent Sessions: 1:30 - 2:20 for day: 10 - \$0.00	\$0.00	1	\$0.00
Event Registration Tracks/Sessions: Day 1 Concurrent Sessions: 2:40 - 3:30 for day: 15 - \$0.00	\$0.00	1	\$0.00
Event Registration Early Bird Discount: - (\$50.00)	(\$50.00)	1	(\$50.00)
Event Registration Tracks/Sessions: Day 1 Concurrent Sessions: 3:40 - 4:30 for day: 18 - \$0,00	\$0.00	1	\$0.00
Event Registration Tracks/Sessions: Day 2 Concurrent Sessions: 9:50 - 10:40 for day: 19 - \$0,00	\$0.00	1	\$0.00
Event Registration Tracks/Sessions: Day 2 Concurrent Sessions: 10:50 - 11:40 for day: 23 - \$0.00	\$0.00	1	\$0.00
Event Registration Tracks/Sessions: Day 2 Concurrent Sessions: 12:30 - 1:20 for day: 26 - \$0.00	\$0.00	1	\$0.00
Event Registration Tracks/Sessions: Day 2 Concurrent Sessions: 1:30 - 2:20 for day: 28 - \$0.00	\$0.00	1	\$0.00
Event Registration Tracks/Sessions: Day 2 Concurrent Sessions: 2:40 - 3:30 for day: 31 - \$0.00	\$0,00	1	\$0.00
TERMS: Due Upon Receipt			
		Subtotal	\$450.00
		Sales Tax	\$0.00
		Prior Payments	\$0.00

Notes:

Event:2016 ALGA Annual Conference Time:Monday, May 23, 2016 at 08:00 AM Location:701 East 11th Street Austin, TX, 78701 TOTAL DUE \$450.00

SAN DIEGO COUNTY REGIONAL AIRPORT AUTHORITY <u>OUT-OF-TOWN TRAVEL REQUEST</u>


GENERAL INSTRUCTIONS:

A. A	All travel	requests	must d	conform to	applicable	provisions	of Policies	3.30	and 3.40
------	------------	----------	--------	------------	------------	------------	-------------	------	----------

B. Personnel traveling at Authority expense shall, consistent with the provisions of Policies 3.30 and 3.40, use the most economical means available to affect the travel.

1. TRAVELER:	B. Amala D				pro.		
Travelers Name:	<u>Mark Burchyet</u> Board Member	······································	3um ~	~~~	Dept: _	016	* 4 ***
Position:	Soard Member	President/CEO	l Gen.	Counsel		Chief	Auditor
r /	All other Authority e	mployees (does not re	equire executi	ve committe	ee admin	istrator appro	val)
2. DATE OF REQUI	EST: <u>2/3/2016</u>	PLANNED DATE OF	DEPARTURE.	/RETURN:	5/21/2	016 / 5/2	25/2016
3. DESTINATIONS of paper as nece Destination:Aus Explanation:	ssary):	e detailed explanatio	on as to the pu				
 AIRF OTH B. LODGIN C. MEALS D. SEMINA E. ENTERT F. OTHER 	PORTATION COST FARE ER TRANSPORTA IG AR AND CONFERE FAINMENT (If appli INCIDENTAL EXPI	S: TION (Taxi, Train, C NCE FEES cable)	ar Rental) _ - - - - -	\$ \$ \$ \$ \$ \$ \$	400 280 540 200 450 100 1,970))))	
CERTIFICATION	N BY TRAVELE	R By my signature b	elow, I certify	that the ab	ove liste	d out-of-towr	n travel and
associated expense	s conform to the Au	ıthority's Policies <u>3.3</u>	<u>0</u> and <u>3.40</u> ar	nd are reaso	onable a	nd directly re	lated to the
Authority's business Travelers Signatur	and the second second	The state of the s	And the second s	. Da	ate:	2-/3//	6
CERTIFICATION	N BY ADMINIST	RATOR (Where A	Administrator	ie tho Evon	utivo Co	mmittaa tha	Authority
Clerk's signature is By my signature be 1. I have cons 2. The concern Authority's t 3. The concern	required). low, I certify the foll cientiously reviewe ned out-of-town trav ousiness and reaso	owing: d the above out-of-to vel and all identified e nable in comparison vel and all identified e	wn travel requexpenses are to the anticipa	uest and the necessary ated benefi	e details for the a t to the A	provided on dvancement Authority.	the reverse.
Administrator's Si	gnature:				Date);	party reserve to the state of t
AUTHORITY CL	ERK CERTIFIC	ATION ON BEH	ALF OF EX	ECUTIV	E COM	MITTEE	
(Please leave blank. W		Rssistant Outcome ing will insert their name a 2 - 8 - 1 Leave blank and we will in				document v	vas approved

2016 ALGA ANNUAL CONFERENCE





Presented by the Association of Local Government Auditors

May 23-24, 2016 | Austin, Texas | The Sheraton Austin Hotel at the Capitol

Saturday, May 21

8:30 a.m. - 5:00 p.m. ALGA BOARD MEETING

8:30 a.m. - 5:00 p.m.
PEER REVIEW COMMITTEE MEETING

Sunday, May 22

8;00 a,m. - 4:30 p,m.
PRE-CONFERENCE WORKSHOP

WS#1, Peer Review Workshop

Current and previous members of the Peer Review Committee will teach you how to prepare for and conduct peer reviews assessing compliance with Generally Accepted Government Auditing Standards issued by the Comptroller General of the United States. In addition to instruction on peer review preparation and performance, this popular workshop includes exercises and case studies to help participants gauge their own readiness for peer review participation. Two concurrent sessions of this workshop will be offered. Continental breakfast and lunch will be provided.

Paul Geib, Performance Audit Manager, Milwaukee Public Schools (WI)

Mike Edmonds. Retired

Stan Sewell, City Auditor, City of Chattanooga (TN)
Amanda Noble, Deputy City Auditor, City of Atlanta (GA)

8:00 a.m. - 12:00 p.m. PRE-CONFERENCE WORKSHOP

WS#2, Creating Graphs and Visuals 101

Our brains process images faster than text - all the more reason to use visuals in our audit reports to get the point across! In this workshop, you'll learn what makes graphs and visuals interesting and impactful as well as get hands-on experience creating them in Excel and Piktochart. Seating is limited, so sign up early! Participants should plan to bring a laptop. Continental breakfast will be provided.

Caroline Kirschner, Senior Auditor, City of Austin (TX)
Olga Ovcharenko, Quality Assurance Coordinator, City of
Austin (TX)

Justin Wiesenfeld, Piktochart

8:00 a.m. - 12:00 p.m. PRE-CONFERENCE WORKSHOP

V/5#3. Lean For Auditors: Introduction to Basic Lean & Kaizen Tools with Discussion of Auditor's Role Government agencies throughout the US are making efforts to introduce lean and Kaizen principles in the office. Over the past three years, the Washington State Auditor's Office has funded onsite Rapid Office Kaizen (ROK) training for cities and counties to plant seeds of process improvement, we will use a high energy, participatory simulation to show how some of the key lean tools work. As time allows, the discussion will extend to the role of auditor with lean process improvement. Seating is limited, so sign up early? Continental breakfast will be provided.

Tom Nosack, Senior Management Analyst, Clark County (WA)

1:00 - 5:00 p.m. PRE-CONFERENCE WORKSHOP

WS#4, Strong Team, Strong Shop: Activities You Can Use to Build an "A" Team

Office team building activities are a good way to improve communication, increase collaboration, and motivate employees. This workshop will give you an opportunity to experience various team building activities that you can use in your office. Seating is limited, so sign up early! Afternoon break will be provided.

Andrew Keegan, Supervising Senior Auditor, City of Austin (TX)

1:00 - 5:00 p.m. PRE-CONFERENCE WORKSHOP

WS#5. Emerging Issues in Government Auditing Given the magnitude and breadth of current and anticipated budget reductions, coupled with increasing citizen demands for tighter fiscal accountability, government at all levels is permanently changing. This requires the government auditing profession to reach deep for answers that go beyond strengthening controls or improving processes. This session will focus on Identifying and responding to critical emerging issues both within the auditing profession and the surrounding environment. Seating is limited, so sign up early! Afternoon break will be provided.

Stephen Morgan, President, Excellence in Government Accountability and Performance Practices

5:00 - 5:30 p.m WELCOME RECEPTION

Monday, May 23

7:00 - 8:00 a.m. BREAKFAST

8:00 - 8:45 a.m. WELCONE AND AWARDS

Kymber Waltmunson, County Auditor, King County (WA), and President of ALGA

Ben Thompson, Deputy County Auditor. King County (WA), and Chair of ALGA's Awards Committee

8:45 - 9:35 a.m. GENERAL SESSION

GS#1. In the Arena. Revisiting the Activist Auditor After 25 Years

Ed Wheat's article, 'The Activist Auditor: A New Player in State and Local Politics," published in *Public Administration Review* in 1991, was extremely controversial among auditors at the time. They were appalled at the thought of being seen as political players. Our speaker will re-examine this issue through the lens of his experience of the last 25 years, including serving as mayor of Kansas City. He will also consider the issue within the context of the evolution of ALGA, which was a tiny, new organization then, having been founded two years prior in 1989.

Mark Funkhouser, Ph. D. Publisher, GOVERNING Megazine

9:50 - 10:40 a.m.

CONCURRENT SESSIONS

CS#1. IT Vendor Management

Many entities will outsource a portion or all of their IT function to third parties, but this does not relieve their responsibilities. Hear items to consider when managing IT vendors to ensure that services paid for are received and that sensitive information is protected.

David Schroth, CISA, Managing Director, Design Compliance and Security, LLC

CS#2. Innovative Reporting

Are decision-makers and citizens praising your audit reports? Are you aware of innovative reporting formats and techniques being used in the audit world? Let's talk about the future of audit reporting and how it will affect you!

Ross Tate, Director of Internal Audit, Maricopa County (AZ) Peter Heineccius, Senior Management Auditor, King County (WA)

CS#3. FAST Audit to Go Edition

We're combining two new ALGA conference traditions into one: FAST, a five-minute presentation style with automatically advancing slides will be combined with Audits To Go, where presenters give a brief message about an interesting audit. This year, presenters will discuss audits on Lean, a courthouse fire, and department consolidation, among others.

Kevin Barthold, City Auditor, City of San Antonio (TX) Jennifer Foliard. Audit Manager, Milwaukee County Office of the Comptroller (WI)

Elise Garvey, Management Auditor, King County (WA)
Mike Taylor, Director of Internal Audit, Hanover County (VA)
Emily Jacobson, Communications Specialist, City of Denver (CO)

10:50 - 11:40 a.m.

CONCURRENT SESSIONS

CS#4. Wedicaid: Auditing in the Managed Care Era In FY 2013, Medicaid Fraud Control Units nationwide reported a total of 1,341 criminal convictions in cases involving Medicaid fraud and patient abuse and neglect, and criminal recoveries reached nearly \$1 billion. This session will examine key steps audit teams can take to be better equipped to work with government auditing agencies in their efforts to detect fraud, waste, and abuse in the Medicaid program.

Stuart Bowen, Inspector General, Texas Health & Human Services Commission

Darnell Dent, President and CEO, FirstCare Health Plans

OS#5. Not Bayonatting the Wounded: Achieving a Balanced Approach to the Internal Audit Function

As auditors we are often feared, loathed, and usually avoided like the plague. Effectively being both "internal" and "auditor" presents a unique set of challenges. This session will combine an overview of strategies for winning the trust and confidence of management with a roundtable discussion of what participants are doing

Eric Spivak County Auditor, Jackson County (OR)

CS#3. Reportably Cineral destables

Come to the chief audit executive (CAE) roundtable prepared to discuss your ideas and experiences with leading audit shops and hear lessons learned from other participants.

Kymber Waltmunson, County Auditor, King County (WA)

11:40 a.m. - 12:30 p.m. LUNCH

12:30 - 1:20 p.m.

CONCURRENT SESSIONS

CS#7. Reports and Certifications for Third-Party Assurance Third-party assurance certificates and reports can sometimes resemble alphabet soup SOC, ISO, AT, etc. Knowing the main aim of each, along with the right questions to ask, can go a long way in ensuring your enterprise is as secure as it should be.

Adam Fowler, Director, Design Compliance and Security, LLC

GS#8. Improving Group Decision Making Have you ever been on a team that just cannot seem to make good decisions? This session will focus on techniques to make better decisions when working in teams. We will discuss common decision-making mistakes teams make, how to avoid them, and how these techniques can apply to individuals as well.

Ben Thompson, Deputy County Auditor, King County (WA)

CS#9. Making a Difference: Measuring the Performance of Our Performance Audits

How do we know whether our recommendations are having an impact? Can we use empirical research to create outcome-based performance metrics for ourselves? We will share our experience in developing a practical framework to enhance our impact based on a data-supported understanding of how recommendations get implemented in King County, Washington.

Chelsea Lei, Management Auditor, King County (WA)

Peter Heinecolus Senior Management Auditor, King County (WA)

1:30 - 2:20 p.m. CONCURRENT SESSIONS

CS#10. Communicating Audit Results to Decision-Makers and the Public

ALGA member offices produce excellent audit reports, but making sure they impact decision-makers and the public remains challenging. This session will describe tools and techniques to help your audit results resonate with your audience, and better ensure that audit reports both inform the public and enhance decision-making. We'll propose that releasing an audit report is just the first step in making positive differences in our communities. If you are interested in enhancing the lasting impact of your audit reports, you won't want to miss this session!

Drummond Kahn, Director of Audit Services, City of Portland (OR)

CS#11. Using Control Salf-Assessment in the Audit Office Control Self-Assessment (CSA) is another tool for the audit office to use for assisting its organization to develop a better understanding of risks and a strong control environment. Because CSA is a non-audit service, it also has the potential to help build goodwill toward the audit function. This session covers the basics of CSA and offers a case study approach in how CSA can be deployed successfully

Chris Horton, Audit Manager, Fairfax County Public Schools (VA)



CS#12. Roundtable: Audit Impact

Come to the audit impact roundtable prepared to discuss your ideas and experiences with audit impact and hear lessons learned from other participants. Topics will be generated by attendees.

Peter Heinecclus. Senior Management Auditor, King County (WA) Chelsea Lef. Management Auditor, King County (WA)

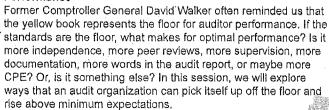
2:40 - 3:30 p.m. CONCURRENT SESSIONS

CS#13. SharePoint: A Solution for Managing Audits and Workpapers

A possible solution to managing audit work for the small to medium audit shop. This highly customizable workspace sharing solution is the bridge between a paper-based or semi-electronic audit system and the expensive audit management software system. We will show you the SharePoint site we've developed, how we use it to manage our audits and workpapers, and explain how it can work for you.

Mimi Nguyen, Senior Performance Auditor, City of Palo Alto (CA)

CS#14. Seyond GAS: Rising Above the Floor of Audit Performance



Jerome Heer, Director of Audits, County of Milwaukee (WI) Mike Taylor, Director of Internal Audit, Hanover County (VA)

CS#15. Creating a Great Office Culture

The #1 challenge facing organizations is employee engagement and culture, according to a 2015 report from Deloitte. This session will explain what organizational culture is, why it's important, and describe the ways Austin's Office of the City Auditor have made their office an even better place to work.

Jason Hadavi, Deputy City Auditor, City of Austin (TX) Andrew Keegan, Supervising Senior Auditor, City of Austin (TX)

3:40 - 4:30 p.m.
CONCURRENT SESSIONS

CS#16. How Audits Become Investigations

This session will use case studies to discuss how audits become investigations of fraud, waste, or abuse, and vice versa. We will highlight useful methods for proper evidence collection during audits and investigations to ensure a relevant and useful outcome. We will additionally discuss the City of Austin's fraud brainstorming processes that enable identification and reporting of potential fraud-related issues within the planning, fieldwork, and reporting stages of audits

Matt Clifton Senior Investigator Office of the City Auditor. Integrity Unit City of Ausin (TX) Nathan Wiebe. Chief of Investigations, Office of the City Auditor Integrity Unit. City of Ausin (TX)

CS#17, Knighton Award Winners (Part 1)
Hear from Knighton winners about their award-winning reports.

Hear from Knighton winners about their award-winning reports useful project approaches, and successful audit processes.

CS#18. So You Want to Survey? Yes/No

So you think you want to conduct a survey, but are not quite sure what things you should consider before embarking on this adventure? In this session, presenters discuss questions to ask and options to consider regarding surveys, along with a few case studies and useful tips.

Bob MacKay, Senior Management Auditor, City of Portland (OR) Harriet Richardson, City Auditor, City of Palo Alto (CA)

4:45 - 5:30 p.m. GENERAL SESSION

GS#2. Collaborating for Success: Leveraging Local Expertise This session will provide insight and examples of how the Texas Department of Transportation Audit and Compliance function engages local stakeholders and auditors to provide transparency and value when delivering audit results. This will include examples of establishing relationships, determining reliance on local audit professionals' work and communicating results.

Benito Ybarra, Chief Audit & Compliance Officer, Texas Department of Transportation

6:30 - 9:30 p.m. DINNER & ENTERTAINMENT AT SCHOLZ GARDEN

The stay May 2

7:00 - 8:00 p.m. BREAKFAST

8:00 - 8:50 a.m. BUSINESS MEETING

<u>8:50 - 9:40 a.m.</u> GENERAL SESSION

GS# 3. When No One Calls: Understanding Why Hotline Reporting Programs Fall

The mandates to have a hotline reporting program are numerous, overlapping and broad. From the U.S. based Federal Sentencing Guidelines and Sarbanes-Oxley Act to International guidelines posed by the European Union, Stock Exchanges and even the United Nations; reporting hotlines are deemed as a necessary and good business practices. Unfortunately, there is a huge difference between having a hotline reporting program and having an effective, trusted, hotline reporting program. How the program is designed, the experience level of the investigators, and how employees are treated can impact whether employees decide to come forward or not. This interactive presentation will explore the top 10 factors that lead to a lack of trust in hotline reporting programs, discuss how a lack of trust can impact the entire organization, and highlight opportunities where organizations can create trusted and effective hotline reporting programs.

Ryan C. Hubbs Senior Manager Fraud Investigation & Dispute Services, Ernst & Young LLP Houston TX

9:50 - 10:40 a.m.

CONCURRENT SESSIONS

CS#19. Writing Reader Friendly Audit Reports
The Oregon Secretary of State's Audits Division is trying to
write more engaging reports that connect with the public and
policymakers. Scott Learn, a performance auditor and former
newspaper reporter, will detail the division's efforts, using
examples from recent audit reports and emphasizing practical
solutions.

Scott Learn, Performance Auditor, Oregon Audits Division

CS#20. Scrum Project Management for Auditing Scrum, an incremental project management approach, focuses on the usability of its end products and the iterative process to create that end product. This session is intended to give attendees an introductory lesson and examples of using the Scrum framework to manage audit projects.

Elise Garvey, Management Auditor, King County (WA)

CS#21. Roundtable: Risk Assessment Come to the risk assessment roundtable prepared to discuss your ideas and experiences with risk assessment and hear lessons learned from other participants

Carmelina DiMondo, Director, Forensic Unit. Auditor General's Office. City of Toronto (ON)

10:50 a.m. - 11:40 p.m. CONCURRENT SESSIONS

CS#22. Hidden in Plain Sight: Investigating on the Internet Investigators need to bring to bear all the tools they can to gather information on suspects and possible fact witnesses. The internet and social media have become some of the most valuable powerful and productive tools there are for this.

Allan Bachman, Education Manager, Association of Certified Fraud Examiners

CS#23. Common ALGA Peer Review Pitfalls and How to Wold Them

Come learn about common findings identified during Yellow Book and Red Book peer reviews conducted by ALGA teams as well as the processes ALGA shops have developed to address these challenges.

Corrie Stokes, City Auditor, City of Austin (TX) Bill Greene, City Auditor, City of Phoenix (AZ)

CS=24. Roundtable: Construction

Come to the construction roundtable prepared to discuss your lideas and experiences with construction audits and oversight and hear lessons learned from other participants. Topics will be generated by attendees.

Alan Pennington, Senior Vice President, Matrix Consulting

11:40 a.m. - 12:30 p.m. UU/ION 12:30 - 1:20 p.m. CONCURRENT SESSIONS

CS#25. How Audit Shops Can Use Tableau for Analysis and Reporting

This session will provide examples from the experience of two audit shops using Tableau to conduct analysis and share results by creating modern graphics and providing web-based reports.

Elise Garvey, Management Auditor, King County (WA)
Annamarie McNiel, Senior Management Auditor, Multnomah
County (OR)

CS#26, Standards Update

When it comes to standards, there's always something changing. During this session, the GASB will provide an overview of key changes in government accounting and discuss future projects. Also, ALGA's Professional Issues Committee will highlight areas of the new Uniform Administrative Requirements for federal grants and common questions. Finally, the GAO will discuss their recent activities and share their perspective on the direction of government auditing standards.

Jan Sylvis, Vice Chair, Governmental Accounting Standards Board Representative, U.S. Government Accountability Office Sean Walker, Principal, CliftonLarsonAllen

CS#27. Roundtable: Managing From the Middle Without formal decision-making authority, experienced auditors face unique challenges in managing audit projects while also fulfilling a critical leadership role within an office. This roundtable will host a discussion to gather input from participants about how experienced audit staff can manage projects, foster and execute new initiatives, and mentor less experienced staff without a formal managerial role.

Rebecca Takahashi, Senior Performance Auditor, Office of the City Auditor, San Diego (CA)
Katie Houston, Assistant City Auditor, Office of the City Auditor, City of Austin (TX)

1:30 - 2:20 p.m.
CONCURRENT SESSIONS

CS#28. Pictures Worth a Thousand Words: Using Infographics to Drive Audit Messages

If pictures are worth a thousand words, it would really tighten up our audit reports to include some high-potency graphics. Join a technical expert from Piktochart, an online infographic tool, and an experienced user to get the inside scoop. We'll give tips and tools for developing effective infographics that could help you show processes, concepts, timelines, decision trees, technical information, and more. We'll also call out common pitfalls and how to avoid them.

Justin Anderson, Senior Management Auditor King County Auditor's Office (WA) Jacqueline Jensen, Piktochart

CS#29. The "Skata" In Trying to Deliver Audits Welcome to Liz and Pam's world of audit "skata" (loosely translated from Greek meaning "poop") – a large municipality, ever changing Audit Committee members, and the challenges of delivering more audits than ever before on time, on budget and full of quality insights. We will share different solutions and initiatives we've implemented to keep the "skata" under control and to drive continuous improvement in our audit team's processes.

Liz Ormsby, Deputy City Auditor, City of Calgary (AB) Pam Lewis, Deputy City Auditor, City of Calgary (AB)

CS#30, Knighton Award Winners (Part 2) Hear from Knighton winners about their award-winning reports, useful project approaches, and successful audit processes.

2:40 - 3:30 p.m. CONCURRENT SESSIONS

CS#31. Open Government is Accountable Government. The standard for government transparency has changed dramatically in the past few years. Simply posting financial documents is no longer enough — taxpayers are demanding more, be it in the form of downloadable datasets, new visual representations of information, or even simple bulleted lists of key figures. The Texas Comptroller's office seeks to evolve with the changing times with our new local transparency initiative, which recognizes local governments for going above and beyond previous standards for open government.

Hatey Wynn, Transparency Division Manager, Comptroller of Public Accounts (TX)

CS#32. Connecting the Left Brain and Right Brain: What Innovation and Performance can Offer One Another For the past few decades, governments at all levels have increasingly focused on managing and improving the performance of public programs-making them more efficient and more effective. More recently, cities like Austin have launched innovation efforts not only to improve what exists, but to do their work in new and better ways. These two areas are not unlike how we often talk about the human brain-one part focused on structure, logic, and analysis (performance); the other focused on free-flow, imagination, and intuition (innovation). And like the human brain, we in government need both of these not only to function, but to adapt in the face of complex challenges. In this session, the City of Austin's Innovation Office will share practices and stories of how the "hemispheres" of performance management and innovation can leverage what one another offers—all toward the common goal of making government better and more responsive to its people.

Daniel Honker, Innovation Office, City of Austin (TX)

CS480. Roundtable: Small Audit Shops Come to the small shop roundtable prepared to discuss your ideas and experiences with managing or working in a small shop and hear lessons learned from other participants.

Affend Sones, Oity Auditor, Orly of Corous Chasti (TX)

3:40 - 4:30 p.m. GENERAL SESSION

GS#4. A Demographic Snapshot of Austin: Sustained Explosive Growth, Profound Diversification, and Stubborn Socioeconomic Separations

Austin's demographic story continues to revolve around the three major themes of rapid, sustained job and population growth, profound diversification, and, stubborn socioeconomic separations. Leaders at Austin's City Hall are beginning to realize that being the fastest growing large city in the country year after year has become a bit of a dubious honor as this enormous growth drives and exacerbates our two biggest communitywide challenges. mobility and affordability.

Diversification of the urban region has gone way beyond demographics as Austin is now a far more economically, culturally and politically diverse community than it was twenty years ago. And yet, is Austin as integrated as it is diverse or is it as inclusive as it is tolerant? And finally, this analysis looks at other Texas cites and urban regions and attempts to put Austin's success as a place into perspective.

Ryan Robinson, City Demographer, City of Austin (TX)

4:45 p.m. ALGA BOARD MEETING

Wennesder, her &

8:00 a.m. - 4:00 p.m. POST-CONFERENCE WORKSHOP

WS#3. The GAO's Green Book: Internal Control Workshop How do you make sure bad things don't happen? Controls! In this workshop, learn how to define risks and apply controls to mitigate the risks without creating a burdensome bureaucracy. The class will work through a relevant case study based on the GAO's Standards for Internal Control in the Federal Government (the Green Book). The Green Book is based on the 2013 COSO model. Continental breakfast and lunch will be provided.

Leita Hart-Fanta, Audit Instructor and Founder of Yellobook-CPE com

8:00 a.m. - 12:00 p.m.
POST-CONFERENCE WORKSHOP

WS#7. Deception Detection: The Art of insightful interviewing In this session, our goal is to teach auditors how to identify signs of deception on the part of the interviewee. We will discuss techniques focused on observing and interpreting verbal, nonverbal, and paralinguistic communication. We will also cover indicative behaviors that range from cadence and word selection to posture and hand gestures. Finally, we will finish with recommendations on how to respond to interviewees who have displayed signs of deceptive communication. Continental breakfast will be provided.

Brian Molloy, Senior Investigator, City of Austin (TX). Mary Dory, Senior Auditor, City of Austin (TX).

Welcome to Shell 900 East Ave Austin Tx 78701

SHELL 900 EAST AVE AUSTIN, TX 78701 57545831802 85/25/2016 962574335 11:08:44 AM

PUMP# 5 REGULAR 4.478G PRICE/GAL \$2.099

FUEL TOTAL \$ 9,40

CREDIT \$ 9.40

XXXX XXXX XXX VISA AUTH # 02405C INV # 686692

Bonus Savings
Save \$8.25/gal! Join
Fuel Rewards today
at fuelrewards.com
Offer ends 6/5/15.
Terms and conditions
apply.

Diesel fuel contains up to 5% Biodiesel State diesel tax \$8.19 per gallon Please come again

THRIFTY RENT A C.	AR
AUSTIN, TX	512-530-6811
RA#	U60845002
RENTER	MARK A BURCHYETT
OUT	05/21/2016 03:46 PM
IN	05/25/2016 11:24 AM
UNIT#	95068-0957282 CLASS: FCAR
Miles OUT	2635
Miles IN	2734
Miles DRIVEN	99
FUEL OUT	k
FUEL IN	F
TOTAL CHARGES	261.97
RATE CHARGE	160 00
SURCHARGE	23.60
CUSTOMER FACILITY CHARGE	23 80
DROP TO AUSTIN	0.00
STATE RENTAL TAX	22 78
AP ACCESSIFEE	20 40
CITY RENTAL TAX	11 39
BILL TO	VI XXXX

This is your receipt
No other copies will be provided
Closed rental subject to final audit

CHECKED IN BY

Sheraton Austin 701 East 11th Street Austin, TX 78701 United States

Tel: 512-478-1111 Fax: 512-478-3700



Sheraton

Mark Burchyett 2722 Truxtun Rd San Diego, CA 92106 United States

Page Number Guest Number Folio ID 1 802985

A

21-MAY-16

25-MAY-16

16:38

Depart Date No. Of Guest

Arrive Date

2 810 15:22

Room Number Club Account

•

. . .

Tax Invoice

Tax ID :	46-5365229		
	stin 25-MAY-16	15:30 AUDREY	
Date	Reference	TALE SECTION AND A SECURITION OF THE SECTION OF THE	Charges (USD) Credits (USD)
21-MAY-16	ó)4	Room Charge	135,00
21-MAY-16	RT810	Hotel State Tax	8.10
21-MAY-16	RT810	Hotel City Tax	12.15
21-MAY-16	RT810	Parking Self - Overnight	22.00
21-MAY-16	RT810	Sales Tax	1.82
22-MAY-16	RT810	Room Charge	135,00
22-MAY-16	RT810	Hotel State Tax	8.10
22-MAY-16	RT810	Hotel City Tax	12.15
22-MAY-16	RT810	Parking Self - Overnight	22,00°
22-MAY-16	, RT810	Sales Tax	1.82
23-MAY-16	RT810 **	Room Charge	135.00
23-MAY-16	RT810	Hotel State Tax	8.10
23-MAY-16	RT810	Hotel City Tax	12.15
23-MAY-16	RT810	Parking Self - Overnight	∞ 22:00
23-MAY-16	RT810	Sales Tax	1.82
24-MAY-16	RT810	Room Charge	135.00
24-MAY-16	RT810	Hotel State Tax	8.10
24-MAY-16	RT810	Hotel City Tax	12.15

Continued on the next page

Sheraton Austin 701 East 11th Street Austin, TX 78701 United States

Tel: 512-478-1111 Fax: 512-478-3700



Sheraton'

Mark Burchyett 2722 Truxtun Rd

San Diego, CA 92106

United States

Page Number Guest Number

Folio ID Arrive Date Depart Date

21-MAY-16

2

802985

22.00

1.82

16:38 25-MAY-16

15:22

Charges (USD) Credits (USD)

No. Of Guest Room Number Club Account

2 810

24-MAY-16 24-MAY-16

25-MAY-16

RT810

Date Reference Description

Parking Self - Overnight

Sales Tax

RT810 Visa

For Authorization Purpose Only

XXXXX

Date Code Authorized

21-MAY-16 04766C 783

Approve EMV Receipt for VI

TC:345D71F637FA3AA5 TVR:0080008000 AID:A0000000031010

Application Label: CHASE VISA

** Total

*** Balance

716.28

-716.28

~716.28

0.00

With more than 70 destinations worldwide. Sheraton Resorts help you reboot, recharge and get the most out of your stay. Relax, play and experience what the world has to offer. Book your next vacation at www.sheraton.com/resorts

Continued on the next page

Sheraton Austin 701 East 11th Street Austin, TX 78701 United States

Tel: 512-478-1111 Fax: 512-478-3700

Sheraton

Mark Burchyett 2722 Truxtun Rd San Diego, CA 92106 United States

Page Number Guest Number Folio ID

3 : 802985 ;

: A : 21-MAY-16

16:38

Arrive Date Depart Date
No. Of Guest

: 25-MAY-16

15:22

Room Number Club Account

2 810

Tell us about your stay, www.sheraton.com/reviews

Thank you for choosing the Sheraton Austin Hotel at the Capitol. Be our fan on Facebook & follow us on www.twitter.com/sheratonaustin!



\$ 13.49 X 8.390 Tax \$1.12 Tax 13.49 14.68 14.68 7.1 \$17.53

Pelons/508 5:2-243-7874 LIKE us on Facebook@PelonsAustin 802 Red Biver

Server: Mando 06:09 PM Table 330/1 008: 05/21/2016 05/21/2016 6/60023

SALF

VICA

6291470

Card WAXXXXXXXX
Magnetic card present busicHVETT MARK
Card Entry Method: S

Approval 1 086690

Amount:

¢ 20 21

+ Tio

6-

= Total: 35.2/

I agree to pay the above lotal amount according to the card issuer agreement.

No. of the second secon

Visit PelonsTexMex.com Happy Hour M-= 2pm - 7pm May We Suggest

(18%): \$ 4.86 (20%): \$ 5.40 (25%): \$ 6.75

Pelons Tex-Mex Cantina
508 Tequila House
'IKE us on Facebook@PelonsAustin
Visit us at PelonsAustin.com
Hoppy Hour M-F 2pm - 7pm
Late Nite Happy Hour M-F 10pm - Close

Thanks* Come again.

PELONS

Pelons/508 512-243-7874 LIKE us on Facebook@PelonsAustin 802 Red River

Gerver: Corina	05/21/2016
Table 330/1	6:03 PM
Suests: 0	60023
- Grilled Zucchini	13, 19
Combo Cachillada	
Subtotal	26. 98
Jax	2.23
Total	29. 21
Balance Due	29. 21

Vicit PelonsTexMex.com Happy Hour M-= 2pm - 7pm May We Suggest

(18%): \$ 4.86 (20%): \$ 5.40 (25%): \$ 6.75 P. Terry's 1.75 X.083 Tox X.15 1.75 \$1.89 Rowing First

\$24.50
24.50
24.50
26.53
717209

The Roaring Fork (512) 583-0000 701 Congress Austin, TX 78701

05/22/2015 Server: Joseph Table 42/1 6:35 PM 40003 Guests: 2 Ided Tea (2 @2.50) 5.00 Bacon Wrapped Pork Tender (2 @22.0 44.00 Subtotal 49.00 Tax 4.04 53.04 Total

Ba**lance Due**

53.04

Please join us for Happy Hour in the Lounge 4pm to 7pm every day!!

WENTER BY'S

515 Congress Ave. Austin, TX 78701

128 Cecilia

The same and the same same same same same same same sam	. We had the total this car was the side for call that we are this total this will also are
DINE IN	
1-EGG-BURGER-	1.75
-SAUSAGE	0.85
REGULAR	
1 EGG BURGER	1.75
REGULAR	
BACON	0.85
XXXXXXXXXX	
VISA	5.63
Subtotal	5.20
Tax	0.43
Payment	5.63

The Roaring Fork (512) 583-0000 701 Congress Austin, TX 78701

Thank You for dining with us!

Order number 10

Server: Joseph 06:35 PM Table 42/1 05/22/20 to 05/22/20 to 4/40063

SALE

TISA Card #XXXXXXXXXXXXXX 4194306

Magnetic card present: BURCHYETT MARK

Card Entry Method: S

Approval: 08065C

Amount:

\$ 53.04

+ Tip

= Total: _

64.04

I agree to pay the above total amount according to the card issuer agreement.

Y'all come back soon!

801 Red River

Server: Lucias Table 13/1 Guests: 11 Reprint #. 1	05/23/2016 5:58 PM 20056
Colle's Minor (2 %18.95) Toed Tea	33,90 2,95
Subtotal Tax	36.85 3.04
Total	39 .89
Balance Due	39.89

Suggested tip amounts provided for your convenience (20%) = 7.37(18%) = 6.63(15%) = 5.53

801 Red River

Server: Lucias 05:59 PM Table 13/1

DOB: 05/23/2016 05/23/2016 2/20056

SALE

VISA

2097206

Card #XXXXXXXXXXX

Magnetic card present: BURCHYETT MARK

Card Entry Method: S

Approval: 001960

Amount: \$ 39.89

+ Tip: 2

= Total: 46.89

I agree to pay the above total amount according to the card issuer agreement.

Suggested tip amounts provided for your convenience

(20%) = 7.37(18%) = 6.63

(15%) = 5.53

Thanks! Come again.

\$15.45 X .083 Tax 1.28 15.45 16.73 7.10 20 % 526.08

ASEC Comesions Tr.

The Ossis

Scryer: Kevic Table 192/1 Suesty: I	3:54 PN 3:54 PN 80014
AGED TEA (2 03.50) Dinner Burger MEDIUM	
# Smerican Chr Unnar Person Chick T	
Complete Subtotal	The second secon
4 Items	
Subtotal	79 177 4 87 - 1 2 2 2 2 2
Tax Tax	2,70
Total Tex	0.00
For all	38.05
8 alonne Due	The State of

For parties of 7 or more, an 18% gratuity bas been added. Please feel free to raise, lawer or ramove based on your service experience. Thank you! The Sasis

8330 Commanche Tra

Server	: Kgvin
Jestos	Pä
Table	19271

05/24/2514 05/24/2514 05/24/2514

SALE

Wisa Cars Bayananaa 5291474

Dard MXXXXXXXXX Magnetic card present: BURCHYEIT MARK Card Entry Method: S

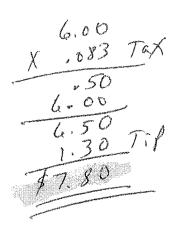
Approval: 054400

Amount: \$ 35.05 - Tip: 8-- 46.05

l agree to pay the shove total amount according to the card issues agreesent.

for parties of 7 or more, and 18% gretuity has been added. Flease feel free to raise. lower or remove based on your service experience. Thank you' The Oasis

Merchant Copy



THE DRISKILL 1886 CAFE (512) 439-1234

502 ADAM						
CHK 1322 MAY24 16 7:12PM						
DINING						
1 Cinnamon Roll 6.00 1 Danish Cream Chz 4.50						
FOOD SALES 10.50 *TAX 0.87 TOTAL DUE \$11.37						
Tip:						
Total:						
Room:						
Name:						
Signature:						
Earn or Redeem Points for Dining Gold Passport#: Last Name: Offer code(s): Redemption Eligible; 11.37 USD						
*Not point earning eligible. #Not point redemption eligible.						
GRATUITY INCL. FOR PARTIES OF 6 OR MORE						

THE DRISKILL 1886 CAFE 604 Brazos Street Austin, TX 78701 (512) 439-1234 CHECK: 1322 SERVER: 502 ADAM MAY24'16 DATE: 7:15PM CARD TYPE: VISA \$ ACCT #: XXXXXXXXXX EXP DATE: XX/XXAUTH CODE: 051140 000000000000VN59 052416191504 MARK BURCHYETT

SUBTOTAL: 11.37

TIP: 2.50

TOTAL: /3.87

SIGNATURE: 2.50

I agree to pay the above total amount according to cardholder agreement.

\$17.25 X .083 TeX 1.43 17.25 18.68 3.74 Tip 20%

Sheraton Austin Capitol

701 E 11th Street Austin, TX 78701

Contact: (512) 478-1111 930790021 Maria v.

Crik 35134	23
5/25/2016 8:43	AM
2 2 Eggs Your Way № 14.00	0 28,00
1 Reg Coffee	3,25
Subtutal Sales Tax Food Tax Taxton Tax	\$31.25 \$0.27 \$2.31

FOR ROOM CHARGES ONLY

LOW MOON CUMMOTO ONE!
GRATUITY:
TOTAL:
ROUM #
PRINT NAME
SIGNATURE Thank you for dining with us!!!

Sheraton Austin Capitol

701 E 11th Street Austin, TX 78701

Contact: (512)-478-1111 5/25/2016 9:09 AM

theck: 33334

Server: 930790021 Maria V.

Card Type: Visa

Acct Num: *******

Auth Code: 075120

Amount:

\$33.83

Gratuity:__

Grand Total:_

40.83

Cardmember agrees to pay the Grand Total

accordance with agreement governing use of such card.

Thank you, please come visit with us again!!!

BRETON K. LOBNER

SAN DIEGO COUNTY REGIONAL AIRPORT AUTHORITY TRAVEL EXPENSE REPORT

(To be completed within 30 days from travel return date)

TRAVELE	ER:	Breton Lobner		D	EPT. NAM	IE & NO.		G	eneral Co	unsel	
DEPART	JRE DATE:	5/3/2016	RETURI	N DATE:		5/7/2016		REPOR	T DUE:	6/	/6/16
DESTINA	TION: F	Portland, OR				**********					
and appro	vals. Please atta	v Travel and Lodging Expense Re ich all required supporting docum valained in the space provided belo	entation. All rece ow.	olicy, Articli elpts must :	e 3, Part 3. be detalled	4, Sectlor I, (oredit c	i 3.40, outl ard receipt	Ining appr s do not p	opriate rei rovide suf	nbursable ficient deta	expenses II). Any
	0.0	Authority Expenses		Employee Expenses							
			(Prepaid by	SUNDAY	YACINOM	TUESDAY	WEDNESDAY	THURSDAY	FRIDAY	SATURDAY	, , , , , , , , , , , , , , , , , , , ,
Air Fore	Pallroad Pus (ette	nch copy of llinerary w/charges)	Authority) 253.46			5/3/16	5/4/16	5/5/16	5/6/16	5/7/16	TOTALS 0.00
		opy of flyer/registration expenses)	825.00		-11.11.11.11.11.11						0,00
Rental Ca		opy or hybinegistiation expensesy	020,00	,,,,,,,,,,,,,,,,,,,,,,,,,,,,,,,,,,,,							0.00
Gas and											0.00
Garage/P											0.00
PERSONAL PROPERTY AND ADDRESS OF THE PERSON ADDRESS OF THE PERSON AND ADDRESS OF THE PERSON ADDRESS OF THE PERSON ADDRESS OF THE PERSON ADDRESS OF T	attach mileage for	m*		i		***************************************					0,00
	or Shuttle Fare (in			-,,,,-		2.50			.,		2.50
Hotel*	1777	and the second of the second o				308.67	296.56	296.45	296.56		1,198.24
	e, Internet and Fax	X*									0.00
Laundry*											0,00
The same of the sa		ds,bellhop,other hotel srvs.)				2.00			2.00		4.00
Meals	Breakfast*	**************************************		<u> </u>							0,00
(include tips pd.)	Lunch*					12.30		13.80			26,10
upa pa.,	Dinner*					71.40	40.00	59.00	54,99	ļ	225.39
and the state of t	Other Meals*		TANAHAN SIRAT MATURA	Notes the second	36541474600s	7 (U. 20 a de const.)	MANY STANKS	ESCHILLER		324 E 32 - 1	0.00
		de exporçe	19.57.25	W (42							0.00
Hospitality	·····						,	6.75			0.00 6.75
Miscellan Baggage		1			···		<u> </u>	0,10	<u></u>	· · · · · · · · · · · · · · · · · · ·	0.00
Dayyaye	166	I II I I I I I I I I I I I I I I I I I	- 51								0,00
*Provide	detailed receipts		200	 	 				1		0.00
141		otal Expenses prepaid by Authori		0,00	0.00	396.87	336.56	376.00	353.55	0.00	1,462.98
Esmlanati		341 32 341		1.67	Total Eve	one on Dro	paid by Au	thorthy			1,078,46
Explanation	on:						by Emplo				1,010,-10
						cash adv		,,,,,			1,462.98
					Grand Ti	rip Total					2,541.44
					Less Cas	h Advano	attach.cop	y of Authority	/ ck)		
ł							pald by Au				1,078.46
1Give ner	nes and business a	ffiliations of any persons whose meals	s were paid by trav	eler,			itive amoui				
² Prepare	Check Request Personal check paya	• •	• •				gative amo		Una avan ii	the amoun	1,462.98
Augus b	orabital chock paya	DIO TO ODOKAM			1 ^	1010: 50110	ans report	to Account	any even a	UIO AINOUN	ι 13 ψυ,
		ator acknowledge that I have i		_							
Reimbur	sement Policy⁴ a	and 3.30 - Business Expense	Reimbursemer	nt Policy ⁵ a	and that a	ny purch	ases/clain	ns that ar	e not allo	wed will b	e my
responsi	bility. I further o	ertify that this report of travel of control of travel of the control of the cont	expenses were	incurred i	n connect ′ Business	ion with c	official Aut	hority bus	siness and	d is true a	ind correct.
		odding Exhellae Maillibhlaetheitr	FOICY 5,40		Dusiness	Expense	//elitibuls		<u> </u>	. 0.40	. a
Prepared	Prepared By: Kendy Rios Ext.; x242:					4					
Traveler S	Signature:	neep	-	***			-	Date:		5-18	-16
Approved	Ву:					 	-	Date:	***************************************		,,,,,,,,,,,,,,,,,,,,,,,,,,,,,,,,,,,,,,
AUTHOR	ITY CLERK CER	RTIFICATION ON BEHALF OF E	XECUTIVE CO	<u>MMI</u> TTEE	(To be ¢	ertified if	used by Pr	esident/CE	EO, Gen. C	ounsel, or	Chief Auditor)
1.					_					itive Comm	
(Please le	ave blank. Whoeve	er clerk's the meeting will insert theli	name and title.)		•						
(Leave bla	nnk and we will inse	meeting. ert the meeting date.)									
•		locumentation will result in the de	lav of omnaeeln	a rolmhure	ement If s	ou have :	any quaeti	lons nlass	982 98		

your department Administrative Assistant or call Accounting at ext. 2806.

SAN DIEGO COUNTY REGIONAL AIRPORT AUTHORITY OUT-OF-TOWN TRAVEL REQUEST

A. All travel requests must conform to applicable provisions of Policies 3.30 and 3.40.

GENERAL INSTRUCTIONS:

I. TRAVELER; Travelers Name:	,				
LICIADIDID MAINE:	Breton K. Lo	oner		Dept: 15	5
Position: ,	oard Member	∏ President/CEO	図 Gen. Counsel		☐ Chief Auditor
∫ [™] AI	l other Authority e	mployees (does not requir	e executive committee	e administrator	rapproval)
. DATE OF REQUE	ST: <u>1-13-2016</u>	PLANNED DATE OF D	EPARTURE/RETURN	N: <u>6/3/2016</u>	/ 5/7/16
of paper as neces Destination: Port Explanation: Leg	sary): land, OR		as to the purpose of urpose; 2016 Legal	·	•
•					
• AIRF/ • OTHE B. LODGING C. MEALS D. SEMINAF E. ENTERT/ F. OTHER II	ORTATION COS ARE PR TRANSPORT AND CONFER ANMENT (If app NOIDENTAL EX	STS; "ATION (Taxi, Train, Car ENCE FEES bilcable)	\$ Rental) \$ \$ \$ \$ \$ \$ \$ \$ \$ \$ \$ \$ \$ \$ \$ \$ \$ \$ \$	400,00 0.00 1100,00 150,00 826,00	
ERTIFICATION	BY TRAVEL	ER By my signatu re bel	low. I certify that the	above listed o	out-of-town travel a
21-11 11 12/21 12/14		Authority's Policies 3.30			
ssociated expenses		A Brown			
issociated expenses Authority's business.	CK	the Att	-	Date:	-23-16
associated expenses Authority's business. Travelers Signature	- B	TRAIOR (Where As	***************************************	a control	
Authority's business. Travelers Signature CERTIFICATION Clerk's signature is re By my signature belo 1. I have conso 2. The concerne Authority's be 3. The concerne	BY ADMINIS equired). bw, I certify the feientiously reviewed out-of-town trusiness and reased out-o	ed the above out-of-tow avel and all identified ex conable in comparison to avel and all identified ex	dministrator is the Ex on travel request and openses are necessa on the anticipated ben	the details pr ary for the adv effit to the Aut the requiremen	mittee, the Authority footided on the reversancement of the thority.
Authority's business. Travelers Signature CERTIFICATION Clerk's signature is re By my signature belo 1. I have conso 2. The concerne Authority's be 3. The concerne Authority's Pe Administrator's Signature of the concerners of the concern	BY ADMINIS equired). bw, I certify the felentiously review ed out-of-town trusiness and reas ed out-of-town in olicles 3.30 and nature:	oilowing: ed the above out-of-tow avel and all identified ex conable in comparison to avel and all identified ex	ministrator is the Ex in travel request and spenses are necessa the anticipated ben spenses conform to t	the details pr ary for the adv lefit to the Aut the requirement	rovided on the reversancement of the thority. Into and intent of

TRAVELTRUST

Traveltrust Corporation 374 North Coast Hwy 101, Suite F Encinitas, CA 92024 Phone: (760) 635-1700

ADD TO OUTLOOK

Wednesday, 13APR 2016 07:24 PM EDT Passengers: BRETON LOBNER (19) Agency Reference Number: NRWWDZ

Click here to view your current Itinerary or ETicket receipt on-line: tripcase.com

Southwest Airlines Confirmation 9ZB5DU

Please review your itinerary and report any discrepancies to Traveltrust within 24hrs of receipt Be sure to visit www.traveltrust.com for additional travel information

You are a valued client and we want to do everything possible to make your trip enjoyable and worry free. Because the unexpected can occur, we offer the Travel Insured Plan. It has excellent benefits and combines insurance coverage with Emergency Hotline Services, Please click the following link for a free quote or more information. Click Here (Currently Available For U.S. Departures Only)

AIR

Tuesday, 3MAY 2016

Southwest Airlines

From: San Diego CA, USA To: Portland OR, USA

Stops: 1

Sacramento CA, USA

Equipment: Boeing 737-700 Jet **DEPARTS SAN TERMINAL 1**

FREQUENT FLYER NUMBER

Southwest Airlines Confirmation number is 9ZB5DU

AIR

Saturday, 7MAY 2016

Southwest Airlines

From: Portland OR, USA To: San Diego CA, USA

Stops: Nonstop

Equipment: Boeing 737-700 Jet ARRIVES SAN TERMINAL 1

FREQUENT FLYER NUMBER

Southwest Airlines Confirmation number is 9ZB5DU

Flight Number: 1981 Depart: 11:50 AM

Arrive: 03:15 PM

Duration: 2 hour(s) 55 minute(s)

Status: CONFIRMED

Miles: 947 / 1515 KM

Class: T-Coach/Economy

Flight Number: 0622

Depart: 02:15 PM Arrive: 04:40 PM

Duration; 2 hour(s) 25 minute(s)

Status: CONFIRMED

Miles: 934 / 1494 KM

Class: S-Coach/Economy

A PORTION OF THIS TRIP MAY BE REFUNDABLE, PLEASE RETURN UNUSED PORTIONS TO TRAVELTRUST FOR POSSIBLE REFUND. SOUTHWEST AIRLINES CONFIRMATION NUMBER - 9ZB5DU FOR EMERGENCY SERVICE FROM UNITED STATES - 888-221-6043

Ticket/Invoice Information

Ticket for:

BRETON LOBNER

Ticket Nbr: WN2401258716 Electronic Tkt: No Amount: 223.46

Base: 177.92 Tax: 45.54

Charged to: AX***********

Service fee: BRETON LOBNER

Date issued: 4/13/2016 Document Nbr: XD0674859423

Amount: 30.00

Charged to: AX**********

Total Tickets: 223,46
Total Fees: 30,00
Total Amount: 253,46

Click here 24 hours in advance to obtain boarding passes: SOUTHWEST

Click here to review Baggage policies and guidelines: <u>SOUTHWEST</u>

TSA Guidance- a government issued photo id is needed for checkin. Please allow minimum 3 hour check-in for international flights and 2 hours for Domestic. For Additional security information visit www.tsa.gov.

Thank you for choosing Traveltrusti

Our Business Hours are 1am-5:30pm Pacific Monday - Friday.

Saturday from 9am-1pm Pacific.

For EMERGENCY AFTERHOURS assistance in the US, please call 888-221-6043 and use VIP Code SJE72.

You can also use the Direct Dial Number 682-233-1914 or the collect number 682-647-0061.

Each call is billable at a minimum \$25,00.

The Nines 525 SW Morrison Portland, OR 97204 United States

Tel; 503-222-9996 Fax; 503-222-9997

Breton Lobner 120 29TH PL

MANHATTAN BCH, CA 90266-2026

United States

Page Number : 1
Guest Number : 661954
Folio ID : A

Arrive Date : 03-MAY-16 16:38
Depart Date : 07-MAY-16 11:17

THE NINES HOTEL

No. Of Guest : 1 Room Number : 810

Club Account : SPG

Tax invoice

Tax ID ;

20-4185118

The Nines 07-MAY-16 11:17 SUZARAN

1110 111100 07	1117 (1 10 11111)			
Pate	Reference	Description:		Credits (USD)
03-MAY-16	5160	Urban Farmer	10,00	
03-MAY-16	5160	Urban Farmer	2,00	
03-MAY-16	RT810	Room Charge	259.00	
03-MAY-16	RT810	Lodging Tax	32.38	
03-MAY-16	RT810	Portland Tourism Assessment	5.18	
04-MAY-16	RT810	Room Charge	259.00	
04-MAY-16	RT810	Lodging Tax	32.38	
04-MAY-16	RT810	Portland Tourism Assessment	5,18	
05-MAY-16	RT810	Room Charge	259,00	
05-MAY-16	RT810	Lodging Tax	32,38	
05-MAY-16	RT810	Portland Tourism Assessment	5.18	
06-MAY-16	RT810	Room Charge	259.00	
06-MAY-16	RT810	Lodging Tax	32.38	
06-MAY-16	RT810	Portland Tourism Assessment	5.18	
07-MAY-16	AX	American Express-8586		-1198.24
		11 M		

For Authorization Purpose Only

Date Code

Authorized

Continued on the next page

The Nines 525 SW Morrison Portland, OR 97204 United States

Tel: 503-222-9996 Fax: 503-222-9997

Breton Lobner 120 29TH PL MANHATTAN BCH, CA 90266-2026 United States Page Number : 2
Guest Number : 661954
Folio ID : A

Arrive Date : 03-MAY-16 16:38
Depart Date : 07-MAY-16 11:17

No. Of Guest : 1
Room Number : 810

Club Account : SPG - Axxxxxx

03-MAY-16 326082 1126.65 03-MAY-16 266497 375,55

** Total

*** Balance

1198,24

-1198.24

0,00

LUXURY

As a Starwood Preferred Guest you have earned at least 2096 Starpoints for this visit Axxxxxxx

Tell us about your stay, www.luxurycollection.com/reviews

Rios Kendy

1000

From:

meetings@aci-na.org

Sent:

Friday, February 12, 2016 1:41 PM

To: Cc: Lobner Breton Rios Kendy

Subject:

2016 Legal Affairs Spring Conference Registration Details

Airports Council International - North America REGISTRATION CONFIRMATION & RECEIPT

2016 Legal Affairs Spring Conference

Wednesday, May 4, 2016 through Saturday, May 7, 2016 The Nines 525 SW Morrison Portland OR, 97204

Confirmation #81870


Badge	Bret	Address
	Breton K. Lobner General Counsel San Diego County Regional Airport Authority San Diego, CA	3225 N. Harbor Drive San Diego, CA 92101 USA Phone: (619) 400-2424 Email: <u>blobner@san.org</u>
Attendee Type(s)	Member Airport	
Total Registration		
	Total Registration Fees	\$ 825.00
	Amount Pald Thank You	\$ 825.00
	Balance Due	\$ 0.00
Basic Registration F	ees	
	Conference Registration Fee	\$ 825,00
Additional Informati	on	
016 Legal Affairs Sprir ay 4-7,2016		enterminis au sinis i sumi buin ameministas marcos, ett. Se en manue en er ett ett ett ett and and an

Train \$ 2.50



San Diego Intl Airport San Diego, CA 92101 519-220-0368 San Diego Terminal 1 Rotunda

1280 Donna D	
Chk 2815 May03	BRET '16 11:01AM
1 ANGUS BEEF - Brioche Bun	American - 9.95
1 Btl Water	2,71
AMER EXPRESS	12.30
FOOD	9.95
BEVERAGE 10 %	2.71
10% DISC TAX	1,27- 0.91
PAYMENT	12.30
	heck Closed



5/3

Dinner \$71.40

Port of Portland 5.3 Individual Itemized Receipt ANDINA 1314 NW GLISAN 503-228-9535

Server: Matthew	05/03/2016
Table 6000/1	10:48 PM
Guests: 1	40016
quests: .t	
TRES SALSAS CON PAN	1,50
3 COURSE PRIX FIXE MENU	58.00
Subtotal	59.50
Total	59.50
Gratuity 20.00%	11.90
Total	71.40

Muchas Gracias Bar Mestizo features live Latin music 7 days a week Dinner Bret's share # 40

> Little Bird 219 SW 6th Portland, OR 97204 ph 503-688-5952

Guest Check Thank You for Visiting

TABLE: 41 - 4 Guests Your Server was Eric 5/4/2016 9:57:28 PM Sequence #: 0000082

ID #: 0222719

LTEM

QTY PRICE

Coconul Cream Cake Coq Au Vin Daily Fish Matello, Caprice, (BTL Trout	1 (2@\$27.00) 1 (2@\$40.00)	\$10,00 \$51,00 \$51,00 \$80,00 \$26,00
Subtota	1	\$226.00
grand ⁻ Amount		\$226.00 \$226.00

MERCI Guest Check

5/5 Lunch \$ 13.80

5/5 Dinner Bret's share \$59 00

red hills market

Order #30-659 Sale

May 5, 2016, 1:30 PM

Served by Whitney

Transaction #0172073005051612639

12.00 1 x COBB 00.0 1 x TO GO s 12.00 Subtotal 12.00

Total 13.80

LOBNER/BRETO Name 73718 Approval Code

12.00 Amount

1.8 Tlp 13.8 **Total Charged**

> I agree to pay the above total amount according to the card issuer agreement.

Signature

155 SW 7th Street Dundee, OR 97115 United States 971.832.8414 into@redhillsmarket.com

redhillsmarket.com

OINKI

15

THE JOEL PALMER HOUSE

Order# 95/ Seat Count-1

Table: 14

Date: 5/5/16, 6:18 PM

\$59.00 3 course \$3.00 Coffee \$25.56 18% Service Charge

\$167.56 Subtotal: Total Tax: \$167.56 Total:

Order Balance due:

\$167.56

\$0,00

Service Charge has been added in lieu of gratuity Feel free to adjust this amount as you deem appropriate.

5/4 Dinner Brefs share \$ 54.99

Jake's Famous Crawfish 401 SW 12th Ave. Portland, OR 97205

Server: LISA B	05/06/2016
Table 44/1	8:20 PM
Guests: 2	70013
Area: Restaurant	

Crab Sautee (2 @44.99) G1 PG 8 A to Z (2 @11.75)	89.98 23.50
Subtotal	130.98
Total	130.98
*Balance Due∗	\$130.98

Suggested Gratuity 20% Gratuity=\$26.20 18% Gratuity=\$23.58 15% Gratuity=\$19.65

For banquet events, balance due includes suggested gratuity if accepted.

The Nines, Portland Business Center Receipt

Thank you for your purchase.

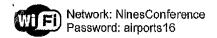
Computer Usage 15 minutes at \$5.95 per 15 minutes: \$5.95

Printing
5 grayscale pages free: \$0.00
2 grayscale pages at \$0.40 per page: \$0.80

Total Payment: (\$6.75

Payment Method: American Express, ***
Payment Date: Thursday, May 05, 2016 11:19:54 PM

Thank you for using the Business Center at The Nines, Portland.







ACI-NA Legal Affairs Spring Conference May 4 – 7, 2016 The Nines • Portland, OR

Host Airport



Sponsors



airport capital development;



Wednesday, May 4,	2016
8:00am – 5:00pm	Registration Nines Ballroom Foyer (6 th floor); The Nines
9:30am – 12:00pm	Steering Group Meeting (Steering Group Members only) Gallery 1 & 2; The Nines
12:45pm — 5:00pm	GENERAL SESSION *All General Session Presentations will take place in the Fashion/Culture Ballroom*
12:45pm – 1:00pm	Welcome and Introduction Moderator: Tom Devine, ACI-NA General Counsel; Speakers: Wendy Hain, Assistant General Counsel, Port of Portland, Portland International Airport; Vince Granato, Chief Operating Officer, Port of Portland.
1:00pm — 1:30pm	FAA Perspective on Big Picture Issues – Moderator: Tom Devine, ACI-NA General Counsel; Speaker Eddie Angeles, FAA Associate Administrator for Airports. FAA Reauthorization, including PFCs and AIP issues, drones, land use, and more.
1:30pm – 2:30pm	Airport Development Part I: Legal Counsel Roles and Issues in Financing Transactions, and Airport Development Projects
	1:30-1:35pm Intro by Moderators Emily Neuberger, Senior Vice President & General Counsel, Wayne County Airport Authority, Detroit Metro Airport; Jeff Letwin, Partner, Saul Ewing LLP (Outside General Counsel, Allegheny County Airport Authority – Pittsburgh International Airport).

1:35-2:00pm Dave Bannard (Partner, Foley & Lardner); and Cindy Nichol (CFO, Port of Portland). Legal counsel roles and issues in the Issuance of Airport Revenue Bonds for

2:00-2:15pm Brandon Davis (Attorney, Nossaman LLP). LAX LAMP program;

2:15-2:30pm Carlene McIntyre, Assistant General Counsel Port Authority of New York and New Jersey LaGuardia Airport P3 redevelopment project.

2:30pm - 2:45pm

Break

Nines Ballroom Foyer; The Nines

2:45pm - 4:00pm

Airport Development Part II: Legal Counsel Roles and Issues in Financing Transactions, Large Capital Improvement Programs and Airport Hotel Projects

2:45-3:15pm Ann Morgan (Partner, Fennemore Craig Jones Vargas, outside general counsel, Reno Tahoe Airport Authority) and Tina Iftiger (Vice President of Economic Development, Reno Tahoe Airport Authority) Reno Tahoe Airport development project;

3:15-3:30pm Steve Michoulas (Director, Legal Services & Legal Counsel, Vancouver Airport Authority) Vancouver Non-Aeronautical Development project;

3:30-3:45pm Paul Tomme (Legal Counsel, Dallas/Fort Worth International Airport) DFW hotel financing;

3:45-4:00pm Brian Sadek (Assistant General Counsel, Wayne County Airport Authority) DTW Westin Hotel refinancing and renegotiation of Starwood Hotel Management.

4:00pm - 5:00pm

Litigation Update (Closed Session. No one representing Interests adverse to airports on topics being discussed may attend during that discussion) — Moderator: Joe Messina, Divisional Deputy City Solicitor, City of Philadelphia Law Department, Philadelphia International Airport. Dallas Love Field-related cases, Tampa PFC litigation, Phoenix Next Gen litigation (Eric Pilsk, Kaplan Kirsch & Rockwell), Part 16 skydiving cases (Dave Bannard, Foley & Lardner, Eric Pilsk, Kaplan, Kirsch & Rockwell); Mocek v. City of Albuquerque (10th Circuit case affirming the qualified immunity dismissal of lawsuit against arresting Aviation police officers, and discussing retaliatory arrests and First and Fourth Amendment concepts in an airport forum) (Peter Pierotti, Assistant City Attorney, Aviation, Albuquerque International Sunport); implications for other airports of FAA's position on the reversion of federal interest, the implications of grant amendments, and the duty to enter into long term leases in ongoing litigation involving Santa Monica; the settlement of the LA/ONT case and related PFC issues (Scott Lewis, Anderson & Kreiger).

5:30pm - 7:00pm

Welcome Reception sponsored by Miller Nash Graham & Dunn LLP 111 SW Fifth Avenue, Suite 3400 | Portland, OR 97204

The reception will be held just four blocks away at the landmark **U.S. Bancorp Tower**, referred to as "Big Pink" due to its unique coloring. Please proceed up the middle bay of elevators to the law offices of our sponsor <u>Miller Nash Graham & Dunn LLP</u> on the 34th floor.



Thursday, May 5, 2016

7:30am - 12:00pm

Registration

Nines Ballroom Foyer (6th floor); The Nines

7:30am - 8:00am

Continental Breakfast

Nines Ballroom Fover: The Nines

8:00am - 8:30am

Legislative Update: ACI-NA Perspective Speaker: Tom Devine, ACI-NA General

Counsel. FAA Reauthorization, security legislation, and more.

8:30am - 10:00am

Airport Revenue Use Part I— Moderator Dan Reimer, Assistant General Counsel, Denver International Airport. Speakers: Scott Lewis, Anderson & Kreiger; Randy Fiertz, Manager of FAA's Northwest Mountain Region - Airports Division; Joelle Briggs, Manager, Seattle Airports District Office, FAA. Revenue Use and Self-Sustaining requirements for commercial development agreements, property acquisition, usage, leasing, and disposal. When can you do a voluntary transaction and buy a piece of land that someone offers you that is near the airport? What are the implications regarding compatible uses, land banking, etc.?

10:00am - 10:15am

Break

Nines Ballroom Foyer, The Nines

10:15am - 11:15am

Airport Revenue Use Part II – Moderator: Wendy Hain, Assistant General Counsel, Port of Portland, Portland International Airport. Speakers: T.J. Roskelly, Partner, Anderson Kreiger; Leila Lahbabi, Senior Assistant City Attorney/Airport Attorney, Charlotte Douglas International Airport; Kristen Rectenwald Senior Assistant City Attorney, Aviation Practice Group, City of Atlanta Department of Law; Randy Fiertz, Manager of FAA's Northwest Mountain Region - Airports Division. How do the Revenue Use requirements apply to payments in lieu of taxes (PILOTS), settlement of lawsuits; payments of project mitigation measures, stormwater fees and leases for USO or Police Protection?

11:15am - 12:00pm

FAA Update *Moderator Louisa Goldstein. Speaker: Randy Fiertz, Manager of FAA's Northwest Mountain Region - Airports Division -* enforcement Issues, staffing concerns. FAA response to A4A letter on per turn fees. Possible Rates and Charges Policy changes. Status of ACI-NA initiatives on incentives and land use, and other issues.

Noon

Adjourn for the day

Friday, May 6, 2016

8:00am - 4:00pm

Registration

Nines Ballroom Foyer (6th floor): The Nines

8:00am - 9:00am

Continental Breakfast

Nines Ballroom Foyer; The Nines

9:00am - 10:15am

Legal Issues in Hiring Airport CEOs – Moderator: Nancy McNair; Speakers Sheryl Bregman, Airport General Counsel, Office of the San Francisco City Attorney San Francisco International Airport; Debra Braga, Chief Legal Officer, Jacksonville Aviation Authority; Ann Morgan, Partner, Fennemore Craig Jones Vargas (Outside General Counsel, Reno Tahoe Airport; Tom Anderson, General Counsel Metropolitan Airports Commission, Minneapolis-St. Paul International Airport, and search firm representative. Many airport CEO positions have recently become, or are anticipated to become, open in the near future. This session will discuss the methods for filling positions and the involvement of airport lawyers, covering topics such as how can airports conduct searches/negotiations in light of

Open Meetings Act and state/local Open Records/Sunshine Act requirements?

10:15am - 10:30am B

Break

Nines Ballroom Foyer; The Nines

10:30am - 12:00pm

Cyber Security – Moderators: Ann Morgan, Partner, Fennemore Craig Jones Vargas (Outside General Counsel, Reno Tahoe Airport); Bret Lobner, General Counsel, San Diego County Regional Airport Authority. Speaker: Marty Mueller, Director of IT, Reno-Tahoe Airport Authority). Cautionary tales for airport attorneys concerning cyber security – measures to protect the airport from breaches and how to respond if there is a breach.

12:00pm - 1:30pm

Lunch

Design 1 & 2 Ballrooms; The Nines - Speaker Scott Schickli, Of Counsel, Orrick, Herrington & Sutcliffe - Implications for Airport Bond Issues of Proposed IRS Revision to the Definition of "Political Subdivision."

1:30pm - 2:45pm

Airport Legal Ethics Interactive Session Part I - Speakers Peter Pierotti, Assistant City Attorney, Aviation, Albuquerque International Sunport; Tim Karaskiewicz, General Mitchell International Airport, Office of the Milwaukee County Corporation Counsel; Dave Mackey Partner, Anderson & Kreiger.

2:45pm - 3:00pm

Break

Nines Ballroom Foyer; The Nines

2:45pm - 4:00pm

Airport Legal Ethics Interactive Session Part II - Speakers Peter Pierotti, Assistant City Attorney, Aviation, Albuquerque International Sunport; Tim Karaskiewicz, General Mitchell International Airport, Office of the Milwaukee County Corporation Counsel; Dave Mackey Partner, Anderson & Kreiger.

4:00pm - 5:00pm

Airport Law Roundtable (Closed Session. No one representing interests adverse to airports on topics being discussed may attend during that discussion) - Moderator: Tim Abbott, Assistant County Attorney, Dade County (Miami International Airport): Safety Management Systems, Title VI Issues: Contract compliance, non-aeronautical use of hangars, ATC Metroplex issues, Stormwater litigation; proposed new IRS definition of "Political Subdivision" – impact on tax exempt status of some airport bonds; open carry – guns & dope, other issues.

5:30pm - 6:30pm

Reception hosted by the Port of Portland

Join ACI-NA and the Port of Portland in **The Nines Ballroom Prefunction** on **the 6th Floor** for a unique cocktail experience at the host airport reception. The evening will be filled with food, drinks and a chance to network with your peers.



Saturday, May 7, 2016

8:00am - 10:00am

Registration

Nines Ballroom Foyer (6th floor); The Nines

8:00am - 8:30am

Continental Breakfast

Nines Ballroom Foyer, The Nines

8:30am - 10:00am

Airline Rates and Charges - Moderator: Pablo Nuesch, Partner, Spiegel & McDiarmid. Speakers: Susana Carbajal, Assistant Director, Austin-Bergstrom International Alrport; Dave Bannard, Partner, Foley & Lardner; Scott Lewis, Partner, Anderson & Kreiger; Peter Kirsch, Partner, Kaplan Kirsch & Rockwell. Smaller airports seeking to negotiate a use and lease agreement with a per turn fee for low frequency carriers are getting vigorous pushback from legacy carriers. What is the impact of FAA's recent response to the A4A letter on this issue? How can airports reasonably accommodate different airlines operating under vastly different business models? Discussion of the Austin P3 project for an ultra-low cost carrier terminal. Legal and policy reasons for airports to consider rates by

ordinance/resolution if airlines won't agree to reasonable terms in an agreement.

10:00am - 10:45am

TSA Update - Moderator: Bob Watson, Senior Vice President & CLO, Metropolitan Nashville Airport Authority; Speaker: Francine Kerner, Chief Counsel, Transportation Security Administration. Topics include insider threat: employee/concessionaire screening, enforcement of Real ID laws, TSA regulation by Security Directives, and other airport security issues.

10:45am - 11:00am

Break

Nines Ballroom Foyer; The Nines


11:00am - 12:30pm

Unmanned and Unregulated Aeronautical Vehicles - Moderator: Tom Anderson, General Counsel Metropolitan Airports Commission, Minneapolis-St. Paul International Airport. Speakers Jonathan Cross, Senior Attorney for Airport Certification, FAA Office of the Chief Counsel; Eric Smith, Partner, Kaplan, Kirsch & Rockwell. The role of airports in addressing unmanned aeronautical vehicle issues: What to do when FAA asserts jurisdiction but does not regulate to ensure safety? Pre-emption, jurisdiction, local police powers, FAA's B4UFLY app, and more. Who is entitled to make the rules and who enforces them?

12:30pm

Conference Adjourns

Mark your calendars!



2016 ACI-NA/World Annual Conference/World Annual General Assembly

September 25-28, 2016 | Montréal

http://annual.aci-na.org

BUSINESS EXPENSE

THELLA F. BOWENS

SAN DIEGO COUNTY REGIONAL AIRPORT AUTHORITY

BUSINESS EXPENSE REIMBURSEMENT REPORT

			April/May 2016			
			Period Covered			
Γ	DATE	G/L Account	Description	- Carrier Community Commun		IOUNT
ľ	4/22/16	66290	Parking for meeting at SD Chamber of Comme	rce	\$	20.00
	4/22/16 5/13/2016	66240.100	Business meeting lunch with Clay Pasley to dis Potential	cuss P3 Programming	\$ ₩	50.22
				TOTAL		\$70.22
r	Expense Reim responsibility. connection with Policy 3,20 NAME	bursement Policy a I further certify tha h official Authority to Theila Bowens	Inderstand and agree to Authority *Policy 3.30 - Business and that any purchases that are not allowed will be my tithis report of business expenses were incurred in pusiness and is true and correct.	APPROVED:		Ţ . V I I I I I I I I I I I I I I I I I I
1	DATE	5/31/2016		II DATE		

BUSINESS EXPENSE RECEIPTS THELLA F. BOWENS

ACE PARKING MANA	GEMENT, INC.	MTCT at SD CHAMBER OF CONHER
LOCATION Westin	SD Amount	Received \$ 20,00
RECEIPT OF PAYMENT	2 % S. 64.	PR 22 11:2344
Signed		

May fasley to assert the grand Hyatt DFH 13 GRAND MET GRAND MET GRAND MET	GRAND HYATT DFW GRAND MET 2337 South International Parkway DFN Airport, TX 75261-9045 972-973-1234 CHECK: 1925 TABLE: 3/2 GST CHKID: BRI/3
3 /2 1925 GST 2 BRI/3 MAY13'16 12:25PM	SERVER: 121 AM Servr DATE: MAY13'16 1:16PM CARD TYPE: AMEX \$ ACCT #: XXXXXXXXXX
1 BLT 14.00 1 Salmon Nicoise 18.00 1 Iced Tea 3.00 1 Specialty IcedT 4.00	EXP DATE: XX/XX AJTH CODE: 597574 173327000000V 5 a 1 0d Vm 051316131648
SUBTOTAL 39.00 *TAX 3.22 TOTAL DUE \$ \$42.22	SJ3TOTAL: 42.22
Tip:8.00	TOTAL:
	SIBNATURE:
Total: 50. 22	I agree to pay the above total annunt according to cardholder agreement.
Name:	
Signature:	

Item 5

SAN DIEGO COUNTY REGIONAL AIRPORT AUTHORITY

Board Members

Robert H. Gleason Board Chair

> C. April Boling Greg Cox Jim Desmond Lloyd B. Hubbs Jim Janney Mark Kersey Paul Robinson

> > Mary Sessom

Revised 6/7/16

<u>DRAFT</u> <u>BOARD</u> AGENDA

Thursday, June 23, 2016 9:00 A.M.

San Diego International Airport
SDCRAA Administration Building – Third Floor
Board Room
3225 N. Harbor Drive
San Diego, California 92101

Ex-Officio Board Members

Laurie Berman Eraina Ortega Col. Jason Woodworth

President / CEO
Thella F. Bowens

Live webcasts of Authority Board meetings can be accessed at http://www.san.org/Airport-Authority/Meetings-Agendas/Authority-Board

This Agenda contains a brief general description of each item to be considered. The indication of a recommended action does not indicate what action (if any) may be taken. **Please note that agenda items may be taken out of order.** If comments are made to the Board without prior notice or are not listed on the Agenda, no specific answers or responses should be expected at this meeting pursuant to State law.

Staff Reports and documentation relating to each item of business on the Agenda are on file in Corporate & Information Governance and are available for public inspection.

NOTE: Pursuant to Authority Code Section 2.15, all Lobbyists shall register as an Authority Lobbyist with the Authority Clerk within ten (10) days of qualifying as a lobbyist. A qualifying lobbyist is any individual who receives \$100 or more in any calendar month to lobby any Board Member or employee of the Authority for the purpose of influencing any action of the Authority. To obtain Lobbyist Registration Statement Forms, contact the Corporate & Information Governance/Authority Clerk Department.

PLEASE COMPLETE A "REQUEST TO SPEAK" FORM PRIOR TO THE COMMENCEMENT OF THE MEETING AND SUBMIT IT TO THE AUTHORITY CLERK. PLEASE REVIEW THE POLICY FOR PUBLIC PARTICIPATION IN BOARD AND BOARD COMMITTEE MEETINGS (PUBLIC COMMENT) LOCATED AT THE END OF THE AGENDA.

The Authority has identified a local company to provide oral interpreter and translation services for public meetings. If you require oral interpreter or translation services, please telephone the Corporate & Information Governance /Authority Clerk Department with your request at (619) 400-2400 at least three (3) working days prior to the meeting.



CALL TO ORDER:

PLEDGE OF ALLEGIANCE:

ROLL CALL:

PRESENTATIONS:

REPORTS FROM BOARD COMMITTEES, AD HOC COMMITTEES, AND CITIZEN COMMITTEES AND LIAISONS:

STANDING BOARD COMMITTEES

• AUDIT COMMITTEE:

Committee Members: Gleason, Hollingworth, Hubbs, Robinson (Chair), Sessom, Tartre, Van Sambeek

CAPITAL IMPROVEMENT PROGRAM OVERSIGHT COMMITTEE:

Committee Members: Gleason, Hubbs (Chair), Janney, Robinson

• EXECUTIVE PERSONNEL AND COMPENSATION COMMITTEE:

Committee Members: Boling, Cox, Desmond (Chair), Hubbs, Sessom

• FINANCE COMMITTEE:

Committee Members: Boling (Chair), Cox, Janney, Sessom

ADVISORY COMMITTEES

AUTHORITY ADVISORY COMMITTEE:

Liaison: Robinson (Primary), Boling

ART ADVISORY COMMITTEE:

Committee Member: Gleason

LIAISONS

AIRPORT LAND USE COMPATIBILITY PLAN:

Liaison: Janney

CALTRANS:

Liaison: Berman

• INTER-GOVERNMENTAL AFFAIRS:

Liaison: Cox

MILITARY AFFAIRS:

Liaison: Woodworth

PORT:

Liaisons: Boling, Cox, Gleason (Primary), Robinson

• WORLD TRADE CENTER:

Representatives: Gleason (Primary)

BOARD REPRESENTATIVES (EXTERNAL)

SANDAG TRANSPORTATION COMMITTEE:

Representatives: Boling (Alternate), Janney (Primary)

CHAIR'S REPORT:

PRESIDENT/CEO'S REPORT:

NON-AGENDA PUBLIC COMMENT:

Non-Agenda Public Comment is reserved for members of the public wishing to address the Board on matters for which another opportunity to speak **is not provided on the Agenda**, and which is within the jurisdiction of the Board. Please submit a completed speaker slip to the Authority Clerk. *Each individual speaker is limited to three (3) minutes. Applicants, groups and jurisdictions referring items to the Board for action are limited to five (5) minutes.*

Note: Persons wishing to speak on specific items should reserve their comments until the specific item is taken up by the Board.

CONSENT AGENDA (Items 1-11):

The consent agenda contains items that are routine in nature and non-controversial. Some items may be referred by a standing Board Committee or approved as part of the budget process. The matters listed under 'Consent Agenda' may be approved by one motion. Any Board Member may remove an item for separate consideration. Items so removed will be heard before the scheduled New Business Items, unless otherwise directed by the Chair.

1. APPROVAL OF MINUTES:

The Board is requested to approve minutes of prior Board meetings. RECOMMENDATION: Approve the minutes of the April 21, 2016 regular meeting and May 19, 2016 regular meeting.

2. ACCEPTANCE OF BOARD AND COMMITTEE MEMBERS WRITTEN REPORTS ON THEIR ATTENDANCE AT APPROVED MEETINGS AND PRE-APPROVAL OF ATTENDANCE AT OTHER MEETINGS NOT COVERED BY THE CURRENT RESOLUTION:

The Board is requested to accept the reports.

RECOMMENDATION: Accept the reports and pre-approve Board member attendance at other meetings, trainings and events not covered by the current resolution.

(Corporate & Information Governance: Tony Russell, Director/Authority Clerk)

3. AWARDED CONTRACTS, APPROVED CHANGE ORDERS FROM APRIL 25, 2016 THROUGH MAY 26, 2016 AND REAL PROPERTY AGREEMENTS GRANTED AND ACCEPTED FROM APRIL 25, 2016 THROUGH MAY 26, 2016:

The Board is requested to receive the report. RECOMMENDATION: Receive the report. (Procurement: Jana Vargas, Director)

4. JUNE 2016 LEGISLATIVE REPORT:

The Board is requested to approve the report.

RECOMMENDATION: Adopt Resolution No. 2016-___, approving the June 2016 Legislative Report.

(Inter-Governmental Relations: Michael Kulis, Director)

5. APPOINTMENT OF PUBLIC MEMBER TO THE AUDIT COMMITTEE:

The Board is requested to approve the re-appointment.

RECOMMENDATION: Adopt Resolution No. 2016-____, appointing Andrew Hollingworth to a new term as a Public Member to the Audit Committee.

(Corporate & Information Governance: Tony Russell, Director/Authority Clerk)

6. APPOINTMENT OF MEMBER TO THE ART ADVISORY COMMITTEE:

The Board is requested to approve the appointment.

RECOMMENDATION: Adopt Resolution No. 2016-_____, approving the appointment of Indra Gardiner and Michael Soriano to a new term on the Art Advisory Committee.

(Vision, Voice & Engagement: Diana Lucero, Director)

CLAIMS

COMMITTEE RECOMMENDATIONS

7. REVIEW OF THE UNAUDITED FINANCIAL STATEMENTS FOR THE NINE MONTHS ENDED MARCH 31, 2016:

The Board is requested to accept the report. RECOMMENDATION: Accept the report.

(Finance and Asset Management: Kathy Kiefer, Senior Director)

8. REVIEW OF THE AUTHORITY'S INVESTMENT REPORT AS OF MARCH 31, 2016:

The Board is requested to accept the report. RECOMMENDATION: Accept the report.

(Business and Financial Management: Geoff Bryant, Manager)

CONTRACTS AND AGREEMENTS

9. AWARD A CONTRACT TO UNIVERSAL COATINGS, INC. FOR AIR FREIGHT BUILDING ROOF REPLACEMENT AT SAN DIEGO INTERNATIONAL AIRPORT:

The Board is requested to approve a contract.

RECOMMENDATION: Adopt Resolution No. 2016-_____, awarding a contract to Universal Coatings, Inc., in the amount of \$312,700 for Project No. 104191, Air Freight Building Roof Replacement at San Diego International Airport.

(Facilities Development: Iraj Ghaemi, Director)

10. AUTHORIZE THE PRESIDENT/CEO TO EXECUTE A MEMORANDUM OF UNDERSTANDING WITH THE SAN DIEGO CITY EMPLOYEE RETIREMENT SYSTEM (SDCERS) FOR RETIREE BENEFITS BILLING ADMINISTRATION:

The Board is requested to authorize a Memorandum of Understanding. RECOMMENDATION: Approval of Resolution 2016-____, authorizing the President/CEO to execute the Memorandum of Understanding and perform any and all other actions necessary to establish retiree benefits billing administration by the San Diego City Employee Retirement System.

(Talent, Culture & Capability: Kurt Gering, Director)

11. APPROVE A TASK AUTHORIZATION TO DENOVO VENTURES, LLC, UTILIZING ON-CALL PROFESSIONAL AND TECHNICAL E1 SUPPORT SERVICES AGREEMENT:

The Board is requested to approve an agreement.

RECOMMENDATION: Adopt Resolution No. 2016-____, approving a Task

Authorization to Denovo Ventures, LLC utilizing On-Call Professional & Technical

E1 Support Services Agreement for an Amount not-to-exceed \$550,000 for

Implementation and Configuration of the JD Edwards EnterpriseOne (E1) Capital

Asset Management Services.

(Information & Technology Services: Rick Belliotti, Director)

CONTRACTS AND AGREEMENTS AND/OR AMENDMENTS TO CONTRACTS AND AGREEMENTS EXCEEDING \$1 MILLION

PUBLIC HEARINGS:

OLD BUSINESS:

12. UPDATE ON NOISE ISSUES AND AMEND AUTHORITY POLICY 9.20 – SAN DIEGO INTERNATIONAL AIRPORT NOISE ADVISORY COMMITTEE:

The Board is requested to receive the update and amend the policy. RECOMMENDATION: Adopt Resolution No. 2016-____, accepting the update on noise issues and the amendment of Authority Policy 9.20 – San Diego International Airport Noise Advisory Committee.

(Airport Planning & Noise Mitigation: Keith Wilschetz, Director)

NEW BUSINESS:

13. AIRPORT PARKING MANAGEMENT AND PARKING SHUTTLE AGREEMENTS:

The Board is requested to authorize issuance of requests for proposals. RECOMMENDATION: Adopt Resolution No. 2016-0048, authorizing the President/CEO to proceed with issuance of Requests for Proposals ("RFP") for provision of Airport Parking Management and Airport Parking Shuttle Services. Selection and implementation of the Airport Parking Management and Airport Parking Shuttle agreements shall coincide with the termination of the existing agreements.

(Ground Transportation: David Boenitz, Director)

14. TRANSPORTATION NETWORK COMPANY (TNC) PILOT PROGRAM UPDATE:

The Board is requested to accept the update.

RECOMMENDATION: Accept the update.

(Ground Transportation: David Boenitz, Director)

15. UPDATE ON THE SAN DIEGO INTERNATIONAL AIRPORT TRANSIT PLAN:

The Board is requested to accept the update.

RECOMMENDATION: Accept the update.

(Development: Jeffrey Woodson, Vice President)

16. APPROVAL AND ADOPTION OF THE OPERATING BUDGET FOR FISCAL YEAR 2017, THE CAPITAL PROGRAM FOR FISCAL YEARS 2017-2021, AND CONCEPTUAL APPROVAL OF THE OPERATING BUDGET FOR FISCAL YEAR 2018:

The Board is requested to approve the operating budget and capital program. RECOMMENDATION: Adopt Resolution No. 2016-____, approving and adopting the Authority's Annual Operating Budget for Fiscal Year 2017, the Capital Program for Fiscal Years 2017-2021, and conceptually approving the Operating Budget for Fiscal Year 2018.

(Finance & Asset Management: Scott Brickner, Vice President/ Treasurer)

17. GRANT A 5-YEAR CONCESSION LEASE TO SFS BEAUTY CA, LLC TO DESIGN, BUILD AND OPERATE A TOP RANKED PRESTIGE COSMETICS RETAIL MODULAR UNIT WITHIN TERMINAL 2 WEST:

The Board is requested to approve the lease.

RECOMMENDATION: Adopt Resolution No. 2016-_____, awarding a five-year concession lease to SFS Beauty CA, LLC to Design, Build and Operate a Top Ranked Prestige Cosmetics Retail Modular Unit within Terminal 2 West at San Diego International Airport and authorizing the President/CEO to take all necessary actions to execute the concession lease.

(Real Property and Concessions: Eric Podnieks, Program Manager)

CLOSED SESSION:

18. CONFERENCE WITH LEGAL COUNSEL-EXISTING LITIGATION:

(Cal. Gov. Code § 54956.9(a) and (d)(1).)

<u>Diego Concession Group, Inc. v. San Diego County Regional Airport Authority,</u> San Diego Superior Court Case No. 37-2012-00088083-CU-BT-CTL

19. CONFERENCE WITH LEGAL COUNSEL-EXISTING LITIGATION:

(Cal. Gov. Code § 54956.9(a) and (d)(1).)

<u>Dryden Oaks, LLC v. San Diego County Regional Airport Authority, et al.,</u> San Diego Superior Court, North County, Case No. 37-2014-00004077-CU-EI-NC

20. CONFERENCE WITH LEGAL COUNSEL - EXISTING LITIGATION:

(Cal. Gov. Code § 54956.9(a)):

Maria Paula Bermudez v. San Diego County Regional Airport Authority, American Airlines, Inc., et al.

San Diego Superior Court Case No. 37-2015-00022911-CU-PO-CTL

21. CONFERENCE WITH LEGAL COUNSEL – EXISTING LITIGATION:

(Cal. Gov. Code §54956.9(a) and (d)(1))

Stanley Moore v. San Diego County Regional Airport Authority, et al., San Diego Superior Court Case No. 37-2015-00030676-CU-OE-CTL

22. CONFERENCE WITH LEGAL COUNSEL – EXISTING LITIGATION:

Cal. Gov. Code § 54956.9(a) and (d).

In the matter of the Petition of San Diego County Regional Airport Authority for Review of Action by the California Regional Water Quality Control Board in Issuing Order No. R9-2013-0001, as amended by Orders Nos. R9-2015-0001 and R9-2015-0100 (NPDES NO. CAS0109266) [Water Code §§ 13320(a) and 13321(a)]

23. CONFERENCE WITH LEGAL COUNSEL – ANTICIPATED LITIGATION:

(Significant exposure to litigation pursuant to Cal. Gov. Code §§ 54956.9 (b) and 54954.5.)

Re: Investigative Order No. R9-2012-0009 by the California Regional Water Quality Control Board regarding submission of technical reports pertaining to an investigation of bay sediments at the Downtown Anchorage Area in San Diego. Number of potential cases: 1

24. CONFERENCE WITH LEGAL COUNSEL – ANTICIPATED LITIGATION:

(Initiation of litigation pursuant to Cal. Government Code § 54956.9(d).) Number of cases: 2

REPORT ON CLOSED SESSION:

NON-AGENDA PUBLIC COMMENT:

Non-Agenda Public Comment is reserved for members of the public wishing to address the Board on matters for which another opportunity to speak **is not provided on the Agenda**, and which is within the jurisdiction of the Board. Please submit a completed speaker slip to the Authority Clerk. *Each individual speaker is limited to three (3) minutes. Applicants, groups and jurisdictions referring items to the Board for action are limited to five (5) minutes.*

Note: Persons wishing to speak on specific items should reserve their comments until the specific item is taken up by the Board.

GENERAL COUNSEL REPORT:

BUSINESS AND TRAVEL EXPENSE REIMBURSEMENT REPORTS FOR BOARD MEMBERS, PRESIDENT/CEO, CHIEF AUDITOR AND GENERAL COUNSEL WHEN ATTENDING CONFERENCES, MEETINGS, AND TRAINING AT THE EXPENSE OF THE AUTHORITY:

BOARD COMMENT:

ADJOURNMENT:

Policy for Public Participation in Board, Airport Land Use Commission (ALUC), and Committee Meetings (Public Comment)

- 1) Persons wishing to address the Board, ALUC, and Committees shall complete a "Request to Speak" form prior to the initiation of the portion of the agenda containing the item to be addressed (e.g., Public Comment and General Items). Failure to complete a form shall not preclude testimony, if permission to address the Board is granted by the Chair.
- 2) The Public Comment Section at the beginning of the agenda is limited to eighteen (18) minutes and is reserved for persons wishing to address the Board, ALUC, and Committees on any matter for which another opportunity to speak is not provided on the Agenda, and on matters that are within the jurisdiction of the Board. A second Public Comment period is reserved for general public comment later in the meeting for those who could not be heard during the first Public Comment period.
- 3) Persons wishing to speak on specific items listed on the agenda will be afforded an opportunity to speak during the presentation of individual items. Persons wishing to speak on specific items should reserve their comments until the specific item is taken up by the Board, ALUC and Committees. Public comment on specific items is limited to twenty (20) minutes ten (10) minutes for those in favor and ten (10) minutes for those in opposition of an item. Each individual speaker will be allowed three (3) minutes, and applicants and groups will be allowed five (5) minutes.
- 4) If many persons have indicated a desire to address the Board, ALUC and Committees on the same issue, then the Chair may suggest that these persons consolidate their respective testimonies. Testimony by members of the public on any item shall be limited to **three (3) minutes per individual speaker and five (5) minutes for applicants, groups and referring jurisdictions.**
- 5) Pursuant to Authority Policy 1.33 (8), recognized groups must register with the Authority Clerk prior to the meeting.
- 6) After a public hearing or the public comment portion of the meeting has been closed, no person shall address the Board, ALUC, and Committees without first obtaining permission to do so.

Additional Meeting Information

NOTE: This information is available in alternative formats upon request. To request an Agenda in an alternative format, or to request a sign language or oral interpreter, or an Assistive Listening Device (ALD) for the meeting, please telephone the Authority Clerk's Office at (619) 400-2400 at least three (3) working days prior to the meeting to ensure availability.

For your convenience, the agenda is also available to you on our website at www.san.org.

For those planning to attend the Board meeting, parking is available in the public parking lot located directly in front of the Administration Building. Bring your ticket to the third floor receptionist for validation.

You may also reach the Administration Building by using public transit via the San Diego Metropolitan Transit System, Route 992. The MTS bus stop at Terminal 1 is a very short walking distance from the Administration Building. ADA paratransit operations will continue to serve the Administration Building as required by Federal regulation. For MTS route, fare and paratransit information, please call the San Diego MTS at (619) 233-3004 or 511. For other Airport related ground transportation questions, please call (619) 400- 2685.

UPCOMI	NG MFF	TING SC	HFDIJI F
	110 1116	1111000	

Date	Day	Time	Meeting Type	Location
July 21	Thursday	9:00 AM	Regular	Board Room

Item 6

SAN DIEGO COUNTY REGIONAL AIRPORT AUTHORITY

Board Members

Robert H. Gleason Board Chair

C. April Boling Greg Cox Jim Desmond Lloyd B. Hubbs Jim Janney Mark Kersey Paul Robinson Mary Sessom

AIRPORT LAND USE COMMISSION AGENDA

Thursday, June 23, 2016 9:00 A.M. or immediately following the Board Meeting

San Diego International Airport
SDCRAA Administration Building – Third Floor
Board Room
3225 N. Harbor Drive
San Diego, California 92101

Ex-Officio Board Members

Laurie Berman Eraina Ortega Col. Jason Woodworth

President / CEO
Thella F. Bowens

Live webcasts of Authority Board meetings can be accessed at http://www.san.org/Airport-Authority/Meetings-Agendas/ALUC

Pursuant to California Public Utilities Code §§ 21670-21679.5, the Airport Land Use Commission ("Commission") is responsible for coordinating the airport planning of public agencies within San Diego County. The Commission has the legal responsibility to formulate airport land use compatibility plans ("ALUCPs") that will (a) provide for the orderly growth of each public airport and the areas surrounding the airport within the County and (b) safeguard the general welfare of the inhabitants within the vicinity of each airport and the public in general. Pursuant to §21670.3, the San Diego County Regional Airport Authority serves as the Commission.

This Agenda contains a brief general description of each item to be considered. The indication of a recommended action does not indicate what action (if any) may be taken. *Please note that agenda items may be taken out of order.* If comments are made to the Commission without prior notice or are not listed on the Agenda, no specific answers or responses should be expected at this meeting pursuant to State law.

Staff Reports and documentation relating to each item of business on the Agenda are on file in the Corporate & Information Governance/Authority Clerk Department and are available for public inspection.

NOTE: Pursuant to Authority Code Section 2.15, all Lobbyists shall register as an Authority Lobbyist with the Authority Clerk within ten (10) days of qualifying as a lobbyist. A qualifying lobbyist is any individual who receives \$100 or more in any calendar month to lobby any Commission Member or employee of the Authority for the purpose of influencing any action of the Authority. To obtain Lobbyist Registration Statement Forms, contact the Corporate & Information Governance/Authority Clerk Department.

PLEASE COMPLETE A "REQUEST TO SPEAK" FORM PRIOR TO THE COMMENCEMENT OF THE MEETING AND SUBMIT IT TO THE AUTHORITY CLERK. PLEASE REVIEW THE POLICY FOR PUBLIC PARTICIPATION IN BOARD AND BOARD COMMISSION MEETINGS (PUBLIC COMMENT) LOCATED AT THE END OF THE AGENDA.



DRAFT – Airport Land Use Commission Agenda Thursday, June 23, 2016 Page 2 of 4

CALL TO ORDER:

PLEDGE OF ALLEGIANCE:

ROLL CALL:

NON-AGENDA PUBLIC COMMENT:

Non-Agenda Public Comment is reserved for members of the public wishing to address the Commission on matters for which another opportunity to speak **is not provided on the Agenda**, and which is within the jurisdiction of the Commission. Please submit a completed speaker slip to the Authority Clerk. **Each individual speaker is limited to three (3) minutes. Applicants, groups and jurisdictions referring items to the Board for action are limited to five (5) minutes.**

Note: Persons wishing to speak on specific items should reserve their comments until the specific item is taken up by the Commission.

CONSENT AGENDA (Items 1-3):

The Consent Agenda contains items that are routine in nature and non-controversial. It also contains consistency determinations that have been deemed consistent or conditionally consistent. The matters listed under 'Consent Agenda' may be approved by one motion. Any Commission Member may remove an item for separate consideration. Items so removed will be heard before the scheduled New Business items, unless otherwise directed by the Chair.

1. APPROVAL OF MINUTES:

The Airport Land Use Commission is requested to approve minutes of prior Commission meetings.

RECOMMENDATION: Approve the minutes of May 19, 2016 meeting.

CONSISTENCY DETERMINATIONS

2. CONSISTENCY DETERMINATION – MARINE CORPS AIR STATION
MIRAMAR AIRPORT LAND USE COMPATIBILITY PLAN – GENERAL PLAN
AMENDMENT & ZONE RECLASSIFICATION TO CONSTRUCT 260
RESIDENTIAL UNITS AND LEASABLE COMMERCIAL SPACE AT 9850
CARROLL CANYON ROAD, CITY OF SAN DIEGO

The Commission is requested to make a consistency determination on a proposed project in the City of San Diego.

RECOMMENDATION: Adopt Resolution No. 2016-____ ALUC, making the determination that the project is conditionally consistent with the Marine Corps Air Station Miramar Airport Land Use Compatibility Plan.

(Airport Planning: Angela Jamison, Manager)

3. CONSISTENCY DETERMINATION – SAN DIEGO INTERNATIONAL AIRPORT
- AIRPORT LAND USE COMPATIBILITY PLAN – CONSTRUCTION OF A
DETACHED RESIDENTIAL UNIT AT 2320 ETIWANDA STREET, CITY OF SAN
DIEGOK

The Commission is requested to make a consistency determination on a proposed project in the City of San Diego.

RECOMMENDATION: Adopt Resolution No. 2016-____ ALUC, making the determination that the project is conditionally consistent with the San Diego International Airport - Airport Land Use Compatibility Plan.

(Airport Planning: Angela Jamison, Manager)

PUBLIC HEARINGS:

OLD BUSINESS:

NEW BUSINESS:

4. STATUS UPDATE AND POSSIBLE POLICY DIRECTION ON AIRPORT LAND USE COMPATIBILITY PLANS.

The Commission is requested to receive a status update presentation on Airport Land Use Compatibility Plans.

RECOMMENDATION: Receive the presentation and possibly provide policy direction to staff.

(Airport Planning: Angela Jamison, Manager)

COMMISSION COMMENT:

ADJOURNMENT:

Policy for Public Participation in Board, Airport Land Use Commission (ALUC), and Committee Meetings (Public Comment)

- 1) Persons wishing to address the Board, ALUC, and Committees shall complete a "Request to Speak" form prior to the initiation of the portion of the agenda containing the item to be addressed (e.g., Public Comment and General Items). Failure to complete a form shall not preclude testimony, if permission to address the Board is granted by the Chair.
- 2) The Public Comment Section at the beginning of the agenda is limited to eighteen (18) minutes and is reserved for persons wishing to address the Board, ALUC, and Committees on any matter for which another opportunity to speak is not provided on the Agenda, and on matters that are within the jurisdiction of the Board. A second Public Comment period is reserved for general public comment later in the meeting for those who could not be heard during the first Public Comment period.
- 3) Persons wishing to speak on specific items listed on the agenda will be afforded an opportunity to speak during the presentation of individual items. Persons wishing to speak on specific items should reserve their comments until the specific item is taken up by the Board, ALUC and Committees. Public comment on specific items is limited to twenty (20) minutes ten (10) minutes for those in favor and ten (10) minutes for those in opposition of an item. Each individual speaker will be allowed three (3) minutes, and applicants and groups will be allowed five (5) minutes.
- 4) If many persons have indicated a desire to address the Board, ALUC and Committees on the same issue, then the Chair may suggest that these persons consolidate their respective testimonies.

 Testimony by members of the public on any item shall be limited to three (3) minutes per individual speaker and five (5) minutes for applicants, groups and referring jurisdictions.
- 5) Pursuant to Authority Policy 1.33 (8), recognized groups must register with the Authority Clerk prior to the meeting.
- 6) After a public hearing or the public comment portion of the meeting has been closed, no person shall address the Board, ALUC, and Committees without first obtaining permission to do so.

Additional Meeting Information

NOTE: This information is available in alternative formats upon request. To request an Agenda in an alternative format, or to request a sign language or oral interpreter, or an Assistive Listening Device (ALD) for the meeting, please telephone the Authority Clerk's Office at (619) 400-2400 at least three (3) working days prior to the meeting to ensure availability.

For your convenience, the agenda is also available to you on our website at www.san.org.

For those planning to attend the Board meeting, parking is available in the public parking lot located directly in front of the Administration Building (formerly the Commuter Terminal). Bring your ticket to the third floor receptionist for validation.

You may also reach the Administration Building by using public transit via the San Diego Metropolitan Transit System, Route 992. The MTS bus stop at Terminal 1 is a very short walking distance from the Administration Building. ADA paratransit operations will continue to serve the Administration Building as required by Federal regulation. For MTS route, fare and paratransit information, please call the San Diego MTS at (619) 233-3004 or 511. For other Airport related ground transportation questions, please call (619) 400- 2685.

UPCOMING MEETING SCHEDULE						
Date	Day	Time	Meeting Type	Location		
July 21	Thursday	9:00 a.m.	Regular	Board Room		

SAN DIEGO COUNTY REGIONAL AIRPORT AUTHORITY

Item No.

Meeting Date: JUNE 13, 2016

STAFF REPORT

Subject:

Approve and Adopt a Mid-year Adjustment of the Capital Program Budget for Fiscal Years 2016-2020 to Fund an Increase in the Terminal 2 Parking Plaza Program Budget; and Approve and Authorize the President/CEO to Negotiate and Execute a First Amendment to the Swinerton Builders, Inc., Agreement to Establish a Maximum Contract Value and to Negotiate and Execute Future Work Authorizations and a Future Guaranteed Maximum Price Amendment

Recommendation:

Adopt Resolution No. 2016-0046, approving and adopting a mid-year adjustment to the Fiscal Year 2016-2020 Capital Program Budget to fund an increase in the Terminal 2 Parking Plaza budget of \$45,720,000 for a Validated Program budget of \$127,800,000.

Adopt Resolution No. 2016-0047, approving and authorizing the President/CEO to negotiate and execute: 1) a First Amendment (the "Validation Amendment") to the Agreement with Swinerton Builders, Inc., establishing a Maximum Project Budget of \$99,800,000 and a Master Project Schedule for the design and construction of the Terminal 2 Parking Plaza; 2) Work Authorizations and a Second Amendment ("Guaranteed Maximum Price Amendment") within the Maximum Project Budget after the issuance of the Validation Amendment in order to allow completion of 100% design and construction; and 3) future change orders using uncommitted funds within the Validated Program Budget of \$127,800,000.

Background/Justification:

Previous San Diego County Regional Airport Authority ("Authority") Board ("Board") Actions relating to the Construction of a Terminal 2 Parking Plaza:

- July 7, 2014 (1) Providing direction to the staff for construction of a Terminal 2 Parking Plaza ("Parking Plaza") of up to 5,000 parking spaces and up to five stories in height to be located in the Terminal 2 surface parking lot and constructed in one or more phases with the initial phase consisting of 3,000 parking spaces in a building three stories high; (2) Providing direction that the design, construction and operation of the proposed project shall be conducted in accordance with the mitigation measures adopted for the Airport Master Plan; (3) prepare and submit an application for a coastal development permit to the California Coastal Commission.
- A preliminary Parking Plaza budget of \$82,080,000 was included in the Board approved FY2015- FY2019 Capital Program Budget.
- September 17, 2015 Authorizing the President/CEO to (1) execute a Contractor Agreement with Swinerton Builders, Inc. ("Swinerton"); and (2) negotiate and execute Work Authorizations for validation phase services, additional design and early construction work with Swinerton, in an amount not-to-exceed \$12,000,000.

Page 2 of 9

 April 28, 2016 Board Capital Improvement Program Oversight Committee ("CIPOC") meeting. Staff presented a Terminal 2 Parking Plaza update to the CIPOC.

The CIPOC passed a motion to forward to the full Board, without a recommendation, the proposed increase to the Capital Program Budget for the Parking Plaza and the proposed Validation Amendment to the Swinerton Contractor Agreement.

CIPOC members also requested additional information on the changes in the assumed costs from the 2014 preliminary budget to the current proposed budget, including quantification of cost increases from:

- 1. Advancements in customer service technology;
- 2. Site impacts not previously evaluated;
- 3. Enabling works not previously included; and
- 4. Other cost increase factors

CIPOC members Alvarez, Gleason, and Janney voted for the motion. CIPOC members Hubbs and Robinson voted against the motion, instead expressing a preference to forward a recommendation to the full Board.

Parking Needs

Past parking need analyses by the Authority Planning Department and its consultants have concluded that 7,000 total parking spaces will be required within walking distance of the San Diego International Airport ("SDIA") terminals by 2035 and that 3,000 spaces are needed for Terminal 2 customers immediately. SDIA Customers regularly express frustration that there is insufficient close-in parking in front of the SDIA terminals. This is reflected in SDIA's quarterly air passenger satisfaction surveys, which show that passengers regularly rate satisfaction of SDIA parking well below overall ratings for customer satisfaction.

The current capacity of the Terminal 2 close-in surface parking lot is approximately 1,400 parking spaces (1,244 general spaces and 160 spaces serving the USO and parking management offices), leaving a current deficiency of 1,600 spaces. Analysis by the Authority Planning Department and its consultants presented to the Board in July of 2014 have further concluded that this current close-in parking deficiency increases traffic congestion on North Harbor Drive due to passengers being dropped off and picked up by third parties. The additional parking capacity created by the Parking Plaza provides the opportunity for more passengers and meeters and greeters to park at SDIA.

The Parking Plaza will increase the parking capacity in front of Terminal 2 by building vertically. This optimizes the utilization of the 661 acres available at SDIA and preserves land for other uses. In addition, the Parking Plaza creates approximately 2,000 covered garage parking spaces, a highly desirable option not currently available at SDIA.

The Parking Plaza will also provide needed parking capacity during any future reconstruction of the aging Terminal 1 facilities, such as those anticipated in the Airport Development Plan ("ADP"). As experienced by the recent Green Build construction, which required the multi-year closure of the Terminal 2 parking lot, construction activities related to reconstruction of Terminal 1 will likely have significant impacts on the Terminal 1 surface parking lot. The Parking Plaza will help to mitigate that anticipated parking loss during ADP construction and maintain the highest possible level of customer service at SDIA.

Page 3 of 9

Programmatic Phase

In October 2014, Authority staff proceeded with the development of a Programmatic Document for the Parking Plaza. The Programmatic Document is a statement of requirements and considerations upon which the design will be based. The Programmatic Document includes quantified technical and functional requirements including performance criteria that establish the parameters for how the building will serve its intended purpose.

Stakeholder involvement informed by input from industry experts was the core process for the development of the Program. Stakeholder meetings were held with Authority staff, outside agency staff and San Diego Gas and Electric representatives to develop a vision for the Parking Plaza. The resulting vision focuses on providing an exceptional customer experience, complements the Green Build design, respects the views of San Diego Bay and downtown and utilizes advanced parking technologies to enable passengers to submit payments in a variety of ways and locate available spaces quickly and efficiently, thereby reducing carbon emissions.

Validation Phase

In October 2015, the Swinerton design-build team began the process of reviewing and validating the project requirements, performing site investigations and developing a concept design, budget and schedule as well as a number of other Validation Phase deliverables required by the contract.

As the Swinerton design-build team began to convert the requirements of the Programmatic Document into preliminary design concepts and quantifiable construction elements it soon became apparent that the cost of the project, with the scope as currently conceived, would exceed the approved budget. In order to establish a realistic target budget that could serve as the basis for completing a viable conceptual design and developing a realistic and responsible cost model and schedule, the team undertook an analysis and prioritization of the assumptions that were driving the costs.

From February to April 2016, the team continued with development of the design while working through multiple cost iterations, ultimately arriving at the current proposal that reflects the project team's recommendation for the best balance of scope vs. cost, including contingencies for future market escalation and a less advantageous bidding environment.

The final design preserves essential programmatic elements while eliminating those elements that do not provide the best value in light of the budget pressures.

The table below lists cost items that were not covered by the original budget but were either non-discretionary or judged essential to the success of the project.

Scope / Cost Increases to Preliminary Budget

Changes in Assumed Costs	Tota	Total Program Cos			
Proposed Validated Program Budget Approved Budget Proposed Increase to Budget		127,800,000 82,080,000 45,720,000			
			Added Costs		
			Customer Service and Advanced Technologies		
Advanced Parking and Revenue Control / Parking Guidance System	\$	4,286,000			
Public Wi-Fi and other Technologies	\$	4,350,000			
Enhanced Way-Finding	\$	1,789,000			
Other Customer Service Enhancements (stair canopies, walkways)	\$	1,625,000			
Site Impacts					
Poor Soil Conditions (deep foundations and structural)	\$	7,510,000			
Contaminated Soils	\$	417,000			
Other unforseen site conditions (dewatering, demolition)	\$	2,145,000			
Enabling Works					
Utilities Relocations	\$	2,738,000			
Reconfiguration of NTC Lot	\$	1,571,000			
Other Items					
Safety-By-Design (glass elevator enclosures, painted ceilings)	\$	2,778,000			
Storm Water Reuse	\$	2,137,000			
Total Additional Costs		31,346,000			
Balance Attributable to Escalation*		14,374,000			
Total Increase to Budget		45,720,000			

^{*} From 2009 to 2015 construction costs increased 13.7% nation-wide per the Engineering News Record Construction Cost Index. From 2015 to June of 2017 we have assumed a 6% construction cost increase.

In order to arrive at the current proposed Validated Program Budget of \$127.8 million, scope and cost reductions were made totaling approximately \$32 million from an initial total Programmatic Document estimate of \$159.8 million. These reductions are listed in the table below. Going forward, as the design is completed and the early subcontractor bid results are known, the team will be looking for opportunities to reinstate deleted scope on a prioritized basis. This ability to progressively navigate the project toward an optimal outcome is one of the benefits of a collaborative design-build delivery process.

Scope / Cost Reductions From Initial Programmatic Document Estimate

Total Program Cost Estimate		
Initial Estimate of Programmatic Document	\$	159,800,000
Validation Phase Cost Reductions	\$	32,000,000
Proposed Validated Program Budget		127,800,000
Validation Phase Cost Reductions		
Eliminated Elements on the Roof	\$	5,300,000
Reduced Building Footprint	\$	7,500,000
Adjusted Building Lifespan (Coatings and Additives in Concrete)	\$	4,400,000
Adjusted Architectural / Landscape Design	\$	2,000,000
Adjusted Elevator Size (7,000 to 4,000 lbs.) and Type (1 sided Glass)	\$	2,700,000
Adjusted Enhanced Lighting Levels (5fc at parking and 10 fc at pedestrian areas)	\$	2,300,000
Alternate Deep Foundation	\$	800,000
Adjusted Information Technology Systems (DAS, FIDS, CUSS, Geofencing)	\$	4,700,000
Eliminate Multi-level Walkways in Light Wells	\$	1,100,000
Misc. Cost Reductions	\$	1,200,000
Total Savings	\$	32,000,000

As an outcome of the iterative design-to-budget process described above, Swinerton has submitted a revised Maximum Project Budget proposal. The Authority has, (with the help of independent estimators) reviewed and validated Swinerton's revised proposed Maximum Project Budget of \$99.8 million for design and construction of Parking Plaza.

The Authority has, (with the help of independent schedulers) reviewed and validated Swinerton's proposed construction duration of 21 months followed by a 5 month closeout period in their Master Project Schedule. A summary of key project milestones is presented in the table below, reflecting the substantial completion date included in Swinerton's Master Project Schedule.

Anticipated Milestone Event	Planned Date
Final Coastal Commission Approval	July 2016
T2 Parking Lot Closure	August 2016
Construction Start	September 2016
Construction Substantial Completion	May 2018
Parking Plaza Operational	By end of May 2018
Contract Final Acceptance & Completion	October 2018

Validated Program Budget:

Based on the validated Maximum Project Budget and Master Project Schedule, Authority staff has prepared a fully validated program budget. The validated program budget has increased by \$45.7 million from the preliminary budget of \$82.1 million for a total amount of \$127.8 million, after cost reducing measures totaling \$32 million from the initial Programmatic Document estimate of \$159,800,000. The validated program budget includes Swinerton's design and construction costs as well as the Authority's management cost, owner provided insurance, public art budget and program contingency as detailed in the following table:

Page 6 of 9

Description	Budget Amount
Swinerton's Maximum Project Budget	\$ 99,800,000
Public Art Budget	\$1,700,000
Airport: Management, Insurance and Permit Fees	\$19,300,000
Subtotal – Validated Budget	\$120,800,000
Program Contingency (owner controlled)	\$7,000,000
Validated Program Budget	\$127,800,000

Authority Policy 8.50 requires that two percent of construction costs of eligible projects be allocated to public art. The program budget of \$127.8 million includes an increase in eligible costs equal to \$25.0 million, resulting in a \$500,000 increase to the public art budget.

Based on the validated program budget as described above, staff requests Board authorization for approval of a mid-year adjustment to the FY2016-FY2020 Capital Budget to fund an increase in the Terminal 2 Parking Plaza program budget of \$45,720,000 for a validated program budget of \$127,800,000.

Requested Contract Amendments and Authorizations

The Contractor Agreement contains provisions that allow the Authority to set the validated contractor proposed Maximum Project Budget as the contractor's maximum contract value (price). Specifically, the agreement states:

"Maximum Project Budget: Proposed by the Contractor during the Validation Phase prior to negotiation of the GMP and agreed upon by the Airport Authority as the maximum amount that the Airport Authority will pay for the Contract Price."

[Section 1.2.1.43 Terminal 2 Parking Plaza Contractor Agreement]

"Validation Amendment: Issued upon the Airport Authority's approval of the Validation Phase deliverables and triggers the commencement of the Post-Validation Phase."

[Section 1.2.1.70 Terminal 2 Parking Plaza Contractor Agreement]

"Following this Validation Phase, the Contractor shall assume and accept all risks, costs, and responsibilities associated with any scope issues arising from or relating to the Contract Documents or site conditions that could have been reasonably identified or anticipated based on the information reviewed and the site investigations performed during this period."

[Section 3.2.1.3 Terminal 2 Parking Plaza Contractor Agreement]

Staff recommends that the Board approve and authorize the President/CEO to negotiate and execute a Validation Amendment to the Contractor Agreement to establish the Maximum Project Budget of \$99,800,000 for the design and construction of the current validated scope for the Parking Plaza.

The Contractor Agreement contains provisions that allow the contractor to commence construction with the Authority's issuance of a Work Authorization. Specifically, the agreement states:

"The construction services will commence upon the Airport Authority's issuance of a Work Authorization for a single or multiple Construction Package(s)."

[Section 3.4.1.1 Terminal 2 Parking Plaza Contractor Agreement]

"Work Authorization: A written authorization from the Airport Authority to the Contractor authorizing the Contractor to proceed with a portion of the Work."

[Section 1.2.1.75 Terminal 2 Parking Plaza Contractor Agreement]

Work on the Parking Plaza will proceed with the issuance of work authorizations for portions of the work as they are procured on a progressive basis that will subsequently be included in a Guaranteed Maximum Price Amendment ("GMP").

The Contractor Agreement contains provisions that allow the Authority to convert the delivery of work from a progressive work authorization basis to a GMP to gain overall price and schedule certainty at any time that is in the best interest of the project and agreed to by both parties. Specifically, the agreement states:

"Guaranteed Maximum Price (GMP) Amendment: An Amendment to the Contract, that may be executed at any time by the Airport Authority and the Contractor, should the parties determine that it is in the best interest of the Project to establish a GMP for the Work. The GMP Amendment shall identify all documents, including plans, specifications, assumptions, qualifications, exclusions, conditions, Contractor Controlled Contingency, bid items, estimated quantities, unit prices, and alternates that form the basis for the GMP."

[Section 1.2.1.37 Terminal 2 Parking Plaza Contractor Agreement]

"The GMP Amount shall not exceed the Maximum Project Budget Amount without the Airport Authority's prior approval."

[Section 11.7.1.2 Terminal 2 Parking Plaza Contractor Agreement]

The GMP Amount establishes the Contractor's maximum total compensation for the scope and services defined in the Contract and the GMP Amendment. The Contractor guarantees Final Acceptance and Completion of the Project at or less than the GMP amount and agrees that it will be responsible for any difference between the actual Cost of the Work and the GMP Amount.

[Section 11.7.1.2 Terminal 2 Parking Plaza Contractor Agreement]

Authority staff anticipates that Swinerton will submit a GMP proposal within approximately 120 days of the construction start date at a time when the design has reached a minimum of 60% level of completion. The proposed GMP amounts will include the contractor contingency and allowances based upon specific assumptions and clarifications regarding the Work and final design of the Work, which may include incentive provisions.

Page 8 of 9

The Authority will review, negotiate, and validate Swinerton's GMP proposal so that it is in the best interest of the project. Policy 5.02(4)(b)(iii) requires Board approval for any increase in the contract amount should that amount exceed 4% of the contract value--\$99,800,000 if the Board authorizes the action described in this staff report or the amount of the GMP Amendment once it is established. Staff requests that the Board authorize the President/CEO to negotiate and execute, without further Board approval, amendments/increases to the contract price using remaining uncommitted funds in an amount up to \$127,800,000, the Board approved program budget, to fund unanticipated costs arising from scope changes (examples include, but are not limited to, unknown existing conditions, changes in security, operations, maintenance and/or customer services). Change Orders to the GMP without Board action up to \$127.8 million are consistent with the President/CEO authorizations from previous construction programs like the Green Build and Rental Car Center, where the President/CEO had authority up to the entire program budget amounts.

Staff recommends that the Board approve and authorize the President/CEO to negotiate and execute work authorizations and a GMP amendment with Swinerton after the issuance of the Validation Amendment in order to allow Swinerton to proceed with the completion of 100% design and construction. Staff also recommends that the Board authorize the President/CEO to negotiate and execute change orders, without further Board action, that increase the GMP using remaining uncommitted funds in an amount up to \$127,800,000.

Fiscal Impact:

Prioritization and planning for the Capital Improvement Program ("CIP") is accomplished using a comprehensive approach that involves both the current 5-Year CIP and the long-range 20-Year Capital Plan. Projects are identified by critical need using a tiered ranking system. This ensures that essential projects necessary for operation of the airport receive funding priority.

The Parking Plaza is classified within the ranking structure as being an essential component of preserving Airport access, roadways and parking. In addition to enhanced customer service benefits, the Parking Plaza will generate immediate positive cash flows once the facility opens.

The \$127.8 million cost of the Parking Plaza is accommodated within the 5-Year CIP, funded with Authority cash and up to \$90 million in variable rate debt. All projects determined to be essential in both the 5-Year CIP and the 20-Year Capital Plan are fundable based on the proposed Plan of Finance for FY 2017-2021 currently before the Board for approval. Furthermore, the estimated \$10-13 Million incremental revenue generated by the Parking Plaza will increase debt capacity by up to \$50 Million. This enhances the Authority's ability to fund the ADP.

The incremental revenue also provides cash flows (in excess of those used for debt service) that will assist the Authority's liquidity and ability to fund "pay-as-you-go" projects. In addition to boosting the Authority's debt capacity, the Parking Plaza provides flexibility during the ADP construction to mitigate parking revenue losses as a result of parking lot closures in front of Terminal 1 and, to a lesser extent, the closures of the long term parking to the east of the current Administration offices. During Terminal 1 and Long Term Lot 1 (Harbor Drive) closures, potential lost revenues of \$5-8 Million per year may be preserved due to the additional parking capacity and terminal proximity that the Parking Plaza affords

Page 9 of 9

Authority Stra	tegies:			
his item supports one or more of the Authority Strategies, as follows:				
Community Strategy		☐ Employee Strategy	Financial Strategy	Operations Strategy

Environmental Review:

- A. CEQA: The proposed Parking Plaza was evaluated subject to CEQA, Pub. Res. Code Section 21065 as a project component of the San Diego International Airport Master Plan Final Environmental Impact Report (SCH # 2005091105; SDCRAA #EIR-06-01) certified May 1, 2008, and in an Addendum that was approved July 7, 2014.
- B. California Coastal Act Review: The proposed Parking Plaza was reviewed and approved by the California Coastal Commission in accordance with the California Coastal Act. On August 13, 2015, a Notice of Intent to Issue Permit was granted for CDP No. 6-14-1886, subject to special conditions.

Application of Inclusionary Policies:

The Authority has the following inclusionary programs/policies: a Disadvantaged Business Enterprise (DBE) Program, an Airport Concession Disadvantaged Business Enterprise (ACDBE) Program, Policy 5.12 and Policy 5.14. These programs/policies are intended to promote the inclusion of small, local, service disabled veteran owned, historically underrepresented businesses and other business enterprises, on all contracts. Only one of the programs/policies named above can be used in any single contracting opportunity.

No preferences were applied to the award of the Contractor Agreement with Swinerton; however, Swinerton is required by the contract to work with the Authority in accordance with their small business plan and outreach plan to maximize participation of small, local, historically underutilized and service disabled veteran owned small businesses.

Prepared by:

BOB BOLTON
DIRECTOR, AIRPORT DESIGN & CONSTRUCTION

RESOLUTION NO. 2016-0046

A RESOLUTION OF THE BOARD OF THE SAN DIEGO COUNTY REGIONAL AIRPORT AUTHORITY, APPROVING AND ADOPTING A MIDYEAR ADJUSTMENT TO THE FISCAL YEAR 2016-2020 CAPITAL PROGRAM BUDGET TO FUND AN INCREASE IN THE TERMINAL 2 PARKING PLAZA BUDGET OF \$45,720,000 FOR A VALIDATED PROGRAM BUDGET OF \$127,800,000

WHEREAS, on July 7, 2014, the San Diego County Regional Airport Authority ("Authority") Board ("Board") provided direction to staff: (1) for construction of a Terminal 2 Parking Plaza ("Parking Plaza") of up to 5,000 parking spaces and up to five stories in height to be located in the Terminal 2 surface parking lot and constructed in one or more phases with the initial phase consisting of 3,000 parking spaces in a building three stories high; (2) that the design, construction and operation of the proposed project shall be conducted in accordance with the mitigation measures adopted for the Airport Master Plan; (3) to prepare and submit an application for a coastal development permit to the California Coastal Commission; and

WHEREAS, a preliminary Parking Plaza budget of \$82,080,000 was included in the Board approved FY2015- FY2019 Capital Program Budget; and

WHEREAS, on September 17, 2015, the Board authorized the President/CEO to (1) execute a Contractor Agreement with Swinerton Builders, Inc. ("Swinerton"); and (2) negotiate and execute Work Authorizations for validation phase services, additional design and early construction work with Swinerton, in an amount not-to-exceed \$12,000,000; and

WHEREAS, in October 2015, the Swinerton design-build team began the process of reviewing and validating the project requirements, performing site investigations and developing a concept design, budget and schedule as well as a number of other Validation Phase deliverables required by the contract; and

WHEREAS, from February to April 2016, Authority staff and Swinerton continued with development of the design while working through multiple cost iterations, ultimately arriving at the current proposal that reflects the Authority staff's recommendation for the best balance of scope vs. cost, including contingencies for future market escalation and a less advantageous bidding environment; and

WHEREAS, the Parking Plaza program budget has increased by \$45.7 million from the preliminary budget of \$82.1 million for a total amount of \$127.8 million; and

WHEREAS, the program budget includes Swinerton's design and construction costs as well as the Authority's management cost, owner provided insurance, public art budget and program contingency; and

WHEREAS, Authority Policy 8.50 requires that two percent of construction costs of eligible projects be allocated to public art; and

WHEREAS, the program budget of \$127.8 million includes an increase in eligible costs equal to \$25.0 million, resulting in a \$500,000 increase to the public art budget; and

WHEREAS, the \$127.8 million Parking Plaza is classified within the Capital Improvement Program (CIP) project ranking system as being an essential component of preserving Airport access, roadways and parking; and

WHEREAS, the cost of the Parking Plaza is accommodated within the 5-Year CIP, funded with Authority cash and up to \$90 million in variable rate debt.

NOW, THEREFORE, BE IT RESOLVED that the Board hereby approves and adopts a mid-year adjustment to the Fiscal Year 2016-2020 Capital Program Budget to fund an increase in the Terminal 2 Parking Plaza budget of \$45,720,000 for a Validated Program budget of \$127,800,000; and

BE IT FURTHER RESOLVED that the Board of the San Diego County Regional Airport Authority finds that this Board action is for a project that was evaluated subject to CEQA, Pub. Res. Code Section 21065 as a project component of the San Diego International Airport Master Plan Final Environmental Impact Report (SCH # 2005091105; SDCRAA #EIR-06-01) certified May 1, 2008, and in an Addendum that was approved July, 2014, and was reviewed and approved by the California Coastal Commission in accordance with the California Coastal Act, and on August 13, 2015, a Notice of Intent to Issue Permit was granted for CDP No. 6-14-1886, subject to special conditions.

Resolution No. 2016-0046 Page 3 of 3

AMY GONZALEZ
GENERAL COUNSEL

PASSED, ADOPTED, AND APPROVED by the Board of the San Diego	0
County Regional Airport Authority at a special meeting this 13th day of June,	
2016, by the following vote:	

AYES:	Board Members:	
NOES:	Board Members:	
ABSENT:	Board Members:	
		ATTEST:
		TONY R. RUSSELL DIRECTOR, CORPORATE & INFORMATION GOVERNANCE / AUTHORITY CLERK
APPROVED	AS TO FORM:	

RESOLUTION NO. 2016-0047

A RESOLUTION OF THE BOARD OF THE SAN DIEGO COUNTY REGIONAL **AIRPORT** AUTHORITY, APPROVING AND AUTHORIZING PRESIDENT/CEO TO NEGOTIATE **EXECUTE:** 1) A FIRST AMENDMENT (THE THE "VALIDATION AMENDMENT") TO AGREEMENT WITH SWINERTON BUILDERS, INC., ESTABLISHING A MAXIMUM PROJECT BUDGET \$99,800,000 AND A MASTER PROJECT SCHEDULE FOR THE **DESIGN** AND CONSTRUCTION OF THE TERMINAL 2 PARKING PLAZA: 2) WORK AUTHORIZATIONS AND A **SECOND AMENDMENT** ("GUARANTEED MAXIMUM PRICE AMENDMENT") WITHIN THE MAXIMUM PROJECT **BUDGET AFTER** ISSUANCE OF THE VALIDATION AMENDMENT IN ORDER TO ALLOW COMPLETION OF DESIGN AND CONSTRUCTION: AND 3) FUTURE CHANGE ORDERS USING UNCOMMITTED FUNDS WITHIN THE VALIDATED PROGRAM BUDGET OF \$127,800,000

WHEREAS, on July 7, 2014, the San Diego County Regional Airport Authority("Authority") Board ("Board") provided direction to staff: (1) for construction of a Terminal 2 Parking Plaza ("Parking Plaza") of up to 5,000 parking spaces and up to five stories in height to be located in the Terminal 2 surface parking lot and constructed in one or more phases with the initial phase consisting of 3,000 parking spaces in a building three stories high; (2) that the design, construction and operation of the proposed project shall be conducted in accordance with the mitigation measures adopted for the Airport Master Plan; (3) to prepare and submit an application for a coastal development permit to the California Coastal Commission; and

WHEREAS, on September 17, 2015, the Board authorized the President/CEO to (1) execute a Contractor Agreement with Swinerton Builders, Inc. ("Swinerton"); and (2) negotiate and execute Work Authorizations for validation phase services, additional design and early construction work with Swinerton, in an amount not-to-exceed \$12,000,000; and

WHEREAS, in October 2015, the Swinerton design-build team began the process of reviewing and validating the project requirements, performing site investigations and developing a concept design, budget and schedule as well as a number of other Validation Phase deliverables required by the Contractor Agreement; and

WHEREAS, from February to April 2016, Authority staff and Swinerton continued with development of the design while working through multiple cost iterations, ultimately arriving at the current proposal that reflects the Authority staff's recommendation for the best balance of scope vs. cost, including contingencies for future market escalation and a less advantageous bidding environment; and

WHEREAS, Swinerton has submitted a revised Maximum Project Budget proposal, and the Authority has, (with the help of independent estimators), reviewed and validated Swinerton's revised proposed Maximum Project Budget of \$99,8000,000 for design and construction of Parking Plaza; and

WHEREAS, the Authority has, (with the help of independent schedulers), reviewed and validated Swinerton's proposed construction duration of 21 months from September 2016 in their Master Project Schedule; and

WHEREAS, the Master Project Schedule includes a 5 month closeout period with contract Final Acceptance and Completion occurring in October 2018; and

WHEREAS, the Contractor Agreement contains provisions that allow the Authority to set the validated contractor proposed Maximum Project Budget as the contractor's maximum contract value (price); and

WHEREAS, the Contractor Agreement contains provisions that allow the contractor to commence construction with the Authority's issuance of a Work Authorization; and

WHEREAS, work on the Parking Plaza will proceed with the issuance of progressive work authorizations that will subsequently be included in a Guaranteed Maximum Price Amendment ("GMP"); and

WHEREAS, the Contractor Agreement contains provisions that allow the Authority to convert the delivery of work from a progressive work authorization basis to a GMP to gain overall price and schedule certainty at any time that is in the best interest of the Authority and agreed to by both parties; and

WHEREAS, Authority staff anticipates that Swinerton will submit a GMP proposal within approximately 120 days of the construction start date at a time when the design has reached a minimum of 60% level of completion. The proposed GMP amounts will include the contractor contingency and allowances based upon specific assumptions and clarifications regarding the Work and final design of the Work, which may include incentive provisions; and

WHEREAS, the Authority staff will review, negotiate, and validate Swinerton's GMP proposal so that it is in the best interest of the project; and

WHERAS, the Board finds it in the best interest of the Authority to authorize the President/CEO to negotiate and execute a GMP Amendment within the Maximum Project Budget of \$98,800,000; and

WHEREAS, Authority Policy 5.02(4)(b)(iii) requires Board approval of any increase in contract value in excess of 4% of the contract amount; and

WHEREAS, Authority staff recommends that the Board authorize the President/CEO to negotiate and execute, without further Board action, change orders not to exceed \$127,800,000, which is the Board approved Program Budget, to fund unanticipated costs arising from scope changes.

NOW, THEREFORE, BE IT RESOLVED that the Board hereby approves and authorizes the President/CEO to negotiate and execute a First Amendment (the "Validation Amendment") to the Agreement with Swinerton Builders, Inc., establishing a Maximum Project Budget of \$99,800,000 and a Master Project Schedule of twenty six (26) months beginning in September 2016 and resulting in Final Completion and Acceptance no later than October 2018; and

BE IT FURTHER RESOLVED that the Board hereby approves and authorizes the President/CEO to execute Work Authorizations and a Second Amendment ("Guaranteed Maximum Price Amendment") within the Maximum Project Budget after the issuance of the Validation Amendment in order to allow completion of 100% design and construction; and

BE IT FURTHER RESOLVED that the Board finds it is in the best interest of the Authority to authorize the President/CEO to negotiate and execute future change orders, without further Board action, in an amount not to exceed \$127,800,000, which is the Program Budget; and

Resolution No. 2016-0047 Page 4 of 4

BE IT FURTHER RESOLVED that the Board of the San Diego County Regional Airport Authority finds that this Board action is for a project that was evaluated subject to CEQA, Pub. Res. Code Section 21065 as a project component of the San Diego International Airport Master Plan Final Environmental Impact Report (SCH # 2005091105; SDCRAA #EIR-06-01) certified May 1, 2008, and in an Addendum that was approved July, 2014, and was reviewed and approved by the California Coastal Commission in accordance with the California Coastal Act, and on August 13, 2015, a Notice of Intent to Issue Permit was granted for CDP No. 6-14-1886, subject to special conditions.

PASSED, ADOPTED, AND APPROVED by the Board of the San Diego County Regional Airport Authority at a special meeting this 13th day of June, 2016, by the following vote:

AYES:	Board Members:	
NOES:	Board Members:	
ABSENT:	Board Members:	
		ATTEST:
		TONY R. RUSSELL DIRECTOR, CORPORATE & INFORMATION GOVERNANCE / AUTHORITY CLERK
APPROVED	O AS TO FORM:	
AMY GONZ		



LET'S GO.

Approve and Adopt a Mid-year Adjustment of the Capital Program Budget for Fiscal Years 2016-2020 to Fund an Increase in the Terminal 2 Parking Plaza Program Budget; and Approve and Authorize the President/CEO to Negotiate and Execute a First Amendment to the Swinerton Builders, Inc., Agreement to Establish a Maximum Contract Value and to Negotiate and Execute Future Work Authorizations and a Future Guaranteed Maximum Price Amendment

June 13, 2016

Presented by:
Bob Bolton
Director, Airport Design & Construction



Presentation Topics Terminal 2 Parking Plaza

Justification

Key Project Milestones

Project Site & Phasing

Unique Features

Program Evolution


Program Budget / Metrics

Small / Local Business Participation

Financial Update

Next Steps & Board Actions





Terminal 2 Close-in Parking

SDIA Has Observable Close-In Parking Problem





SDIA Has Observable Close-In Parking Problem



Parking Analysis Concludes Demand for Terminal-Area Parking

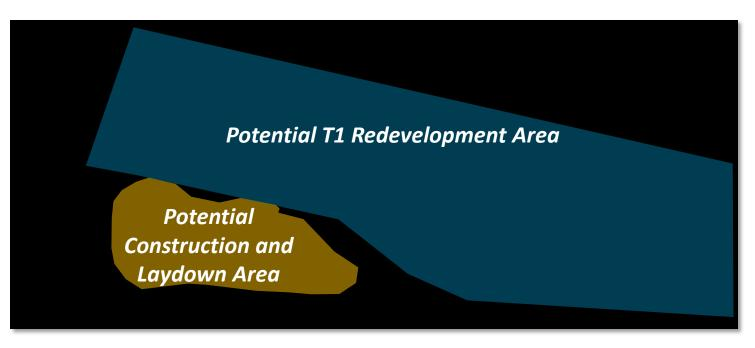
- 7,000 total public spaces required within walking distance of the terminals by 2035
- 3,000 parking spaces needed for T2 customers immediately
- Passenger surveys demonstrate the need for additional close-in parking
- Traffic impacts would be minimal due to additional parking
- Parking Structure fits in plan of finance (CIP)

Parking Plaza Justification

- Building vertically optimizes airport's land use of 661 acres and provides additional close-in parking
- Additional close-in parking is convenient and preferred by customers
- Convenient parking enhances customer service and generates additional revenue
- Structured parking creates a new category of "Covered Parking"
- Additional parking capacity is needed to minimize impacts during construction of the replacement of Terminal 1 (ADP)

A Parking Plaza at Terminal 2 Can Mitigate Loss of Terminal 1 Spaces During ADP Construction

ADP will likely displace part or all of 1,300-spaces in T1 Lot



Previous Board Approvals

July 7,2014 Board Meeting:

- Prepare & submit Coastal Commission development permit application
- Commence steps toward project design and construction of:
 - o 3 story parking plaza
 - 3,000 parking space capacity
 - Located in Terminal 2 Parking Lot

September 17,2015 Board Meeting:

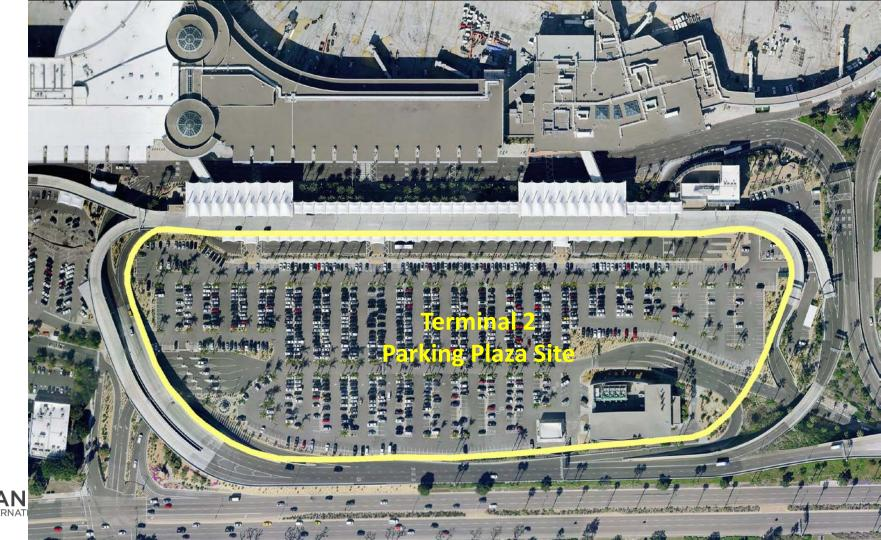
- Execute a Design-Build Agreement with Swinerton Builders
- Execute Work Authorization with Swinerton Builders for a not-to-exceed amount of \$12 Million for validation phase services, additional design and early construction work

Coastal Commission Approval

- August 13, 2015 California Coastal Commission Approved Coastal Development Permit for the Parking Plaza
 - Following Conditions must be met before the permit is issued
 - 1. Final Plans
 - 2. Public Transit Outreach Program
 - 3. Annual Progress Report on Public Transit Improvements
 - 4. Future Coastal Development Permit Submittals
 - 5. Erosion Control and Construction BMP's Plan
 - 6. Water Quality Technical Report
 - 7. Operation And Maintenance Plan
 - 8. Staging Area and Public Access Plan
 - 9. Final Landscape Plans
 - Final Permit is anticipated to be issued in July 2016

Key Project Milestones

Anticipated Milestone Events	Planned Dates
Schematic Design Completion	May 09, 2016
Enabling Work	June 2016 - Sep 2016
Request Board Approval of Validated Program Budget & Maximum Project Budget for Design-Builder	June 13, 2016
Coastal Development Permit to be Issued	July 2016
T2 Parking Lot Closure Start	August 01, 2016
Construction Start	September 2016
Construction Substantial Completion	May 2018
Parking Plaza Operational	End of May 2018
Contract Final Acceptance & Completion	October 2018







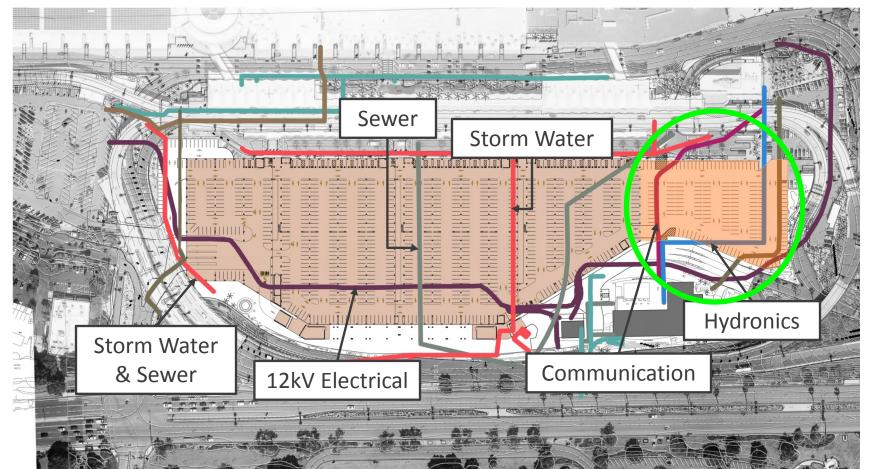
Public Outreach Sustained Program (September-ongoing)

- Communication plan
- Construction hotline
- Construction alert system
- Milestone media relations

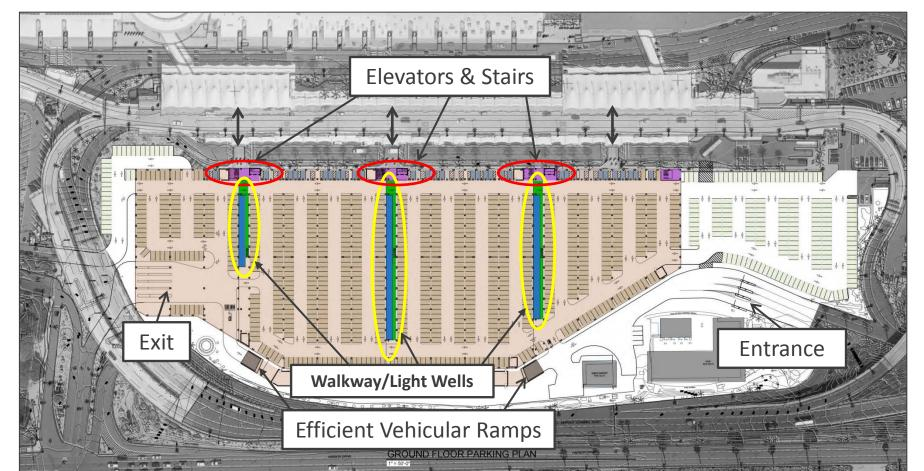




Parking Plaza - Existing Utilities



Parking Plaza - 2901 Parking Stalls





Walkways & Open Stairs in the Light Wells



Parking Access & Revenue Control System



Parking Guidance System

Unique Features

View from Elevated Road



Unique Features - Glass Elevators

Harbor Drive View



Unique Features - Landscaping & Balcony

0

Parking Plaza - North Elevation



2 Public Art Opportunities



3 Elevator Lobbies (3 Art Locations)



3 Light Wells (3 Art Locations)

Program Evolution

Basis for Preliminary \$82 Million Program Budget:

- Budget Based on 2009 Green Build Cost Metrics
 - Favorable construction period
 - As part of larger program
 - Construction team already onsite
- Basic Parking Structure
 - Assumed Construction Cost: \$20,000 / Parking Space
 - Customer service technology has advanced
 - Site impacts were not fully evaluated
 - Enabling works were not included
- Pre-dates Programming Effort Completed in 2015

Program Evolution

- Design Builder Selected September 2015
 - Preliminary Program and Budget Were Evaluated
- Program Validation Phase Oct. 2015 to Feb. 2016
 - Included Preliminary Design Effort
 - Construction Industry Input
 - Specific Site Investigation Effort
- Maximum Project Budget Developed March 2016
 - Independent Cost Estimate Solicited and Obtained by the Authority
 - Allocated Budget for Risk Mitigation

Program Evolution - Cost Refinements

Changes to Preliminary Program Budget

- Market Escalation: Since Budget was set in 2009
- Forecast Continuing Market Escalation
- Less Competitive Bidding Environment

Technology

- Advanced Parking Access and Revenue Control System
- Advanced Parking Guidance System (PGS)
- Enhanced Public Wi-Fi System

Program Evolution - CIPOC

April 28, 2016

- CIPOC requested more detail about what caused the budget increase?
- What scope was removed to reduce the budget?

Program Evolution - Scope/Budget Increase

- Soil Conditions/Liquefaction Deep Foundations
- Environmental Mitigation Contaminated Soil (Not Uniform)
- Seismic Zone Enhanced Structure
- Utilities Relocation
- Reconfiguration of Adjacent Parking Lot
- Multiple Elevator Lobbies
- Multiple Light Wells
- Safety by Design
- Compliance With New Storm Water Permit

Program Evolution Scope / Cost Increases to Preliminary Budget

Changes in Assumed Costs	1	l Program Cost
Approved Budget (Basic Garage)	\$	82,080,000
Proposed Increase to Budget	\$ 4	15,720,000
Proposed Validated Program Budget (Enhanced Garage)	\$ 12	27,800,000

Scope / Cost Increases to Preliminary Budget

Changes in Assumed Costs		Budget
1. Customer Service & Advanced Technology:		4.40=.000
- Advanced Revenue Control and Parking Guidance	\$	4,195,000
- Advanced Technologies Including Public Wi-Fi	\$	4,508,000
- Enhanced Way-finding	\$	1,715,000
- Enhanced Customer Service Elements (Architectural)	\$	1,590,000
2. Site Impacts:		
- Poor Soil Conditions (Deep Foundations/Structural)	\$	7,350,000
 Contaminated Soils / Unforeseen Conditions 	\$	2,507,000
3. Enabling Works:		
- Utilities Relocation	\$	2,699,000
- Reconfiguration of NTC Lot	\$	1,645,000
4. Other items:		
- Safety by Design	\$	2,719,000
- Storm Water Reuse	\$	2,197,000
- Escalation (Attributable Balance)	\$	14,559,000
Changes in Budget	\$	45,720,000

Program Evolution Validation Phase Scope / Cost Reductions

Scope / Cost Reductions From Initial Program Estimate	
Initial Validated Cost Estimate of Total Program	\$ 159,800,000
Proposed Validated Program Budget	\$ 127,800,000
Validation Phase Cost Reductions	\$ 32,000,000

Program Evolution Scope / Cost Reductions

Validation Phase Cost Reductions	Full Cost Savings
Eliminated Elements on the Roof	\$ 5,300,000
Adjusted Building Footprint size	\$ 7,500,000
Adjusted Building Lifespan (Coatings and Additives in Concrete)	\$ 4,400,000
Architectural / Landscape Design Scenarios	\$ 2,000,000
Adjusted Elevator Size (7,000 to 4,000 lbs.) and Type (3 to 1 sided Glass)	\$ 2,700,000
Adjusted Enhanced Lighting Levels (5fc at parking and 10 fc at pedestrian areas)	\$ 2,300,000
Alternate Deep Foundation	\$ 800,000
Adjusted Information Technology Systems (DAS, FIDS, CUSS, Geofencing)	\$ 4,700,000
Eliminate Multi-level Walkways in Light Wells	\$ 1,100,000
Miscellaneous Cost Reductions	\$ 1,200,000
Savings in Construction Cost Scenarios	\$ 32,000,000

Validated Program Budget

Description	Validated Program Budget
Design Build Contractor Costs:	
 Construction Budget 	\$ 89,900,000
- Design Budget	\$ 9,900,000
Contract Value (Design Builder's Maximum Project Budget)	\$ 99,800,000
Authority Cost:	
 Public Art Budget 	\$ 1,700,000
 PM/CM, Insurance & Permit Fees 	\$ 19,300,000
Subtotal – Validated Budget	\$ 120,800,000
Authority Program Contingency (5.8%)	\$ 7,000,000
TOTAL:	\$ 127,800,000

Parking Structure Construction Cost Comparison (Benchmark)

Costs have been adjusted for escalation and location factors

Does not include cost of enabling work, utilities relocation and soft costs (industry standard)

Construction Cost Comparison	Status	Number of Stalls	Cost per Stall
Wichita (ICT)	Open May 2015	1600	\$ 28,812
SAN Parking Plaza	Design	2901	\$ 29,689
Austin Bergstrom Int. Airport (AUS)	Planning	5000	\$ 29,822
San Francisco (SFO)	Design	3600	\$ 30,397

Parking Structure Comparative Metrics

Airport Parking Structures In Past 2 Years	Range	SAN
Design Cost (10.5%)	\$5M to \$13M	\$9.1M
Construction Cost (Adjusted for Escalation and Location)	\$46M to \$182M	\$86.1M*
Square Foot/Parking Stall	326 to 420 sft	338 sft
Cost/Square Foot	\$80 to \$96	\$94.30

^{* \$86.1}M Parking Plaza + \$3.8M enabling & utilities relocation = Total of \$89.9M DB's Construction Budget

Design & Pre-Construction Local & Small Business Participation

(Dollars Awarded to Date)

Overall	Dollars
Total Dollars Awarded to Date	\$3.9 million
Local Business Participation	\$2.4 million
Small Business Participation	\$1.9 million



Local & Small Business Outreach Milestones

Anticipated Milestone Events	Planned Dates	
Lunch and Learn Outreach Event	December 2015	
Update SDCRAA's Subcontracting Webpage	January 2016	
Create a Swinerton T2PP Project Website	January 2016	
Create a Portal for SDCRAA Vendors	January 2016	
T2PP Small Business Kick-off Event	February 2016	
E-blast to SDCRAA Vendors	March 2016	
Submit Updated Outreach Plan	April 2016	
Four Regional Opportunity Awareness Events (South, East, North, Central)	May – June 2016	
Training Workshops	June 2016	
Partnering Event for Electrical Package	June 2016	



Financial Analysis

Major Assumptions

- ➤ Total Parking Spaces 2901
- ➤ Project Costs \$127.8 million
- Funding: Up to \$90 million of variable rate debt. Balance in cash.
- ➤ Scenario 1 Low Utilization
- Scenario 2 High Utilization



Financial Analysis

Scenario Assumptions & Metrics	Scenario 1 Low Utilization	Scenario 2 High Utilization
Average Plaza Utilization	68%	79%
Average Annual Incremental Revenue	\$9.8 million	\$13.2 million
Average Annual Debt Service (10 Years)	\$9.7 million	\$9.7 million
Average Annual Net Incremental Revenue	\$0.1 million	\$3.5 million
Payback Period	15.5 years	12.1 years
Net Present Value	Break Even – \$0.0 million	\$45.8 million



Parking Plaza

Actual costs as of April 30, 2016

(amounts expressed in thousands)

Parking Plaza Project	Proposed Project Costs	Actual Costs	Remaining Unspent
Totals	\$ 127,800	\$ 6,468	\$ 121,332
Grand Total	\$ 127,800	\$ 6,468	\$ 121,332

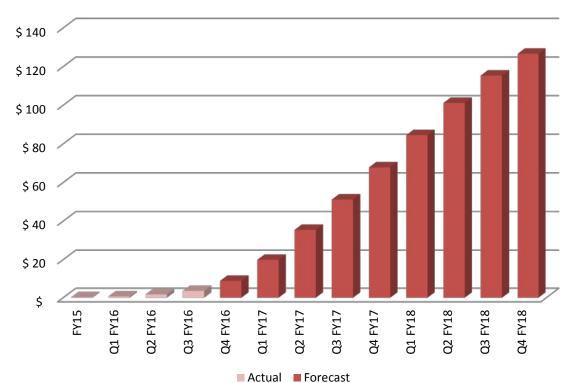


Parking Plaza Cost Trend

As of April 30, 2016

(amounts expressed in millions)

Parking Plaza Cost Trend¹





Recommendation for Board Approval

Approving and authorizing adoption of a mid-year adjustment to the Fiscal Year 2016-2020 Capital Program Budget to fund an increase in the Terminal 2 Parking Plaza budget of \$45,720,000 for a Validated Program budget of \$127,800,000.

Approving and authorizing the President/CEO to negotiate and execute: 1) a First Amendment ("Validation Amendment") to the Agreement with Swinerton Builders, Inc., establishing a Maximum Project Budget of \$99,800,000 and a Master Project Schedule for the design and construction of the Terminal 2 Parking Plaza; 2) Work Authorizations and a Second Amendment ("Guaranteed Maximum Price Amendment") within the Maximum Project Budget after the issuance of the Validation Amendment in order to allow completion of 100% design and construction; and 3) future changes orders using uncommitted funds within the Validated Program Budget of \$127,800,000.

Next Steps

Late July **June 2016** September June 2016 August **Start Enabling** 2016 2016 Coastal **Work of Utilities** 2016 **Start Construction Board Meeting Development Relocation & Close Terminal 2** Permit to be **Parking Lot Parking Lot** Issued Reconfigure **Event**







Questions?



San Diego County Regional Airport
Authority FY 2017 Proposed
Budget & FY 2018 Proposed
Conceptual Budget
Budget Workshop

Presented by:

Scott Brickner, Vice President Finance & Asset Management/Treasurer




Agenda

- 1. Organizational Strategies
- 2. Organizational Initiatives
- 3. Economic, Industry and Credit Overview
- 4. Budget Objectives
- **5.** Budget Process

- **6.** Budget Overview
 - Revenue
 - Expense
- 7. Capital Program Budget
- 8. Plan of Finance FY 2017-2021
- 9. Conclusion
- 10. Appendix
 - Expense Overview
 - Division Expense Budgets
 - Capital Program





Organizational Strategies



Strategies



Community

Be a trusted and highly responsive agency



Customer

Achieve the highest level of internal and external customer satisfaction



Employee

Achieve the highest level of employee commitment and performance



Financial

Enhance the financial position of the Airport Authority



Operations

Operate our airport in a safe, secure, environmentally sound, effective and efficient manner





Organizational Initiatives



Sustainable Organization

Our Commitment:

Plan and build an enduring and resilient customer-focused enterprise by effectively managing our financial; social; and environmental risks, obligations and opportunities





FY 2017 Initiatives



Develop a five-year strategic plan to include the following three sustainable elements:



Maintain a Sustainable Long Term Capital Plan



Focus on Revenue Generation and Cost Control



Strategically Engage Our Employees in Sustainable Business Practices





Economic Industry and Credit Overview



US Economy Growth

- Main economic indicators all showed growth through 2015:
 - U.S. GDP grew 2.4%
 - Equity markets:

DJIA: -2.2%S&P 500: -0.7%

- U.S. unemployment declined from 5.6% to 5.0%
- San Diego unemployment declined from 5.4% to 4.8%
- YTD 2016 equity markets have followed a V-pattern, first dropping substantially and then recovering in recent weeks

Dow Jones Industrial Avg. and S&P 500 Indices



U.S. Gross Domestic Product



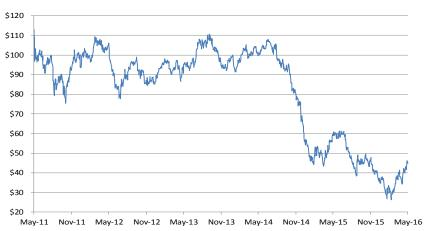
U.S. Unemployment Rates



Oil Prices & Interest Rates Remain Near Recent Historical Lows

- Crude oil prices fell 24.3% in the last 12 months
- Current oil price trades in the \$40+/- range (i.e., the middle of its 52-week range of \$26 \$61)
- 30-year U.S. Treasury Rate increased 26 bps in 2015
- 30-year U.S. Treasury Rate (YTD) the rate has decreased 35 bps (as of May 3, 2016)

WTI Crude Oil Price (Per Barrel)



U.S. Treasury Yields

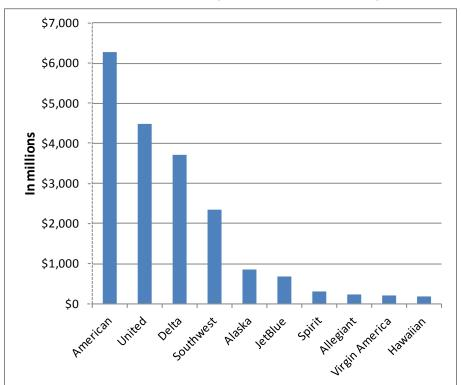




Airline Industry Overview

- All major US airlines recorded a profit in 2015 and the domestic industry collectively realized a \$19.3B profit (excluding special items), up from \$11.7B in 2014
- Main drivers of profit growth include booming domestic demand, sharply lower oil prices and continued pricing power due to industry consolidation
- Load factors remain at record highs as aircraft are increasingly full for most US airlines
- Network and Fleet Restructuring: Airlines are continuing to pare down service to smaller and unprofitable airports and focus on ordering large, fuel efficient aircraft to replace aging fleets

2015 Net Income (excluding Special Items)





Moody's U.S Airports 2016 Outlook Remains Positive

Key drivers are:

- Enplanement growth
- Airlines expected to expand their seat capacity between 3% and 4.5% by adding larger planes and /or seat densification
- Continued U.S. economic expansion
- Higher parking and concession revenues
- Continued low fuel prices



SDCRAA Strong Credit

Fitch affirms A+ Senior and A Subordinate ratings with a stable outlook

Moody's affirms A1 Senior and A2 Subordinate ratings and revises the outlook from stable to positive


Moody's affirms A3 rating with stable outlook on special facility bonds

Key Rating Rationale:

- Strong Service Area: The airport's strong enplanement base is serviced by a diverse group of airlines and benefits San Diego county's service area.
- Robust enplanement growth

- Favorable Hybrid Airline Agreement: The airport has a hybrid use and lease agreement, which is residual on the airfield and compensatory in the terminal.
 - Conservative Fixed Rate Debt Profile
 - Strong Debt Service Coverage and liquidity ratios

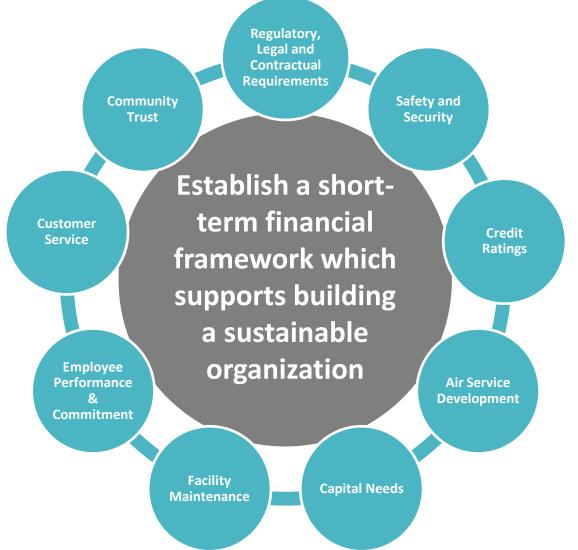




Budget Objectives



Budget Objective



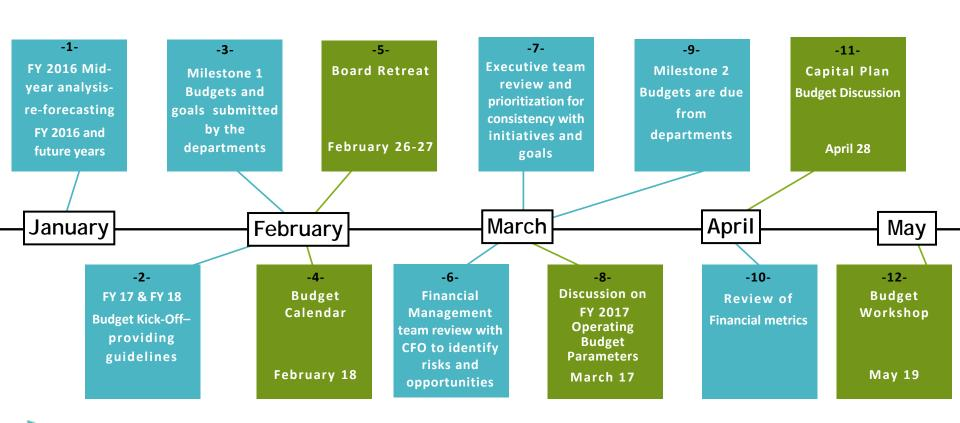




Budget Process



Budget Process





Budget Process

FY 2017 Expenses Milestone 2 vs. Milestone 1

	FY 2017	FY 2017	Inc / (Dec)
	M1	Proposed	FY 2017 M2
Operating Expenses:	Budget	Budget	vs FY 2017 M1
Total Personnel Expenses	\$47,070,663	\$45,555,883	\$ (1,514,781)
Non-Personnel Expenses			
Contractual Services	46,543,344	44,698,463	(1,844,880)
Safety and Security	28,850,700	29,061,387	210,687
Space Rental	10,191,450	10,191,450	-
Utilities	13,309,309	12,903,213	(406,096)
Maintenance	15,530,767	14,665,767	(865,000)
Operating Equipment & Systems	453,383	365,314	(88,069)
Operating Supplies	464,557	446,912	(17,645)
Insurance	1,012,758	1,012,758	-
Employee Programs	1,355,538	1,328,398	(27,140)
Business Development	2,655,618	2,564,368	(91,250)
Equipment Rentals & Repairs	2,906,395	2,727,672	(178,723)
Tenant Improvements	900,000	900,000	-
Total Non-Personnel Expenses	124,173,819	120,865,702	(3,308,117)
Total Operating Expenses	171,244,482	166,421,585	(4,822,897)
Non-Operating Expenses:			
Joint Studies/Sound Attenuation	14,834,811	14,834,811	-
Debt Service	81,147,636	80,841,954	(305,681)
Legal Settlements Expense	10,000	10,000	
Total Non-Operating Expenses	95,992,447	95,686,765	(305,681)
Total Expenses	267,236,929	262,108,350	(5,128,579)
Equipment Outlay	2,405,000	1,525,650	(879,350)
Total Authority Expenses incl Equip Outlay	\$ 269,641,929	\$ 263,634,000	\$ (6,007,929)



Budget Overview



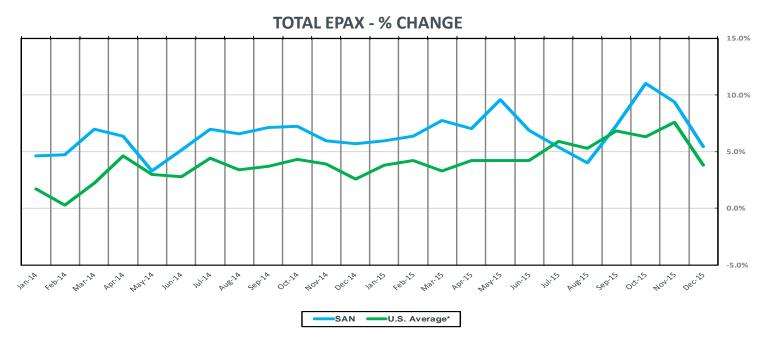


Revenue Budget Overview



Revenue Budget Assumptions SDIA Passenger Traffic

SDIA Traffic growth has outperformed national average





^{*} U.S. Average is based on T-100 Market Reporting Data from the DOT Bureau of Transportation Statistics.

LET'S GO.

Enplanements

- FY 2017 Proposed Budget of 10.6M, 2.5% increase over FY 2016 Forecast of 10.4M
- FY 2018 Proposed Conceptual Budget of 10.8M, 2.0% increase over FY 2017 Proposed Budget of 10.6M

(in thousands)

Fiscal Year
2015
Actuals
2016
Budget / Forecast
2017
2018

FY 16 Budget Enplanements	% Change Year over Year
9,713	_
9,828	1.2%
9,995	1.7%
10,125	1.3%

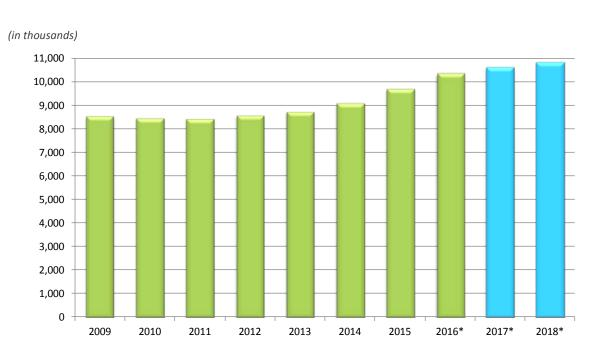
FY 17 Budget Enplanements	% Change Year over Year	
9,713	_	
10,352	6.6%	
10,611	2.5%	
10,823	2.0%	

Change vs FY 16
Budget
_
524
616
698



23

Annual Enplaned Passenger Traffic

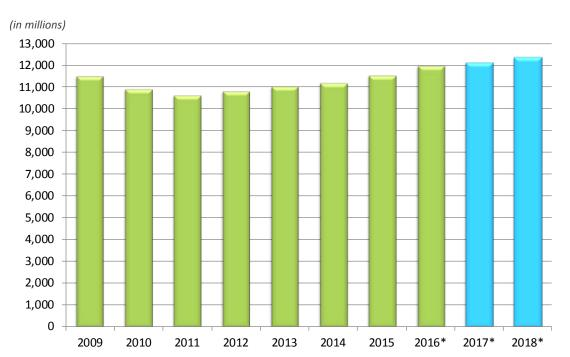


Fiscal Year	Enplaned Passengers	% Change
2009	8,536	-9.1%
2010	8,454	-1.0%
2011	8,441	-0.2%
2012	8,575	1.6%
2013	8,738	1.9%
2014	9,082	3.9%
2015	9,713	6.9%
2016*	10,352	6.6%
2017*	10,611	2.5%
2018*	10,823	2.0%



^{*} Projected FY 2016 and Budgeted FY 2017 & FY 2018

Landed Weight



Fiscal Year	Landed Weight	% Change
2009	11,497	-8.0%
2010	10,893	-5.3%
2011	10,606	-2.6%
2012	10,820	2.0%
2013	11,016	1.8%
2014	11,187	1.6%
2015	11,524	3.0%
2016*	11,979	3.9%
2017*	12,108	1.1%
2018*	12,350	2.0%



^{*} Projected FY 2016 and Budgeted FY 2017 & FY 2018

Airline Revenue - recovery methodology remains the same

<u>Fiscal Year</u>	<u> Airfield</u>	<u>Terminal</u>	Security	<u>CUPPS</u>
FY 2017	100%	70%	95%	100%
FY 2018	100%	70%	95%	100%

Terminal Concessions

• FY 2017 – FY 2018 revenue reflects current actual Sales per Enplaned Passenger (SEP) rate which is higher than budgeted in FY 2016

Car Rental License Fees

- FY 2017 FY 2018 revenue reflects current actual SEP rate which is lower than budgeted in FY 2016
- Full year of RCC expense cost recovery



26

Revenue Budget Assumptions (Cont'd)

Parking Revenue

- Parking Plaza construction expected to begin in August 2016, and continue for 21 months
- Assuming a drop in T2 parking activity due to construction
- Valet revenue increase during construction
- Scheduled FY 2017 Parking rate increase for Short-Term lots and Valet

Ground Rentals

- Full year of Rental Car Center (RCC)
- Ground Transportation
 - Cost recovery methodology
- Non-Operating Revenue: Customer Facility Charges (CFC)
 - CFC increases from \$7.50 to \$9.00 per day in January 2017



27

Ground Transportation Cost Recovery Methodology

- Trip fees and permit fees will be established and set for FY 17 and FY 18
- Trip fees and permit fees adjusted for incentive plan
 - Reduced user fees 25% discount for all converted vehicles
 - Increased user fees 75% premium in FY 2017 and 100% premium in FY 2018 for non-converted vehicles

Determine **Expenses**

Operating & Maintenance
Administrative
Depreciation

Determine usage

(based on annual vehicle trips)

Allocate expenses to modes

(based only on their use or direct benefit)

Develop Cost

Recovery

Calculations

Trip Fees
Permit Fees



Ground Transportation Expenses FY 2015 – FY 2018

Ground Transportation Costs	FY 2015 Actual	FY 2016 Forecast	FY 2017 Proposed Budget	FY 2018 Proposed Conceptual Budget
Operating & Maintenance Expenses				
Airport Traffic Officers (ATOs)	\$ 5.1	\$ 5.2	\$ 5.4	\$ 5.5
Customer Service Representatives (CSRs)	0.8	0.8	0.8	0.9
Ground Transportation departmental costs	0.9	1.0	1.0	1.0
Roadways maintenance & landscaping	0.9	1.0	1.1	1.2
Hold lot O&M costs	0.3	0.3	0.3	0.3
Subtotal	\$ 8.0	\$ 8.3	\$ 8.6	\$ 8.9
General and Administrative (G&A) %	19.9%	20.6%	20.2%	20.5%
SDCRAA G&A costs	\$ 1.6	\$ 1.7	\$ 1.7	\$ 1.8
Depreciation of roadway assets	4.2	4.2	4.6	4.6
Total	\$ 13.8	\$ 14.2	\$ 14.9	\$ 15.3



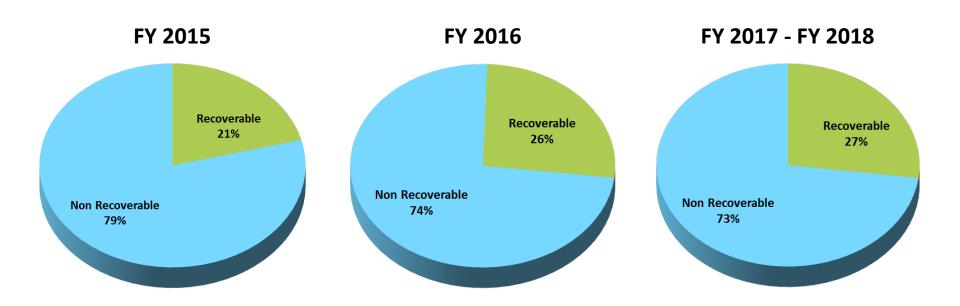
Trips by Mode - Methodology

- Enplanement growth used to increase trips for modes for FY 2016 through FY 2018
- FY 2017 TNC trips based on FY 2016 YTD trips Taxi, shuttle and private vehicles modes adjusted for TNC effect
- FY 2016 estimates compared to FY 2016 YTD actuals for reasonableness for taxis, shuttles and courtesy

Mode	Actual	Estimated Trips	Estimated Trips	Estimated Trips
(in thousands)	FY 2015	FY 2016	FY 2017	FY 2018
Recoverable Modes				
Taxicabs	903	830	825	841
TNC	=	600	646	659
Off-airport parking	251	204	208	212
Hotel / Motel shuttles	161	166	170	173
Limousines	97	103	106	108
Vehicles for hire	111	101	96	98
Sub-Total	1,523	2,004	2,050	2,091
Non-Recoverable Modes				
Private vehicles	4,200	4,116	4,214	4,291
Public transit, Authority and airport vehicles	835	888	830	846
Rental car shuttles	575	455	336	343
Airport parking shuttles	135	144	148	151
Charter buses	3	3	3	3
Sub-Total	5,748	5,607	5,531	5,634
TOTAL	7,271	7,612	7,581	7,726



Ground Transportation Expense Cost Recovery





Vehicles Mode Cost Allocation – FY 2017

(in thousands) **Estimated FY 2017** Total G&A Total **FY 2017** FY 2017 Mode FY 2017 Trips **O&M Costs** (20.2%)Depreciation **Allocated Costs** Share **User Fee** (a) (b) (b/a) of Trips Recoverable Modes Ś Ś 825 \$ 1.952 Ś 394 Ś 838 3.185 3.86 Taxicabs 10.9% 906 1,434 TNC 646 8.5% 183 345 2.22 Off-airport parking 208 2.7% 214 43 133 390 1.87 Hotel / Motel shuttles * 170 2.2% 174 35 108 318 4,476 Limousines 106 1.4% 109 22 68 198 1.87 Vehicles for hire 96 1.3% 165 33 95 293 3.06 Sub-Total \$ 711 \$ 1,588 \$ 2,050 27.0% \$ 3,520 5,818 Non-Recoverable Modes Private vehicles 4,214 55.6% 3,835 \$ 775 \$ 2,254 \$ 6,864 Public transit, Authority and airport vehicles 830 10.9% 755 153 444 1,352 Rental car shuttles 336 4.4% 306 62 180 547 277 Airport parking Shuttles 148 2.0% 152 31 94 Charter buses 3 0.0% 3 1 2 5 Sub-Total 5,531 73.0% \$ 5,051 \$ 1,020 \$ 2,974 9,045 **TOTAL** 7,581 100.0% 8,571 \$ 1,731 \$ 4,561 \$ 14,864

^{*} User fee based on permit fee, estimated vehicles in this mode total 71 Vehicles

Vehicles Mode Trip Fee – FY 2017

Mode	FY 2017 Base User Fee	25% Incentive Plan Reduced User Fee	75% Incentive Plan Increased User Fee	
Recoverable Modes				
Taxicabs	\$ 3.86	\$ 2.90	\$ 6.76	
TNC ¹	2.22	1.67	3.89	
Off-airport parking	1.87	1.40	3.28	
Hotel / Motel shuttles ²	4,476	3,357	7,834	
Limousines	1.87	n/a	n/a	
Vehicles for hire	3.06	2.30	5.36	

² User fee based on permit fee; estimated vehicles in this mode total 71 vehicles



¹ TNCs are not reporting converted vehicles and are paying premium user fees

Vehicles Mode Cost Allocation - FY 2018

(in thousands)							
Mode	Estimated	FY 2018	Total	G&A	Total	FY 2018	FY 2018
	FY 2018 Trips	Share	O&M Costs	s (20.5%)	Depreciation	Allocated Costs	User Fee
	(a)	of Trips				(b)	(b/a)
Recoverable Modes							
Taxicabs	841	10.9%	\$ 2,007	\$ 412	\$ 822	\$ 3,241	\$ 3.85
TNC	659	8.5%	938	192	349	1,480	2.25
Off-airport parking	212	2.7%	221	45	134	401	1.89
Hotel / Motel shuttles *	173	2.2%	180	37	109	327	4,602
Limousines	108	1.4%	113	23	68	204	1.89
Vehicles for hire	98	1.3%	170	35	95	300	3.07
Sub-Total	2,091	27.1%	\$ 3,629	\$ 744	\$ 1,579	\$ 5,951	
Non-Recoverable Modes							
Private vehicles	4,291	55.5%	\$ 3,980	\$ 816	\$ 2,276	\$ 7,072	
Public Transit, Authority and Airport vehicles	846	11.0%	785	161	449	1,395	
Rental car shuttles	343	4.4%	318	65	182	565	
Airport parking shuttles	151	2.0%	157	32	95	285	
Charter buses	3	0.0%	3	1	2	6	
Sub-Total	5,634	72.9%	\$ 5,243	\$ 1,075	\$ 3,003	\$ 9,322	
TOTAL	7,726	100.0%	\$ 8,872	\$ 1,819	\$ 4,582	\$ 15,273	



^{*} User fee based on permit fee, estimated vehicles in this mode total 71 vehicles

Vehicles Mode Trip Fee – FY 2018

Mode	FY 2018 Base	25% Incentive Plan Reduced	100% Incentive Plan Increased		
	User Fee	User Fee	User Fee		
Recoverable Modes					
Taxicabs	\$ 3.85	\$ 2.89	\$ 7.70		
TNC ¹	2.25	1.68	4.49		
Off-airport parking	1.89	1.41	3.77		
Hotel / Motel shuttles ²	4,602	3,451	9,204		
Limousines	1.89	n/a	n/a		
Vehicles for hire	3.07	2.30	6.14		

² User fee based on permit fee; estimated vehicles in this mode total 71 vehicles



¹ TNCs are not reporting converted vehicles and are paying premium user fees

User Fees Comparison

					AFV ¹	_	Non AFV			
Mode	Base user fee			25% ı	educed us	er fee	Premium user fee			
	FY 2016	FY 2017	FY 2018	FY 2016	FY 2017	FY 2018	50% FY 2016	75% FY 2017	100% FY 2018	
Taxicabs	\$3.61	\$3.86	\$3.85	\$2.71	\$2.90	\$2.89	\$5.41	\$6.76	\$7.70	
Shuttles	\$2.36	\$3.06	\$3.07	\$1.77	\$2.30	\$2.30	\$3.54	\$5.36	\$6.14	
Limousines	\$1.90	\$1.87	\$1.89	n/a	n/a	n/a	n/a	n/a	n/a	
Hotel/Motel	\$3,412	\$4,476	\$4,602	\$2,559	\$3,357	\$3,451	\$5,118	\$7,834	\$9,204	
Off-Airport Parking	\$1.90	\$1.87	\$1.89	\$1.42	\$1.40	\$1.41	\$2.85	\$3.28	\$3.77	
TNC	\$1.84	\$2.22	\$2.25	\$1.38	\$1.67	\$1.68	\$2.76	\$3.89	\$4.49	



¹ Additional 25% reduced user fee in FY 2016 for September 1, 2014 – June 30, 2016; AFV refers to Alternative Fuel Vehicles

FY 2017 Proposed – FY 2018 Proposed Conceptual Revenue Budget Summary

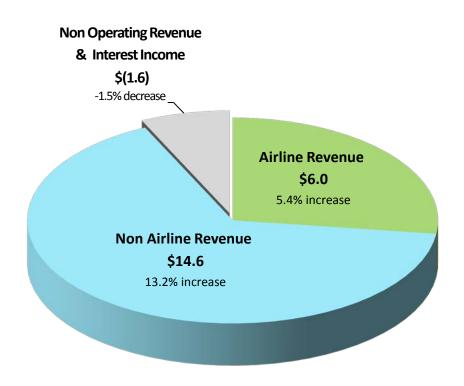
	FY 2015	FY 2016	FY 2017	FY 2017	Inc / (Dec)	%	Inc / (Dec)	%	FY 2018	Inc / (Dec)	%
	Actuals	Budget	Conceptual	Proposed	FY 17 vs FY 16	Change	FY 17 Proposed	Change	Conceptual	FY 18 Conceptual	Change
			Budget	Budget	Budget	vs FY17 Conceptual		Budget	vs FY 17 Budget		
Operating Revenue:											
Airline Revenue											
Landing Fees	\$ 21,390,056	\$ 24,612,835	\$ 26,210,325	\$ 26,620,940	\$ 2,008,105	8.2%	\$ 410,615	1.6%	\$ 28,740,510	\$ 2,119,569	8.0%
Aircraft Parking Fees	2,715,854	2,875,302	3,039,706	2,907,647	32,345	1.1%	(132,059)	-4.3%	3,123,922	216,275	7.4%
Building Rentals	50,206,093	53,222,551	56,288,056	54,924,548	1,701,997	3.2%	(1,363,508)	-2.4%	58,566,935	3,642,387	6.6%
Common Use System Support Charges	1,254,818	1,206,527	1,206,527	1,245,131	38,604	3.2%	38,604	3.2%	1,248,913	3,782	0.3%
Other Aviation Revenue	1,584,599	1,587,163	1,590,358	1,619,773	32,610	2.1%	29,415	1.8%	1,623,620	3,847	0.2%
Security Surcharge	25,179,679	27,684,810	29,219,841	29,857,549	2,172,739	7.8%	637,707	2.2%	30,949,428	1,091,880	3.7%
Total Airline Revenue	102,331,098	111,189,189	117,554,814	117,175,589	5,986,400	5.4%	(379,225)	-0.3%	124,253,328	7,077,740	6.0%
Non-Airline Revenue											
Terminal rent non-Airline	1,506,604	1,428,694	1,442,961	1,241,740	(186,955)	-13.1%	(201,221)	-13.9%	1,257,243	15,503	1.2%
Terminal concessions	21,961,517	21,323,828	21,746,728	23,856,777	2,532,949	11.9%	2,110,049	9.7%	24,405,854	549,077	2.3%
Rental Car License Fees	26,209,701	25,812,269	27,411,065	28,683,541	2,871,273	11.1%	1,272,477	4.6%	29,262,688	579,146	2.0%
License Fees Other	4,325,175	4,475,900	4,551,800	4,339,300	(136,600)	-3.1%	(212,500)	-4.7%	4,399,400	60,100	1.4%
Parking Revenue	38,614,429	38,161,518	37,931,821	40,577,290	2,415,772	6.3%	2,645,469	7.0%	41,019,488	442,198	1.1%
Ground Tansportation Permits and Citations	3,018,101	4,179,037	4,571,791	6,242,148	2,063,110	49.4%	1,670,357	36.5%	6,781,490	539,342	8.6%
Ground Rentals	11,567,849	13,798,184	17,865,342	18,582,841	4,784,657	34.7%	717,499	4.0%	18,453,066	(129,775)	-0.7%
Grant Reimbursements	291,930	292,000	292,000	219,900	(72,100)	-24.7%	(72,100)	-24.7%	219,900	-	0.0%
Other Operating Revenue *	678,870	473,304	475,118	752,288	278,984	58.9%	277,170	58.3%	757,539	5,251	0.7%
Total Non-Airline Revenue	108,174,175	109,944,735	116,288,625	124,495,825	14,551,091	13.2%	8,207,200	7.1%	126,556,668	2,060,843	1.7%
Total Operating Revenue	210,505,274	221,133,924	233,843,439	241,671,414	20,537,490	9.3%	7,827,975	3.3%	250,809,997	9,138,583	3.8%
Interest Income	5,747,326	4,724,296	4,922,502	6,535,556	1,811,260	38.3%	1,613,054	32.8%	6,574,972	39,416	0.6%
Non-Operating Revenue											
Passenger facility charges	38,517,355	39,261,900	39,929,000	41,924,100	2,662,200	6.8%	1,995,100	5.0%	42,761,700	837,600	2.0%
Customer facility charges (Rental Car Center)	32,464,843	33,070,709	36,995,921	37,286,862	4,216,153	12.7%	290,941	0.8%	41,489,264	4,202,401	11.3%
Quieter Home Program	12,073,809	11,627,849	11,627,849	11,627,849	-	0.0%	-	0.0%	11,627,849	-	0.0%
BAB Interest Rebate	4,631,219	4,631,219	4,631,219	4,631,219	(0)	0.0%	-	0.0%	4,631,219	-	0.0%
Capital grant contributions	10,764,946	11,592,103	4,610,070	1,350,000	(10,242,103)	-88.4%	(3,260,070)	-70.7%	9,135,000	7,785,000	576.7%
Other Nonoperating Revenue	1,372,370			-		0.0%			-		0.0%
Total Non-Operating Revenue	99,824,543	100,183,780	97,794,059	96,820,030	(3,363,750)	-3.4%	(974,029)	-1.0%	109,645,031	12,825,001	13.2%
Total Revenue	\$ 316,077,143	\$ 326,042,000	\$ 336,560,000	\$ 345,027,000	\$ 18,985,000	5.8%	\$ 8,467,000	2.5%	\$ 367,030,000	\$ 22,003,000	6.4%



*Other Operating Revenue includes: Finger Printing Fees, Utilities Reimbursements, Service Charges, Equipment Rental and Miscellaneous Revenues

FY 2017 Budget Revenue Increase vs. FY 2016 Budget \$19.0M (5.8%)

(in millions)



FY 2017 Airline Revenue Increase \$6.0M (5.4%)

Net increase in airline revenue primarily reflects:

- Increase of \$2.2M in security surcharge reflecting an increase in Harbor Police cost, contract security services, access control maintenance cost and an increase in security checkpoints rent due to higher terminal rate
- Increase of \$2.0M in landing fees reflecting an increase in amortization for new airfield projects funded with cash
- Increase of \$1.7M in building rentals reflecting, increase in terminal major maintenance, increase in debt service and an increase in amortization for new terminal projects funded with cash



FY 2017 Non Airline Revenue Increase \$14.6M (13.2%)

Net increase in non-airline revenue primarily reflects:

- Increase of \$4.8M in ground rents revenue primarily due to Rental Car Center (RCC) full year ground rent
- Increase of \$2.9M in rental car license fees revenue due to higher enplanements and RCC expense cost recovery
- Increase of \$2.5M in concession revenue due to higher enplanements and higher Sales per Enplaned
 Passenger (SEP)
- Increase of \$2.4M in parking revenue due to increases in enplanements and rate increases for short-term lots. These increases are partially offset by decrease in transactions caused by parking plaza construction
- Increase of \$2.1M in ground transportation permits and citations revenue due to increased expenses, increased trips by commercial operators and increased premium on user fees for non-converted vehicles

SAN DIEGO INTERNATIONAL AIRPO

Parking Revenue

(in millions)

FY 2016 Budget	\$38.2
Estimated increase in FY 2016	3.7
FY 2016 Forecast	41.9
FY 2017 increase due to enplanements and rate increase	1.7
FY 2017 decrease due to parking plaza construction	(3.0)
FY 2017 Parking Revenue	\$40.6
Increase vs. FY 2016 Budget	\$2.4
Decrease vs. FY 2016 Forecast	(\$1.3)



FY 2017 Interest Income & Non-Operating Revenue Decrease (\$1.6M) (-1.5%)

Interest income increase of \$1.8M due to increase in interest rates and cash balances

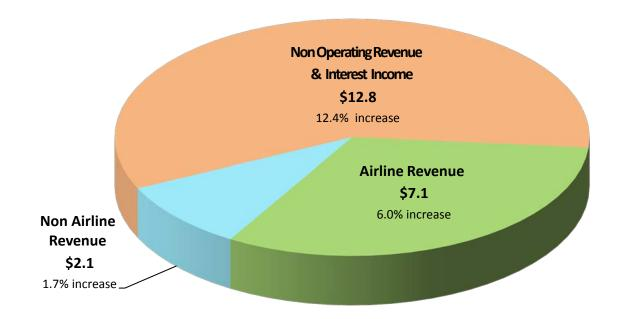
Net decrease in non-operating revenue primarily reflects:

- Increase of \$4.2M in Customer Facility Charges (Rental Car Center fees) primarily due to higher enplanements and increase in CFC rate from \$7.50 to \$9.00 in January 2017 (6 months in FY 2017)
- Increase of \$2.6M in Passenger Facility Charges due to higher enplanements
- Decrease of \$10.2M in capital grant contributions due to timing of grant eligible projects



FY 2018 Budget Revenue Increase vs. FY 2017 Budget \$22.0M (6.4%)

(in millions)





FY 2018 Airline Revenue Increase \$7.1M (6.0%)

Net increase in airline revenue primarily reflects:

- Increase of \$3.6M in building rentals due to increase in utilities cost and increase in amortization for new terminal projects funded with cash
- Increase of \$2.1M in landing fees reflecting increase in utilities, ARFF costs, oval striping and increase in amortization for new airfield projects funded with cash
- Increase of \$1.1M in security surcharge reflecting increase in harbor police cost, contract security services, access control maintenance cost and increase in security checkpoints rent due to higher terminal rate



FY 2018 Non-Airline Revenue Increase \$2.1M (1.7%)

Net increase in non-airline revenue primarily reflects:

- Increase of \$0.6M in rental car license fees revenue due to higher enplanements
- Increase of \$0.5M in concession revenue due to higher enplanements
- Increase of \$0.5M in ground transportation permits and citations revenue due to increased premium on user fees for non-converted vehicles
- Increase of \$0.4M in parking revenue due to increase in enplanements. This increase is partially offset by a decrease in transactions due to parking plaza construction



FY 2018 Interest Income & Non-Operating Revenue Increase \$12.8M (12.4%)

Interest income is flat due to decrease in cash balances

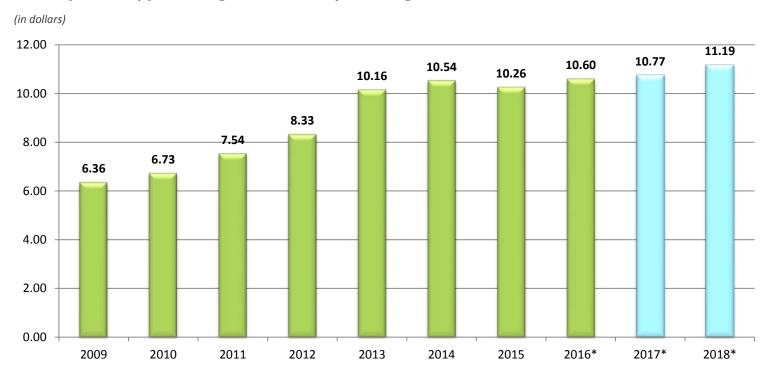
Net increase in non-operating revenue primarily reflects:

- Increase of \$4.2M in Customer Facility Charges (Rental Car Center fees) primarily due to higher enplanements and a full year at the \$9.00 rate
- Increase of \$0.8M in Passenger Facility Charges due to higher enplanements
- Increase of \$7.8M in capital grant contributions due to timing of grant eligible projects



Airline Cost Per Enplaned Passenger

Airline derived cost per enplaned passenger includes landing fees, aircraft parking fees, terminal rents, **Common Use System Support charges and security surcharge**

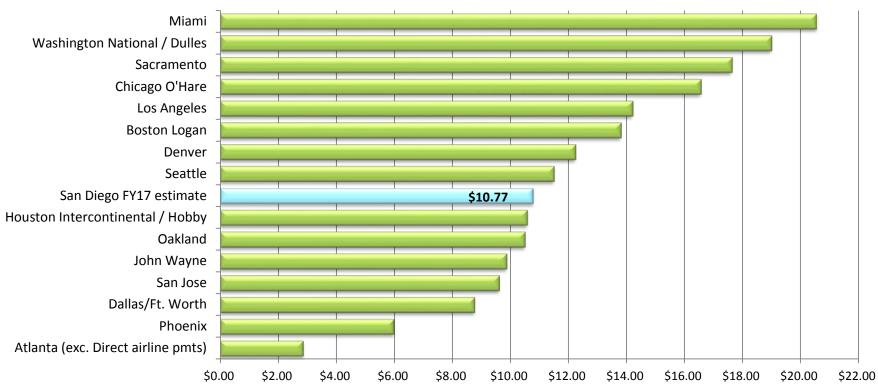




^{*} Projected FY 2016 and Budgeted FY 2017 & FY 2018

Airline Cost Per Enplaned Passenger

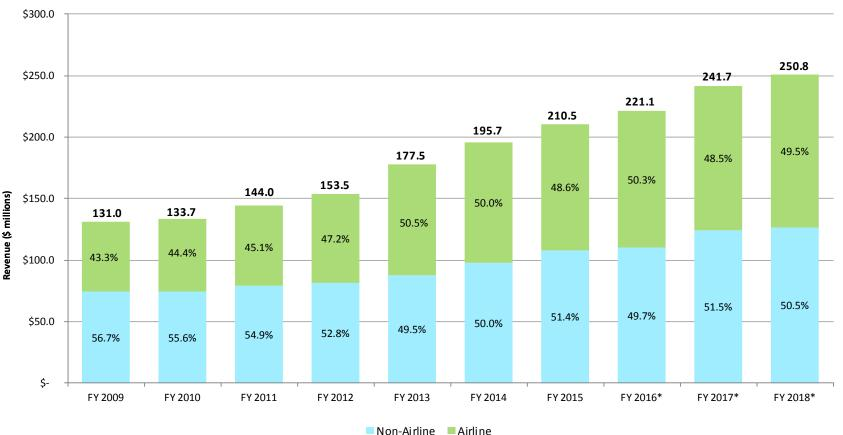






Median (\$11.48) for the above selected Moody's rated airports

Operating Revenue FY 2009 – FY 2018





^{*} Budgeted FY 2016, FY 2017 & FY 2018



Expense Budget Overview



Expense Assumptions

Personnel

- Salary and Wages
 - FY 2017-2018 include same assumptions as approved in FY 2017 Conceptual Budget
 - Pay-for-performance
 - Contractually required union increases
- Health and Dental Benefits
 - Health: FY 2017-2018 Budget 9.0% renewal rate
 - Dental: FY 2017 no increase in rate
 - FY 2018 Budget 6.0% renewal rate
- Retirement Benefits
 - FY 2017 Budget actuarial rate 12.9%
 - FY 2018 Budget actuarial rate 12.7%



Expense Assumptions (Cont'd)

Non-Personnel

- Rental Car Center (RCC) busing costs (paid with CFCs)
- Environmental regulatory requirements increase
- Major maintenance increase due to Facility Condition Assessment results
- Harbor Police increased costs

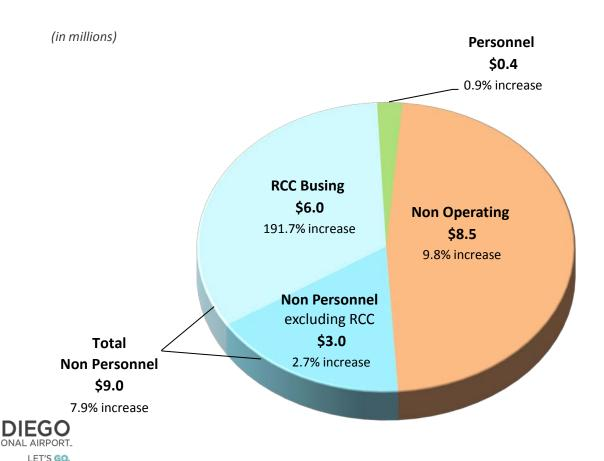


FY 2017 Proposed – FY 2018 Proposed Conceptual **Budget Expense Summary**

	FY 2015 Actuals	FY 2016 Budget	FY 2017 Conceptual Budget	FY 2017 Proposed Budget	ed FY 17 Proposed		Inc / (Dec) FY 17 Proposed vs FY 17 Conceptual	% Change	FY 2018 Proposed Conceptual Budget	Inc / (Dec) FY 18 Conceptual vs FY 17 Budget	% Change
Operating Expenses:											
Personnel Expenses											
Salaries and Wages	\$ 31,121,811	\$ 33,804,959	\$ 35,101,263	\$ 35,094,014	\$ 1,289,055	3.8%	\$ (7,249)	0.0%	\$ 36,950,799	\$ 1,856,784	5.3%
Premium Overtime	861,308	699,500	701,000	664,500	(35,000)	-5.0%	(36,500)	-5.2%	664,500	-	0.0%
Employee Benefits	13,436,749	17,275,552	18,508,792	16,293,173	(982,379)	-5.7%	(2,215,619)	-12.0%	17,164,628	871,456	5.3%
Subtotal	45,419,868	51,780,011	54,311,055	52,051,687	271,676	0.5%	(2,259,368)	-4.2%	54,779,927	2,728,240	5.2%
Less: Capitalized Labor	(5,424,186)	(5,936,320)	(6,071,838)	(5,833,173)	103,147	-1.7%	238,664	-3.9%	(6,244,809)	(411,635)	7.1%
Less: QHP - Labor/Burden/Labor Overhead	(784,323)	(674,897)	(703,408)	(662,631)	12,265	-1.8%	40,776	-5.8%	(684,707)	(22,075)	3.3%
Total Personnel Expenses	39,211,360	45,168,794	47,535,810	45,555,883	387,088	0.9%	(1,979,928)	-4.2%	47,850,412	2,294,529	5.0%
Non-Personnel Expenses											
Contractual Services	32,422,051	38,273,668	41,307,797	44,698,463	6,424,796	16.8%	3,390,666	8.2%	44,825,395	126,932	0.3%
Safety and Security	24,156,148	27,054,383	28,399,553	29,061,387	2,007,004	7.4%	661,834	2.3%	29,917,194	855,807	2.9%
Space Rental	10,433,251	10,428,514	10,191,450	10,191,450	(237,064)	-2.3%	-	0.0%	10,191,450	-	0.0%
Utilities	10,151,923	13,121,913	14,804,627	12,903,213	(218,700)	-1.7%	(1,901,414)	-12.8%	13,611,308	708,094	5.5%
Maintenance	13,824,283	13,303,671	14,136,099	14,665,767	1,362,096	10.2%	529,668	3.7%	15,279,164	613,397	4.2%
Operating Equipment & Systems	1,811,565	573,065	466,025	365,314	(207,751)	-36.3%	(100,711)	-21.6%	375,192	9,878	2.7%
Operating Supplies	481,494	416,210	420,788	446,912	30,702	7.4%	26,124	6.2%	441,899	(5,012)	-1.1%
Insurance	1,145,376	1,322,477	1,405,457	1,012,758	(309,719)	-23.4%	(392,699)	-27.9%	1,045,818	33,060	3.3%
Employee Programs	1,117,914	1,339,274	1,358,810	1,328,398	(10,876)	-0.8%	(30,411)	-2.2%	1,297,687	(30,711)	-2.3%
Business Development	2,484,624	2,777,327	2,766,134	2,564,368	(212,959)	-7.7%	(201,766)	-7.3%	3,282,200	717,832	28.0%
Equipment Rentals & Repairs	2,214,042	2,803,917	2,807,924	2,727,672	(76,245)	-2.7%	(80,252)	-2.9%	2,637,093	(90,580)	-3.3%
Tenant Improvements	795,723	1,050,000	1,020,000	900,000	(150,000)	-14.3%	(120,000)	-11.8%	990,000	90,000	10.0%
Total Non-Personnel Expenses	101,038,395	112,464,418	119,084,663	120,865,702	8,401,284	7.5%	1,781,039	1.5%	123,894,399	3,028,697	2.5%
Total Operating Expenses	140,249,754	157,633,213	166,620,473	166,421,585	8,788,372	5.6%	(198,888)	-0.1%	171,744,811	5,323,226	3.2%
Non-Operating Expenses:											
Joint Studies/Sound Attenuation	15,025,656	14,734,811	14,738,811	14,834,811	100,000	0.7%	96,000	0.7%	14,834,811	-	0.0%
Debt Service	71,988,437	72,418,977	81,150,716	80,841,954	8,422,977	11.6%	(308,761)	-0.4%	96,086,878	15,244,924	18.9%
Legal Settlements Expense	800	10,000	10,000	10,000		0.0%		0.0%	10,000		0.0%
Total Non-Operating Expenses	87,019,368	87,163,788	95,899,527	95,686,765	8,522,977	9.8%	(212,761)	-0.2%	110,931,689	15,244,924	15.9%
Total Expenses	227,269,122	244,797,000	262,520,000	262,108,350	17,311,350	7.1%	(411,650)	-0.2%	282,676,500	20,568,150	7.8%
Equipment Outlay	577,955	932,000	810,000	1,525,650	593,650	63.7%	715,650	88.4%	1,320,500	(205,150)	-13.4%
Total Authority Expenses incl Equip Outlay	\$ 227,847,077	\$ 245,729,000	\$ 263,330,000	\$ 263,634,000	\$ 17,905,000	7.3%	\$ 304,000	0.1%	\$ 283,997,000	\$ 20,363,000	7.7%



FY 2017 Budget Expense Increase vs. FY 2016 Budget \$17.9M (7.3%)



FY 2017 Proposed Personnel Summary

by Division

	FY 2016 FY 2017		Total		
	Budget	Budget	Variance		
Operations	192	195	3		
Finance & Asset Management	83	83	0		
Development	81	82	1		
Executive	69	70	1		
TOTAL POSITIONS	425	430	5		



FY 2017 Proposed Head Count Changes

Division	Department	Proposed New Position			
Operations	Terminals & Tenants	Terminals & Tenants Relations Specialist I (Limited)			
Operations	Facilities Management	Maintenance Project Inspector			
Operations	Facilities Management	Maintenance Worker I (Limited)			
		3			
Development	Environmental Affairs	Associate Environmental Specialist			
		1			
Executive	Risk Management	Safety & Loss Prevention Analyst II			
Executive	Vision, Voice & Engagement	Airport Art Program Coordinator II			
		2			
Executive	Chief Auditor	Auditor (Eliminated)			
		-1			
	Total proposed new positions	5			



Major Drivers of FY 2017 Proposed Budget

	FY 2	al Inc / (Dec) 2017 Budget 2016 Budget	Expense Category
Personnel:			
Contracted wage increases and pay-for-performance	\$	1,021,008	Salaries & Wages
6 new and 1 eliminated position (salaries & burden)		406,296	Salaries & Wages, Employee Benefits
Decrease in overtime, capitalized labor and burden (benefits & employer taxes)		(1,040,216)	Salaries & Wages, Overtime, Capitalized Labor and Employee Benefits
Total Increase / (Decrease) in Personnel		387,088	
Non Operating:			
Interest on Special Facility Bonds		8,170,605	Debt Service
Variable rate debt - Parking Plaza		126,035	Debt Service
American Disability Act (ADA) program study		100,000	Joint Studies
Other, net		126,337	Debt Service
Total Increase / (Decrease) in Non Operating	\$	8,522,977	



Major Drivers of FY 2017 Proposed Budget (Cont'd)

Total Inc / (Dec)

(115,000)

(170.068)

(225,195)

(350,910)

Maintenance

Utilities

Contractual Services

Contractual Services

FY 2017 Budget vs. FY 2016 Budget **Expense Category** Non Personnel: **Operations Division** Rental Car Center (RCC) busing 5,963,480 Contractual Services Law enforcement costs - Harbor Police Department 901,989 Safety and Security Major maintenance 750,000 Maintenance Access control system 650,000 Safety and Security Security guard services 420,000 Safety and Security Vehicle replacements 392,000 **Equipment Outlay** Hood vent maintenance for concessionaires 294,342 Contractual Services Airfield pavement and striping 243,000 Maintenance Aircraft Rescue and Fire Fighting (ARFF) contract costs 230,158 Safety and Security



Fuel and vehicle maintenance

Reduction in shuttle operation hours

RCS radio service

Utilities

Major Drivers of FY 2017 Proposed Budget (Cont'd)

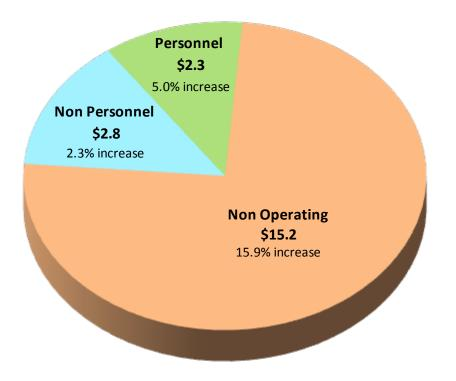
Total Inc / (Dec)

017 Budget 2016 Budget	Expense Category
\$ 798,000 240,000	Contractual Services Maintenance
119,222 (125,000) (309,719) (375,000)	Contractual Services Business Development Insurance Contractual Services

Development Division		
Environmental Requirements	\$ 798,000	Contractual Services
Refurbishment of jet bridges	240,000	Maintenance
Executive Division		
Risk Management safety consultants	119,222	Contractual Services
Air service marketing incentive	(125,000)	Business Development
Property insurance	(309,719)	Insurance
Legal services	(375,000)	Contractual Services
Finance		
Parking credit card fees	128,709	Contractual Services
Tenant improvements	(150,000)	Tenant Improvements
IT equipment purchases	(175,000)	Equipment Outlay
Taxi hold lot lease	(237,064)	Space rental
Other, net	96,990	
Total within divisions	8,994,934	
Total Increase / (Decrease)	\$ 17,905,000	



FY 2018 Proposed Budget Increase vs. FY 2017 Budget \$20.4M (7.7%)





FY 2018 Proposed Personnel Summary

by Division

	FY 2017 FY 2018		Total		
	Budget	Budget	Variance		
Operations	195	199	4		
Development	82	84	2		
Finance & Asset Management	83	83	0		
Executive	70	72	2		
TOTAL POSITIONS	430	438	8		



FY 2018 Proposed Head Count Changes

Division	Department	Proposed New Position
Operations	Aviation Security/Public Safety	Communication Center Specialist
Operations	Facilities Management	Contract Administrator
Operations	Facilities Management	Inspector, Planner & Estimator
Operations	Facilities Management	Project Manager
		4
Executive	Talent Culture & Capability	Project Manager
Executive	Vision, Voice & Engagement	Marketing Specialist II
		2
Development	Facilities Development	Construction Manager
Development	Facilities Development	Senior Construction Inspector
		2
	Total proposed new positions	8



Major Drivers of FY 2018 Proposed Conceptual Budget

		tal Inc / (Dec) 2018 Budget	
	vs. F	Y 2017 Budget	Expense Category
Personnel:	-		
Contracted wage increases and pay-for-performance	\$	1,078,316	Salaries and Wages
8 new positions (salaries & burden)		751,978	Salaries and Wages, Employee Benefits
Increase in Salaries, Capitalized Labor and Burden (benefits & employer taxes)		464,236	Salaries & Wages, Overtime, Capitalized Labor and Employee Benefits
Total Increase / (Decrease) in Personnel		2,294,530	
Non Operating:			
Variable rate debt - Parking Plaza		9,556,456	Debt Service
Principal on Special Facility Bonds		5,580,000	Debt Service
Other, net		108,468	Debt Service
Total Increase / (Decrease) in Non Operating	\$	15,244,924	



Major Drivers of FY 2018 Proposed Conceptual Budget (Cont'd)

Total Inc / (Dec)
FY 2018 Budget

	vs. FY 2	2017 Budget	Expense Category
Non Personnel:			
Operations			
Utilities	\$	706,094	Utilities
Airfield pavement and striping		550,000	Maintenance
Law enforcement costs - Harbor Police Department		546,171	Safety and Security
Parking and shuttle operations		390,710	Contractual Services
Hood vent maintenance for concessionaires		166,000	Contractual Services
Aircraft Rescue and Fire Fighting (ARFF) contract costs		156,862	Safety and Security
Executive			
Sponsorships and marketing activities		509,650	Business Development and Contractual Services
Other, net		(201,942)	
Total Within Divisions		2,823,547	
tal Increase / (Decrease)	\$	20,363,000	



Total Expenses FY 2009 - FY 2018





^{*} Budgeted FY 2016, FY 2017 & FY 2018



Capital Program Budget Fiscal Years 2017-2021



Capital Program Budget Summary

FY 2016 – FY 2020 Capital Program	\$ 491,024,228
Rental Car Center	316,124,104
The Green Build (T2W Roof & Project Closeout)	7,178,330
FY 2016 – FY 2020 Capital Program Budget	\$ 814,326,662
FY 2016 – FY 2020 Project Closeouts / Adjustments	\$ (64,098,948)
Proposed Terminal 2 Parking Plaza Adjustment *	45,720,000
FY 2016 – FY 2020 Capital Program Balance	\$ 795,947,714
Proposed FY 2017 – FY 2021 Capital Projects/Adjust.	\$ 96,679,419
Proposed Airport Development Plan	54,900,000
Proposed FY 2017 – FY 2021 Capital Program Budget	\$ 947,527,133

SANDIEGO INTERNATIONAL AIRPORT.

^{*} Pending Board approval

(\$ in millions)								
Project	Status	Budget	Funding Source	Pre FY 17	FY 17	FY 18	FY 19	FY 20 F
Strategic Master Drainage Plan	Planning	0.6	Bonds	0.4	0.2			
SDIA Airport Development Plan	Planning	6.5	PFC	5.0	1.5			
Wind Tunnel South-Facing Wall - Public Art	Planning	0.3	Cash	0.2	0.1			
Expand Wi-Fi Coverage in Terminals	Planning	2.8	Cash	0.2	2.5	0.1		
Update IT Master Plan	Planning	0.3	Cash	0.1	0.2			
Facilities Condition Assessment	Planning	0.8	Cash	0.3	0.5			
Airport Centralized Communication Center	Planning	0.3	Cash		0.3			
Rehabilitate Runway 9-27 Pavement	Planning	19.6	AIP / PFC / Cash	0.1	1.8	9.1	8.6	
Rehabilitate Cross Taxiways (B1, B4-B7, C1-C6, D & CT Apron)	Planning	12.3	AIP / PFC / Cash	0.1	1.2	7.3	3.7	
ADP Phase 1 Programmatic Documents	Planning	0.5	Cash	0.5				
Ground Transportation Improvements	Planning	0.8	Cash	0.8				
Ground Transportation Systems-Phase 3 (Virtual Hold Lot)	Planning	1.1	Cash	0.1	1.0			
Commuter Terminal 1st Floor Build-out	Planning	1.5	Cash	0.6	0.9			

Planning



1.3 0.3

Cash

1.6

(\$ in million	าร)
----------------	-----

Project	Status	Budget	Funding Source	Pre FY 17	FY 17	FY 18	FY 19	FY 20	FY 21
Cargo Taxiways	Planning	9.5	PFC		4.7	4.8			
Environmental Assessment for Taxiway B Relocation	Planning	0.3	PFC / Cash			0.3			
Relocate Taxiway B - Phase II	Planning	30.0	AIP / PFC					30.0	
Develop Mitigation Plan for Least Terns	Planning	2.0	Cash		0.4	1.2	0.4		
Reconstruct Aprons at Cargo Terminal and Terminal 1	Planning	1.2	Cash			0.2	1.0		
HVAC Modernization (Pending FCA)	Planning	16.5	Cash	0.1	3.0	3.0	3.0	7.4	
Electrical Modernization (Pending FCA)	Planning	5.6	Cash		1.0	1.0	1.0	2.6	
Modernize Vertical Conveyance T1 & T2W (Pending FCA)	Planning	4.4	Cash		3.0	1.4			
Fire Suppression System (Pending FCA)	Planning	3.0	Cash			2.9	0.1		
T1 & T2E Roof Replacement (Pending FCA)	Planning	15.0	Cash			7.5	7.5		
CT Roof Replacement (Pending FCA)	Planning	3.0	Cash			2.7	0.3		
CT – Replace 2 Boilers (Pending FCA)	Planning	1.5	Cash		1.5				
Replace & Refurbish Passenger Boarding Bridges	Design	23.3	PFC / Cash	1.1	4.2	14.8	3.2		
Replace Terminal Seating in T1 & T2	Design	5.7	Cash	0.4	5.2	0.1			



Project	Status	Budget	Funding Source	Pre FY 17	FY 17	FY 18	FY 19 FY 2	.0 FY 21
T2E Improvements	Design	5.6	Cash	0.4	4.0	1.2		
Observation Area at Palm Street	Design	2.2	Cash	0.2	2.0			
Terminal Paging System Upgrade	Design	2.3	Cash	0.1	2.0	0.2		
Admiral Boland Way Signage & Traffic Analysis	Design	0.4	Cash	0.2	0.2			
T2W Restroom Remodel	Design	2.2	Cash	0.4	1.5	0.3		
Replace 2 ARFF Vehicles	Design	2.6	PFC / Cash	0.2	0.2	2.2		
Demolition of World Trade Center	Design	1.3	Cash	0.1	1.2			
Clear OFA - Taxiway B	Design	8.9	PFC / Cash	0.8	8.1			
Upgrade Remaining 12 Remote Noise Monitoring Poles	Design	0.7	PFC / Cash	0.6	0.1			
Air Freight Buildings Roof Replacement	Design	1.6	Cash	0.4	1.2			
Solid Waste Disposal and Recycling Facility	Design	1.7	Cash	0.5	1.2			
Construct Concessionaire & Janitorial Wash Areas	Design	0.8	Cash	0.2	0.6			
Widen Sassafras Street Intersection	Design	6.0	CFC	0.8	2.8	2.4		
CBP Global Entry Enrollment Center	Design	0.4	Cash	0.3	0.1			



Project	Status	Budget	Funding Source	Pre FY 17	FY 17	FY 18	FY 19 F	FY 20 FY 21
Terminal 2 Parking Plaza	Design	126.6	VRD* / Cash	11.9	57.0	56.8	0.9	
Parking Plaza - Public Art	Design	1.2	Cash	0.2	0.4	0.4	0.2	
Palm Street Park - Public Art	Design	0.6	Cash	0.4	0.2			
Enterprise Content Management System	Construction	1.5	Cash	1.4	0.1			
E-Project Management System	Construction	0.6	Cash	0.6				
Update Ground Transportation Systems - Phase 2	Construction	0.8	Cash	0.8				
Update Ground Transportation Software - Phase 2	Construction	0.5	Cash	0.5				
CT Exterior East-Facing Wall - Public Art	Construction	0.3	Bonds	0.1	0.1		(0.1
SDIA Wayfinding Signage/Directories - Parking	Construction	0.7	Cash	0.7				
SDIA Wayfinding Signage/Directories - Terminals/Software	Construction	0.5	Cash	0.5				
Restaurant Development at RCC	Construction	6.9	Cash	6.9				
Rehabilitate Cross Taxiway B8 and Terminal Aprons	Construction	8.5	PFC / Cash	8.0	0.5			
Develop Administrative Space	Construction	5.3	Cash	4.1	1.2			
McCain Road Parking Lot	Construction	0.7	Cash	0.3	0.4			

McCain Road Park
SAN DIEGO
INTERNATIONAL AIRPORT

^{*}VRD = Variable Rate Debt

С.	110	millione	
Э.		millions	

Project	Status	Budget	Funding Source	Pre FY 17	FY 17	FY 18	FY 19	FY 20	FY 21
Construct Taxi Hold Lot	Construction	5.7	Cash	4.5	1.2				
Interim Waste Storage Facility	Construction	0.6	Cash	0.5	0.1				
Exhibition Display Equipment - Public Art	Construction	0.1	Cash	0.1					
T2E Ceiling Art Integration - Public Art	Construction	0.3	Cash	0.3					
FMD Capital Expenditures - Terminal	Construction	3.9	Cash	3.4	0.5				
RCC Small Market-share Build-outs	Closeout	4.7	Cash	4.6	0.1				
Runway 9 Displaced Threshold Relocation	Closeout	5.6	AIP/PFC/Cash	5.3	0.3				
Interior North Side Road and Utilities	Closeout	17.8	Bonds / Cash	17.8					
North Side Utility Infrastructure - Storm Drain Trunk	Closeout	15.9	AIP/CFC/Bonds/Cash	15.9					
Comprehensive Strategic Master Drainage Plan	Closeout	0.5	Bonds	0.5					
Terminal Link Road	Closeout	16.6	CFC/Bonds/Cash	16.5	0.1				
Update Ground Transportation Systems - Phase I	Closeout	1.9	Cash	1.9					
SDIA Wayfinding Signage/Directories - RCC	Closeout	1.1	CFC	1.1					
SDIA Wayfinding Signage/Directories - RCC Bus Notification Sys.	Closeout	0.5	CFC	0.5					

(\$ in millions)

Project	Status	Budget	Funding Source	Pre FY 17	' FY 17	FY 18	FY 19 FY 20) FY 21
SDIA Wayfinding Signage/Directories - RCC Caltrans Freeway Signs	Closeout	0.6	CFC	0.4	0.2			
Northside Additional Landscaping	Closeout	3.9	CFC / Cash	3.9				
Construct North Side Bypass Taxiway	Closeout	10.0	AIP / PFC	9.9	0.1			
Reconfigure Security Checkpoint 2 & Refurbish T1 Rotundas & Bag Claim	Closeout	8.4	Bonds	8.4				
Construct RCC Bus Parking Facility	Closeout	8.8	CFC / Cash	8.8				
T2E CUPPS Expansion	Closeout	2.8	Cash	2.8				
Employee Parking Lot 6 Expansion	Closeout	5.6	Cash	5.6				
Pavement Rehabilitation - Air Freight Bldg.	Closeout	1.1	Cash	1.1				
East Side Fiber Loop Installation	Closeout	0.7	Cash	0.7				
Public Art Allowance	Program	1.4	Bonds / Cash		0.3	0.3	0.3 0.5	

Total FY 2016 – 2020 CIP Program

\$ 479.8



FY 2017 – 2021 Proposed CIP Projects

(\$ in millions)

Project	Budget	Funding Source	FY 17	FY 18	FY 19	FY 20	FY 21
Rehabilitate Gates 40/41 Apron Pavement	1.2	Cash	1.0	0.2			
Terminal 2 Loop Pavement - Seal coat	0.8	Cash	0.7	0.1			
Rehabilitate Terminal 1 Loop Pavement	5.6	Cash	1.7	3.9			
Rehabilitate Northside Vehicle Service Road	12.2	Cash	1.8	10.4			
Rehabilitate Terminal 2 Apron Pavement	16.6	Cash			5.3	11.3	
Rehabilitate Terminal 2 Loop Pavement	2.1	Cash			1.4	0.7	
Rehabilitate South Side Cargo Apron	7.0	Cash				3.1	3.9
Replace Sidewalk T2W Existing to Green Build	1.8	Cash	1.7	0.1			
Admiral Boland Way Entry/Exit Gates	2.1	Cash	1.8	0.3			
Acquire RCC Buses	5.0	CFC		5.0			
Admiral Boland Way Traffic & Signage Analysis	0.5	Cash	0.5				
Improvements to FIS Facility	6.3	Cash	4.4	1.9			
Replace Existing Generator at CUP	6.1	Cash		6.1			
Facilities Condition Assessment	0.8	Cash					.8



\$ 68.1



FY 2017 – 2021 Proposed CIP Adjustments

Project	Budget	Funding Source	FY 17	FY 18	FY 19	FY 20	FY 21
Replace/Refurbish Passenger Boarding Bridges	9.0	Cash				4.5	4.5
SDIA Airport Development Plan	2.5	Cash	1.2	1.3			
Rehabilitate Runway 9-27	1.5	Cash	1.5				
Rehabilitate Cross Taxiways & CT Apron	1.7	Cash	1.7				
Capital Project Allowance	5.0	Cash	5.0				
Public Art Allowance	0.2	Cash		0.3			
FMD Capital Allowance	8.6	Cash	1.7	1.7	1.7	1.8	1.7
Total FY 2017 – 2021 Proposed Adjustments	\$ 28.6						
Total FY 2017 – 2021 Proposed CIP Projects/Adj.	\$ 96.7						



Airport Development Program (ADP) Projects

Project	Budget	Funding Source	FY 17	FY 18	FY 19	FY 20	FY 21
Programmatic Documents	18.0	Cash	9.0	9.0			
Construct Taxiway "A"	36.9	Cash			11.1	25.8	
Total ADP Projects	\$ 54.9						



FY 2017 – 2021 Capital Program Summary

Project	Budget
Total FY 2016 – 2020 CIP Program / Closeouts and Adjustments	\$479.8
Rental Car Center *	316.1
FY 2016 - FY 2020 Capital Program Balance	795.9
Total FY 2017 – 2021 Proposed CIP Projects / Adjustments	96.7
Airport Development Program	54.9
Grand Total FY 2017 – 2021 Capital Program	\$947.5

^{*} CFC funded





Plan of Finance Fiscal Years 2017-2021



Uses of Funds by Location Pre FY 2017 - FY 2021

(in thousands)

<u>Location</u>	<u>Capital Program</u>
Landside and Ancillary	\$ 582,943
Terminal	123,032
Airside	194,136
Admin	47,415
Finance Costs	69,195
Total	\$ 1,016,723



Uses and Sources of Funds

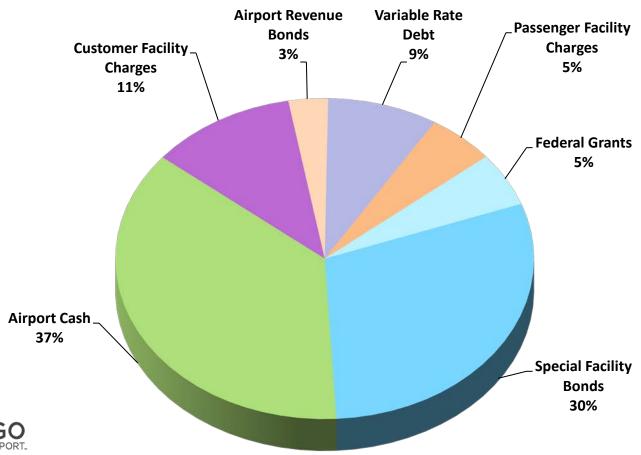
(in thousands)

			<u> </u>	ota	l Use of Fun	<u>ds</u>					
	Pre	e FY 2017	FY 2017		FY 2018	1	FY 2019	FY 2020	1	FY 2021	Total
Capital Program	\$	483,614	\$ 154,803	\$	160,695	\$	49,747	\$ 87,772	\$	10,897	\$ 947,527
Finance Costs		69,195	-		-		-	-		-	69,195
Total	\$	552,809	\$ 154,803	\$	160,695	\$	49,747	\$ 87,772	\$	10,897	\$ 1,016,723

Total Sources of Funds								
	Pre FY 2017	FY 2017	FY 2018	FY 2019	FY 2020	FY 2021	Total	
Airport Cash	\$88,991	\$65,691	\$105,471	\$48,767	\$54,272	\$10,897	\$374,089	
Special Facility Bonds	301,543	-	-	-	-	-	301,543	
Customer Facility Charges	112,138	2,925	-	-	-	-	115,064	
Variable Rate Debt	-	57,100	29,739	-	-	-	86,839	
Federal Grants	18,653	1,350	9,135	-	26,000	-	55,138	
Passenger Facility Charges	841	27,390	16,350	980	7,500	-	53,060	
Airport Revenue Bonds	30,643	347	-	-	-	-	30,990	
TOTAL SOURCES OF FUNDS	\$ 552,809	\$ 154,803	\$ 160,695	\$ 49,747	\$ 87,772	\$ 10,897	\$ 1,016,723	

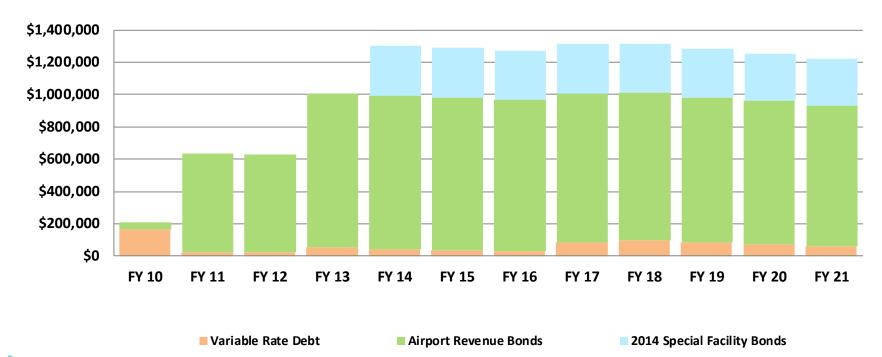


Total Sources of Funds Pre FY 2017-FY 2021



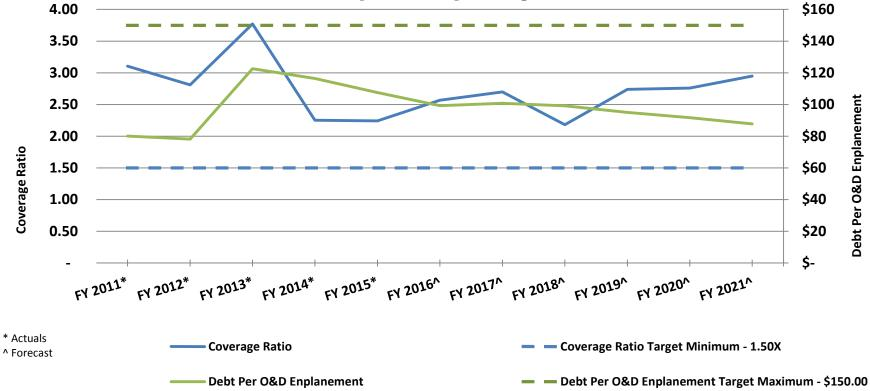
LET'S GO.

Aggregate Debt FY 2010 - FY 2021





Coverage Ratio, Debt Per Origin & Destination (O&D) Enplanement





Coverage Ratio, Debt Per Origin & Destination (O&D) Enplanement

Fiscal Year	Outstanding Debt 1 (in thousands)	Debt per O&D EPAX ²	Debt Coverage ³
FY 2011*	\$635,298	80.07	3.11
FY 2012*	\$630,538	78.22	2.81
FY 2013*	\$1,006,596	122.56	3.77
FY 2014*	\$994,339	116.47	2.25
FY 2015*	\$982,375	107.60	2.24
FY 2016^	\$965,556	99.23	2.57
FY 2017^	\$1,005,293	100.80	2.70
FY 2018^	\$1,008,627	99.14	2.18
FY 2019^	\$981,369	95.04	2.68
FY 2020^	\$958,901	91.67	2.69
FY 2021^	\$930,302	87.79	2.88

^{*} Actuals
^ Forecast

SANDIEGO INTERNATIONAL AIRPORT.

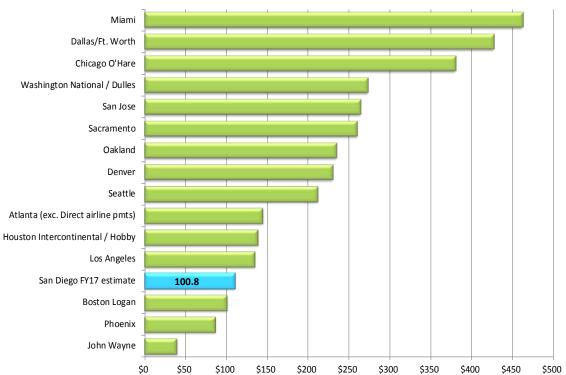
¹ Debt excludes Special Facility bonds

² Target per Debt Policy is no more than \$150 per O&D enplaned passenger (excluding CFC backed Special Facility

³ Target minimum per Debt Policy: 1.50x


Airline Debt Per Origin & Destination (O&D) Enplanements







Median (\$230.0) for the above selected Moody's rated airports



Conclusion



Conclusion

- Follows the Authority's legislative and regulatory mandates
- Provides necessary resources to accomplish the Authority's Strategies and Initiatives
- Enhances the financial position of the Authority through revenue enhancement and cost reduction / containment
- Demonstrates the discipline necessary to remain a sustainable enterprise
- Supports regional transportation partnerships and community outreach
- Maintains competitive rates for airline tenants and airport users
- Supports continued efforts to create sustainable Long Term Capital Plan and addresses facility maintenance needs

LET'S GO





Appendix

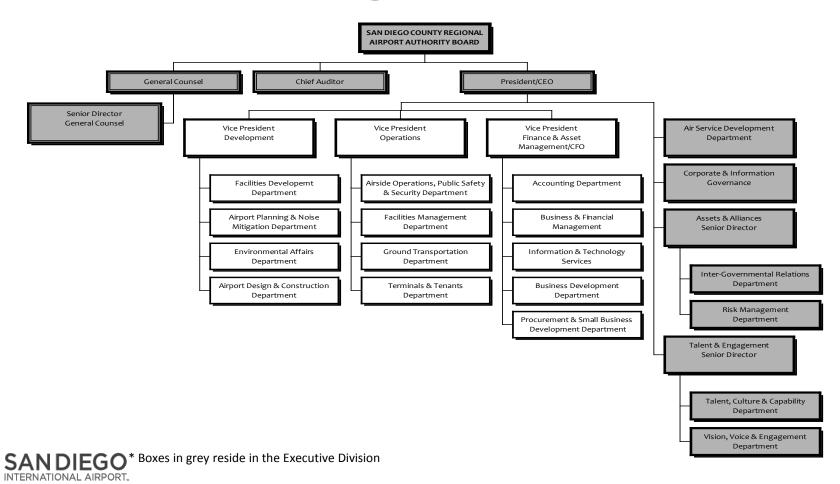




Expense Overview



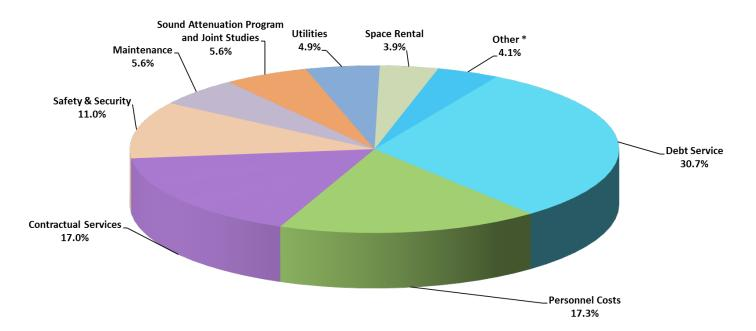
SDCRAA Organizational Chart



LET'S GO.

FY 2017 Proposed Expense Budget

by Category

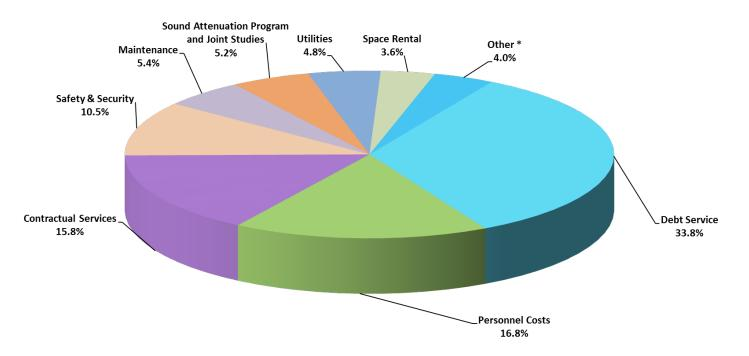


^{*} Other includes equipment rental & repair, business development, employee programs, insurance, tenant improvements, operating equipment & supplies and equipment outlay



FY 2018 Proposed Conceptual Expense Budget

by Category



^{*} Other includes equipment rental & repair, business development, employee programs, insurance, tenant improvements, operating equipment & supplies and equipment outlay



FY 2017 Proposed – FY 2018 Proposed Conceptual Budget Expense Summary

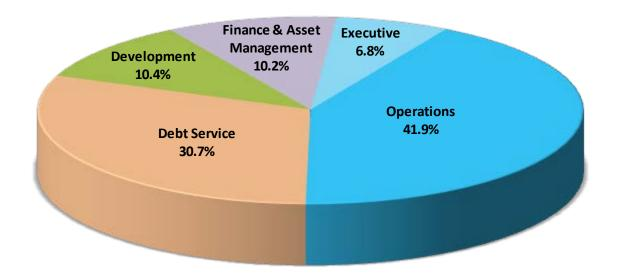
by Department

		-							
	FY 2015	FY 2016	FY 2017	FY 2017	Inc/(Dec)	%	FY 2018 Proposed	Inc/(Dec)	%
	Actuals	Budget	Conceptual	Proposed	FY17 Budget	Change	Conceptual	FY18 Conceptual	Change
Department			Budget	Budget	vs FY16 Budget		Budget	vs FY17 Budget	
Executive Offices	\$ 1,001,459	\$ 1,120,721	\$ 1,167,079	\$ 1,131,124	\$ 10,403	0.93%	\$ 1,175,672	\$ 44,549	3.94%
General Counsel	1,954,520	2,595,823	2,635,216	2,246,277	(349,546)	-13.47%	2,270,815	24,539	1.09%
Chief Auditor	1,186,414	1,217,607	1,251,038	1,209,163	(8,444)	-0.69%	1,234,046	24,883	2.06%
Board Services	162,491	181,500	185,500	165,800	(15,700)	-8.65%	165,800	-	0.00%
Corporate & Information Governance	1,002,762	1,124,650	1,126,261	985,435	(139,214)	-12.38%	1,016,167	30,732	3.12%
Talent Culture & Capability	2,808,918	3,286,749	3,403,616	3,442,595	155,846	4.74%	3,663,548	220,953	6.42%
Vision, Voice & Engagement	3,425,834	3,874,478	4,171,858	4,236,435	361,957	9.34%	4,834,986	598,552	14.13%
Risk Management	2,059,839	2,410,123	2,496,630	2,414,791	4,668	0.19%	2,475,327	60,536	2.51%
Intergovernmental Relations	780,987	896,717	912,932	764,317	(132,400)	-14.77%	774,930	10,613	1.39%
Air Service Development	1,289,176	1,311,382	1,377,037	1,279,371	(32,011)	-2.44%	1,292,493	13,122	1.03%
Executive Division	15,672,399	18,019,750	18,727,167	17,875,307	(144,443)	-0.80%	18,903,784	1,028,478	5.75%
Ground Transportation	18,307,254	22,465,846	25,719,225	28,073,613	5,607,766	24.96%	28,515,280	441,667	1.57%
Terminals & Tenants	10,839,608	11,379,243	11,409,701	11,771,770	392,527	3.45%	12,010,950	239,180	2.03%
Facilities Management	33,178,785	35,008,888	38,050,278	35,326,089	317,201	0.91%	37,502,556	2,176,467	6.16%
Aviation Security/Public Safety	23,049,333	24,855,786	25,869,376	26,760,600	1,904,814	7.66%	27,435,430	674,830	2.52%
Airside Operations	7,532,185	8,410,987	8,666,253	8,652,915	241,928	2.88%	8,917,072	264,157	3.05%
Operations Division	92,907,165	102,120,750	109,714,833	110,584,986	8,464,236	8.29%	114,381,288	3,796,303	3.43%
Environmental Affairs	3,213,677	3,951,622	4,093,178	5,916,035	1,964,413	49.71%	5,794,945	(121,090)	-2.05%
Airport Planning & Noise Mitigation	17,930,220	18,598,486	18,669,119	18,534,875	(63,611)	-0.34%	18,637,608	102,733	0.55%
Facilities Development	2,274,698	2,408,661	2,457,694	2,663,567	254,906	10.58%	2,727,181	63,613	2.39%
Airport Design & Construction	259,548	164,172	169,513	364,044	199,872	121.75%	329,705	(34,338)	-9.43%
Development Division	23,678,143	25,122,942	25,389,504	27,478,522	2,355,580	9.38%	27,489,440	10,918	0.04%
Business Development	145,760	320,903	275,873	410,660	89,757	27.97%	417,923	7,263	1.77%
Information & Technology Services	7,592,209	8,158,588	8,387,910	7,974,902	(183,686)	-2.25%	8,063,781	88,878	1.11%
Business and Financial Management	15,019,101	15,663,745	15,623,300	15,335,374	(328,371)	-2.10%	15,493,983	158,609	1.03%
Accounting	1,580,225	1,593,645	1,687,518	1,636,204	42,559	2.67%	1,653,804	17,600	1.08%
Procurement and Small Business Development	1,964,782	2,127,916	2,202,924	2,104,394	(23,522)	-1.11%	2,160,798	56,405	2.68%
Other *	(2,701,185)	181,785	170,256	(608,302)	(790,087)	-434.63%	(654,679)	(46,377)	7.62%
Financial & Asset Management Division	23,600,893	28,046,582	28,347,781	26,853,232	(1,193,350)	-4.25%	27,135,610	282,378	1.05%
Debt Service	71,988,477	72,418,977	81,150,716	80,841,954	8,422,977	11.63%	96,086,878	15,244,924	18.86%
Total Budget	\$ 227,847,077	\$ 245,729,000	\$263,330,000	\$263,634,000	\$ 17,905,000	7.29%	\$ 283,997,000	\$ 20,363,000	7.72%

SANDIEGO
INTERNATIONAL AIRPORT.

FY 2017 Proposed Expense Budget

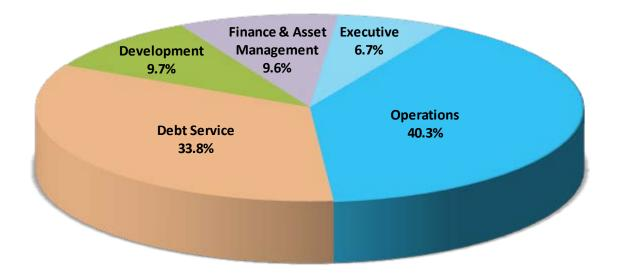
by Division





FY 2018 Proposed Conceptual Expense Budget

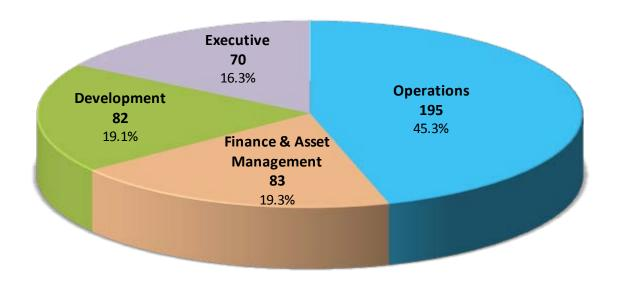
by Division





FY 2017 Proposed Budget

Personnel by Division





FY 2018 Proposed Conceptual Budget

Personnel by Division







Division Budgets

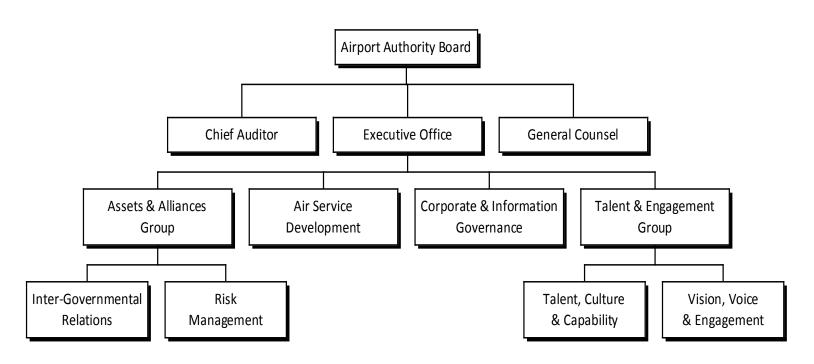




Executive Division



FY 2016 – 2017 Organizational Structure





FY 2017 Proposed – FY 2018 Proposed Conceptual Budget Expense Summary

	FY 2015	FY 2016	FY 2017	FY 2017	Inc / (Dec)		Inc / (Dec)		FY 2018	Inc / (Dec)	%
	Actuals	Budget	Conceptual	Proposed	FY 17 Proposed	% Change	FY 17 Proposed	% Change	Proposed	FY 18 Conceptual	Change
			Budget	Budget	vs FY 16 Budget		vs FY 17 Conceptual		Conceptual Budget	vs FY 17 Budget	
Operating Expenses:											
Personnel Expenses											
Salaries and Wages	\$ 6,110,060	\$ 6,787,113	\$ 7,071,943	\$ 7,221,020	\$ 433,907	6.4%	\$ 149,077	2.1%	\$ 7,616,336	\$ 395,316	5.5%
Premium Overtime	2,116	-	-	-	-	0.0%	-	0.0%	-	-	0.0%
Employee Benefits	2,886,087	3,118,540	3,350,967	3,072,588	(45,952)	-1.5%	(278,379)	-8.3%	3,214,589	142,001	4.6%
Subtotal	8,998,263	9,905,654	10,422,910	10,293,609	387,955	3.9%	(129,301)	-1.2%	10,830,925	537,317	5.2%
Less: Capitalized Labor	(26,080)	(103,298)	-	-	103,298	-100.0%	-	0.0%	-	-	0.0%
Less: QHP - Labor/Burden/Labor Overhead				-		0.0%		0.0%	-		0.0%
Total Personnel Expenses	8,972,183	9,802,356	10,422,910	10,293,609	491,253	5.0%	(129,301)	-1.2%	10,830,925	537,317	5.2%
Non-Personnel Expenses											
Contractual Services	3,104,238	4,147,350	4,191,250	4,009,972	(137,378)	-3.3%	(181,278)	-4.3%	3,848,522	(161,450)	-4.0%
Safety and Security	-	-	-	-	-	0.0%	-	0.0%	-	-	0.0%
Space Rental	2,800	1,200	1,200	1,200	-	0.0%	-	0.0%	1,200	-	0.0%
Utilities	19,750	3,400	3,425	1,975	(1,425)	-41.9%	(1,450)	-42.3%	1,975	-	0.0%
Maintenance	-	-	-	-	-	0.0%	-	0.0%	-	-	0.0%
Operating Equipment & Systems	11,180	86,400	36,900	23,800	(62,600)	-72.5%	(13,100)	-35.5%	34,400	10,600	44.5%
Operating Supplies	42,340	38,935	38,035	38,025	(910)	-2.3%	(10)	0.0%	38,075	50	0.1%
Insurance	1,145,376	1,322,477	1,405,457	1,012,758	(309,719)	-23.4%	(392,699)	-27.9%	1,045,818	33,060	3.3%
Employee Programs	500,192	591,405	595,405	582,123	(9,282)	-1.6%	(13,282)	-2.2%	600,378	18,255	3.1%
Business Development	1,762,168	1,938,902	1,928,085	1,706,395	(232,507)	-12.0%	(221,690)	-11.5%	2,376,941	670,546	39.3%
Equipment Rentals & Repairs	102,956	72,325	69,500	95,450	23,125	114.5%	25,950	126.8%	80,550	(14,900)	-68.9%
Tenant Improvements				-		0.0%		0.0%	-		0.0%
Total Non-Personnel Expenses	-	8,202,394	8,269,257	7,471,698	(730,696)	-8.9%	(797,559)	-9.6%	8,027,859	556,161	7.4%
Total Operating Expenses	15,663,182	18,004,750	18,692,167	17,765,307	(239,443)	-1.3%	(926,860)	-5.0%	18,858,784	1,093,478	6.2%
Non-Operating Expenses:											
Joint Studies/Sound Attenuation	-	-	-	-	-	0.0%	-	0.0%	-	-	0.0%
Debt Service	-	-	-	-	-	0.0%	-	0.0%	-	-	0.0%
Legal Settlements Expense	800	10,000	10,000	10,000		0.0%		0.0%	10,000		0.0%
Total Non-Operating Expenses	800	10,000	10,000	10,000	-	0.0%	-	0.0%	10,000	-	0.0%
Total Expenses	15,663,982	18,014,750	18,702,167	17,775,307	(239,443)	-1.3%	(926,860)	-5.0%	18,868,784	1,093,478	6.2%
Equipment Outlay	8,417	5,000	25,000	100,000	95,000	1900.0%	75,000	300.0%	35,000	(65,000)	-65.0%
Total Executive Division Expenses	\$ 15,672,399	\$ 18,019,750	\$ 18,727,167	\$ 17,875,307	\$ (144,443)	-0.8%	\$ (851,860)	-4.5%	\$ 18,903,784	\$ 1,028,478	5.8%
									_		



FY 2017 Proposed – FY 2018 Proposed Conceptual Executive Division Budget Major Drivers

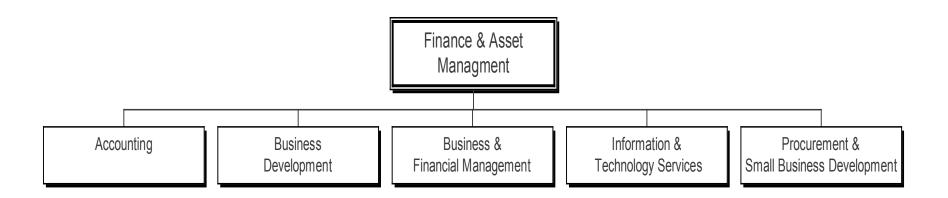
ecutive Division		nc / (Dec) FY 17	Inc / (Dec) FY 18 Conceptual vs FY 17 \$ 17,875,307		
FY 2016 Budget / FY 2017 Budget	\$	vs FY 16 18,019,750			
F1 2010 Budget / F1 2017 Budget	ş	18,019,730	۲	17,873,307	
Personnel Costs					
Salary adjustments and pay-for-performance		357,650		200,435	
1 New position of Art Program Coordinator II (salaries & burden)		106,859		-	
1 New position Safety & Loss Prevantion Analyst II (salaries & burden)		104,691		-	
Capitalized labor		103,298		-	
Burden (benefits & employer taxes) for current staff		(78,998)		76,579	
1 Eliminated position Auditor (salaries & burden)		(102,248)		-	
1 New position of Marketing Specialist II (salaries & burden)		-		115,503	
1 New position of Project Manager (salaries & burden)		-		144,800	
Total Increase / (Decrease) in Personnel Costs		491,253		537,317	
Risk management safety consultants		119,222		(15,000)	
Sponsorships and marketing activities		40,800		509,650	
Air service marketing incentive		(125,000)		-	
Property insurance		(309,719)		33,060	
Legal services		(375,000)		-	
Other, net		14,001		(36,549)	
Total Increase / (Decrease) in Non-Personnel Costs		(635,696)		491,161	
Total Increase / (Decrease)		(144,443)		1,028,478	
FY 2017 Budget / FY 2018 Conceptual Budget	\$	17,875,307	\$	18,903,784	



Financial & Asset Management Division



FY 2017 – 2018 Organizational Structure





FY 2017 Proposed – FY 2018 Proposed Conceptual Budget Expense Summary

	FY 2015 Actuals	FY 2016 Budget	FY 2017 Conceptual Budget	FY 2017 Proposed Budget	Inc / (Dec) FY 17 Proposed vs FY 16 Budget	% Change	Inc / (Dec) FY 17 Proposed vs FY 17 Conceptual	% Change	FY 2018 Proposed Conceptual Budget	Inc / (Dec) FY 18 Conceptual vs FY 17 Budget	% Change
Operating Expenses:											
Personnel Expenses											
Salaries and Wages	\$ 6,359,890	\$ 7,055,974	\$ 7,346,526	\$ 6,982,534	\$ (73,440)	-1.0%	\$ (363,992)	-5.0%	\$ 7,166,459	\$ 183,925	2.6%
Premium Overtime	104,879	150,000	150,000	150,000	-	0.0%	-	0.0%	150,000	-	0.0%
Employee Benefits	638,314	3,527,243	3,792,107	2,981,247	(545,996)	-15.5%	(810,860)	-21.4%	3,087,061	105,814	3.5%
Subtotal	7,103,082	10,733,217	11,288,633	10,113,781	(619,437)	-5.8%	(1,174,853)	-10.4%	10,403,520	289,739	2.9%
Less: Capitalized Labor	(13,468)	-	-	-	-	0.0%	-	0.0%	-	-	0.0%
Less: QHP - Labor/Burden/Labor Overhead				-		0.0%		0.0%	-		0.0%
Total Personnel Expenses *	7,089,614	10,733,217	11,288,633	10,113,781	(619,437)	-5.8%	(1,174,853)	-10.4%	10,403,520	289,739	2.9%
Non-Personnel Expenses											
Contractual Services	2,429,458	2,995,831	3,012,631	3,107,856	112,025	3.7%	95,225	3.2%	3,045,170	(62,686)	-2.0%
Safety and Security	-	-	-	-	-	0.0%	-	0.0%	-	-	0.0%
Space Rental	10,430,451	10,427,314	10,190,250	10,190,250	(237,064)	-2.3%	-	0.0%	10,190,250	-	0.0%
Utilities	376,911	407,200	407,200	416,900	9,700	2.4%	9,700	2.4%	416,900	-	0.0%
Maintenance	18,014	20,240	20,000	20,000	(240)	-1.2%	-	0.0%	20,000	-	0.0%
Operating Equipment & Systems	1,148,291	274,000	274,000	205,000	(69,000)	-25.2%	(69,000)	-25.2%	205,500	500	0.2%
Operating Supplies	95,248	96,950	97,600	116,400	19,450	20.1%	18,800	19.3%	116,400	-	0.0%
Insurance	-	-	-	-	-	0.0%	-	0.0%	-	-	0.0%
Employee Programs	162,083	187,450	200,050	211,950	24,500	13.1%	11,900	5.9%	219,150	7,200	3.4%
Business Development	95,799	152,500	147,500	137,400	(15,100)	-9.9%	(10,100)	-6.8%	137,900	500	0.4%
Equipment Rentals & Repairs	1,703,280	2,226,879	2,234,916	2,133,695	(93,184)	-1.0%	(101,221)	-10.1%	2,155,820	22,125	1.2%
Tenant Improvements	13,860	150,000	100,000	-	(150,000)	-100.0%	(100,000)	-100.0%	=		0.0%
Total Non-Personnel Expenses	16,473,396	16,938,365	16,684,147	16,539,451	(398,914)	-2.4%	(144,696)	-0.9%	16,507,090	(32,361)	-0.2%
Total Operating Expenses	23,563,011	27,671,582	27,972,781	26,653,232	(1,018,350)	-3.7%	(1,319,549)	-4.7%	26,910,610	257,378	1.0%
Non-Operating Expenses:											
Joint Studies/Sound Attenuation	-	-	-	-	-	0.0%	-	0.0%	-	-	0.0%
Debt Service	=	-	-	-	=	0.0%	-	0.0%	-	=	0.0%
Legal Settlements Expense	-	-	-	-	-	0.0%	-	0.0%	-	-	0.0%
Other Non-Operating Expense	4,474	-	-	-	-	0.0%	-	0.0%	-	-	0.0%
Total Non-Operating Expenses	4,474	-		-	-	0.0%	-	0.0%	-	-	0.0%
Total Expenses	23,567,485	27,671,582	27,972,781	26,653,232	(1,018,350)	-3.7%	(1,319,549)	-4.7%	26,910,610	257,378	1.0%
Equipment Outlay	33,408	375,000	375,000	200,000	(175,000)	-46.7%	(175,000)	-46.7%	225,000	25,000	12.5%
Total Finance & Asset Management	\$ 23,600,893	\$ 28,046,582	\$ 28,347,781	\$ 26,853,232	\$ (1,193,350)	-4.3%	\$ (1,494,549)	-5.3%	\$ 27,135,610	\$ 282,378	1.1%



FY 2017 Proposed – FY 2018 Proposed Conceptual Budget Major Drivers

Finance & Asset Management Division	Inc / (Dec) FY 17 vs FY 16	Inc / (Dec) FY 18 Conceptual vs FY 17		
FY 2016 Budget / FY 2017 Budget	\$ 28,046,582	\$	26,853,351	
Personnel Costs				
Salary adjustments and pay-for-performance	(73,440)		200,445	
Burden (benefits & employer taxes) for current staff	(545,996)		89,294	
Total Increase / (Decrease) in Personnel Costs*	 (619,437)	`	289,739	
Parking credit card fees	128,709		12,289	
Tenant improvements	(150,000)		-	
ITS equipment purchases	(175,000)		-	
Taxi hold lot lease	(237,064)		-	
Other, net	(140,558)		(19,650)	
Total Increase / (Decrease) in Non-Personnel Costs	 (573,914)		(7,361)	
Total Increase / (Decrease)	(1,193,350)		282,378	
FY 2017 Budget / FY 2018 Conceptual Budget	\$ 26,853,232	\$	27,135,610	

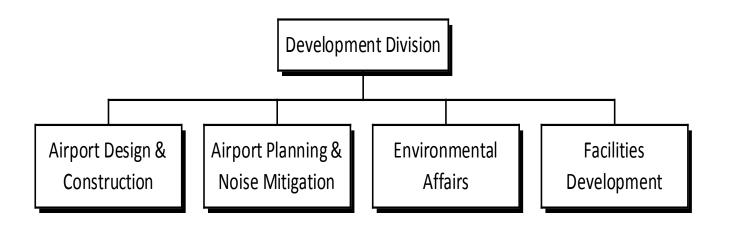
DIEGO*Personnel costs include vacancy saving NAL AIRPORT.



Development Division



FY 2017 – 2018 Organizational Structure





FY 2017 Proposed – FY 2018 Proposed Conceptual Budget Expense Summary

Personnel Expenses		ec) %		FY 2018 Proposed	% Change
Personnel Expenses Salaries and Wages \$ 6,142,430 \$ 6,937,067 \$ 7,138,459 \$ 7,125,587 \$ 188,520 2.7% \$ (12,872) -0.2% \$ 7,533,737 \$ 408,150 5.7 Premium Overtime 18,806 20,000 20,500 20,000 - 0.0% (500) -2.4% 20,000 - 0.0 Employee Benefits 3,042,173 3,404,181 3,620,293 3,244,931 (159,250) -4.7% (375,362) -10.4% 3,423,956 179,025 5.5 Subtotal 9,203,409 10,361,248 10,779,252 10,390,518 29,270 0.3% (388,734) -3.6% 10,977,694 587,175 5.7 Less: Capitalized Labor (5,154,224) (5,733,023) (5,971,838) (5,733,173) (151) 0.0% 238,664 -4.0% (6,144,809) (411,635) 7.2 Less: Capitalized Labor (784,323) (674,897) (703,408) (662,631) 12,265 -1.8% 40,776 -5.8% (684,707) (22,075) 3.3 Total Personnel Expenses 3,264,862 3,953,329 4,104,007 3,994,714 41,385 1.0% (109,293) -2.7% 4,148,179 153,465 3.8 Non-Personnel Expenses Contractual Services 3,250,511 4,076,114 4,149,303 4,971,143 895,029 22.0% 821,840 19.8% 4,947,198 (23,945) -0.5 Safety and Security 0.0% 0					nange
Salaries and Wages \$ 6,142,430 \$ 6,937,067 \$ 7,138,459 \$ 7,125,587 \$ 188,520 2.7% \$ (12,872) -0.2% \$ 7,533,737 \$ 408,150 5.7 Premium Overtine 18,806 20,000 20,500 20,000 - 0.0% (500) -2.4% 20,000 - 0.0 0.0 Employee Benefits 3,042,173 3,404,181 3,620,293 3,244,931 (159,250) -4.7% (375,362) -10.4% 3,423,956 179,025 5.5 Subtotal 9,203,409 10,361,248 10,779,252 10,390,518 29,270 0.3% (388,734) -3.6% 10,977,694 587,175 5.7 Less: Capitalized Labor (5,154,224) (5,733,023) (5,971,838) (5,733,173) (151) 0.0% 238,664 -4.0% (6,144,809) (411,635) 7.2 Less: Capitalized Labor (784,323) (674,897) (703,408) (662,631) 12,265 -1.8% 40,776 -5.8% (684,707) (22,075) 3.3 Total Personnel Expenses	Operating Expenses:	-			
Premium Overtime 18,806 20,000 20,500 20,000 10,500 20,000 10,500 20,000	Personnel Expenses				
Employee Benefits 3,042,173 3,404,181 3,620,293 3,244,931 (159,250) -4.7% (375,362) -10.4% 3,423,956 179,025 5.5 Subtotal 9,203,409 10,361,248 10,779,252 10,390,518 29,270 0.3% (388,734) -3.6% 10,977,694 587,175 5.7 Less: Capitalized Labor (5,154,224) (5,733,023) (5,971,838) (5,733,173) (151) 0.0% 238,664 -4.0% (6,144,809) (411,635) 7.2 Less: CHP - Labor/Burden/Labor Overhead (784,323) (674,877) (703,408) (662,631) 12,265 -1.8% 40,776 -5.8% (684,707) (22,075) 3.3 Total Personnel Expenses 3,264,862 3,953,329 4,104,007 3,994,714 41,385 1.0% (109,293) -2.7% 4,148,179 153,465 3.8 Contractual Services 3,250,511 4,076,114 4,149,303 4,971,143 895,029 22.0% 821,840 19.8% 4,947,198 (23,945) -0.5 Safety and Security 0.0% 0.0% - 0.0% - 0.0% 0.0% 0.0% 0.0% 0.0% 0.0% 0.0% 0	Salaries and Wages	08,150 5.7	\$	\$ 7,533,737	5.7%
Subtotal 9,203,409 10,361,248 10,779,252 10,390,518 29,270 0.3% (388,734) -3.6% 10,977,694 587,175 5.7 Less: Capitalized Labor (5,154,224) (5,733,023) (5,971,838) (5,733,173) (151) 0.0% 238,664 -4.0% (6,144,809) (411,635) 7.2 Less: ChP - Labor/Burden/Labor Overhead (784,323) (674,897) (703,408) (662,631) 12,265 -1.8% 40,776 -5.8% (684,707) (22,075) 3.3 Total Personnel Expenses 3,264,862 3,953,329 4,104,007 3,994,714 41,385 1.0% (109,293) -2.7% 4,148,179 153,465 3.8 Non-Personnel Expenses Contractual Services 3,250,511 4,076,114 4,149,303 4,971,143 895,029 22.0% 821,840 19.8% 4,947,198 (23,945) -0.5 Safety and Security 0.0% - 0.0% - 0.0% - 0.0% - 0.0 Space Rental 0.0% - 0.0% - 0.0% - 0.0% - 0.0%	Premium Overtime	- 0.0	1	20,000	0.0%
Less: Capitalized Labor (5,154,224) (5,733,023) (5,971,838) (5,733,173) (151) 0.0% 238,664 -4.0% (6,144,809) (411,635) 7.2 Less: QHP - Labor/Burden/Labor Overhead (784,323) (674,897) (703,408) (662,631) 12,265 -1.8% 40,776 -5.8% (684,707) (22,075) 3.3 Total Personnel Expenses Non-Personnel Expenses Value of the contractual Services 3,250,511 4,076,114 4,149,303 4,971,143 895,029 22.0% 821,840 19.8% 4,947,198 (23,945) -0.5 Safety and Security - - - - - 0.0% - 0.0% - - 0.0% Space Rental - - - - - 0.0% - 0.0% - 0.0% - 0.0%	Employee Benefits	79,025 5.5		3,423,956	5.5%
Less: QHP - Labor/Burden/Labor Overhead (784,323) (674,897) (703,408) (662,631) 12,265 -1.8% 40,776 -5.8% (684,707) (22,075) 3.3 Total Personnel Expenses 3,264,862 3,953,329 4,104,007 3,994,714 41,385 1.0% (109,293) -2.7% 4,148,179 153,465 3.8 Non-Personnel Expenses Contractual Services 3,250,511 4,076,114 4,149,303 4,971,143 895,029 22.0% 821,840 19.8% 4,947,198 (23,945) -0.5 Safety and Security - - - - - 0.0% - 0.0% - - - 0.0 Space Rental - - - - - 0.0% - 0.0% - 0.0% - - 0.0	Subtotal	87,175 5.7		10,977,694	5.7%
Total Personnel Expenses 3,264,862 3,953,329 4,104,007 3,994,714 41,385 1.0% (109,293) -2.7% 4,148,179 153,465 3.8 Non-Personnel Expenses Contractual Services 3,250,511 4,076,114 4,149,303 4,971,143 895,029 22.0% 821,840 19.8% 4,947,198 (23,945) -0.5 Safety and Security - - - - 0.0% - 0.0% - - - 0.0 Space Rental - - - - 0.0% - 0.0% - 0.0% - 0.0%	•	11,635) 7.2')	(6,144,809)	7.2%
Non-Personnel Expenses Contractual Services 3,250,511 4,076,114 4,149,303 4,971,143 895,029 22.0% 821,840 19.8% 4,947,198 (23,945) -0.5 Safety and Security 0.0% - 0.0% 0.0 Space Rental 0.0% - 0.0% - 0.0% 0.0%	Less: QHP - Labor/Burden/Labor Overhead	22,075) 3.3)	(684,707)	3.3%
Contractual Services 3,250,511 4,076,114 4,149,303 4,971,143 895,029 22.0% 821,840 19.8% 4,947,198 (23,945) -0.5 Safety and Security - - - - 0.0% - 0.0% - - - 0.0 Space Rental - - - - 0.0% - 0.0% - - 0.0%	Total Personnel Expenses	53,465 3.8	1	4,148,179	3.8%
Safety and Security - - - - 0.0% - - 0.0% Space Rental - - - - 0.0% - 0.0% - - 0.0%	Non-Personnel Expenses				
Space Rental 0.0% - 0.0% - 0.0%	Contractual Services	23,945) -0.5		4,947,198	-0.5%
	Safety and Security	- 0.0		-	0.0%
Utilities 2,861 14,600 16,620 10,000 (4,600) -31.5% (6,620) -39.8% 12,000 2,000 20.0	Space Rental	- 0.0		-	0.0%
	Utilities	2,000 20.0		12,000	20.0%
Maintenance 565,968 710,000 724,200 1,984,243 1,274,243 179.5% 1,260,043 174.0% 1,880,243 (104,000) -5.2	Maintenance	.04,000) -5.2		1,880,243	-5.2%
Operating Equipment & Systems 30,087 (5,635) (7,225) (5,486) 149 -2.6% 1,739 -24.1% (7,108) (1,622) 29.6	Operating Equipment & Systems	(1,622) 29.6	()	(7,108)	29.6%
Operating Supplies 43,640 17,975 19,753 39,497 21,522 119.7% 19,744 100.0% 37,644 (1,852) -4.7	Operating Supplies	(1,852) -4.7		37,644	-4.7%
Insurance 0.0% - 0.0% - 0.	Insurance	- 0.0		-	0.0%
Employee Programs 285,561 280,369 284,105 292,590 12,222 4.4% 8,486 3.0% 230,424 (62,166) -21.2	Employee Programs	62,166) -21.2		230,424	-21.2%
Business Development 85,534 160,830 162,354 179,219 18,389 11.4% 16,866 10.4% 168,819 (10,400) -5.8	Business Development	10,400) -5.8		168,819	-5.8%
Equipment Rentals & Repairs 322,344 270,549 267,577 277,791 7,242 -33.5% 10,214 10.9% 247,229 (30,561) -30.0	Equipment Rentals & Repairs	30,561) -30.0		247,229	-30.0%
Tenant Improvements 781,863 900,000 920,000 900,000 - 0.0% (20,000) -2.2% 990,000 90,000 10.0	Tenant Improvements	90,000 10.0		990,000	10.0%
Total Non-Personnel Expenses 5,368,370 6,424,802 6,536,685 8,648,997 2,224,195 34.6% 2,112,311 32.3% 8,506,450 (142,547) -1.6	Total Non-Personnel Expenses	42,547) -1.6		8,506,450	-1.6%
Total Operating Expenses 8,633,232 10,378,131 10,640,693 12,643,711 2,265,580 21.8% 2,003,018 18.8% 12,654,629 10,918 0.1	Total Operating Expenses	10,918 0.1		12,654,629	0.1%
Non-Operating Expenses:	Non-Operating Expenses:				
Joint Studies/Sound Attenuation 15,025,656 14,734,811 14,738,811 14,834,811 100,000 0.7% 96,000 0.7% 14,834,811 - 0.0	Joint Studies/Sound Attenuation	- 0.C		14,834,811	0.0%
Debt Service 0.0% - 0.0% - 0.0	Debt Service	- 0.0		-	0.0%
Legal Settlements Expense 0.0% - 0.0% 0.0	Legal Settlements Expense	- 0.0		-	0.0%
Total Non-Operating Expenses 15,025,656 14,734,811 14,738,811 14,834,811 100,000 0.7% 96,000 0.7% 14,834,811 - 0.0	Total Non-Operating Expenses	- 0.0		14,834,811	0.0%
Total Expenses 23,658,888 25,112,942 25,379,504 27,478,522 2,365,580 9.4% 2,099,018 8.3% 27,489,440 10,918 0.0	Total Expenses	10,918 0.0		27,489,440	0.0%
Equipment Outlay 19,255 10,000 10,000 - (10,000) -100.0% (10,000) -100.0% - 0.00	Equipment Outlay	- 0.C		-	0.0%
Total Development Division Expenses \$ 23,678,143 \$ 25,122,942 \$ 25,389,504 \$ 27,478,522 \$ 2,355,580 9.4% \$ 2,089,018 8.2% \$ 27,489,440 \$ 10,918 0.0	Total Development Division Expenses	10,918 0.0	\$	\$ 27,489,440	0.0%



FY 2017 Proposed – FY 2018 Proposed Conceptual Budget Major Drivers

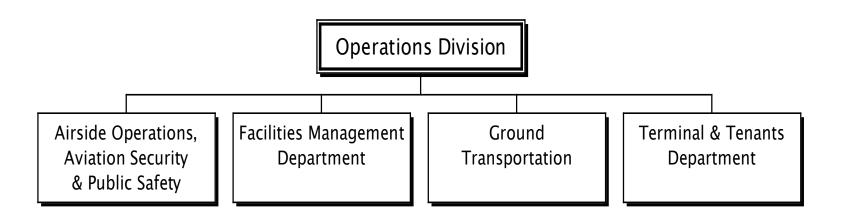
Development Division	Inc / (Dec) FY 17 vs FY 16	Inc / (Dec) FY 18 Conceptual vs FY 17		
FY 2016 Budget / FY 2017 Budget	\$ 25,122,942	\$	27,478,522	
Personnel Costs				
Salary adjustments and pay-for-performance	129,387		233,710	
1 New position of Assistant Environmental Specialist (salaries & burden)	80,322		-	
Capitalized labor	12,115		(433,711)	
Burden (benefits & employer taxes) for current staff	(180,440)		117,941	
1 New position of Construction Manager (salaries & burden)	-		144,800	
1 New position of Senior Construction Inspector (salaries & burden)	 <u>-</u>		90,724	
Total Increase / (Decrease) in Personnel Costs	 41,385		153,465	
Integrated Pest Management (moved from Facilities Management Department)	1,034,243		(54,000)	
Environmental requirements	798,000		-	
Refurbishment of jet bridges	240,000		(50,000)	
American Disability Act (ADA) program study	100,000		-	
Other, net	 141,952		(38,547)	
Total Increase / (Decrease) in Non-Personnel Costs	2,314,195		(142,547)	
Total Increase / (Decrease)	2,355,580		10,918	
FY 2017 Budget / FY 2018 Conceptual Budget	\$ 27,478,522	\$	27,489,440	



Operations Division



FY 2017 – 2019 Organizational Structure





FY 2017 Proposed – FY 2018 Proposed Conceptual Budget Expense Summary

Operating Expenses: Personnel Expenses Salaries and Wages \$ 12,509,432 \$ 13,024,805 \$ 13,544,335 \$ 13,764,873 \$ 740,068 5.7% \$ 220,538 1.6% \$ 14,634,267 \$ Permitum Overtime Premium Overtime 735,507 529,500 530,500 494,500 (35,000) -6.6% (36,000) -6.8% 494,500 Employee Benefits 6,870,175 7,225,587 7,745,425 6,994,407 (231,180) -3.2% (751,018) -9.7% 7,439,022 Subtotal 20,115,114 20,779,892 21,820,259 21,253,779 473,888 2.3% (566,480) -2.6% 22,567,88 1 Less: Capitalized Labor (230,413) (100,000) (100,000) - 0.0% - 0.0% - 0.0% - 100,000		
Salaries and Wages \$ 12,509,432 \$ 13,024,805 \$ 13,764,873 \$ 740,068 5.7% \$ 220,538 1.6% \$ 14,634,267 \$ Premium Overtime 735,507 529,500 530,500 494,500 (35,000) -6.6% (36,000) -6.8% 494,500 <th></th> <th></th>		
Premium Overtime 735,507 529,500 530,500 494,500 (35,000) -6.6% (36,000) -6.8% 494,500 Employee Benefits 6,870,175 7,225,587 7,745,425 6,994,407 (231,180) -3.2% (751,018) -9.7% 7,439,022 Subtotal 20,115,114 20,779,892 21,820,259 21,253,779 473,888 2.3% (566,480) -2.6% 22,567,788 1		
Employee Benefits 6,870,175 7,225,587 7,745,425 6,994,407 (231,180) -3.2% (751,018) -9.7% 7,439,022 Subtotal 20,115,114 20,779,892 21,820,259 21,253,779 473,888 2.3% (566,480) -2.6% 22,567,788 1	•	6.3%
Subtotal 20,115,114 20,779,892 21,820,259 21,253,779 473,888 2.3% (566,480) -2.6% 22,567,788 1	- 1	0.0%
		6.4%
Less: Capitalized Labor (230,413) (100,000) (100,000) - 0.0% - 0.0% (100,000)	314,009	6.2%
	- (0.0%
Less: QHP - Labor/Burden/Labor Overhead 0.0% - 0.0%		0.0%
Total Personnel Expenses 19,884,701 20,679,892 21,720,259 21,153,779 473,888 2.3% (566,480) -2.6% 22,467,788 1	,314,009	6.2%
Non-Personnel Expenses		
Contractual Services 23,637,803 27,054,373 29,954,613 32,609,493 5,555,120 20.5% 2,654,880 8.9% 32,984,505	375,012	1.2%
Safety and Security 24,156,148 27,054,383 28,399,553 29,061,387 2,007,004 7.4% 661,834 2.3% 29,917,194	855,807	2.9%
Space Rental 0.0% - 0.0% -	- 1	0.0%
Utilities 9,752,401 12,696,713 14,377,382 12,474,338 (222,375) -1.8% (1,903,044) -13.2% 13,180,433	706,094	5.7%
Maintenance 13,240,302 12,573,431 13,391,899 12,661,524 88,093 0.7% (730,375) -5.5% 13,378,921	717,397	5.7%
Operating Equipment & Systems 622,006 218,300 162,350 142,000 (76,300) -35.0% (20,350) -12.5% 142,400	400	0.3%
Operating Supplies 300,266 262,350 265,400 252,990 (9,360) -3.6% (12,410) -4.7% 249,780	(3,210) -	-1.3%
Insurance 0.0% - 0.0% -	-	0.0%
Employee Programs 170,078 280,050 279,250 241,735 (38,315) -13.7% (37,515) -13.4% 247,735	6,000	2.5%
Business Development 541,124 525,095 528,195 541,354 16,259 3.1% 13,159 2.5% 598,540	57,186 1	10.6%
Equipment Rentals & Repairs 85,461 234,164 235,931 220,736 (13,428) 3162.4% (15,195) 3160.8% 153,493	(67,243) -10	07.4%
Tenant Improvements 0.0% - 0.0%	- (0.0%
Total Non-Personnel Expenses 72,505,589 80,898,858 87,594,573 88,205,556 7,306,698 9.0% 610,983 0.7% 90,853,000 2	647,444	3.0%
Total Operating Expenses 92,390,290 101,578,750 109,314,833 109,359,336 7,780,586 7.7% 44,503 0.0% 113,320,788 3	961,453	3.6%
Non-Operating Expenses:		
Joint Studies/Sound Attenuation 0.0% - 0.0% -	- (0.0%
Debt Service 0.0% - 0.0% -	- (0.0%
Legal Settlements Expense 0.0% - 0.0% -	- (0.0%
Total Non-Operating Expenses 0.0% - 0.0% -	- (0.0%
Total Expenses 92,390,290 101,578,750 109,314,833 109,359,336 7,780,586 7.7% 44,503 0.0% 113,320,788	961,453	3.6%
Equipment Outlay 516,875 542,000 400,000 1,225,650 683,650 126.1% 825,650 206.4% 1,060,500	165,150) -1	13.5%
Total Operations Division Expenses \$ 92,907,165 \$ 102,120,750 \$ 109,714,833 \$ 110,584,986 \$ 8,464,236 8.3% \$ 870,153 0.8% \$ 114,381,288 \$ 3	796,303	3.4%



FY 2017 Proposed – FY 2018 Proposed Conceptual Budget Major Drivers

Operations Division	Inc / (Dec) FY 17 vs FY 16	Inc / (Dec) FY 18 Conceptual vs FY 17		
FY 2016 Budget / FY 2017 Budget	\$ 102,120,750	\$	110,584,986	
Personnel Costs				
Salary adjustments, contracted wage increases and pay-for-performance	549,827		530,802	
2 New positions of Maintenance Worker I and Project Inspector (salaries & burden)	126,782		-	
1 New limited position T&T Relations Specialist I (salaries & burden)	89,889		-	
3 New positions of Inspector, Planner & Estimator, Project Manager & Contract Administrator (salaries & burden)	-		367,977	
1 New position Communication Center Specialist (salaries & burden)	-		90,724	
Burden (benefits & employer taxes) for current staff	(292,611)		324,506	
Total Increase / (Decrease) in Personnel Costs	473,888		1,314,009	
Rental Car Center (RCC) busing	5,963,480		(83,423)	
Law enforcement costs - Harbor Police Department	901,989		546,171	
Major maintenance	750,000		-	
Access control system	650,000		50,000	
Security guard services	420,000		60,000	
Vehicle replacements	392,000		-	
Hood vent maintenance for concessionaires	294,342		166,000	
Airfield pavement and striping	243,000		550,000	
Aircraft Rescue and Fire Fighting (ARFF) contract costs	230,158		156,862	
Fuel and vehicle maintenance	(115,000)		30,000	
RCS radio service	(170,068)		-	
Utilities	(225,195)		706,094	
Parking and shuttle operations	(350,910)		390,710	
Integrated Pest Management transferred to Environmental Department	(958,213)		-	
Other, net	(35,235)		(90,122)	
Total Increase / (Decrease) in Non-Personnel Costs	 7,990,348		2,482,294	
Total Increase / (Decrease)	 8,464,236		3,796,303	
FY 2017 Budget / FY 2018 Conceptual Budget	\$ 110,584,986	\$	114,381,288	





Debt Service



FY 2017 Proposed – FY 2018 Proposed Conceptual Budget Expense Summary

	FY 2015 Actuals	FY 2016 Budget	FY 2017 Conceptual Budget	FY 2017 Budget	Inc/(Dec) FY 17 Budget vs FY 16	% Change	Inc/(Dec) FY 17 Proposed vs FY 17 Conceptual	% Change	FY 2018 Conceptual Budget	Inc/(Dec) FY 18 Conceptual vs FY 17 Budget	% Change
Principal on variable rate debt	\$ 6,179,000	\$ 6,124,000	\$ 6,133,000	\$ 6,123,000	\$ (1,000)	0.0%	\$ (10,000)	-0.2%	\$ 14,948,859	\$ 8,825,859	144.1%
Principal on Revenue Bonds	10,695,000	11,090,000	11,585,000	11,585,000	495,000	4.5%	-	0.0%	12,130,000	545,000	4.7%
Principal & Interest Expense - Capitalized Leases	579,558	877,298	877,298	877,298	(0)	0.0%	-	0.0%	877,298	-	0.0%
Interest on Revenue Bonds	49,959,899	49,566,398	49,066,198	49,066,198	(500,200)	-1.0%	-	0.0%	48,523,498	(542,700)	-1.1%
Interest on variable rate debt	261,709	579,555	1,148,350	782,725	203,170	35.1%	(365,625)	-31.8%	1,674,930	892,205	114.0%
Principal on Special Facility Bonds	-	-	-	-	-	0.0%	-	0.0%	5,580,000	5,580,000	0.0%
Interest on Special Facility Bonds	8,324,125	8,170,605	16,341,210	16,341,210	8,170,605	100.0%	-	0.0%	16,341,210	-	0.0%
Fees	317,486	254,370	152,772	219,636	(34,734)	-13.7%	66,864	43.8%	70,312	(149,324)	-68.0%
Amortization of Bond Premium	(4,328,300)	(4,243,249)	(4,153,112)	(4,153,112)	90,137	-2.1%	-	0.0%	(4,059,229)	93,883	-2.3%
Total Debt Service	\$71,988,477	\$72,418,977	\$81,150,716	\$80,841,954	\$ 8,422,977	11.6%	\$ (308,761)	-0.4%	\$ 96,086,878	\$ 15,244,924	18.9%





Capital Program



Capital Program Overview

- 5 Year Program
- Approved by the Board Annually- Capital Improvement Program Oversight committee (CIPOC)
- Managed by Capital Improvement Committee (CIC)- CEO & Vice Presidents
- Current Capital Improvement Program (CIP) 80 Projects \$807.1 Million
 Current The Green Build/T2W Roof \$7.2 Million
 - Current Total Capital Program \$814.3 Million



CIP Project Development Process

Annual Validation of Current CIP

- Revisit the projects for purpose and need
- Review scope, schedule and budget
- Develop projects risk profile: assessment, quantification and mitigation plan
- Prepare recommendations to the Board fro any project adjustments

New CIP Projects

Sponsors submit project requests

- Project is defined scope, schedule and budget are developed
- Assessments are conducted with sponsors and stakeholders financial business case,
 risk/alternatives identification, planning and environmental impacts, capitalization and O&M costs



CIP Project Development Process

- Results are presented to CIC Review Group
 - Directors of Airport Planning, Business and Financial Management and Facilities
 Development review project details
 - Recommendations are made for prioritization to the Capital Improvement Committee (CIC)
- Proposed CIP presented to Airlines for input and feedback
- CIC reviews and approves proposed CIP budget to be taken to the Board
- Board reviews and approves Capital Program budget



Current CIP Projects – Project Status

Project Location	Planning	Design	Construction	Closeout / Closed	Program*	Total
Airside	5	4	1	3	-	13
Terminal	6	7	3	7	1	24
Landside/Ancillary	4	8	9	10	-	31
Administrative	5	2	3	1	1	12
Total	20	21	16	21	2	80

SANDIEGO INTERNATIONAL AIRPORT.

^{*} Public Art allowance and Capital Project allowance

Current/Proposed Capital Program – Project Locations

Capital Program Budget:	\$814,326,662	\$947,527,133
-------------------------	---------------	---------------

Project Location	FY 2016 – FY 2020	FY 2017 – FY 2021
Airside	13	16
Terminal	24	20
Landside/Ancillary	31	36
Administrative	12	13
Totals	80	85



Capital Program Budget Summary

FY 2016 – FY 2020 Capital Program		491,024,228
Rental Car Center		316,124,104
The Green Build (T2W Roof & Project Closeout)		7,178,330
FY 2016 – FY 2020 Capital Program Budget		814,326,662
FY 2016 – FY 2020 Project Closeouts / Adjustments	\$	(64,098,948)
Proposed Terminal 2 Parking Plaza Adjustment *		45,720,000
FY 2016 – FY 2020 Capital Program Balance	\$	795,947,714
Proposed FY 2017 – FY 2021 Capital Projects/Adjust.	\$	96,679,419
Proposed Airport Development Plan		54,900,000
Proposed FY 2017 – FY 2021 Capital Program Budget		947,527,133

SANDIEGO INTERNATIONAL AIRPORT.

^{*} Pending Board approval

Proposed New FY2017-2021 CIP Projects

	Description	Est. Budget
1)	Rehabilitate Gates 40/41 Apron Pavement (2017) *	\$ 1,172,300
2)	Terminal 2 Loop Pavement Seal coat (2017) *	750,230
3)	Rehabilitate Terminal 1 Loop Pavement (2018) *	5,582,000
4)	Rehabilitate Northside Vehicle Service Road (2018)	12,200,000
5)	Rehabilitate Terminal 2 Apron Pavement (2020) *	16,589,200
6)	Rehabilitate Terminal 2 Loop Pavement (2020) *	2,111,000
7)	Rehabilitate South Side Cargo Apron (2021) *	7,048,200
	* Per 2015 Pavement Management Study	



Proposed New FY2017-2021 CIP Projects

	Description	Est. Budget
8)	Replace Sidewalk T2W Existing to Green Build (2017)	\$ 1,808,000
9)	Admiral Boland Way Entry/Exit Gates (2017)	2,152,000
10)	Acquire RCC Buses (2017)	5,000,000
11)	Admiral Boland Way Traffic & Signage Analysis (2017)	500,000
12)	Improvements to FIS Facility (2017)	6,317,800
13)	Replace Existing Generator at CUP (2018)	6,100,000
14)	Facilities Condition Assessment (2021)	800,000
	Total FY 2017-2021 Proposed New CIP Projects	\$ 68,130,730



Proposed FY2017-2021 Capital Project Adjustments

	Description	Current Budget	Additional Budget	Est. Budget
1)	Replace/Refurbish Passenger Boarding Bridges	\$ 23,300,000	\$ 9,000,000	\$ 32,300,000
2)	SDIA Airport Development Plan	6,500,000	2,500,000	9,000,000
3)	Rehabilitate Runway 9-27	19,600,000	1,500,000	21,100,000
4)	Rehabilitate Cross Taxiways & CT Apron	12,289,440	1,700,000	13,989,440
5)	Capital Project Allowance (FY2017)	-	5,000,000	5,000,000
6)	Public Art Allowance	1,374,441	248,689	1,623,130
7)	FMD Capital Allowance (FY2017-2021)	3,807,714	8,600,000	12,407,714
Total Proposed Current CIP Project Adjustments \$ 28,548,689				
Total FY 2017-2021 Proposed New CIP Project & Adjustments \$ 96			\$ 96,679,419	



Proposed New FY 2017 - FY2021 ADP Projects

	Description	Est. Budget
1)	Construct Taxiway "A" (2021-2022)	\$ 36,900,000
2)	ADP – Programmatic Documents (2016-2018)	18,000,000
	Total FY2017-2021 Proposed New ADP Projects	\$ <u>54,900,000</u>

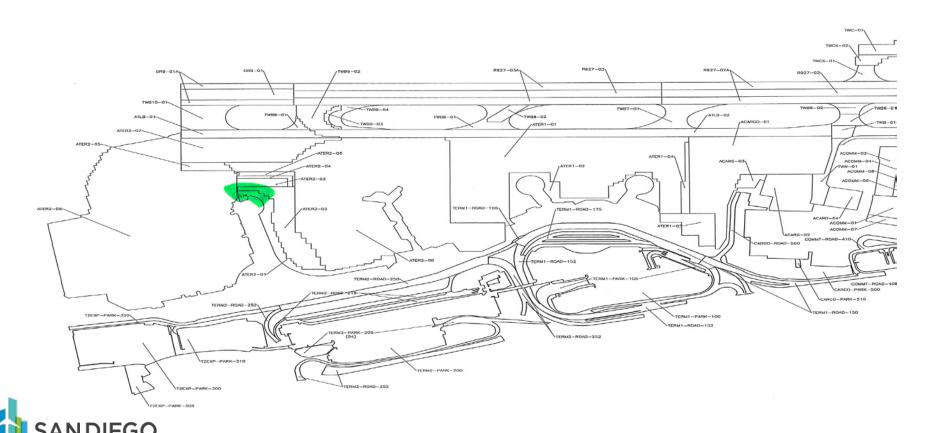


Prioritization Criteria

1	Preserve Part 139 or other regulatory compliance
2	Preserve physical plant functions – Fire/Life/Safety, M/E/P and Core Network
3	Preserve Airport access, roadways and parking
4	Enhance safety or security
5	Enhance customer service / revenue / cost savings



Rehabilitate Gates 40/41 Apron Pavement



Rehabilitate Gates 40/41 Apron Pavement

Scope:

- Rehabilitate per 2015 Pavement Management Study (2017)
- Full Portland Cement Concrete (PCC) replacement of 40 panels
 - Approximately 7,200 sq. ft. of apron panels
- Provide safe operating conditions on apron

Strategies:

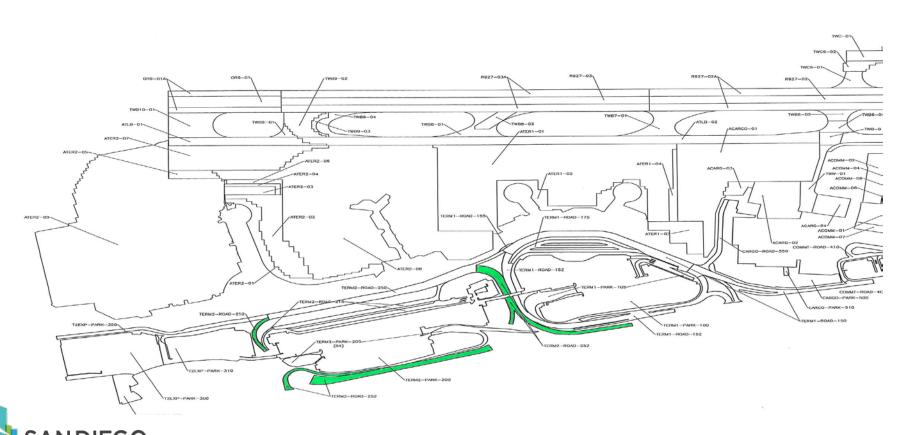
- Financial
- Customer
- Operations

1	Preserve Part 139 or other regulatory compliance
---	--

Estimated Cost	Duration
\$1,172,300	15 months



Terminal 2 Loop Pavement Seal Coat



Terminal 2 Loop Pavement Seal Coat

Scope:

- Rehabilitate per 2015 Pavement Management Study (2017)
- Seal coat 128,000 sq. ft. of pavement, apply new markings
- Will involve night work to accommodate operations

Strategies:

Financial

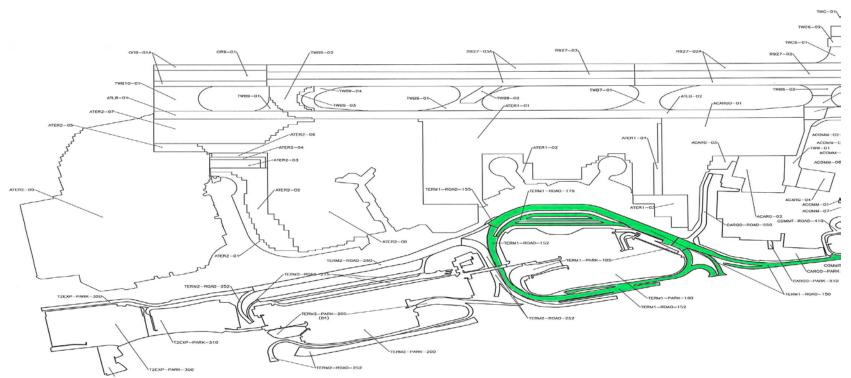
Customer

Operations

3 Preserve Airport access, roadways, and parking

Estimated Cost	Duration
\$750,230	13 months





































Scope:

- Rehabilitate per 2015 Pavement Management Study (2018)
- Rehabilitate 188,000 sq. ft. with 2" mill & overlay
- Rehabilitate 100,000 sq. ft. of full-depth, partial A/C replacement
- Involves phasing and all night work to accommodate operations and minimize impacts

Strategies:

Financial

Customer

Operations

3 Preserve Airport access, roadways, and parking

Estimated Cost	Duration
\$5,582,000	19 months



Rehabilitate North Side Vehicle Service Rd.





Rehabilitate North Side Vehicle Service Rd.

Scope:

- Remove & replace sub-base/asphalt to support heavy fuel trucks & ARFF vehicles
- Replace single lane with dual lane east of ILS glideslope antenna & relocate road further north
- Construct proper drainage to eliminate flooding
- Cap pavement in areas adjacent to Taxiway J and the FBO

Strategies:

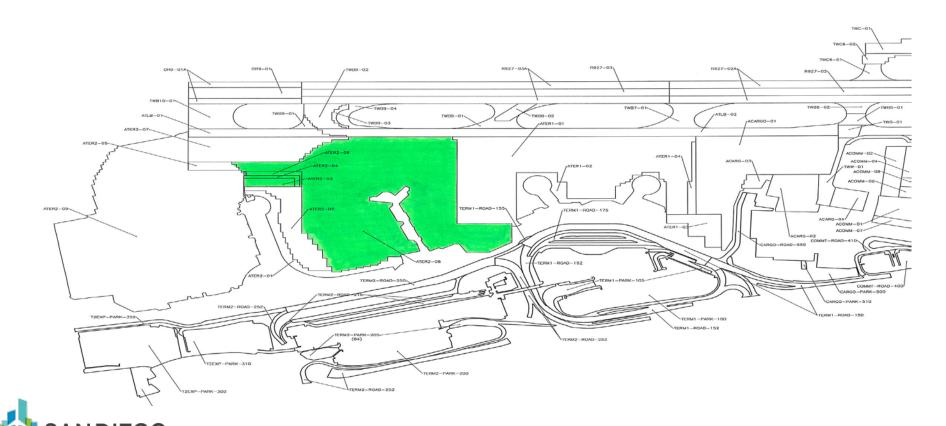
- Financial
- Customer
- Operations

1 Preserve Part 139 or other regulatory compliance
--

Estimated Cost	Duration
\$12,200,000	22 months



Rehabilitate Terminal 2 Apron Pavement



Rehabilitate Terminal 2 Apron Pavement

Scope:

- Rehabilitate per 2015 Pavement Management Study (2020)
- Approximately 49,000 sq. ft. of partial slab replacement & 1.1M sq. ft. of renovation and rehabilitation
- Provide safe taxiway and apron areas for airport operations

Strategies:

Financial

Customer

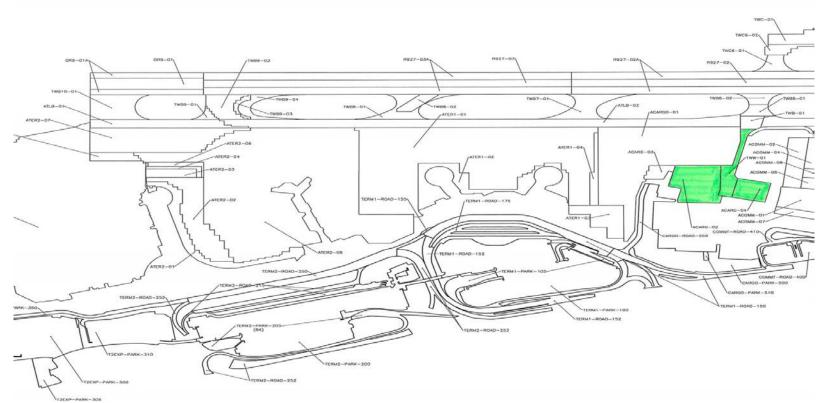
Operations

1	Preserve Part 139 or other regulatory compliance
	<u> </u>

Estimated Cost	Duration
\$16,589,200	22 months



Rehabilitate South Side Cargo Apron Pavement





Rehabilitate South Side Cargo Apron Pavement

Scope:

- Rehabilitate per 2015 Pavement Management Study (2021)
- Approximately 136,000 sq. ft. of asphalt rehabilitation and 37,000 sq. ft. of full cement concrete (PCC) replacement
- Provide safe apron areas for airport operations

Strategies:

Financial

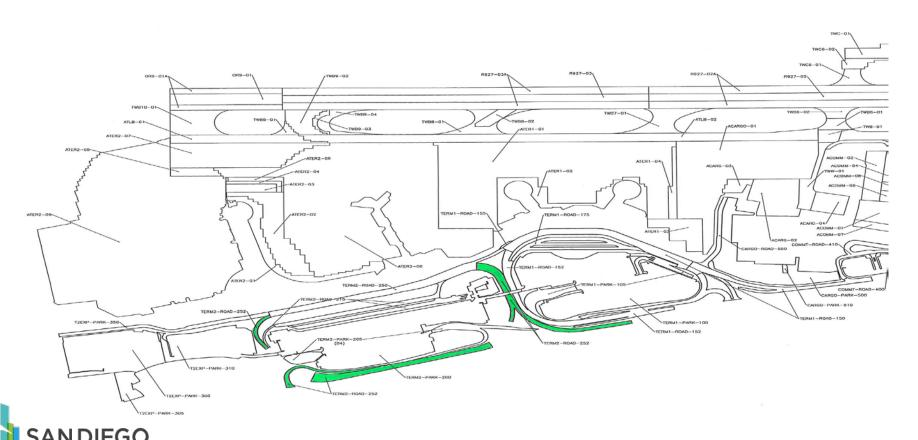
Customer

Operations

1	Preserve Part 139 or other regulatory compliance

Estimated Cost	Duration
\$7,048,200	19 months





Scope:

- Rehabilitate per 2015 Pavement Management Study (2020)
- Rehabilitate approx. 128,000 sq. ft. of asphalt with mill & overlay
- Will involve night work to accommodate operations and minimize impacts

Strategies:

Financial

Customer

Operations

3 Preserve Airport access, roadways, and parking

Estimated Cost	Duration
\$2,111,000	16 months



Replace Sidewalk at Existing T2W to Green Build






Replace Sidewalk at Existing T2W to Green Build

T2W Sidewalk Images





T2E Sidewalk Images







Replace Sidewalk at Existing T2W to Green Build

Scope:

- Replace cracking/spalling/faulting of approximately 25,400 sq. ft. of concrete sidewalk/curb and base
- Eliminate potential trip and/or fall hazards
- Provide a more pleasant customer experience while traversing our sidewalks

Strategies:

- Customer
- Operations

4	Enhance safety or security
	= initiality

Estimated Cost	Duration
\$1,808,000	16 months



Admiral Boland Way Entry/Exit Gates





Admiral Boland Way Entry/Exit Gates

Scope:

- Install gates at north/south ends of Admiral Boland Way to deter auto/pedestrian access
- Includes CCTV, lights, electrical upgrades to support gates
- Gates operate electronically and maintain RCC bus schedules
- Addresses and minimizes safety/risk exposure for Airport

Strategies:

Operations

4 Enhance safety or security

Estimated Cost	Duration
\$2,152,000	15 months



Acquire RCC Buses





Acquire RCC Buses

Scope:

- Purchase 8-10 LNG buses for RCC shuttle
- Provide additional buses to meet customer demand

Strategies:

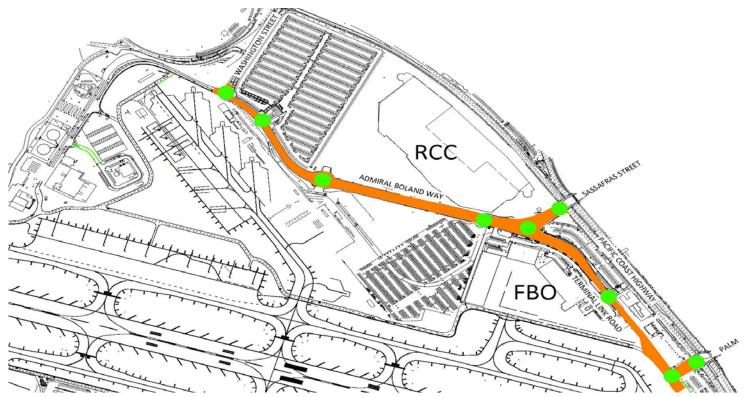
- Financial
- Customer
- Operations

3 Preserve Airport access, roadways, and parking

Estimated Cost	Duration
\$5,000,000	24 months



Admiral Boland Way Signage & Traffic Analysis





Admiral Boland Way Signage & Traffic Analysis

Scope:

Prepare traffic analysis from Washington St. to Palm Ave.

3

- Identify regulatory signage, wayfinding and safety improvements
- Enhance access and customer satisfaction

Strategies:

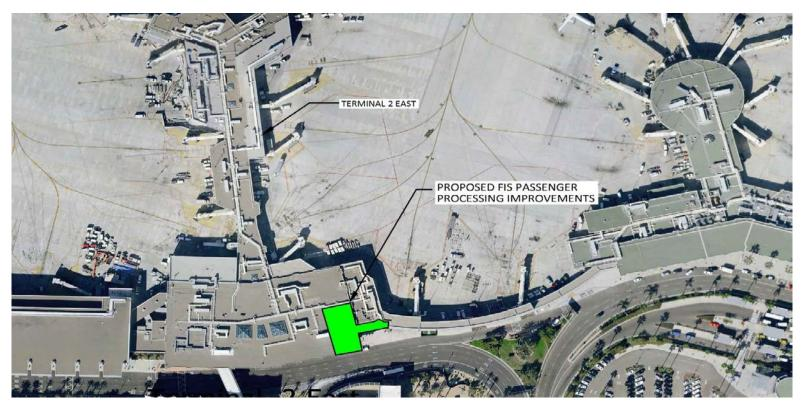
Customer

Operations

Preserve Airport access, roadways, and parking

Estimated Cost	Duration
\$500,000	12 months











- 1. COVER FRONT OF ALL PROCESSING BOOTHS W/ STAINLESS STEEL.
- 2. REPLACE ONLY DAMAGED EXISTING PLEXIGLAS AT PROCESSING BOOTHS.
- 3. VERIFY ADA COMPLIANCE FOR PROCESSING BOOTHS.

FIS PROCESSING BOOTHS 2ND FLOOR



INSTALL & HIGH STAINLESS STEEL BASE

COVER FRONT OF PROCESSING BOOTH -W/ STAINLESS STEEL

FIS PROCESSING BOOTHS 2ND FLOOR



INSTALL FULL HIGHT STAINLESS STEEL WAINSCOT ON ALL DIVIDING WALLS (TYP. @ 2ND FLOOR BOOTHS).



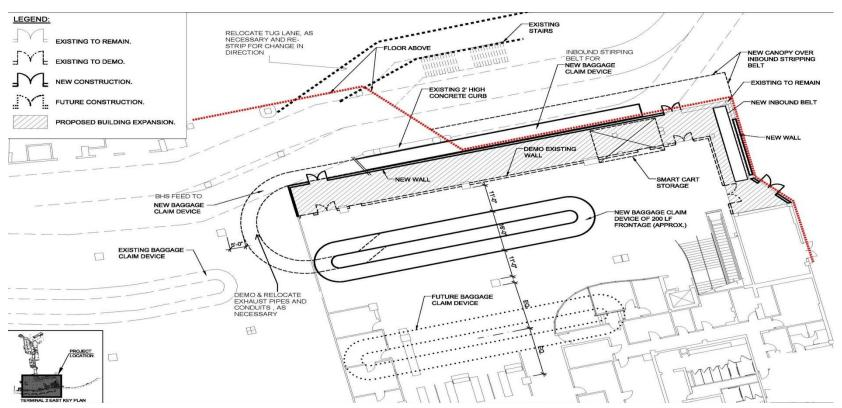
COVER FRONT OF

PROCESSING BOOTH W/ STAINLESS STEEL



LET'S GO.

INSTALL ADA STAINLESS STEEL SHELF





Scope:

- Upgrade to facility installed in 2001
- Replace carpet with vinyl flooring, remove wallpaper, paint entire facility and install stainless steel wainscot
- Install magnetic stanchions upstairs/downstairs to improve passenger flow
- Replace/repair inspection booths
- Replace baggage carousel to expedite customer processing

Strategies:

- Customer
- Operations

5	Enhance customer service / revenue / cost savings
	3-1

4	SANDIEGO INTERNATIONAL AIRPORT.
	LET'C CO

Estimated Cost	Duration
\$6,317,800	17 months

Replace Generator at Central Utility Plant





Replace Generator at Central Utility Plant

Scope:

- Replace existing emergency power generator to handle CUP and future Parking Plaza IT equipment, security system & booth lighting
- Infrastructure to connect new generator in Parking Plaza project
- Provides higher capacity for future power needs

2

Strategies:

- Financial
- Operations

Preserve physical plant functions – Fire/Life/Safety, M/E/P and Core Network

Estimated Cost	Duration
\$6,100,000	12 months



Facilities Condition Assessment





Facilities Condition Assessment

Scope:

Provide a roadmap towards the 20-yr strategic planning (2021)

2

- Provides definitive long & short range understanding of costs associated with facilities maintenance and/or replacement
- Improve PM scheduling, establishment of annual maintenance budgets & long term replacement costs

Strategies:

- Financial
- Operations

Preserve physical plant functions – Fire/Life/Safety, M/E/P and Core Network

Estimated Cost	Duration
\$800,000	12 months



Construct Taxiway A (ADP Project)





Construct Taxiway A (ADP Project)

Scope:

- Federal Grant funds requested for 2021
- Construct new taxiway parallel to Taxiway B
- Approximately 2,800' x 200' of concrete and asphalt
- Includes lighting, storm drain & electrical upgrades, striping and security fencing

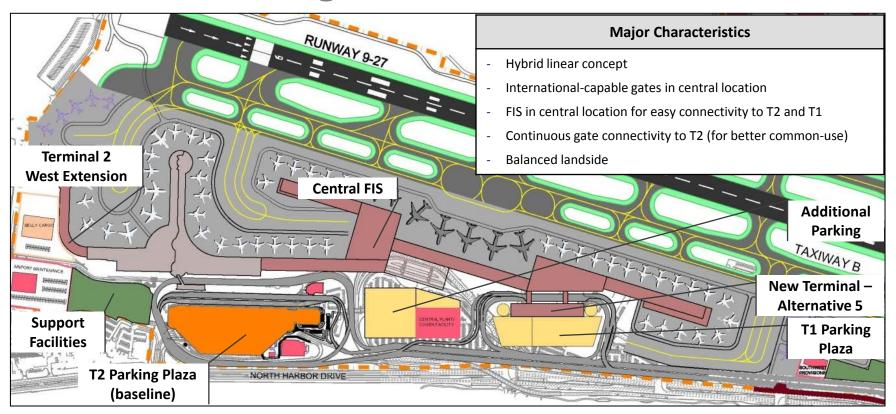
Strategies:

- Financial
- Customer
- Operations

Estimated Cost	Duration
\$36,900,000	18-20 months



ADP Programmatic Documents





ADP Programmatic Documents

Scope:

- Preparation of programmatic documents for the Airport Development Program
- Define criteria and standards for project design & construction
- Sufficient detail to support RFQ for design teams & contractors

Strategies:

- Financial
- Operations

Estimated Cost	Duration
\$18,000,000	24 months

