

Airport Noise Advisory Committee

June 21, 2017

Agenda

- 1. Welcome and Introductions
- 2. Presentation Items
 - a. Quieter Home Program Update
 - b. Curfew Violation Review Panel Statistics
 - c. Missed Approach Statistics
 - d. Early Turn Statistics
 - e. Metroplex Update
 - f. Noise Complaint Statistics
 - g. Fly Quiet Report 1st Quarter 2017
- 3. Public Comment
- 4. Approval of April 26, 2017 Minutes
- 5. Information Items
 - Subcommittee Update
 - Airport Authority Update
- 6. New Business
- 7. Next Meeting: August 16, 2017
- 8. Adjourn



Quieter Home Program Update

PROGRAM STATISTICS	
Applicants / Homes on the Wait List	666/1,411
Homes Completed in April & May 2017	0
Estimated Homes to Complete in CY 2017	20
Total Homes Completed (through May 31, 2017)	3,453

Updates

- Approvals! Contract Template and 8.12
- Projects submitted for FAA review:
 - **8.10** Historic, single-family (SF), ventilation and air conditioning designs. Originally submitted on February 22, 2017; revised and resubmitted on May 25, 2017.
 - 9.1 Historic, multi-family (MF), ventilation on May 11, 2017.
- Pending Projects:
 - **8.11** Non-Historic, SF and MF, 50 units.
 - **9.2** Non-Historic, SF and MF, 40 units.
 - **9.3** Non-Historic, SF and MF, 35 units.
 - 9.4 Non-Historic, SF and MF, 25 units.



Curfew Violation Review Panel Stats

Year	Total Curfew Violations	Fines Assessed
2013	60	\$ 166,000
2014	47	\$ 178,000
2015	55	\$ 152,165
2016	84	\$ 564,000
2017	18*	\$ 130,000*

^{*}Through May 31, 2017

Curfew Violation Review

Curfew Violations in April-May 2017

Date	Time	Flight ID	Aircraft Type	Penalty Status
4/12/2017	05:51	Liberty Mutual Insurance, N175BL	G I-V	Penalty, \$2,000
4/24/2017	00:21	jetBlue 530	A320	No Penalty, mechanical issue- engine cowling
5/17/2017	23:33	Frontier 1746	A320	CVRP 08/02/2017
5/17/2017	23:41	jetBlue 530	A320	No Penalty, mechanical issue flight management system
5/25/2017	00:12	jetBlue 530	A320	CVRP 08/02/2017
5/26/2017	00:04	Spirit 189	A319	CVRP 08/02/2017
5/30/2017	23:40	Spirit 189	A319	CVRP 08/02/2017



Definition: Missed Approaches

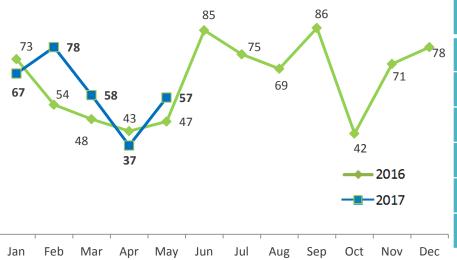
Commonly referred to as a "Go-Around," a missed approach occurs when an aircraft cannot complete its landing and is required to make another attempt. It can be caused by:

- Inclement weather conditions
- Debris on the runway
- ATC separation of aircraft, slower aircraft unable to exit airspace or runway, forcing larger aircraft to go around

Missed approaches are safety operations that the Authority cannot influence.

Missed Approach Statistics

Missed Approaches by Month

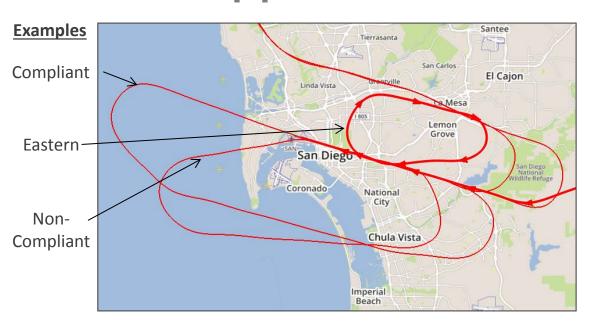


YEAR	Total Missed Approaches	Total Arrivals	% of Total Arrivals that are Missed Approaches
2012	692	93,126	0.7
2013	659	93,985	0.7
2014	637	95,881	0.7
2015	748	96,856	0.8
2016	771	98,566	0.8
2017	297*	40,747**	0.7

* Through May 31, 2017

** Estimated Through May 31, 2017

Missed Approach Noise Dot Compliance



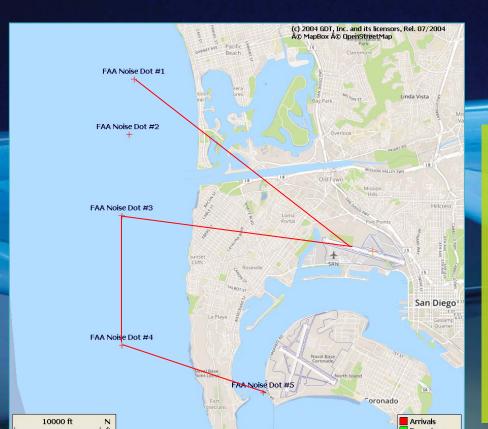
	<u>Compliant</u>	Non-Compliant	East of Airport
April, 2017	32	3	2
May, 2017	31	10	16

Missed Approaches
Non-Compliant with FAA Noise Dots

	<u>2016</u>	<u>2017</u>
Jan	18	15
Feb	11	9
Mar	10	5
Apr	11	3
May	12	10
Jun	29	
Jul	25	
Aug	19	
Sep	22	
Oct	11	
Nov	11	
Dec	12	

^{*}Through May 31, 2017

Definition: Early Turns



The Authority has defined early turns to the right as those aircraft that turn prior to FAA Noise Dot #1 at the 295-degree heading to the right.

Left early turns are defined as those aircraft that turn prior to the 265-degree heading to the left.

Causes for early turns can be similar to missed approaches and are often due to weather or separation.

Early Turn Statistics

Early Turns by Month

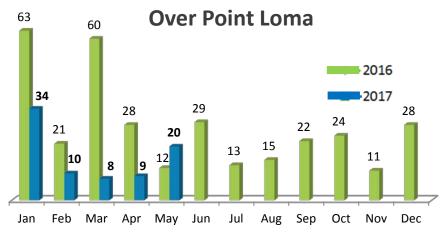


Historical vs. Current Data

YEAR	Below 6,000'	All altitudes
2012	316	538
2013	200	829
2014	338	1,105
2015	467	1,293
2016	559	776
2017	242*	279*

*Through May 31, 2017

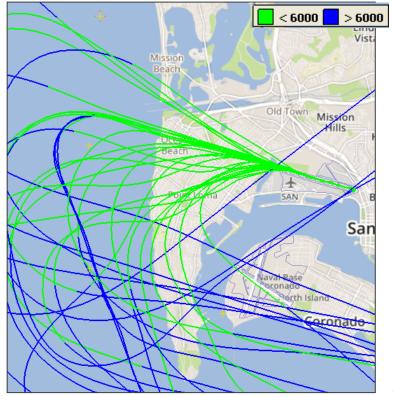
Early Turn Statistics - Left



Early Turns by Operator

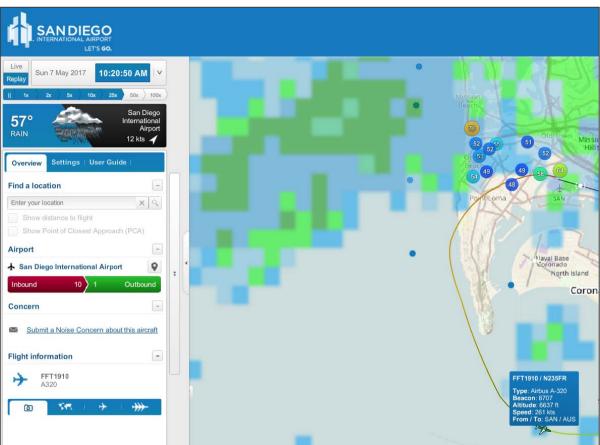
Count	Airline	Aircraft
18	General Aviation	
3	American Airlines	A321, B738, B752
3	Southwest Airlines	B737
2	Delta Air Lines	A320, B738
1	Alaska Airlines	B737
1	Frontier Airlines	A320, B738
1	United Airlines	B737

April & May 2017

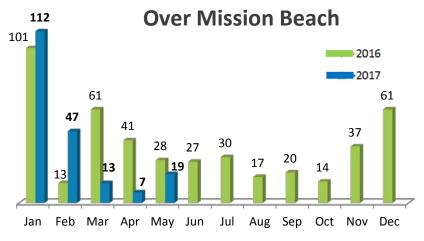


Early Turn Statistics - Left

Rain and thunder storm cells on May 7, 2017 caused seven (7) early turns to the left between 10:04 a.m. to 10:40 a.m.



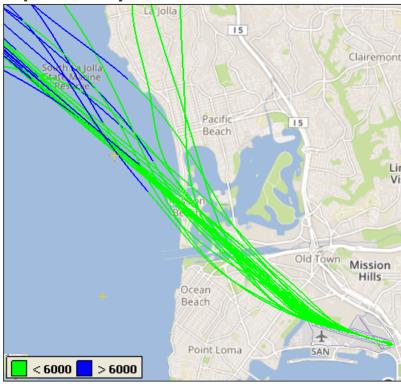
Early Turn Statistics - Right



Early Turns by Operator

Count	Airline	Aircraft
11	General Aviation	
6	SkyWest Airlines	CRJ7, E75L
5	Compass Airlines	E75L, E75S
2	United Airlines	A320, B738
1	Jazz Aviation	CRJ9
1	Southwest Airlines	B737

April & May 2017



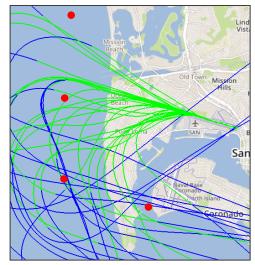
Breakdown of Early Turns

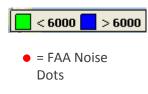
Over Point Loma

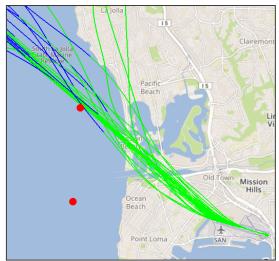
Reason	Count	%
Weather / Contra-Flow	9	31%
Within 1,500 ft. from Noise Dot	8	28%
Pilot Deviation/Equipment Error	8	28%
Pending Investigation	3	10%
FAA Air Traffic Control	1	3%
TOTAL	29	100%

Over Mission Beach

Reason	Count	%
Within 1,500 ft. from Noise Dot	16	62%
Pilot Deviation/Equipment Error	5	19%
Pending Investigation	4	15%
FAA Air Traffic Control	1	4%
TOTAL	26	100%









Noise Complaint Process

The goal of modifying the way our office receives complaints was to get more accurate and relevant data that we can use with the stakeholders. It also gives our staff more time to research and investigate concerns.

Observations on complaints during April - May include:



A resident from La Jolla created an app to submit noise complaints with one button.



During the months of April and May, half of the noise complaints came in via the app and the other half via website, email or phone.



The new Flight Tracker was online April 27th. Email submissions were accepted until June 1st.

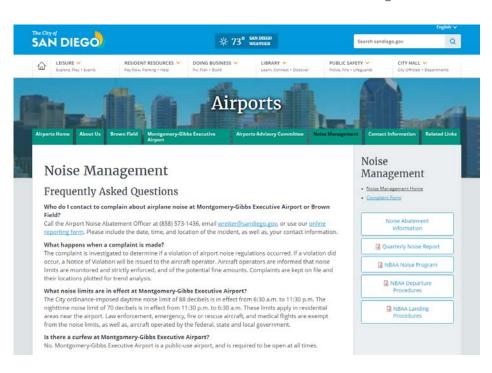


A large amount of complaints from the app has conflicting information automatically populated.



Many complaints were submitted for aircraft operations at other airports, not San Diego International Airport.

Other Airport Noise Offices



Contact Information

Montgomery-Gibbs Executive Airport

3750 John J. Montgomery Drive

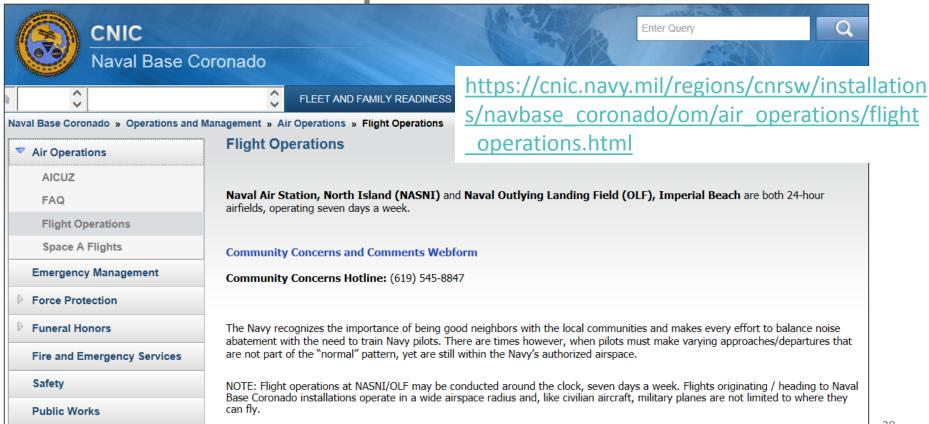
San Diego, CA 92123

Airport Operations: (858) 573-1440

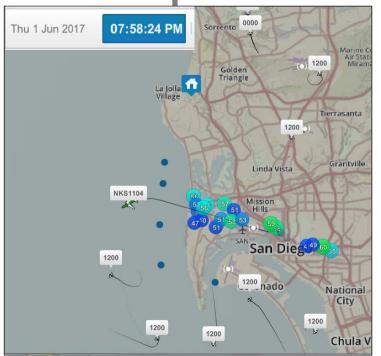
Airport Noise Abatement: (858) 573-1436

https://www.sandiego.gov/airports/contact

Other Airport Noise Offices



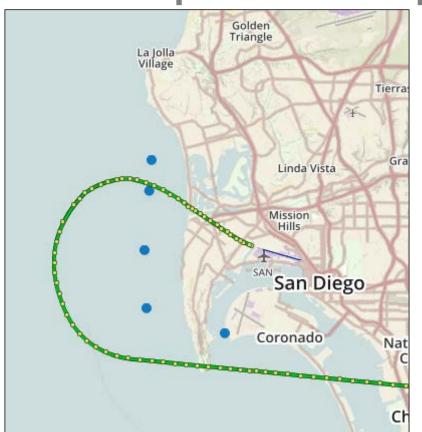
Example of Complaint We Can't Use

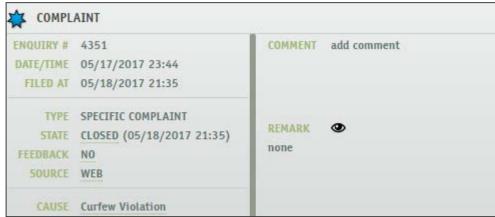




This complaint does not select what aircraft was concerning to them or why it was concerning. There is no information on the flight.

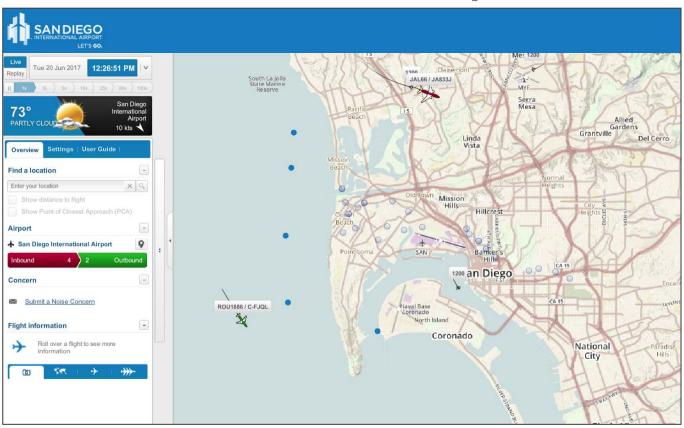
Example of Complaint that is Helpful





This information is helpful because they picked the specific aircraft that was concerning and selected a reason or cause for their concern.

Demo Noise Complaint

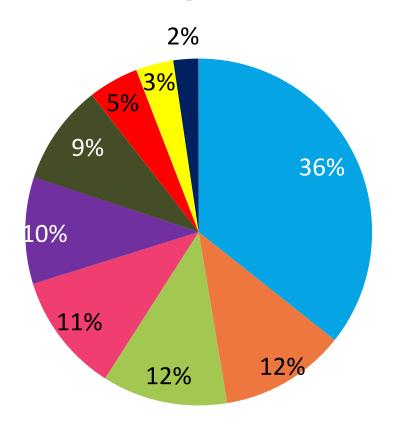


Noise Complaint Statistics

Households by Month*



Noise Complaint Breakdown by Household



Reason for Complaint	Number of Households
Loud Aircraft	61
Low Flying	20
General Noise Complaint	20
Suspected Off-Course	19
Early Turn	17
Increased Flight Volume	16
Curfew Violation	8
Low/Loud	6
Missed Approach	4

Noise Complaints by Neighborhood

Neighborhood	Number of Households	
La Jolla	23	
La Jolla Mesa	16	
Point Loma Heights	6	
La Jolla Shores	7	
Fleetridge	4	
Bird Rock	9	
Wooded Area	9	
Pacific Beach	4	
Ocean Beach	3	
Loma Portal	3	
Sunset Cliffs	8	
Other (<2 households)	11	
Total	103	

April & May 2017

- 32% decrease in complaining households from Feb.
 & Mar. 2017
- 53% of complaints come from the La Jolla area
- In May alone: The Noise Office responded to 82 households
- In March the noise office was able to respond to 38 households
- New system frees up staff time, enabling them to respond to more residents



Fly Quiet Changes since 4th Quarter

Changes as Compared to Previous Quarter

Curfew scores went up. Carriers such as Sun County, Allegiant and Southwest Airlines that had violations in 4th Quarter, had none in the 1st Quarter.

jetBlue, American and Frontier Airlines increased their overall score by reducing the number of curfew violations and early turns.

Compass airlines decreased their scores with higher numbers of early turns. Overall, early turn scores will increase in 2nd quarter due to the implementation of the FAA SoCal Metroplex procedures on March 2, 2017.

Fly Quiet Score: Curfew Violations

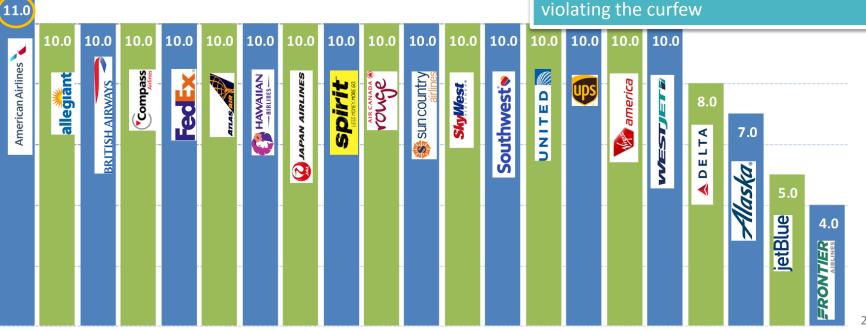


During 1st Quarter of 2017, American Airlines cancelled 2 flights to avoid curfew violations. 1 point for each cancellation is added to their score.

Curfew Score:

Operator starts with 10 points.

- -1 point for curfew violation, no penalty
- -2 points for curfew violation with penalty
- +1 point if operator cancels a flight to avoid violating the curfew



Fly Quiet Score: Score = 10 Early Turns

score = **10** # of Early **Early Turn** 1st Qtr. Airlines Turns Departures Score **Frontier Airlines** 10.0 Allegiant Air 10.0 **British Airways** 10.0 Rouge Air Canada 10.0 **Sun Country Airlines** 10.0 Atlas Air 10.0 WestJet Airlines 10.0 jetBlue Airways 9.5 Japan Airlines 9.5 **Hawaiian Airlines** 9.5 **Spirit Airlines** 9.0

Airlines	# of Early Turns	4th Qtr. Departures	Early Turn Score
FedEx	1	616	9.0
UPS	2	230	8.5
Alaska Airlines	4	3,636	8.0
Virgin America	5	902	7.0
Delta Air Lines	10	3,220	3.0
Compass Airlines	12	1,714	2.5
American Airlines	10	4,156	2.0
SkyWest Airlines	14	792	1.5
Southwest Airlines	73	16,214	0.0
United Airlines	29	4,204	0.0

Early Turn Score: Operator starts with 10 points.

- 0.5 Point Per Early Turn Within 1,500 Feet from Any Noise Dot
- 1.0 Point Per Early Turn Greater Than 1,500 Feet from Any Noise Dot

Note: In future, points will not be counted if FAA directs the plane to turn.

Fly Quiet Score: Fleet

Fleet Noise Scores





Quieter

Fleet Score:

FAA Certified Noise Level for each aircraft

Multiplied by the percentage of operations for the quarter.

Louder

Carriers are given scores 0 (loudest) to 10 (quietest.)



Agenda

- 1. Welcome and Introductions
- 2. Presentation Items
 - a. Quieter Home Program Update
 - b. Curfew Violation Review Panel Statistics
 - c. Missed Approach Statistics
 - d. Early Turn Statistics
 - e. Metroplex Update
 - f. Noise Complaint Statistics
 - g. Fly Quiet Report 1st Quarter 2017
- 3. Public Comment
- 4. Approval of April 26, 2017 Minutes
- 5. Information Items
 - Subcommittee Update
 - Airport Authority Update
- 6. New Business
- 7. Next Meeting: August 16, 2017
- 8. Adjourn

